## **Table of Contents**

rida Football
h Will Muschamp
oaches
.ff
Player Bios
<b>D</b>
ason Recap

<b>57-73</b>	 <b>2010</b>	Season	Recap
57-66	 Season	Stats	

67-73 . . . . . Game-by-Game Review

74-81	Char	npionship
	Histo	orv

74-76	National Championship
	Review
77-81	SEC Championship Recaps

### 82-103 ... Florida Football **History and Honors**

82 Gator Nation
83 Ring of Honor
84 Community Involvement
85 Two-Sport Athletes,
Walk-ons
86 Heisman Trophy
89-95 All-America Tradition
96-99 All-SEC Tradition
100-103 National Honors

#### 104-115 **Gators** in the NFI

ioi iio datoio iii tiio iii E
104-105 All-Time NFL Gators
106 Gators in the Super Bowl,
Pro Bowl
107 First Round NFL Draft Picks
108-115 NFL Draft History

#### **All-Time Results** 116-137

116-122 Year-by-Year Scores
123-125 Year-by-Year Records
126 All-Time vs. Opponents
127-128 Florida Field
129-130 Year-by-Year Stats
131-132 All-Time Results vs. SEC,
FSU, Miami
133-137 Situational Game Records

### 138-186 .. Florida Record Book

138-140 Rushing

1,50-140 Kusiiiiig
141-142 Passing
143-145 Receiving
146-148 Total Offense
148-150 Returns
151 Kicking
152 Scoring
152 Punting
153-154 Defense
155-157 Game Superlatives
158 National and SEC Record
Holders
159 UF Stat Champions
160 Team Records
161 Season Bests
162 Bowl Records

### 187-195 Florida Athletics

163-173 . . . . Bowl Game History

174-178 . . . . Assistant Coach History

179-186 . . . . All-Time Letterwinners

107 100 Hollua Aulicuca
187 Dr. Bernard Machen
188 Jeremy Foley, Athletics
Director
189 Overall Athletic Success
190-192 Media Information
193-194 2011 SEC Schedule
195 Compliance Information

196 ..... Index

NIKE is the authentic apparel and footwear of the University of Florida Football Program

### **Find Florida football on Facebook and Twitter:**



Facebook.com/ **FloridaGators** 



Twitter.com/GatorZoneFB

# THE OFFICIAL WEBSITE OF THE FLORIDA GATORS

### FOOTBALL GUIDE CREDITS

The official 2011 University of Florida Football Media Guide has been published by the University Athletic Association, Inc. The guide has been produced by the University of Florida Communications Department.

Managing Director: Denver Parler Steve McClain **Executive Editors:** 

Dan Apple

Assistant Editors: Amanda Brooks

> Norm Carlson Susie Epp John Hines Evan Murphy Kyle Niblett Corey Sobers Jennifer Wagner Dawn Zinsmaster

Typesetting and Design: GBS Production Graphics, Gina Bliss Smith

Printing: StorterChilds Printing Co., Inc. (Gainesville, FL)

Photography: Troy Bell, Jim Burgess, Tim Casey, Glenn Danforth, Jeff Gage, Ron Irby, J. Meric, Jay Metz, Stephen Morton. Jason Parkhurst, Bob Rosato, Dede Smith, UF News Bureau (Kristen Bartlett Grace, Ray Carson), NFL Public Relations Departments, NFL Office, Getty Images

### **2011 SCHEDULE**

HAM/

DATE	OPPONENT/SITE
Sept. 3	FLORIDA ATLANTIC/ Gainesville
Sept.10	ALABAMA-BIRMINGI Gainesville

Sept. 17 . . . TENNESSEE/Gainesville Sept. 24 . . . Kentucky/Lexington, KY

Oct. 1 . . . . . ALABAMA/Gainesville

Oct. 8 . . . . LSU/Baton Rouge, LA Oct. 15 . . . . Auburn/Auburn, AL

Oct. 29 . . . . Georgia/Jacksonville, FL

Nov. 5 . . . . VANDERBILT/ Gainesville (HC)

Nov. 12 . . . . South Carolina/ Columbia, SC

Nov. 19 . . . . FURMAN/Gainesville

Nov. 26 . . . . FLORIDA STATE/Gainesville

Dec. 3 . . . . SEC Championship/ Atlanta, GA

# 2011 Football Roster

### **Numerical** Roeter

	Koster
#	NAME
1	Chris Rainey
2	Jeff Demps
2	Dominique Easley
3	Jelani Jenkins
4	Andre Debose
4	Sharrif Floyd
5	Marcus Roberson
6	Jaye Howard
6	Deonte Thompson
7	
7	
8	Trey Burton
8	Jeremy Brown
9	Josh Shaw
10	
11	Jordan Reed
12	•
	Dee Finley
13	
14	Chandler Carr
	Jaylen Watkins
	Loucheiz Purifoy
16	
17	Jacoby Brissett
18	
19	Caleb Sturgis
20	Malcolm Jones
20	•
21	
	Matt Elam
23	
24	
25	Gideon Ajagbe
26	De'Ante Saunders
28	
	Solomon Schoonover
	Tim Clark
30	
31	Brian Biada
31	Cody Riggs
	Gerald Christian
	Mack Brown
	Chris Johnson
	Minch Minchin
	Lerentee McCray
35	Chris Martin
	Jesse Schmitt
36	
	Ben Sams
	Brandon Sanders
	Phillip Bellino
40	David Lerner
41	Hunter Joyer
42	Blake Castillo
44	Kyle Christy

# Alphabetical Roster (Info as of May 31, 2011)

			(	0.0 0.		.,	•
#	NAME	POS	нт	WT	CL	EXP	HOMETOWN/HIGH SCHOOL/ PREVIOUS SCHOOL
25	Ajagbe, Gideon	LB	6-2	230	RFR	SQ	Coconut Grove/Ransom Everglades
58	Alajajian, Nick	С	6-4	295	RSO	1L	Naples/Naples
89	Alli, Stephen	WR	6-5	220	RSO	1L	Andover, N.H./Proctor Academy
48	Ball, Neiron	LB	6-2	220	SO	1L	Jackson, Ga./Jackson
38	Bellino, Phillip	RB	6-0	190	SO	SQ	Boca Raton/Pope John Paul II/Santa Fe CC
31	Biada, Brian	CB	5-8	180	SR	SQ	Naples/Gulf Coast
52	Bostic, Jonathan	LB	6-1	240	JR	2L	Wellington/Palm Beach Central
12	Brantley, John	QB	6-3	220	RSR	3L	Ocala/Trinity Catholic
17	Brissett, Jacoby	QB	6-5	225	FR	HS	West Palm Beach/William T. Dwyer
8	Brown, Jeremy	СВ	5-10	185	RJR	1L	Orlando/Boone
33	Brown, Mack	RB	5-10	205	SO	SQ	Lithonia, Ga./King
98	Brust, Zachary	K	6-1	175	SR	1L	Jacksonville/Stanton College Prep
86	Burton, Clay	DE	6-4	252	FR	HS	Venice/Venice Senior
8	Burton, Trey	RB	6-2	230	SO	1L	Venice/Venice Senior
14	Carr, Chandler	QB	5-11	200	SO	SQ	Ponte Vedra Beach/Bolles
42	Castillo, Blake	RB	5-3	147	FR	HS	Orlando/Lake Highland Prep
32	Christian, Gerald	TE	6-3	245	SO	1L	Palm Beach Gardens/ William T. Dwyer
44	Christy, Kyle	P	6-2	195	FR	HS	Brownsburg, Ind./Brownsburg
7	Clark, Robert	WR	5-8	175	SO	1L	Palm Beach Gardens/William T. Dwyer
30	Clark, Tim	S	5-9	199	RSO	SQ	Wellborn/Branford
47	Crofoot, John	K	5-11	155	RSO	1L	Windemere/The First Academy
4	Debose, Andre	WR	5-11	188	RSO	1L	Sanford/Seminole
2	Demps, Jeff	RB	5-8	188	SR	3L	Winter Garden/South Lake
44	Dornbush, Jonathan	FB	6-0	210	JR	HS	Ocala/Wildwood
16	Driskel, Jeff	QB	6-4	235	FR	HS	Oviedo/Hagerty
84	Dunbar, Quinton	WR	6-2	190	SO	SQ	Miami/Booker T. Washington
2	-	DT	6-1	285	SO	3Q 1L	Staten Island, N.Y./Curtis
22	Easley, Dominique Elam, Matt	S	5-10	205	SO	1L	Palm Beach Gardens/ William T. Dwyer
24	Evans, Josh	S	6-1	202	JR	2L	·
46	-	LS	6-0		SO		Irvington, N.J./Irvington
	Ferris, Drew		6-2	215		SQ	Carlsbad, Calif./San Diego Jewish Academy Auburn, Ala./Auburn
13	Finley, Dee	LB		220	RSO	2L	•
4	Floyd, Sharrif	DT	6-3	295	SO	1L	Philadelphia, Penn./George Washington
62	Gilliam, Cole	G	6-4	315	RSO	SQ	Valrico/Durant
23	Gillislee, Mike	RB	5-11	205	JR	2L	DeLand/DeLand
28	Goins, Deandre	RB	5-11	185	SO	SQ	Dunedin/Dunedin Senior High
21	Gorman, Jabari	S	5-11	170	FR	HS	Miami/Monsignor Pace
	Green, Chaz	T	6-5	305	RFR	SQ	Tampa/Tampa Catholic
96	Green, William	DE	6-3	255	SR	3L	Hoover, Ala./Spain Park
54	Guido, Christopher	LS	6-2	225	RSO	1L	Altamonte Springs/Lake Brantley
67	Halapio, Jon	G	6-3	315	RSO	1L	St. Petersburg/St. Petersburg Catholic
85	Hammond, Frankie	WR	5-11	188	RJR	2L	Hollywood/Hallandale
50	Hampton, Cody	LS	5-11	215	SR	SQ	St. Petersburg/Boca Ciega
45	Harding, David	DB	5-9	168	FR	HS	Coral Springs/Fort Lauderdale
72	Harrison, Jonotthan	С	6-3	300	RSO	1L	Groveland/South Lake
82	Hines, Omarius	WR	6-0	220	RJR	2L	Corsicana, Texas/Corsicana
6	Howard, Jaye	DT	6-3	295	RSR	3L	Apopka/Jones
99	Hunter, Omar	DT	6-0	300	RJR	2L	Buford, Ga./Buford
3	Jenkins, Jelani	LB	6-0	230	RSO	1L	Olney, Md./Our Lady Good Counsel
36	Jenkins, Moses	СВ	6-2	190	RSR	4L	Coral Springs/Boyd H. Anderson
33	Johnson, Chris	S	5-10	198	FR	HS	Ocala/Trinity Catholic
93	Johnson, Kedric	DE	6-4	225	RSO	1L	Palmetto/Palmetto
20	Jones, Malcolm	CB	5-9	190	SO	SQ	Fleming Island/Fleming Island
65	Jordan, Tommy	G	6-5	297	FR	HS	Ridgefield, Conn./Ridgefield

Name								HOMETOWN/HIGH SCHOOL/
49   Kinchens, Darrin   LB   6-2   230   SO   1L   Homestead/Homestead								
		- •						, , , ,
Record   R								
		•						1
94 Marseille, Gerry DE 6-2 230 SO SQ Miami/Booker T. Washington 35 Martin, Chris DE 6-4 250 RFR SQ Aurora, Colo/Grandview 36 McCray, Lerentec DE 6-2 252 RJR 2L Ocala/Dunnellon 37 McCray, Lerentec DE 6-2 252 RJR 2L Ocala/Dunnellon 38 McFarland, Michael TE 6-6 250 RFR SQ Tampa/Blake 30 McNeely, Michael WR 5-8 175 FR HS Clearwater/Palm Harbor University 33 Minchin, Minch LB 6-2 210 SR SQ Gainesville/Florida Virtual School/Santa Fe CC 10 Murphy, Tyler QB 6-1 205 RFR SQ Werbersfield, Conn/Werbersfield 10 Nicon, Xavier T 6-5 295 JR 2L Espetteville, N.C./Jack Britt 11 Okine, Earl DE 6-6 290 RJR 1L Gainesville/Grainesville 12 Partish, Ryan QB 6-2 205 SO SQ Lakeland/Lakeland Christian 13 Partish, Ryan QB 6-2 205 SO SQ Lakeland/Lakeland Christian 14 Patchan, Matt T 6-6 295 RJR 2L Tampa/Armwood 15 Peck, Scott LB 6-1 220 RJR SQ Tampa/Florida Virtual School/Santa Fe CC 16 Morphy, Tyler SQ								*
35   Martin, Chris   DE   6-4   250   RFR   SQ   Autora, Colo,/Grandview						-	-	
34         McCray, Lerentee         DE         6-2         252         RJR         21         Ocala/Dunnellon           88         McFearland, Michael         TE         6-6         250         RFR         SQ         Tampa/Blake           30         McNeely, Michael         WR         5-8         175         FR         HS         Clearwater/Palm Harbor University           33         Minchin, Minch         LB         6-2         210         SR         SQ         Gainesville/Torida Virtual School/Santa Fe CC           10         Murphy, Tyler         QB         6-1         205         RFR         SQ         Wethersfield, Conn./Wethersfield           11         Okine, Earl         DE         6-6         290         RJR         11         Gainesville/Cainesville           18         Ocation         DT         6-4         299         RFR         SQ         New Port Richey/ Gulf           18         Parrish, Ryan         QB         6-2         205         SO         SQ         Lakeland/Lakeland Christian           18         Parrish, Ryan         QB         6-2         205         RJR         21         Tampa/Freedom           19         Parlon, Alley         RB         179		·						C .
88         McFarland, Michael         TE         6-6         250         RFR         SQ         Tampa/Blake           30         McNeely, Michael         WR         5-8         175         FR         H5         Clearwater/Palm Harbor University           30         Minchin, Minch         LB         6-2         210         SR         SQ         Gaineswille/Florida Virtual School/Santa Fe CC           10         Murphy, Tyler         QB         6-1         205         RFR         SQ         Gaineswille/Glorida Virtual School/Yethersfield           70         Nixon, Xavier         T         6-5         295         JR         2L         Fayetteville, N.C./Jack Britt           68         Orr, Leon         DT         6-4         299         RFR         SQ         New Port Richey/ Gulf           18         Partrish, Ryan         QB         6-2         205         SO         SQ         Lakeland/Lakeland Christian           18         Partrish, Ryan         QB         6-2         205         SQ         Lakeland/Lakeland Christian           18         Partrish, Ryan         QB         6-2         205         SQ         Lakeland/Lakeland           18         Parton, Solomon         WR         5-8								
30 McNeely, Michael   WR   5-8   175   FR   HS   Clearwater/Palm Harbor University								
33   Minchin, Minch   LB   6-2   210   SR   SQ   Gainesville/Florida Virtual School/Santa Fe CC   10   Murphy, Tyler   QB   6-1   205   RFR   SQ   Wethersfield, Conn. / Wethersfield   73   Nixon, Xavier   T   6-5   295   JR   ZL   Fayetteville, N.C./Jack Brit   91   Okine, Earl   DE   6-6   290   RJR   IL   Gainesville/Gainesville   68   Orr, Leon   DT   6-4   299   RJR   SQ   New Port Richey/ Gulf   81   Parrish, Ryan   QB   6-2   205   SO   SQ   Lakeland/Lakeland Christian   71   Patchan, Matt   T   6-6   295   RJR   ZL   Tampa/Armwood   71   Patchan, Matt   T   6-6   295   RJR   ZL   Tampa/Armwood   73   Patchan, Matt   T   6-6   295   RJR   ZL   Tampa/Armwood   74   Patchan, Matt   T   6-6   295   RJR   ZL   Tampa/Armwood   74   Patchan, Matt   T   6-6   295   RJR   ZL   Tampa/Armwood   74   Patchan, Matt   T   6-6   295   RJR   ZL   Tampa/Armwood   74   Patchan, Matt   T   6-6   295   RJR   ZL   Tampa/Armwood   74   Patchan, Matt   T   6-6   295   RJR   ZL   Tampa/Armwood   74   Patchan, Matt   T   6-6   295   RJR   ZL   Tampa/Armwood   74   Patchan, Matt   T   6-6   295   RJR   ZL   Tampa/Armwood   74   Patchan, Matt   T   6-6   295   RJR   ZL   Tampa/Armwood   74   Patchan, Matt   T   75   Pat	88							
10   Murphy, Tyler   QB	30	McNeely, Michael	WR		175			Clearwater/Palm Harbor University
73 Nixon, Xavier	33	Minchin, Minch	LB	6-2	210	SR	SQ	Gainesville/Florida Virtual School/Santa Fe CC
Okine, Earl   DE	10	Murphy, Tyler	QB	6-1	205	RFR	SQ	Wethersfield, Conn./Wethersfield
68         Orr, Leon         DT         6-4         299         RFR         SQ         New Port Richey/ Gulf           18         Partish, Ryan         QB         6-2         205         SO         SQ         Lakeland/Lakeland Christian           71         Patchan, Matt         T         6-6         295         RJR         2L         Tampa/Armwood           83         Patron, Solomon         WR         5-8         175         SO         1L         Mobile, Ala/ Murphy           53         Peek, Scott         LB         6-1         220         RJR         SQ         Tampa/Freedom           97         Phillips, Brad         K         5-9         190         SO         1L         Gainesville/Buchholz           86         Postell, Josh         TE         6-3         230         RJR         IL         Atlanta, Ga./Therell           7         Powell, Ronald         DE         6-4         245         SO         1L         Morero Valley, Calif./Rancho Verde           13         Provancha, Christian         QB         6-5         215         SO         SQ         Cocco/Coco/Cocoa/Gocoa Beach           15         Purifoy, Loucheiz         CB         6-0         171	73	Nixon, Xavier	T	6-5	295	JR	2L	Fayetteville, N.C./Jack Britt
18   Parrish, Ryan   QB   6-2   205   SO   SQ   Lakeland/Lakeland Christian	91	Okine, Earl	DE	6-6	290	RJR	1L	Gainesville/Gainesville
Patchan, Matt	68	Orr, Leon	DT	6-4	299	RFR	SQ	New Port Richey/ Gulf
83         Patton, Solomon         WR         5-8         175         SO         IL         Mobile, Ala./ Murphy           53         Peck, Scott         LB         6-1         220         RJR         SQ         Tampa/Freedom           97         Phillips, Brad         K         5-9         190         SO         IL         Gainesville/Buchholz           86         Postel, Josh         TE         6-3         230         RJR         IL         Gainesville/Buchholz           7         Powell, Ronald         DE         6-4         245         SO         IL         Moreno Valley, Calif/Rancho Verde           13         Provancha, Christian         QB         6-5         215         SO         SQ         Cocoal/Cocoa Beach           15         Purifoy, Loucheiz         CB         6-0         171         FR         HS         Pensacola/Pine Forest           1         Rainey, Chris         RB         5-9         180         RSO         IL         New London, Conn./New London           11         Reed, Jordan         TE         6-3         240         RSO         IL         New London, Conn./New London           11         Riseant, Jordan         TE         6-3         240 <td>18</td> <td>Parrish, Ryan</td> <td>QB</td> <td>6-2</td> <td>205</td> <td>SO</td> <td>SQ</td> <td>Lakeland/Lakeland Christian</td>	18	Parrish, Ryan	QB	6-2	205	SO	SQ	Lakeland/Lakeland Christian
53         Peek, Scott         LB         6-1         220         RJR         SQ         Tampa/Freedom           97         Phillips, Brad         K         5-9         190         SO         1L         Gainesville/Buchholz           86         Postell, Josh         TE         6-3         230         RJR         1L         Atlanta, Ga./Therrell           7         Powell, Ronald         DE         6-4         245         SO         1L         Moreno Valley, Calif./Rancho Verde           13         Provancha, Christian         QB         6-5         215         SO         SQ         Cocoa/Cocoa Beach           15         Purifoy, Loucheiz         CB         6-0         171         FR         HS         Pensacola/Pine Forest           1         Rainey, Chris         RB         5-9         180         RSO         1L         New London, Conn./New London           11         Reed, Jordan         TE         6-3         240         RSO         1L         New London, Conn./New London           11         Reed, Jordan         TE         6-3         240         RSO         1L         New London, Conn./New London           11         Reed, Jordan         TE         5-9         1	71	Patchan, Matt		6-6	295	RJR	2L	Tampa/Armwood
53         Peek, Scott         LB         6-1         220         RJR         SQ         Tampa/Freedom           97         Phillips, Brad         K         5-9         190         SO         1L         Gainesville/Buchholz           86         Postell, Josh         TE         6-3         230         RJR         1L         Atlanta, Ga./Therrell           7         Powell, Ronald         DE         6-4         245         SO         1L         Moreno Valley, Calif./Rancho Verde           13         Provancha, Christian         QB         6-5         215         SO         SQ         Cocoa/Cocoa Beach           15         Purifoy, Loucheiz         CB         6-0         171         FR         HS         Pensacola/Pine Forest           1         Rainey, Chris         RB         5-9         180         RSO         1L         New London, Conn./New London           11         Reed, Jordan         TE         6-3         240         RSO         1L         New London, Conn./New London           11         Reed, Jordan         TE         6-3         240         RSO         1L         New London, Conn./New London           11         Reed, Jordan         TE         5-9         1	83	Patton, Solomon	WR	5-8	175	SO	1L	Mobile, Ala./ Murphy
97         Phillips, Brad         K         5-9         190         SO         1L         Gainesville/Buchholz           86         Postell, Josh         TE         6-3         230         RJR         1L         Atlanta, Ga./Therrell           7         Powell, Ronald         DE         6-4         245         SO         1L         Moreno Valley, Calif./Rancho Verde           13         Provancha, Christian         QB         6-5         215         SO         SQ         Cocoal/Cocoa Beach           15         Purifoy, Loucheiz         CB         6-0         171         FR         HS         Pensacola/Pine Forest           1         Rainey, Chris         RB         5-9         180         RSO         1L         New London, Conn./New London           31         Riggs, Cody         CB         5-9         180         SO         1L         Fort Lauderdale/St. Thomas Aquinas           5         Roberson, Marcus         CB         6-1         175         FR         HS         Ft. Lauderdale/St. Thomas Aquinas           50         Robey, Sam         C         6-4         295         RJR         2L         Louisville, Ky./Trinity           37         Sanders, Brandon         CB <t< td=""><td>53</td><td>Peek, Scott</td><td>LB</td><td>6-1</td><td>220</td><td>RJR</td><td>SQ</td><td>* *</td></t<>	53	Peek, Scott	LB	6-1	220	RJR	SQ	* *
86         Postell, Josh         TE         6-3         230         RJR         1L         Atlanta, Ga./Therrell           7         Powell, Ronald         DE         6-4         245         SO         1L         Moreno Valley, Calif./Rancho Verde           13         Provancha, Christian         QB         6-5         215         SO         SQ         Cocoa/Cocoa Beach           15         Purifoy, Loucheiz         CB         6-0         171         FR         HS         Pensacola/Pine Forest           1         Rainey, Chris         RB         5-9         180         RSR         3L         Lakeland/Lakeland           11         Reed, Jordan         TE         6-3         240         RSO         1L         New London, Conn./New London           31         Rigges, Cody         CB         5-9         180         SO         1L         For Lauderdale/St. Thomas Aquinas           5         Roberson, Marcus         CB         6-1         175         FR         HS         Ft. Lauderdale/St. Thomas Aquinas           5         Roberson, Marcus         CB         6-1         175         FR         HS         Ft. Lauderdale/St. Thomas Aquinas           5         Roberson, Marcus         CB	97	Phillips, Brad	K	5-9	190			
Provach, Christian   QB   G-5   215   SO   SQ   Cocoa/Cocoa Beach	86		TE	6-3	230	RIR	1L	Atlanta, Ga./Therrell
13   Provancha, Christian   QB   6-5   215   SO   SQ   Cocoa/Cocoa Beach     15   Purifoy, Loucheiz   CB   6-0   171   FR   HS   Pensacola/Pine Forest     1   Rainey, Chris   RB   5-9   180   RSR   3L   Lakeland/Lakeland     11   Reed, Jordan   TE   6-3   240   RSO   1L   New London, Conn./New London     13   Riggs, Cody   CB   5-9   180   SO   1L   Fort Lauderdale/St. Thomas Aquinas     15   Roberson, Marcus   CB   6-1   175   FR   HS   Ft. Lauderdale/St. Thomas Aquinas     15   Roberson, Marcus   CB   6-1   175   FR   HS   Ft. Lauderdale/St. Thomas Aquinas     16   Robey, Sam   C   6-4   295   RJR   2L   Louisville, Ky./Trinity     17   Sams, Ben   RB   5-11   215   SO   SQ   St. Petersburg/St. Petersburg     18   Sanders, Brandon   CB   5-9   185   SO   SQ   Ocala/Carver     18   Saunders, De'Ante   CB   5-9   190   FR   HS   DeLand/DeLand     18   Schmitt, Jesse   FB   5-7   175   SO   HS   Palm Beach Gardens/Cardinal Newman     19   Schoonover, Solomon   WR   6-3   215   SR   SQ   Aventura/Hillel Community School     19   Shaw, Josh   S   6-0   205   SO   SQ   Palmdale, Calif./Palmdale     20   Showers, Valdez   CB   5-11   192   FR   HS   Madison   Heights, Mich./Madison     17   Silberman, Ian   G   6-4   300   SO   SQ   Orange Park/Fleming Island     18   Story, Ja'Juan   WR   6-3   196   FR   HS   Brooksville/Nature Coast Technical     19   Sturgis, Caleb   K   5-10   190   RJR   3L   St. Augustine/St. Augustine     19   Sturgis, Caleb   K   5-10   215   JR   SQ   Palm Beach/Glades Central     19   Sturgis, Caleb   K   5-11   200   RSR   3L   Belle Glade/Glades Central     10   Thompson, Deonte   WR   5-11   200   RSR   3L   Belle Glade/Glades Central     17   Taylor, Michael   LB   5-11   200   RSR   3L   Belle Glade/Glades Central     18   Taylor, Michael   LB   5-11   200   RSR   3L   Belle Glade/Glades Central     19   Trail, Lynden   DE   6-7   250   RFR   SQ   Ocala/Trinity Carbolic     10   Watkins, Jaylen   CB   5-11   195   SO   1L   Cape Coral/Cape Coral     10   Westbrook, Tevin   DE   6-5		-				-		
15   Purifoy, Loucheiz   CB   6-0   171   FR   HS   Pensacola/Pine Forest     Rainey, Chris   RB   5-9   180   RSR   3L   Lakeland/Lakeland     Reed, Jordan   TE   6-3   240   RSO   1L   New London, Conn./New London     31   Riggs, Cody   CB   5-9   180   SO   1L   Fort Lauderdale/St. Thomas Aquinas     52   Roberson, Marcus   CB   6-1   175   FR   HS   Ft. Lauderdale/St. Thomas Aquinas     53   Roberson, Marcus   CB   6-1   175   FR   HS   Ft. Lauderdale/St. Thomas Aquinas     54   Robey, Sam   C   6-4   295   RJR   2L   Louisville, Ky./Trinity     55   Roberson, Marcus   CB   5-9   185   SO   SQ   St. Petersburg/St. Petersburg     56   Robey, Sam   C   6-4   295   RJR   2L   Louisville, Ky./Trinity     57   Sams, Ben   RB   5-11   215   SO   SQ   St. Petersburg/St. Petersburg     58   Sanders, Brandon   CB   5-9   185   SO   SQ   Ocala/Carver     59   Saunders, De'Ante   CB   5-9   190   FR   HS   DeLand/DeLand     50   Schmitt, Jesse   FB   5-7   175   SO   HS   Palm Beach Gardens/Cardinal Newman     59   Schoonover, Solomon   WR   6-3   215   SR   SQ   Aventura/Hillel Community School     59   Shaw, Josh   S   6-0   205   SO   SQ   Palmdale, Calif./Palmdale     20   Showers, Valdez   CB   5-11   192   FR   HS   Madison Heights, Mich./Madison     77   Silberman, Ian   G   6-4   300   SO   SQ   Orange Park/Fleming Island     60   Steinmann, William   T   6-5   265   SR   2L   Daytona Beach/Spruce Creek     55   Stewart, Graham   LB   6-1   216   FR   HS   Middletown, Conn./Xavier     80   Story, Ja Juan   WR   6-3   196   FR   HS   Brooksville/Nature Coast Technical     19   Sturgis, Caleb   K   5-10   215   JR   SQ   Palm Beach/Glades Central     51   Taylor, Michael   LB   5-11   220   RFR   SQ   Atlanta, Ga./Westlake     62   Thompson, Deonte   WR   5-11   200   RSR   3L   Belle Glade/Glades Central     52   Trail, Lynden   DE   6-6   302   FR   HS   Dover, Del./Dover     52   Trail, Lynden   DE   6-7   250   RFR   SQ   Miami/Booker T. Washington     54   Watkins, Jaylen   CB   5-11   195   SO   L   Cape								·
1         Rainey, Chris         RB         5-9         180         RSR         3L         Lakeland/Lakeland           11         Reed, Jordan         TE         6-3         240         RSO         1L         New London, Conn./New London           31         Riggs, Cody         CB         5-9         180         SO         1L         Fort Lauderdale/St. Thomas Aquinas           5         Roberson, Marcus         CB         6-1         175         FR         HS         Ft. Lauderdale/St. Thomas Aquinas           50         Robey, Sam         C         6-4         295         RJR         2L         Louisville, Ky./Trinity           37         Sans, Ben         RB         5-11         215         SO         SQ         St. Petersburg/St. Petersburg           37         Sanders, Brandon         CB         5-9         185         SO         SQ         Ocala/Carver           26         Saunders, De'Ante         CB         5-9         190         FR         HS         DeLand/DeLand           35         Schoint, Jesse         FB         5-7         175         SO         HS         Palm Beach Gardens/Cardinal Newman           29         Schoonover, Solomon         WR         6-3		·	~				-	
11         Reed, Jordan         TE         6-3         240         RSO         1L         New London, Conn./New London           31         Riggs, Cody         CB         5-9         180         SO         1L         Fort Lauderdale/St. Thomas Aquinas           5         Roberson, Marcus         CB         6-1         175         FR         HS         Ft. Lauderdale/St. Thomas Aquinas           50         Robey, Sam         C         6-4         295         RJR         2L         Louisville, Ky./Tirinty           37         Sams, Ben         RB         5-11         215         SO         SQ         St. Petersburg/St. Petersburg           37         Sanders, Brandon         CB         5-9         185         SO         SQ         Ocala/Carver           26         Saunders, De'Ante         CB         5-9         185         SO         SQ         Ocala/Carver           26         Saunders, De'Ante         CB         5-9         190         FR         HS         DeLand/DeLand           35         Schmitt, Jesse         FB         5-7         175         SO         HS         Palm Beach Gardens/Cardinal Newman           29         Schoover, Solomon         WR         6-3								
31         Riggs, Cody         CB         5-9         180         SO         11         Fort Lauderdale/St. Thomas Aquinas           5         Roberson, Marcus         CB         6-1         175         FR         HS         Ft. Lauderdale/St. Thomas Aquinas           50         Robey, Sam         C         6-4         295         RJR         2L         Louisville, Ky./Trinity           37         Sams, Ben         RB         5-11         215         SO         SQ         St. Petersburg/St. Petersburg           37         Sanders, Brandon         CB         5-9         185         SO         SQ         Ocala/Carver           26         Saunders, De'Ante         CB         5-9         190         FR         HS         DeLand/DeLand           35         Schmitt, Jesse         FB         5-7         175         SO         HS         Palm Beach Gardens/Cardinal Newman           29         Schoonover, Solomon         WR         6-3         215         SR         SQ         Aventura/Hillel Community School           9         Shaw, Josh         S         6-0         205         SO         SQ         Palm Beach Gardens/Cardinal Newman           20         Showers, Valdez         CB		•						
5         Roberson, Marcus         CB         6-1         175         FR         HS         Ft. Lauderdale/St. Thomas Aquinas           50         Robey, Sam         C         6-4         295         RJR         2L         Louisville, Ky./Trinity           37         Sams, Ben         RB         5-11         215         SO         SQ         St. Petersburg/St. Petersburg           37         Sanders, Brandon         CB         5-9         185         SO         SQ         Ocala/Carver           26         Saunders, De'Ante         CB         5-9         190         FR         HS         DeLand/DeLand           35         Schontors, Palorite         CB         5-9         190         FR         HS         DeLand/DeLand           35         Schoonover, Solomon         WR         6-3         215         SR         SQ         Aventura/Hillel Community School           29         Schoonover, Solomon         WR         6-3         215         SR         SQ         Aventura/Hillel Community School           29         Shaw, Josh         S         6-0         205         SO         SQ         Palmdale, Calif, Palmdale           20         Showers, Valdez         CB         5-11		•						
50         Robey, Sam         C         6-4         295         RJR         2L         Louisville, Ky,/Trinity           37         Sams, Ben         RB         5-11         215         SO         SQ         St. Petersburg/St. Petersburg           37         Sanders, Brandon         CB         5-9         185         SO         SQ         Ocala/Carver           26         Saunders, De'Ante         CB         5-9         190         FR         HS         DeLand/DeLand           35         Schmitt, Jesse         FB         5-7         175         SO         HS         Palm Beach Gardens/Cardinal Newman           29         Schoonover, Solomon         WR         6-3         215         SR         SQ         Aventura/Hillel Community School           9         Shaw, Josh         S         6-0         205         SO         SQ         Palmdale, Calif./Palmdale           20         Showers, Valdez         CB         5-11         192         FR         HS         Madison Heights, Mich./Madison           77         Silberman, Ian         G         6-4         300         SO         SQ         Orange Park/Fleming Island           60         Steinmann, William         T         6-5								-
37         Sams, Ben         RB         5-11         215         SO         SQ         St. Petersburg/St. Petersburg           37         Sanders, Brandon         CB         5-9         185         SO         SQ         Ocala/Carver           26         Saunders, De'Ante         CB         5-9         190         FR         HS         DeLand/DeLand           35         Schmitt, Jesse         FB         5-7         175         SO         HS         Palm Beach Gardens/Cardinal Newman           29         Schoonover, Solomon         WR         6-3         215         SR         SQ         Aventura/Hillel Community School           9         Shaw, Josh         S         6-0         205         SO         SQ         Palmdale, Calif./Palmdale           20         Showers, Valdez         CB         5-11         192         FR         HS         Madison Heights, Mich./Madison           77         Silberman, Ian         G         6-4         300         SO         SQ         Orange Park/Fleming Island           60         Steinmann, William         T         6-5         265         SR         2L         Daytona Beach/Spruce Creek           55         Stewart, Graham         LB								•
37         Sanders, Brandon         CB         5-9         185         SO         SQ         Ocala/Carver           26         Saunders, De'Ante         CB         5-9         190         FR         HS         DeLand/DeLand           35         Schmitt, Jesse         FB         5-7         175         SO         HS         Palm Beach Gardens/Cardinal Newman           29         Schoonover, Solomon         WR         6-3         215         SR         SQ         Aventura/Hillel Community School           9         Shaw, Josh         S         6-0         205         SO         SQ         Palmdale, Calif./Palmdale           20         Showers, Valdez         CB         5-11         192         FR         HS         Madison Heights, Mich./Madison           77         Silberman, Ian         G         6-4         300         SO         SQ         Orange Park/Fleming Island           60         Steinmann, William         T         6-5         265         SR         2L         Daytona Beach/Spruce Creek           55         Stewart, Graham         LB         6-1         216         FR         HS         Middletown, Conn./Xavier           80         Story, Ja'Juan         WR         6						-		
26 Saunders, De'Ante CB 5-9 190 FR HS DeLand/DeLand 35 Schmitt, Jesse FB 5-7 175 SO HS Palm Beach Gardens/Cardinal Newman 29 Schoonover, Solomon WR 6-3 215 SR SQ Aventura/Hillel Community School 9 Shaw, Josh S 6-0 205 SO SQ Palmdale, Calif./Palmdale 20 Showers, Valdez CB 5-11 192 FR HS Madison Heights, Mich./Madison 77 Silberman, Ian G 6-4 300 SO SQ Orange Park/Fleming Island 60 Steinmann, William T 6-5 265 SR 2L Daytona Beach/Spruce Creek 55 Stewart, Graham LB 6-1 216 FR HS Middletown, Conn./Xavier 80 Story, Ja'Juan WR 6-3 196 FR HS Brooksville/Nature Coast Technical 19 Sturgis, Caleb K 5-10 190 RJR 3L St. Augustine/St. Augustine 95 Succes, Hygens LB 5-10 215 JR SQ Palm Beach/Glades Central 51 Taylor, Michael LB 5-11 220 RFR SQ Atlanta, Ga./Westlake 6 Thompson, Deonte WR 5-11 200 RSR 3L Belle Glade/Glades Central 63 Thurman, Trip G 6-6 302 FR HS Dover, Del./Dover 92 Trail, Lynden DE 6-7 250 RFR SQ Miami/Booker T. Washington 95 Velez, Francisco WR 5-9 180 SO SQ Ocala/Trinity Catholic 14 Watkins, Jaylen CB 5-11 195 SO 1L Cape Coral/Cape Coral 97 Westbrook, Tevin DE 6-5 268 FR HS Coconut Creek/North Broward Prep 66 Wilson, James G 6-3 325 RSR 2L St. Augustine/Nease								
Schmitt, Jesse FB 5-7 175 SO HS Palm Beach Gardens/Cardinal Newman  29 Schoonover, Solomon WR 6-3 215 SR SQ Aventura/Hillel Community School  9 Shaw, Josh S 6-0 205 SO SQ Palmdale, Calif./Palmdale  20 Showers, Valdez CB 5-11 192 FR HS Madison Heights, Mich./Madison  77 Silberman, Ian G 6-4 300 SO SQ Orange Park/Fleming Island  60 Steinmann, William T 6-5 265 SR 2L Daytona Beach/Spruce Creek  55 Stewart, Graham LB 6-1 216 FR HS Middletown, Conn./Xavier  80 Story, Ja'Juan WR 6-3 196 FR HS Brooksville/Nature Coast Technical  19 Sturgis, Caleb K 5-10 190 RJR 3L St. Augustine/St. Augustine  95 Succes, Hygens LB 5-10 215 JR SQ Palm Beach/Glades Central  51 Taylor, Michael LB 5-11 220 RFR SQ Atlanta, Ga./Westlake  6 Thompson, Deonte WR 5-11 200 RSR 3L Belle Glade/Glades Central  63 Thurman, Trip G 6-6 302 FR HS Dover, Del./Dover  92 Trail, Lynden DE 6-7 250 RFR SQ Miami/Booker T. Washington  95 Velez, Francisco WR 5-9 180 SO SQ Ocala/Trinity Catholic  14 Watkins, Jaylen CB 5-11 195 SO 1L Cape Coral/Cape Coral  97 Westbrook, Tevin DE 6-5 268 FR HS Coconut Creek/North Broward Prep  66 Wilson, James G 6-3 325 RSR 2L St. Augustine/Nease		·						
29 Schoonover, Solomon WR 6-3 215 SR SQ Aventura/Hillel Community School 9 Shaw, Josh S 6-0 205 SO SQ Palmdale, Calif./Palmdale 20 Showers, Valdez CB 5-11 192 FR HS Madison Heights, Mich./Madison 77 Silberman, Ian G 6-4 300 SO SQ Orange Park/Fleming Island 60 Steinmann, William T 6-5 265 SR 2L Daytona Beach/Spruce Creek 55 Stewart, Graham LB 6-1 216 FR HS Middletown, Conn./Xavier 80 Story, Ja'Juan WR 6-3 196 FR HS Brooksville/Nature Coast Technical 19 Sturgis, Caleb K 5-10 190 RJR 3L St. Augustine/St. Augustine 95 Succes, Hygens LB 5-10 215 JR SQ Palm Beach/Glades Central 51 Taylor, Michael LB 5-11 220 RFR SQ Atlanta, Ga./Westlake 6 Thompson, Deonte WR 5-11 200 RSR 3L Belle Glade/Glades Central 63 Thurman, Trip G 6-6 302 FR HS Dover, Del./Dover 92 Trail, Lynden DE 6-7 250 RFR SQ Miami/Booker T. Washington 95 Velez, Francisco WR 5-9 180 SO SQ Ocala/Trinity Catholic 14 Watkins, Jaylen CB 5-11 195 SO 1L Cape Coral/Cape Coral 97 Westbrook, Tevin DE 6-5 268 FR HS Coconut Creek/North Broward Prep 66 Wilson, James G 6-3 325 RSR 2L St. Augustine/Nease								
9 Shaw, Josh S 6-0 205 SO SQ Palmdale, Calif./Palmdale 20 Showers, Valdez CB 5-11 192 FR HS Madison Heights, Mich./Madison 77 Silberman, Ian G 6-4 300 SO SQ Orange Park/Fleming Island 60 Steinmann, William T 6-5 265 SR 2L Daytona Beach/Spruce Creek 55 Stewart, Graham LB 6-1 216 FR HS Middletown, Conn./Xavier 80 Story, Ja'Juan WR 6-3 196 FR HS Brooksville/Nature Coast Technical 19 Sturgis, Caleb K 5-10 190 RJR 3L St. Augustine/St. Augustine 95 Succes, Hygens LB 5-10 215 JR SQ Palm Beach/Glades Central 51 Taylor, Michael LB 5-11 220 RFR SQ Atlanta, Ga./Westlake 6 Thompson, Deonte WR 5-11 200 RSR 3L Belle Glade/Glades Central 63 Thurman, Trip G 6-6 302 FR HS Dover, Del./Dover 92 Trail, Lynden DE 6-7 250 RFR SQ Miami/Booker T. Washington 95 Velez, Francisco WR 5-9 180 SO SQ Ocala/Trinity Catholic 14 Watkins, Jaylen CB 5-11 195 SO 1L Cape Coral/Cape Coral 97 Westbrook, Tevin DE 6-5 268 FR HS Coconut Creek/North Broward Prep 66 Wilson, James G 6-3 325 RSR 2L St. Augustine/Nease		-						
20 Showers, Valdez CB 5-11 192 FR HS Madison Heights, Mich./Madison 77 Silberman, Ian G 6-4 300 SO SQ Orange Park/Fleming Island 60 Steinmann, William T 6-5 265 SR 2L Daytona Beach/Spruce Creek 55 Stewart, Graham LB 6-1 216 FR HS Middletown, Conn./Xavier 80 Story, Ja'Juan WR 6-3 196 FR HS Brooksville/Nature Coast Technical 19 Sturgis, Caleb K 5-10 190 RJR 3L St. Augustine/St. Augustine 95 Succes, Hygens LB 5-10 215 JR SQ Palm Beach/Glades Central 51 Taylor, Michael LB 5-11 220 RFR SQ Atlanta, Ga./Westlake 6 Thompson, Deonte WR 5-11 200 RSR 3L Belle Glade/Glades Central 63 Thurman, Trip G 6-6 302 FR HS Dover, Del./Dover 92 Trail, Lynden DE 6-7 250 RFR SQ Miami/Booker T. Washington 95 Velez, Francisco WR 5-9 180 SO SQ Ocala/Trinity Catholic 14 Watkins, Jaylen CB 5-11 195 SO 1L Cape Coral/Cape Coral 97 Westbrook, Tevin DE 6-5 268 FR HS Coconut Creek/North Broward Prep 66 Wilson, James G 6-3 325 RSR 2L St. Augustine/Nease								·
77 Silberman, Ian G 6-4 300 SO SQ Orange Park/Fleming Island 60 Steinmann, William T 6-5 265 SR 2L Daytona Beach/Spruce Creek 55 Stewart, Graham LB 6-1 216 FR HS Middletown, Conn./Xavier 80 Story, Ja'Juan WR 6-3 196 FR HS Brooksville/Nature Coast Technical 19 Sturgis, Caleb K 5-10 190 RJR 3L St. Augustine/St. Augustine 95 Succes, Hygens LB 5-10 215 JR SQ Palm Beach/Glades Central 51 Taylor, Michael LB 5-11 220 RFR SQ Atlanta, Ga./Westlake 6 Thompson, Deonte WR 5-11 200 RSR 3L Belle Glade/Glades Central 63 Thurman, Trip G 6-6 302 FR HS Dover, Del./Dover 92 Trail, Lynden DE 6-7 250 RFR SQ Miami/Booker T. Washington 95 Velez, Francisco WR 5-9 180 SO SQ Ocala/Trinity Catholic 14 Watkins, Jaylen CB 5-11 195 SO 1L Cape Coral/Cape Coral 97 Westbrook, Tevin DE 6-5 268 FR HS Coconut Creek/North Broward Prep 66 Wilson, James G 6-3 325 RSR 2L St. Augustine/Nease		•						
60 Steinmann, William T 6-5 265 SR 2L Daytona Beach/Spruce Creek 55 Stewart, Graham LB 6-1 216 FR HS Middletown, Conn./Xavier 80 Story, Ja'Juan WR 6-3 196 FR HS Brooksville/Nature Coast Technical 19 Sturgis, Caleb K 5-10 190 RJR 3L St. Augustine/St. Augustine 95 Succes, Hygens LB 5-10 215 JR SQ Palm Beach/Glades Central 51 Taylor, Michael LB 5-11 220 RFR SQ Atlanta, Ga./Westlake 6 Thompson, Deonte WR 5-11 200 RSR 3L Belle Glade/Glades Central 63 Thurman, Trip G 6-6 302 FR HS Dover, Del./Dover 92 Trail, Lynden DE 6-7 250 RFR SQ Miami/Booker T. Washington 95 Velez, Francisco WR 5-9 180 SO SQ Ocala/Trinity Catholic 14 Watkins, Jaylen CB 5-11 195 SO 1L Cape Coral/Cape Coral 97 Westbrook, Tevin DE 6-5 268 FR HS Coconut Creek/North Broward Prep 66 Wilson, James G 6-3 325 RSR 2L St. Augustine/Nease								
55 Stewart, Graham  LB  6-1  216  FR  HS  Middletown, Conn./Xavier  80 Story, Ja'Juan  WR  6-3  196  FR  HS  Brooksville/Nature Coast Technical  19 Sturgis, Caleb  K  5-10  190  RJR  3L  St. Augustine/St. Augustine  95 Succes, Hygens  LB  5-10  215  JR  SQ  Palm Beach/Glades Central  51 Taylor, Michael  LB  5-11  220  RFR  SQ  Atlanta, Ga./Westlake  6 Thompson, Deonte  WR  5-11  200  RSR  3L  Belle Glade/Glades Central  63 Thurman, Trip  G  6-6  302  FR  HS  Dover, Del./Dover  92 Trail, Lynden  DE  6-7  250  RFR  SQ  Miami/Booker T. Washington  95 Velez, Francisco  WR  5-9  180  SO  SQ  Ocala/Trinity Catholic  14 Watkins, Jaylen  CB  5-11  195  SO  1L  Cape Coral/Cape Coral  97 Westbrook, Tevin  DE  6-5  268  FR  HS  Coconut Creek/North Broward Prep  66  Wilson, James  G  6-3  325  RSR  2L  St. Augustine/Nease								
80 Story, Ja'Juan WR 6-3 196 FR HS Brooksville/Nature Coast Technical 19 Sturgis, Caleb K 5-10 190 RJR 3L St. Augustine/St. Augustine 95 Succes, Hygens LB 5-10 215 JR SQ Palm Beach/Glades Central 51 Taylor, Michael LB 5-11 220 RFR SQ Atlanta, Ga./Westlake 6 Thompson, Deonte WR 5-11 200 RSR 3L Belle Glade/Glades Central 63 Thurman, Trip G 6-6-6 302 FR HS Dover, Del./Dover 92 Trail, Lynden DE 6-7 250 RFR SQ Miami/Booker T. Washington 95 Velez, Francisco WR 5-9 180 SO SQ Ocala/Trinity Catholic 14 Watkins, Jaylen CB 5-11 195 SO 1L Cape Coral/Cape Coral 97 Westbrook, Tevin DE 6-5 268 FR HS Coconut Creek/North Broward Prep 66 Wilson, James G 6-3 325 RSR 2L St. Augustine/Nease								
19 Sturgis, Caleb K 5-10 190 RJR 3L St. Augustine/St. Augustine 95 Succes, Hygens LB 5-10 215 JR SQ Palm Beach/Glades Central 51 Taylor, Michael LB 5-11 220 RFR SQ Atlanta, Ga./Westlake 6 Thompson, Deonte WR 5-11 200 RSR 3L Belle Glade/Glades Central 63 Thurman, Trip G 6-6-6 302 FR HS Dover, Del./Dover 92 Trail, Lynden DE 6-7 250 RFR SQ Miami/Booker T. Washington 95 Velez, Francisco WR 5-9 180 SO SQ Ocala/Trinity Catholic 14 Watkins, Jaylen CB 5-11 195 SO 1L Cape Coral/Cape Coral 97 Westbrook, Tevin DE 6-5 268 FR HS Coconut Creek/North Broward Prep 66 Wilson, James G 6-3 325 RSR 2L St. Augustine/Nease								
95 Succes, Hygens LB 5-10 215 JR SQ Palm Beach/Glades Central 51 Taylor, Michael LB 5-11 220 RFR SQ Atlanta, Ga./Westlake 6 Thompson, Deonte WR 5-11 200 RSR 3L Belle Glade/Glades Central 63 Thurman, Trip G 6-6 302 FR HS Dover, Del./Dover 92 Trail, Lynden DE 6-7 250 RFR SQ Miami/Booker T. Washington 95 Velez, Francisco WR 5-9 180 SO SQ Ocala/Trinity Catholic 14 Watkins, Jaylen CB 5-11 195 SO 1L Cape Coral/Cape Coral 97 Westbrook, Tevin DE 6-5 268 FR HS Coconut Creek/North Broward Prep 66 Wilson, James G 6-3 325 RSR 2L St. Augustine/Nease								
51 Taylor, Michael LB 5-11 220 RFR SQ Atlanta, Ga./Westlake 6 Thompson, Deonte WR 5-11 200 RSR 3L Belle Glade/Glades Central 63 Thurman, Trip G 6-6 302 FR HS Dover, Del./Dover 92 Trail, Lynden DE 6-7 250 RFR SQ Miami/Booker T. Washington 95 Velez, Francisco WR 5-9 180 SO SQ Ocala/Trinity Catholic 14 Watkins, Jaylen CB 5-11 195 SO 1L Cape Coral/Cape Coral 97 Westbrook, Tevin DE 6-5 268 FR HS Coconut Creek/North Broward Prep 66 Wilson, James G 6-3 325 RSR 2L St. Augustine/Nease		•						
6 Thompson, Deonte WR 5-11 200 RSR 3L Belle Glade/Glades Central 63 Thurman, Trip G 6-6 302 FR HS Dover, Del./Dover 92 Trail, Lynden DE 6-7 250 RFR SQ Miami/Booker T. Washington 95 Velez, Francisco WR 5-9 180 SO SQ Ocala/Trinity Catholic 14 Watkins, Jaylen CB 5-11 195 SO 1L Cape Coral/Cape Coral 97 Westbrook, Tevin DE 6-5 268 FR HS Coconut Creek/North Broward Prep 66 Wilson, James G 6-3 325 RSR 2L St. Augustine/Nease								
63 Thurman, Trip G 6-6 302 FR HS Dover, Del./Dover 92 Trail, Lynden DE 6-7 250 RFR SQ Miami/Booker T. Washington 95 Velez, Francisco WR 5-9 180 SO SQ Ocala/Trinity Catholic 14 Watkins, Jaylen CB 5-11 195 SO 1L Cape Coral/Cape Coral 97 Westbrook, Tevin DE 6-5 268 FR HS Coconut Creek/North Broward Prep 66 Wilson, James G 6-3 325 RSR 2L St. Augustine/Nease		•						
92 Trail, Lynden DE 6-7 250 RFR SQ Miami/Booker T. Washington 95 Velez, Francisco WR 5-9 180 SO SQ Ocala/Trinity Catholic 14 Watkins, Jaylen CB 5-11 195 SO 1L Cape Coral/Cape Coral 97 Westbrook, Tevin DE 6-5 268 FR HS Coconut Creek/North Broward Prep 66 Wilson, James G 6-3 325 RSR 2L St. Augustine/Nease								
95 Velez, Francisco WR 5-9 180 SO SQ Ocala/Trinity Catholic 14 Watkins, Jaylen CB 5-11 195 SO 1L Cape Coral/Cape Coral 97 Westbrook, Tevin DE 6-5 268 FR HS Coconut Creek/North Broward Prep 66 Wilson, James G 6-3 325 RSR 2L St. Augustine/Nease								
14 Watkins, JaylenCB5-11195SO1LCape Coral/Cape Coral97 Westbrook, TevinDE6-5268FRHSCoconut Creek/North Broward Prep66 Wilson, JamesG6-3325RSR2LSt. Augustine/Nease		•						C C
97 Westbrook, Tevin DE 6-5 268 FR HS Coconut Creek/North Broward Prep 66 Wilson, James G 6-3 325 RSR 2L St. Augustine/Nease								-
66 Wilson, James G 6-3 325 RSR 2L St. Augustine/Nease	14	• •						
·								-
78 Young, David G 6-4 300 RJR 1L Edwardsville, Ill./Edwardsville	66				325			· ·
	78	Young, David	G	6-4	300	RJR	1L	Edwardsville, Ill./Edwardsville

### Numerical Roster

	Koster
#	
44	Jonathan Dornbush
45	David Harding
46	Drew Ferris
47	John Crofoot
48	Neiron Ball
49	Darrin Kitchens
50	Cody Hampton
	Sam Robey
51	Michael Taylor
52	
53	
	Christopher Guido
	Graham Stewart
58	
	William Steinmann
	Cole Gilliam
	Trip Thurman
	Kyle Koehne
	Tommy Jordan
66	James Wilson
67	Jon Halapio
68	Leon Orr
71	Matt Patchan
72	
73	-
	Chaz Green
	Ian Silberman
	David Young
	Ja'Juan Story
81	
	Omarius Hines
	Solomon Patton
	Quinton Dunbar
	Frankie Hammond
	Clay Burton
	Josh Postell
	Michael McFarland
89	Stephen Alli
91	Earl Okine
92	Lynden Trail
93	Kedric Johnson
94	Gerry Marseille
95	Hygens Succes
95	Francisco Velez
96	William Green
97	Brad Phillips
97	Tevin Westbrook
98	Zachary Brust
99	Omar Hunter
77	Omai i iuntei

### **Pronunciation Guide**

Gideon Ajagbeuh-JOB-ee
Nick Alajajian AL-uh-ZHAY-zhun
Stephen AlliAL-ee
Neiron Ball NEE-ron

Sharrif Floyd	sha-REEF
Mike Gillislee	GILL-iss-lee
Christopher Guido	GUY-doh
Jon Halapio	. HAL-uh-PEE-oh

Kyle Koehne	 KO-nee
Xavier Nixon	 ex-AY-vior
Earl Okine	 . OH-kine

# Will Muschamp

### **HEAD COACH**



began his search for the University of Florida's next head football coach, he knew exactly what he was looking for in a coach: someone familiar with the Southeastern Conference, a coach who had competed on the big stage, a relentless recruiter who was familiar with the state of Florida and the SEC and someone with energy and passion. From the very beginning, the search honed in on one person and on December 11, 2010, former Gainesville native Will Muschamp was introduced by Foley as the 23rd head coach in Florida football history.

It's very rare that where you come from and where you're going are the exact same place; that boyhood dreams and coaching schemes are one and the same. His old Gainesville friends say Will Muschamp was destined to coach the Gators.

— Mike Bianchi, Orlando Sentinel "It was very, very clear early on that this was the guy we wanted to bring to Gainesville to lead our football program and build on the wonderful foundation that's been left here by Urban Meyer,' said Foley at Muschamp's introductory press conference.

Muschamp, 39, came to UF after being the coach-in-waiting and defensive coordi-

prize in 2003 while defensive coordinator at LSU, and coached in a third BCS bowl game following the 2008 season, when Texas won the Fiesta Bowl. In addition to his national championship past, Muschamp has coached in the SEC Championship Game twice and in the Big 12 Championship Game once, coming out on the winning side in each of those three contests.

This is a dream come true to be the head coach of the Florida Gators...I have great memories watching SEC football with my father on Saturdays and playing football in the backyard with my two brothers right here in Gainesville.

—Will Muschamp

nator at the University of Texas since November 2008. He brings 16 years of coaching experience with him, including 12 years in the SEC, eight as a coach and four as a player at the University of Georgia. Muschamp has also served as defensive coordinator at Auburn University (2006-07) and LSU (2002-04; he was LSU's linebackers coach in 2001) and was a finalist for the 2007 Broyles Award as the nation's top assistant coach. The son of a football coach, he turned down appointments at West Point and Annapolis to become a four-year letterman as a safety at the University of Georgia from 1991-94, where he was voted defensive co-captain as a senior.

"This is a dream come true to be the head coach of the Florida Gators," said Muschamp, who spent nine of his child-hood living on 22nd Street in this city. "I grew up watching the Gators and whatever other SEC team was on television. I have great memories watching SEC football with my father on Saturdays and playing football in the back yard with my two brothers right here in Gainesville."

Not only does Muschamp, a highlyrespected coach among both his peers and his players, bring collegiate and National Football League experience back to Gainesville, he also brings a wealth of big-game experience. He has coached in two national championship games, winning the ultimate In his five seasons as an SEC defensive coordinator, Muschamp's defenses ranked among the nation's top 10 in total defense every single year, while always maintaining a top-15 rating in scoring defense, including three times inside the top 10.

In four of his eight seasons overall as a Division I defensive coordinator, the high-energy coach's team has allowed less than 100 rushing yards per game and has twice yielded less than 75 rushing yards per game. His 2003 LSU defense was third in the country by allowing 67 yards per game on the ground, the best mark by an SEC team in the 2000s, while Texas gave up just 72.3 yards on the ground in 2009 to pace the nation.

From 2008-10 under Muschamp's guidance, the Texas defense ranked No. 1 in the nation with 119 sacks for 949 yards lost. His unit also ranked in the top 10 nationally during the same time frame in several other major categories, allowing 2.9 yards per rushing attempt (third), 96.7 rushing yards per game (fourth), 297.4 yards per game (seventh), all of which are Big 12 bests during that span. He also helped the Longhorns' defense to top-20 rankings during his tenure at Texas, with 650 first downs allowed (18th) and a 114.3 pass efficiency defense (20th).

In 2009, the Texas Longhorns advanced to the BCS National Championship Game

as Muschamp's charges gave up just 73.1 rushing yards per game, the best figure by any BCS school from 2008-10. The Longhorns also led the nation in 2009 in third-down defense (26.5 percent), turnovers created (37, tied with Ohio University) and interceptions (25) as Texas claimed the Big 12 championship in 2009.

Under Muschamp's tutelage at Texas, Brian Orakpo claimed the 2008 Rotary Lombardi Award (lineman of the year), Bronko Nagurski Trophy (most outstanding defensive player) and Ted Hendricks Award (top defensive end), while the Longhorns' defense saw Sergio Kindle become the first player in college football history to be named a finalist for both the Butkus Award (nation's top linebacker) and the Hendricks Award. Earl Thomas also earned finalist honors for the Jim Thorpe Award in 2009. In 2010, defensive end Sam Acho was named the winner of the William V. Campbell Trophy, awarded to college football's top student-athlete for combined academic success, football performance and exemplary community leadership.

In the last three NFL Drafts, Muschamp had a combined 11 players drafted, including nine in the first four rounds and two first-rounders in Orakpo and Thomas.

In a two-year stint as the defensive coordi-

Just from day one, you just want to play for a coach like that. He's a player's coach.

He wants to put a helmet on and play.

—Brian Orakpo, Washington Redskins linebacker and former All-American at Texas

nator at Auburn from 2006-07, Muschamp's defense ranked third in the nation in scoring defense (15.4 points per game) and fourth in the nation pass defense (170.7 pass yards per game). During the same time frame, Auburn ranked third in the SEC in total defense by holding opponents to 295.1 yards per game.

Muschamp's first full-time coaching experience in the SEC came at LSU as the linebackers coach for one season before being elevated to defensive coordinator from 2002-04. His 2003 defense helped



College Defenses Coached by Will Muschamp, 2002-10 (Ranks include only BCS Schools)

NCAA RANK	TEAM	GAMES	OPP. YDS RUSHING	YPG
1st	Ohio State	104	9,684	93.1
2nd	USC	104	9,815	94.4
3rd	Muschamp-Coached Teams	104	10,885	104.6
4th	Iowa	102	10,730	105.2

NCAA RANK	TEAM	OPP. RUSHING ATT.	YPC
1st	Ohio State	3,307	2.93
2nd	USC	3,325	2.95
3rd	Iowa	3,487	3.08
4th	Muschamp-Coached Teams	3,452	3.15
5th	Boston College	3,624	3.19

NCAA RANK	TEAM	GAMES	OPP. PTS ALLOWED	PPG
1st	Ohio State	104	1,493	14.4
2nd	Muschamp-Coached Teams	104	1,712	16.4
3rd	Virginia Tech	108	1,822	16.9
4th	Penn State	101	1,719	17.0
5th	Alabama	105	1.798	17.1

			OPP. THIRD-DOWN	
NCAA RANK	TEAM	GAMES	CONVERSIONS	%
1st	LSU	105	481 of 1,511	31.8
T-2nd	Muschamp-Coached Teams	104	478 of 1,489	32.1
T-2nd	Oklahoma	110	531 of 1,654	32.1
4th	Miami (Fla.)	102	478 of 1,478	32.3

NCAA RANK	TEAM	GAMES	OPP. PASSING YARDS	YPG
1st	Miami (Fla.)	102	17,290	169.5
2nd	LSU	105	18,446	175.6
3rd	Muschamp-Coached Teams	104	18,724	180.0
4th	Alabama	105	19,014	181.1
5th	Virginia Tech	108	20,097	186.1

## The Muschamp File

**Age:** 39

**Birthdate:** August 3, 1971 **Hometown:** Rome, Ga.

Education: 1994 – Bachelor's degree (Georgia); 1996

Master's degree (Auburn)

Family: Married to Carol Muschamp (formerly Davis). Has two sons: Jackson (9) and Whit (6)

#### **COACHING EXPERIENCE**

1995-96	Auburn (Graduate Assistant)
1998	West Georgia (Secondary)
1999	Eastern Kentucky (Secondary)
2000	Valdosta State (Defensive Coordinator)
2001	LSU (Linebackers)
2002-04	LSU (Defensive Coordinator/
	Linebackers)
2005	Miami Dolphins (Assistant Head
	Coach for Defense)
2006-07	Auburn (Defensive Coordinator/
	Secondary)
2008-10	Texas (Defensive Coordinator/
	Linebackers)

#### **BOWL GAMES AS A COACH**

1995	Outback	Auburn
1996	Independence	Auburn
2002	Sugar	LSU
2003	Cotton	LSU
2004	Sugar/BCS Championship	LSU
2005	Capital One	LSU
2007	Cotton	Auburn
2007	Chick-Fil-A	Auburn
2009	Fiesta Bowl	Texas
2010	BCS National Championship	Texas

#### **BOWL GAMES AS A PLAYER**

1991	Independence	Georgia
1993	Citrus	Georgia

#### **MUSCHAMP NOTABLES**

- He is the second-youngest head coach in the SEC
- Had a 17-inch steel rod inserted in his leg after breaking his tibia and fibula as a junior on his high school baseball team
- Keeps the steel rod in a shadowbox in his office to remind players about overcoming adversity
- Visited Florida as a senior in high school in hopes of earning a chance to walk on to the football team
- Father, Larry, played football at North Carolina and later coached football in Rome, Ga.
- Oldest brother, Mike, played football at Duke and is now a high school coach in Atlanta, Ga.
- Older brother, Pat, was an offensive lineman at West Point
- Was on LSU staff with Jimbo Fisher and Derek Dooley under Nick Saban
- Was awarded a scholarship at Georgia in the spring of his redshirt season
- Was teammates with Alabama Defensive Coordinator Kirby Smart at Georgia
- Also was on same staff with Smart at Valdosta State
- Graduated from Darlington High School in Georgia, lettering in football (four years), basketball (three years), track (four years) and baseball (four years).

### Will Muschamp's Nationally Ranked Defenses as a Defensive Coordinator (Top 10)

		(10)	
Year	School	Category	Rank
2010	Texas	Total Defense (300.1) Pass Defense (161.6) 1st Down Defense (16.17) 4th Down % (33.33)	6 6 7 T-7
2009	Texas	Rushing Defense (72.3) Interceptions (25) Turnovers Gained (37) 3rd Down % (26.50) Sacks (3.14) Total Defense (251.9) Tackles for Loss (8.00) Pass Eff. Defense (100.48)	1 1 T-1 1 T-2 3 8 10
2008	Texas	Sacks (3.62) Rushing Defense (83.5)	1 3
2007	Auburn	Scoring Defense (16.9) Total Defense (297.9) Pass Defense (173.2) Pass Defense Eff. (104.3)	6 6 6 7
2006	Auburn	Scoring Defense (13.9)	7
2004	LSU	Total Defense (256.9) Pass Defense (157.17) Rushing Defense (99.8) Pass Eff. Defense (103.02)	3 5 7 10
2003	LSU	Total Defense (252.0) Scoring Defense (11.0) Pass Efficiency Def (89.8) 3rd Down % (24.0) Rushing Defense (67.0) Interceptions (21) Turnovers Gained (33)	1 1 2 2 3 T-6 T-9
2002	LSU	Pass Defense (152.7) Pass Eff. Defense (93.8) Total Defense (286.7) 3rd Down % (29.3)	2 5 8 9

### NFL Players Coached by Will Muschamp as a Defensive Coordinator

a bololisivo occialitator			
Aaron Williams, Texas, DB	2nd Round of 2011 NFL Draft (Buffalo)		
Curtis Brown, Texas, DB	3rd Round of 2011 NFL Draft (Pittsburgh)		
Chykie Brown, Texas, DB	5th Round of 2011 NFL Draft (Baltimore)		
Earl Thomas, Texas, DB	1st Round of 2010 NFL Draft (Seattle)		
Sergio Kindle, Texas, LB	2nd Round of 2010 NFL Draft (Baltimore)		
Lamarr Houston, Texas, DE	2nd Round of 2010 NFL Draft (Oakland)		
Roddrick Muckelroy, Texas LB	4th Round of 2010 NFL Draft (Cincinnati)		
Walter McFadden, Auburn, DB	5th Round of 2010 NFL Draft (Oakland)		
Brian Orakpo, Texas, DE	1st Round of 2009 NFL Draft (Washington)		
Sen'Derrick Marks, Auburn, DT	2nd Round of 2009 NFL Draft (Tennessee)		
Jerraud Powers, Auburn, DB	3rd Round of 2009 NFL Draft (Indianapolis)		
Roy Miller, Texas, DT	3rd Round of 2009 NFL Draft (Tampa Bay)		
Henry Melton, Texas, DE	4th Round of 2009 NFL Draft (Chicago)		
Glenn Dorsey, LSU, DT	1st Round of 2008 NFL Draft (Kansas City)		
Quinten Groves, Auburn, DE	2nd Round of 2008 NFL Draft (Jacksonville)		
Pat Lee, Auburn, CB	2nd Round of 2008 NFL Draft (Green Bay)		
Chevis Jackson, LSU, CB	3rd Round of 2008 NFL Draft (Atlanta)		
Kevin Steltz, LSU, S	4th Round of 2008 NFL Draft (Chicago)		
Pat Sims, Auburn, DT	3rd Round of 2008 NFL Draft (Cincinnati)		
Jonathan Wihite, Auburn, CB	4th Round of 2008 NFL Draft (New England)		
LaRon Landry, LSU, FS	1st Round of 2007 NFL Draft (Washington)		
Will Herring, Auburn, LB	5th Round of 2007 NFL Draft (Seattle)		
David Irons, Auburn, CB	6th Round of 2007 NFL Draft (Atlanta)		
Claude Wroten, LSU, DT	3rd Round of 2006 NFL Draft (St. Louis)		
Kyle Williams, LSU, DT	5th Round of 2006 NFL Draft (Buffalo)		
Melvin Oliver, LSU, DE	6th Round of 2006 NFL Draft (San Francisco)		
Marcus Spears, LSU, DE	1st Round of 2005 NFL Draft (Dallas)		
Corey Webster, LSU, CB	2nd Round of 2005 NFL Draft (N.Y. Giants)		
Travis Daniels, LSU, CB	4th Round of 2005 NFL Draft (Miami)		
Marquise Hill, LSU, DE	2nd Round of 2004 NFL Draft (New England)		
Chad Lavalais, LSU, DT	5th Round of 2004 NFL Draft (Atlanta)		
Bradie James, LSU, DB	4th Round of 2003 NFL Draft (Dallas)		
Norman LeJeune, LSU, DB	7th Round of 2003 NFL Draft (Philadelphia)		
22 mlanama dan final a Fina finan dan dan dan dan a 12 ml	ld :		

### Did you Know...

- Coach Muschamp's defensive units held opponents to 20-points or less in 71 of 104 games and teams went 68-3 in those games.
- His units has 279 sacks and 115 interceptions in 104 games (18 returned for TD)

the Tigers to the national championship by leading the nation both in scoring defense (11.0 points per game) and total defense (252.0 yards per game), while finishing second nationally in pass efficiency defense (89.8) and third in rushing defense (67.0 yards per game). The Tigers allowed just 19 touchdowns all season in 2003, three less than the next closest competitor nationally.

Between his positions at LSU and Auburn, Muschamp spent a season with the NFL's Miami Dolphins in 2005 as Assistant Head Coach for Defense. He helped the Dolphins finish second in the league with 49 sacks, while leading Miami to top-10 finishes with 4.7 yards per play (seventh), 3.7 yards per rush (seventh) and 6.0 yards per pass (ninth).

The 1994 graduate of the University of Georgia moved immediately into coaching following his collegiate playing career, working as a graduate assistant at Auburn from 1995-96, earning his master's degree in 1996. He became a secondary coach at West Georgia (1998) and Eastern Kentucky (1999) before moving on to his first defensive coordinator position at Valdosta State for the 2000 season, where



I promise to bring a tremendous amount of passion and energy to work every day and my goal is to have our team bring the same type of attitude in everything we do both on and off the field. I want our team to play hard, with relentless effort and with toughness.

—Will Muschamp

he helped the Blazers to a 10-2 record and the Gulf South Conference championship with an 8-1 league mark.

In his playing career at Georgia, Muschamp earned his way from walk-on to scholarship player by the spring of his redshirt freshman season and eventually was named co-captain for his senior season. He also earned a spot on the SEC Academic Honor Roll in 1993.

Muschamp and his wife, Carol, have two sons, Jackson and Whit.

### Will Muschamp becomes one of 12 different current Gator head coaches who entered their first season at UF with five or fewer previous years as a collegiate head coach:

		Prior	
Sport	<b>Head Coach</b>	Experience	As a Gator Head Coach
Baseball	Kevin O'Sullivan	None	2007-08 was his first year; 2010 NCAA College World Series & SEC Champions
Men's Basketball	Billy Donovan	2 years	2006 & 2007 NCAA Champions
Women's Basketball	Amanda Butler	2 years	2007-08 was first year; postseason all four years, NCAA Tourney in '09
Football	Will Muschamp	None	Hired on December, 11, 2010
Women's Golf	Jan Dowling	None	2010 NCAA East Regional; 2011 Top 10 Finish
Gymnastics	Rhonda Faehn	None	No. 1 ranking in 2007; third at 2007, fourth in '08 & '09, fifth at '10 NCAAs
Soccer	Becky Burleigh	5 years	1998 NCAA Champions; 11 SEC titles
Softball	Tim Walton	3 years	2008, '09, '10 NCAA College World Series; Runner-Up in '09
Swimming & Diving	Gregg Troy	None	2010 NCAA W-Swimming National Champions; 12 & 11 straight top-10 NCAA finishes for
			men & women
Women's Tennis	Roland Thornqvist	5 years	2003 NCAA Champions and 2011 NCAA Champions, 2010 NCAA Runner-Up
Track & Field	Mike Holloway	None	2010 NCAA M-Indoor National Champions; 2011 NCAA M-Indoor National Champions; '10
			NCAA M-Outdoor Runner-Up, W-Outdoor third, W-Indoor fourth; 2009 NCAA M-Indoor &
			Outdoor Runner-Up; 2004 & 2005 NCAA Men's Indoor & Outdoor Runner-Up
Volleyball	Mary Wise	4 years	19 SEC Titles; 7 Final Fours

### LINEBACKERS/ SPECIAL TEAMS COORDINATOR



#### COACHING EXPERIENCE

2010-Present	Florida (Linebackers/Special Teams Coordinator)
2007-09	Stanford (Defensive Ends/ Special Teams Coordinator)
2006	Bowling Green (Linebackers/ Special Teams Coordinator)
2005	Bowling Green (Defensive Ends)
2003-04	Notre Dame (Graduate Assistant/Defense)
2001-02	Bowling Green (Graduate Assistant/Defense)

#### COACHING ACCOMPLISHMENTS

- Helped punter Chas Henry win the 2010 Ray Guy Award, as Henry became the first Gator to bring home that honor, and earn consensus All-American recognition. Florida finished the season second in net punting (40.9) and tied for 14th in punt average (44.2) nationally.
- In his first season at the University of Florida, his linebacker unit helped the Gators post the 31st-ranked run defense in the nation (130.6 yards per game).
- UF led the SEC in kickoff return average (26.8) as well as kickoff return touchdowns (2), sparked by redshirt freshman Andre Debose, who ranked 14th in the country in kickoff return average (28.0) and tied for second in kickoff return touchdowns (2). Debose's two kickoff return scores also set a single-season UF record and tied the career record.

## D.J. Durkin

- Florida's punt coverage unit allowed just 109 return yards on 51 punts and led the nation in net punting average during the regular season (second overall including bowl games).
- One of two assistant coaches retained by Will Muschamp from Urban Meyer's 2010 staff
- Spent three seasons at Stanford University, where he worked with the defensive ends and coordinated the special teams' units. Under Durkin's guidance, Stanford's defensive ends helped the Cardinal rank 11th nationally in sacks per game in 2007 and 2009.
- In 2009, guided Stanford's kickoff return unit which averaged 27.5 yards per return, leading the Pac-10 and ranking No. 3 nationally, and scored three touchdowns. In addition, coverage units both ranked top-three in the Pac-10, as kickoff coverage allowed just 19.8 yards per return and punt coverage limited opponents to a 6.8-yard average.
- Returned to his alma mater, BGSU, where he worked with the defensive ends in 2005 before taking over responsibilities with the linebackers and special teams in '06.
- Following a two-year stay at Bowling Green, he moved to Notre Dame, where he assisted the Irish staff in all defensive aspects with concentrated duties on the defensive ends.
- Worked closely with the school's all-time sack leader and NFL Super Bowl champion, Justin Tuck, in 2004.
- Began his coaching career at Bowling Green, serving as a defensive graduate assistant on head coach Urban Meyer's staff for two seasons (2001-02).
- In 2002, the Falcons finished with a 9-3 record and were ranked in the Top 20 in both major polls.
- In 2001, BGSU's defense ranked first in the Mid-American Conference in total defense (319.5), rushing yards (86.3), rushing average (2.6), scoring (19.5), rushing touchdowns (five) and overall touchdowns (27).

#### PROMINENT PLAYERS COACHED

#### FLORIDA:

**P CHAS HENRY** – Ray Guy Award winner and consensus All-American, helped UF finish second in the nation in net punting.

#### STANFORD:

**DE THOMAS KEISER** – A Football Writers Association of America and Sporting News first-team freshman All-American in 2008.

**WR CHRIS OWUSU** – A first-team Pac-10 selection as a kickoff returner in 2009, after tallying 1,167 yards on 37 returns (31.5 avg.) and three touchdowns.

#### **NOTRE DAME:**

**DE JUSTIN TUCK** – Finished his career at Notre Dame in 2004 as the all-time sack leader (24.5), while also setting school records in career tackles for loss (43) and single-season sacks (13.5).

#### NFL PLAYERS (ROUND DRAFTED)

**DE JUSTIN TUCK** (3rd) – Notre Dame '05 – New York Giants

**DE ERIK LONG** (7th) – Stanford '10 – Tampa Bay Buccaneers

#### PLAYING CAREER

Four-year starting defensive end and outside linebacker at Bowling Green (1997-2000) and served as one of the team captains for two seasons. Started a total of 33 games in his career and recorded 131 tackles, including 28 for loss. Durkin led the team in sacks in 1998 and finished second in that category in 2000. Received numerous awards during his playing career, including the Ken Schoeni Award for character and toughness, the Carlos Jackson Award for personifying the values of a student-athlete and the Leadership Award.

#### PERSONAL INFORMATION

Birthdate: Jan. 15, 1978

Hometown: Youngstown, Ohio

Education: 2001 – Bachelor's Degree in Business Marketing from Bowling Green State University; 2004 – Master's Degree in Educational Administration and Supervision from Bowling Green State University

**Family:** Married to Sarah Durkin. Has a daughter, Abigail, born in April 2010.

#### **BOWL GAMES AS A COACH**

**2004:** Insight **2009:** Sun

2011: Outback

### WIDE RECEIVERS/ RECRUITING COORDINATOR



#### COACHING EXPERIENCE

2008-10	Miami (Fla.) (Wide
	Receivers/Recruiting
	Coordinator)
2005-07	Pittsburgh (Wide Receivers)
2004	Elon (Wide Receivers)
1999-2003	Duke (Wide Receivers)
1996-98	Florida (Graduate Assistant)

#### COACHING ACCOMPLISHMENTS

- Helped Miami wide receiver Leonard Hankerson to one of the best seasons in program history as Hankerson set school records with 13 touchdown catches and 1,156 receiving yards.
- Coached two Pittsburgh receivers, Greg Lee (2005) and Derek Kinder (2006), to firstteam All-Big East honors and Oderick Turner (2006) to a freshman All-American performance.
- Under Hill's direction, Scottie Montgomery put together one of the best receiving careers in Duke history with 171 career receptions (second in school history) and 2,379 yards (third in school history).

# **Aubrey Hill**

- Served a pair of NFL coaching internships, working with wide receivers and special teams for the Washington Redskins (summer 2001) and Miami Dolphins (summer 2002).
- Three seasons as a graduate assistant for the Gators were highlighted by UF's 1996 national championship, as Florida put together a 12-1 record and defeated Florida State, 52-20, in the Sugar Bowl.

#### PROMINENT PLAYERS COACHED

#### **MIAMI:**

**WR LEONARD HANKERSON** – Set Miami single-season records in touchdown catches and receiving yards as a senior.

#### PITTSBURGH:

**WR DEREK KINDER** – All-Big East wideout who went on to be selected in the NFL Draft.

#### FLORIDA:

**WR IKE HILLIARD** – Florida's all-time No. 2 player in touchdown receptions who went on to be a first-round draft pick and have a 12-year NFL career with 546 receptions.

**WR REIDEL ANTHONY** – One of three receivers in UF history to post a 1,200-yard season who was taken the in the first round of the NFL Draft and spent five seasons with the Tampa Bay Buccaneers.

**WR JACQUEZ GREEN** – Averaged a UF-record 19.3 yards per reception for his career before becoming a second-round NFL Draft pick.

**WR TRAVIS McGRIFF** – Set a UF record with 1,357 receiving yards in 1998.

### NFL DRAFT PICKS COACHED IN COLLEGE (ROUND DRAFTED)

**WR IKE HILLIARD** (1st) – Florida '97 – New York Giants

WR REIDEL ANTHONY (1st) – Florida '97 – Tampa Bay Buccaneers **WR JACQUEZ GREEN** (2nd) – Florida '98 – Tampa Bay Buccaneers

**WR TRAVIS MCGRIFF** (3rd) – Florida '99 – Denver Broncos

**WR DEREK KINDER** (7th) – Pittsburgh '09 – Chicago Bears

#### PLAYING CAREER

As a player at Florida, Hill helped the Gators to a four-year record of 43-10-1 (.806) and three SEC championships. During his career, he tallied 86 receptions and 18 touchdowns, averaging a touchdown every 4.78 receptions, and was a team captain as a senior in 1994.

#### PERSONAL INFORMATION

**Birthdate:** February 18, 1972 **Hometown:** Miami, Fla.

Education: 1996 – Bachelor's Degree from Florida; 1999 – Master's Degree from

Florida

Family: Wife - Shanae; Daughter - Destini

#### **BOWL GAMES AS A COACH**

**1997:** Sugar

1998: Citrus

1999: Orange

**2008:** Emerald

2009: Champs Sports

**2010:** Sun

#### **BOWL GAMES AS A PLAYER**

1992: Sugar

1992: Gator

1994: Sugar

1995: Sugar

### **TIGHT ENDS**



**COACHING EXPERIENCE** 

2007-2010 Minnesota (Tight Ends/

Assistant Special Teams)

2007 (Jan.) North Texas (Defensive Ends)

2005-06 Texas (Graduate Assistant)

#### COACHING ACCOMPLISHMENTS

- Tutored Nick Tow-Arnett to an All-Big Ten Honorable Mention selection following the 2009 season after Tow-Arnett finished second on the team with 37 receptions for 505 yards and three touchdowns. As a group, Gopher tight ends in 2009 averaged over 13 yards per reception.
- Tight ends were also a prominent part of the Gopher offense in 2008, as the group hauled in 46 receptions for 542 yards and three TDs, averaging 11.8 yards per reception. Jack Simmons was second on the team in receptions with 36 and was recognized by the Big Ten as an Honorable Mention selection. Minnesota's tight ends accounted for 30 receptions and 351 yards in 2007, part of the second-best single-season passing mark (2,949 yards) in school history.

### **Derek Lewis**

• From 2005-06, Lewis worked at Texas as a graduate assistant, where he was part of the staff that captured the 2005 BCS National Title. He also coached TE David Thomas who owns UT career records for receptions, receiving yards and touchdowns by a tight end in addition to the Texas single-game record for receptions by a tight end (10, 2006 Rose Bowl).

#### PLAYING HIGHLIGHTS

- Lewis was a four-year letterman at Texas (1995-98), earning All-Big 12 honors in 1998 and being named Consistent Offensive Player and Outstanding Tight End for the Longhorns that same season. Lewis hauled in 18 catches for 236 yards and six touchdowns in a senior campaign that was highlighted by his 61-yard reception on fourth and inches that helped seal the 1996 Big 12 Championship game for Texas and help put Florida in the 1996 Sugar Bowl and gave UF a chance to win the National Championship.
- Before joining Mack Brown's staff in 2005, Lewis spent two seasons as a member of the St. Louis Rams (1999-2000) and was part of the Super Bowl XXXIV championship team.

#### PROMINENT PLAYERS COACHED

#### MINNESOTA:

**TE NICK TOW-ARNETT** – Earned All-Big Ten Honorable Mention as Minnesota's second-leading receiver in 2009.

#### **TEXAS:**

**TE DAVID THOMAS** – Completed his college career as the most prolific receiving tight end in University of Texas history and set the school's all-time career records for receptions by a tight end (98), receiving yards by a tight end (1,367) and touchdown receptions by a tight end (15). The New England Patriots selected him in the third round of the 2006 NFL Draft.

### NFL DRAFT PICKS COACHED IN COLLEGE (Round Drafted)

**TE DAVID THOMAS (3RD)** – Texas '06 – New England Patriots

#### PLAYING CAREER

While with the Longhorns, Lewis was a solid four-year receiving tight end who started 16 career games. He played in three bowl games (1995 Sugar Bowl; 1997 Fiesta Bowl; 1999 Cotton Bowl) and was a member of two conference championship teams (1995 SWC; 1996 Big 12). Lewis was voted 1998 first-team All-Big 12 by conference coaches after being named third-team All-Big 12 in 1997. He finished his career ranked third all-time at Texas in TDs by a tight end (8), ranked fifth in career receptions by a tight end (47), and ranked seventh on the school's chart for receiving yards by a tight end (551).

#### PERSONAL INFORMATION

Birthdate: April 3,1977

**Hometown:** New Orleans, La. (St. Augustine High School)

**Education:** 1998 – Bachelor's Degree in Kinesiology from University of Texas

**Family:** Married to Adonis Martin Lewis. Has a son, Myles, born in November 2010.

#### **BOWL GAMES AS A COACH**

**2006:** Rose (BCS National Championship Game)

2006: Alamo2008: Insight2009: Insight

#### **BOWL GAMES AS A PLAYER**

1995: Sugar1997: Fiesta1999: Cotton

### DEFENSIVE COORDINATOR/ DEFENSIVE LINE



#### **COACHING EXPERIENCE**

00,101	
2009-10	Seattle Seahawks (Defensive Line)
2007-08	New York Jets (Defensive Line)
2005-06	Miami Dolphins (Defensive Line)
2003-04	San Francisco 49ers (Defensive Line)
2001-02	San Francisco 49ers (Defensive Quality Control)
2000	Hofstra (Defensive Coordinator/Defensive Line)
1996-99	Hofstra (Defensive Line)
1995	Virginia Military Institute (Defensive Line)
1994	William & Mary (Defensive Line)

#### COACHING ACCOMPLISHMENTS

- Spent 10 seasons in the NFL, including eight as a defensive line coach.
- Helped four different players reach double digits in sacks in a single season.
- Seven of his 10 seasons in the NFL saw opponents average less than one rushing touchdown per game, including three seasons of 10 or less total.
- In 2010, the Seahawks finished third in the NFC in red zone touchdown defense, allowing just 46.2 percent.
- Coached Chris Clemons to a career-high 11 sacks in 2010 in Clemons' first season as a full-time starter, including four multisack games, while Raheem Brock tallied nine sacks.

## Dan Quinn

- Helped the Seahawks to the 2010 NFC West crown and knocked off the defending Super Bowl champion New Orleans Saints in the opening round of the playoffs.
- Quinn's 2008 Jets defense ranked fifth in the NFL in yards per carry (3.7), seventh in sacks (41) and ninth in rushing yards per game (94.9). The Jets were also sixth in the AFC in yards per play (5.2) and third-down efficiency (.386).
- The 2006 Dolphins totaled 47 sacks, third in the NFL. That season, Jason Taylor finished fourth in the NFL with 13.5 sacks under Quinn's guidance.
- Quinn's 2006 Miami team also ranked third in the NFL in yards per play (4.6), fourth in total defense (289.1) and fifth in rushing yards per attempt (3.5).
- In 2005, Quinn helped the Dolphins rank first in the AFC and second in the NFL with 49 sacks. Miami also finished third in the AFC in yards per play (4.7) and fourth in yards per carry (3.7).
- The 49ers ranked fifth in the NFC in 2004 with 4.0 yards per carry allowed.
- As a defensive assistant with San Francisco in 2002, linebacker Andre Carter tied for fourth in the NFL with 12.5 sacks.

#### PROMINENT PLAYERS COACHED

#### **SEATTLE SEAHAWKS:**

**DE CHRIS CLEMONS** – Recorded a careerhigh 11.0 sacks in 2010 which tied him for 10th in the NFL, along with 49 tackles (33 solo) and one forced fumble in the most productive season of his career.

**DE PATRICK KERNEY** – Coached the twotime Pro Bowler in the last season of his 11-year career, as Kerney played 15 games and picked up five sacks.

#### **NEW YORK JETS:**

DT KRIS JENKINS – Earned 2008 Pro Bowl honors, the fourth time in his career he received the recognition, and second-team AP All-Pro accolades after posting 53 tackles and 3.5 sacks. Also won his first career AFC Defensive Player of the Week award with 1.5 sacks, three hurries and three tackles in the Nov. 2 win over Buffalo.

**DE SHAUN ELLIS** – Collected 60 tackles in 2008—the 10th most by a defensive lineman in the NFL—and was tied for 17th in sacks with 8.0. In his career, he has totaled 499 tackles, 72.5 sacks and has forced 12 fumbles.

#### **MIAMI DOLPHINS:**

**DE JASON TAYLOR** – During Quinn's twoyear tenure with Miami, Taylor ranked third in the NFL with 25.5 sacks, led the league in forced fumbles with 13, and scored three defensive touchdowns (two interception returns, one fumble return) en route to earning Pro Bowl berths in 2005 and 2006 and the AP NFL Defensive Player of the Year award in 2006.

**DE KEVIN CARTER** – Played both of his seasons with Miami under Quinn, starting all 32 games and tallying 99 tackles, 11.5 sacks, four passes defensed, three fumble recoveries and a forced fumble during that time.

#### **SAN FRANCISCO 49ERS:**

**DT BRYANT YOUNG** – Made the final two Pro Bowls of his career under the tutelage of Quinn in the 2001 and 2002 seasons.

#### PLAYING CAREER

Quinn was a four-year letterwinner and twotime co-captain at Salisbury (Md.) State as a defensive lineman, where he recorded 139 tackles and eight tackles for loss. He also lettered in track and held the school record in the hammer throw at the time of his departure. Salisbury State inducted Quinn into its Athletic Hall of Fame in 2005.

#### PERSONAL INFORMATION

**Birthdate:** Sept. 11, 1970 **Hometown:** Morristown, N.J.

**Education:** 1994 – Bachelor's Degree from Salisbury State

Family: Married to Stacey

#### NFL PLAYOFF FINISHES

2001: Wild Card (San Francisco)

2002: Divisional Round (San Francisco)

2010: Divisional Round (Seattle)

#### FCS CHAMPIONSHIP FINISHES

**1997:** FCS Championship – First Round (Hofstra)

**1999:** FCS Championship – Quarterfinals (Hofstra)

**2000:** FCS Championship – Quarterfinals (Hofstra)

### DEFENSIVE BACKS



#### **COACHING EXPERIENCE**

2010	Texas Tech	(Secondary)
------	------------	-------------

2009 Southern Miss

(Cornerbacks)

Western Kentucky

(Defensive Backs)

2007 Auburn

2008

(Graduate Assistant)

2006 Auburn (Student Assistant)

#### COACHING ACCOMPLISHMENTS

- Helped Texas Tech to a TicketCity Bowl victory over Northwestern in 2010, finishing the season with an 8-5 record while two of his defensive backs (Cody Davis, D.J. Johnson) were awarded 2010 All-Big 12 Honorable Mention recognition along with a third (Jarvis Phillips) earning Freshman All-American Honorable Mention from CollegeFootballNews.com.
- Southern Miss squad finished in the top four in Conference USA in pass efficiency defense (130.7), interceptions (12) and yards per pass attempt (7.06) and he coached First Team All-C-USA selection DB Eddie Hicks.
- Served his first season as a full-time assistant coach with Western Kentucky in 2008 and assisted DB Ryan Beard in being named to the Rivals.com Sun Belt Conference All-Freshman team.

### **Travaris Robinson**

- During his 2006 season as a staff assistant at Auburn, the Tigers posted an 11-2 record and won the Cotton Bowl while reaching a national ranking as high as No. 2.
- After earning his degree, he remained with Auburn for 2007 as a graduate assistant, assisting with all aspects of the defense. He was responsible for opponent scouting, organizing scout teams for the defense and kicking game, video breakdown and computer data entry, the defensive scouting report and all aspects of on-campus recruiting. The Tigers finished 9-4 and won the Chick-Fil-A Bowl that season.
- Worked under Will Muschamp for his two seasons with the Auburn program.

#### PROMINENT PLAYERS COACHED

#### **SOUTHERN MISS:**

**DB EDDIE HICKS** – Selected to Conference-USA's all-conference First Team in 2009 as he snared a team-high five interceptions and registered 64 tackles.

#### **AUBURN:**

**CB DAVID IRONS** – Was twice named to the All-SEC Second Team (1-Associated Press, 1-Coaches) before being drafted in the sixth round of the 2007 NFL Draft by the Atlanta Falcons.

**CB PATRICK LEE** – Became a full-time starter in 2007 and subsequently tallied 55 tackles and four interceptions. Lee would later be selected in the second round (60th overall) of the 2008 NFL Draft by the Green Bay Packers.

**CB WALTER MCFADDEN** – Named Second Team All-SEC in 2009 after picking off six passes and collecting 46 tackles. McFadden was chosen in the fifth round of the 2009 NFL Draft by the Oakland Raiders.

**CB JERRAUD POWERS** – A Coaches Freshman All-SEC recipient who finished his career making 136 tackles and six interceptions before forgoing his senior year to enter the NFL Draft where he was selected in the third round by the Indianapolis Colts.

**CB JONATHAN WILHITE** – In his three seasons at Auburn, recorded 101 tackles (77 solo), three interceptions and broke up 14 passes. Wilhite was selected in the fourth round of the 2008 NFL Draft by the New England Patriots.

#### NFL PLAYERS (ROUND DRAFTED)

**CB WALTER MCFADDEN** (5th) – Auburn '09 – Oakland Raiders

**CB JERRAUD POWERS** (3rd) – Auburn '08 – Indianapolis Colts

**CB PATRICK LEE** (2nd) – Auburn '07 – Green Bay Packers

**CB JONATHAN WILHITE** (4th) – Auburn '07 – New England Patriots

**CB DAVID IRONS** (6th) – Auburn '06 – Atlanta Falcons

#### PLAYING CAREER

A four-year letterwinner at Auburn from 1999-2002, Robinson played in 48 career games and helped the team win or share three straight SEC Western Division crowns. Auburn went 30-19 (.612) overall during Robinson's career and finished in the top 20 following his senior season. He earned AP first-team All-SEC honors as a senior, tallying 92 total tackles, four interceptions and three pass breakups. He played two seasons in the NFL with the Atlanta Falcons and Tampa Bay Buccaneers.

#### PERSONAL INFORMATION

Birthdate: September 21, 1981

Hometown: Miami, Fla.

**Education:** 2007 – Bachelor's Degree from Auburn

Family: Has a daughter, Jordyn

#### **BOWL GAMES AS A COACH**

2007: Chick-Fil-A

**2008:** Cotton

2009: New Orleans

2011: TicketCity

#### **BOWL GAMES AS A PLAYER**

**2001:** Citrus

**2001:** Peach

2003: Capital One

### **OFFENSIVE LINE**



#### **COACHING EXPERIENCE**

2010	St. Louis Rams (Pro Personnel)
2009	Notre Dame (Offensive Line/ Run Game Coordinator)
2007-08	Cleveland Browns (Offensive Assistant)
2005	Buffalo Bills (Offensive Line)
2004	Buffalo Bills (Tight Ends/ Assistant Offensive Line)
2002	Dallas Cowboys (Offensive Line)
2001	Cincinnati Bengals (Tight Ends/Assistant Offensive Line)
1999-2000	Cincinnati Bengals (Tight Ends)
1995-98	Iowa (Offensive Line/ Running Game Coordinator)
1992-94	Iowa (Offensive Line)
1989-91	Iowa (Assistant Offensive Line/Recruiting Coordinator)
1987-88	Northwestern (Wide Receivers)
1985-86	Iowa (Graduate Assistant)
1984	Northern Illinois (Running Backs/Strength & Conditioning)
1981-83	Maryland (Tight Ends)
1980	Colorado State

#### COACHING ACCOMPLISHMENTS

(Graduate Assistant)

 Brings 28 years of coaching experience at the collegiate and NFL levels to the offensive line coach position at Florida, having coached several Pro Bowlers and All-Americans throughout the course of his career.

# Frank Verducci

- Offensive line coach of the 2009 Notre Dame team that had the second-most passing yards in school history with 3,882. Coached two offensive linemen that were selected in the NFL Draft and made active rosters.
- His offensive line helped pave the way for Gator great Emmitt Smith to break the alltime NFL rushing record in 2002, and Verducci was also on the Bengals' staff when Corey Dillon set the NFL's single-game rushing record (since broken) with 278 yards against the Denver Broncos in 2000.
- Iowa's career, single-season and single-game rushing records were all broken under Verducci's watch, along with the Hawkeye record for fewest sacks allowed (10 in 1994).
- In 2007 with the Cleveland Browns, Verducci helped the team to its best season in years as the Browns amassed 10 wins (most since 1994) and finished eighth in the league in total offense (best since 1981). Verducci assisted with an offense that sent four players to the Pro Bowl, including tackle Joe Thomas, who became the first Browns offensive lineman ever named to the Pro Bowl.
- During Verducci's time in Cleveland, Jamal Lewis posted back-to-back 1,000-yard seasons, becoming the first Browns back to do so in 27 years. Buffalo running back Willis McGahee gained more than 1,100 rushing yards in each of his first two seasons in the NFL and scored 18 combined touchdowns, with Verducci part of the offensive line coaching staff.
- Verducci spent two years with Buffalo, first as an assistant offensive line and tight ends coach in 2004 before being promoted to offensive line coach in 2005. He worked closely with tackle Jason Peters (2007 Pro Bowler) who started 10 games in 2005, including each of the final nine contests.
- With the Cowboys, Verducci worked with three Pro Bowl offensive linemen: guard Larry Allen, guard Andre Gurode and left tackle Flozell Adams.
- From 1989-98, worked for Hayden Fry as the Iowa offense averaged 171.5 rushing yards per game during his decade in Iowa City.
- Fourteen of his offensive lineman at Iowa went on to make NFL rosters and six players were named first-team All-Big Ten performers. In 1992, center Mike Devlin was selected the Big Ten Lineman of the Year and was a first-team All-American. Offensive tackle Ross Verba was a first-round draft pick of the Green Bay Packers in 1998.
- Helped guide the Hawkeyes to six bowl games during his decade in Iowa City (one Rose Bowl, one Holiday Bowl, two Alamo Bowls and two Sun Bowls). Also served as a graduate assistant at Iowa from 1985-86 when the Hawkeyes attended the Holiday

- Bowl and Rose Bowl.
- Three of the 10 best single-season rushing totals in Iowa history occurred with Verducci as offensive line coach, and five of the top eight individual single-game rushing performances happened between 1989-98.
- Has coached under four Hall of Fame coaches: Jerry Claiborne (Maryland), Bobby Ross (Maryland), Hayden Fry (Iowa) and Dick LeBeau (Cincinnati Bengals).

### PROMINENT PLAYERS COACHED

#### **CLEVELAND BROWNS:**

T JOE THOMAS – Starting left tackle since his first NFL game, earned Pro Bowl honors in each of his first three seasons.

#### **DALLAS COWBOYS:**

**G LARRY ALLEN** – Earned 11 Pro Bowl selections, more than any other offensive player in Dallas Cowboys history.

**T FLOZELL ADAMS** – A five-time Pro Bowl honoree.

**C ANDRE GURODE** – Pro Bowl center who in 2002 was the first rookie center to start for the team in 13 years.

#### **BUFFALO BILLS:**

T JASON PETERS – An undrafted rookie who came to Buffalo in 2004 and developed into a Pro Bowl left tackle.

#### IOWA:

**T ROSS VERBA** – First-team All-Big Ten and first-round draft pick who went on to a nine-year NFL career with 113 career appearances.

**C MIKE DEVLIN** – Big-Ten Lineman of the Year and first-team All-American selection who went on to a seven-year NFL career.

C CASEY WEIGMANN – Made 27 starts at Iowa and has played 15 seasons in the NFL with 211 games played, 184 starts and was a 2008 Pro Bowl honoree as a member of the Denver Broncos in his 13th season. Started all 16 games every season since 2002 and currently plays for Kansas City.

**G MIKE GOFF** – First-team All-Big Ten player who helped Iowa lead the conference in rushing as a senior in 1997 and went on to a 12-year NFL career.

NFL DRAFT PICKS COACHED IN COLLEGE (ROUND DRAFTED)

**TE JOHN TICE** (3rd) – Maryland '83 – New Orleans Saints

**TE FERRELL EDMUNDS** (3rd) – Maryland '88 – Miami Dolphins

**T ROB BAXLEY** (11th) – Iowa '92 – Phoenix Cardinals

**C MIKE DEVLIN** (5th) – Iowa '93 – Buffalo Bills

**G SCOTT DAVIS** (6th) – Iowa '93 – New York Giants G FRITZ FEQUEIRE (6th) – Iowa '95

- Denver Broncos

T ROSS VERBA (1st) – Iowa '97 – Green

**Bay Packers** 

T MIKE GOFF (3rd) – Iowa '98 – Cincinnati Bengals

GERIC STEINBACH (2ns) – Iowa '03

- Cincinnati Bengals

C BRUCE NELSON (2nd) - Iowa '03

- Carolina Panthers

GBEN SOBIESKI (5th) - Iowa '03

- Buffalo Bills

T SAM YOUNG (6th) – Notre Dame '10 - Dallas Cowbovs

CERIC OLSEN (6th) - Notre Dame '10

- Denver Broncos

#### PERSONAL INFORMATION

Birthdate: March 17, 1957

Hometown: Stocktons Wing, N.J.

Education: 1980 – Bachelor's Degree from

Seton Hall

**Family:** He and his wife, Noel, have a son, Jack, and a daughter, Cameron; son is a freshman OB at Princeton University

#### **BOWL GAMES AS A COACH**

1982: Aloha

1983: Citrus

1986: Rose

**1986:** Holiday

1991: Rose

**1991:** Holiday

1993: Alamo

1995: Sun

**1996:** Alamo

1997: Sun

### **OFFENSIVE** COORDINATOR/



#### COACHING EXPERIENCE

COAO	I III O LAI LINLINOL
2010	Kansas City Chiefs (Offensive Coordinator/ Quarterbacks)
2005-09	Notre Dame (Head Coach)
2003-04	New England Patriots (Offensive Coordinator)
2001-02	New England Patriots (Offensive Coordinator/ Quarterbacks)
2000	New England Patriots (Offensive Coordinator)
1999	N.Y. Jets (Offensive Coordinator)
1998	N.Y. Jets (Offensive Coordinator/Wide Receivers)
1997	N.Y. Jets (Wide Receivers)
1996	New England Patriots (Wide Receivers)
1995	New England Patriots (Running Backs)
1993-94	New England Patriots (Tight Ends)

## **Charlie Weis**

1991-92	N.Y. Giants (Running Backs
1990	N.Y. Giants (Defensive
	Assistant/Asst. Special
	Teams)
1989	Franklin (N.J.) Township
	H.S. (Head Coach)
1988	South Carolina (Asst.
	Recruiting Coordinator)
1987	South Carolina (Volunteer/
	Defensive Ends)
1986	South Carolina (Graduate
	Assistant/Linebackers)
1985	South Carolina (Graduate
	Assistant/Defensive Backs)
1980-84	Morristown (N.J.) H.S.
	(Assistant)
1979	Boonton (N.J.) H.S.
	(Assistant)

#### COACHING ACCOMPLISHMENTS

- A 32-year veteran of coaching, including 16 in the National Football League and five as the head coach at Notre Dame, Weis has coached in five Super Bowls, owns four Super Bowl rings and has been a part of teams that have appeared in six AFC Championship Games.
- Weis was instrumental in the development of Patriots quarterback Tom Brady, who entered the league as a sixth-round pick in 2000 and who has since become a two-time Super Bowl MVP, two time NFL MVP and six-time Pro Bowl performer.
- During the 2010 NFL season, he helped the Chiefs win an AFC West title, and Kansas City reached 10 wins for the first time since 2005. The team averaged 349.7 yards of offense, including a league-leading 164.2 rushing yards per game.
- Helped Matt Cassel earn his first Pro Bowl appearance in 2010, as Cassel threw for 3,116 yards with 27 touchdowns and just seven interceptions.
- As head coach at Notre Dame, Weis tallied a 35-27 record, including 19 wins in his first

- two seasons, the most in a two-year period for the Fighting Irish since 1992-93. Under Weis' guidance, Notre Dame reached BCS Bowl Games in back-to-back seasons, earning a Fiesta Bowl bid in 2005 and a trip to the Sugar Bowl in 2006.
- Weis demonstrated his ability to tutor quarterbacks with the Fighting Írish as well, as Brady Quinn (3,919 yards in 2005) and Jimmy Clausen (3,722 yards in 2009) put up the two most prolific passing seasons in Notre Dame history.
- Wide receiver Golden Tate also established eye-popping numbers under Weis, setting a Notre Dame record with 2,707 career receiving yards and taking home the 2009 Biletnikoff Award as the top receiver in the country. Tate also set single-season school records in 2009 with 93 receptions and 1,496 yards and a school record-tying 15 touchdown grabs.
- During Weis' five-year stay with the Patriots from 2000-04, the club won three Super Bowls in a four-year span, only the second team in NFL history to accomplish the feat. New England was 53-27 (.663) during Weis' five-year tenure and had a 9-0 playoff record. New England won 32 of its final 34 games during Weis' second tenure with the team and finished the 2004 season on a 20-game home winning streak.
- Over Tom Brady's first four seasons as a starter in the NFL (2001-04), he ranked fourth in the NFL with 97 passing touchdowns and earned Super Bowl MVP honors in two of New England's three championship victories, while wide receiver Deion Branch earned the other. The Patriots produced two straight 14-2 seasons in 2003-04, each capped by winning the Super Bowl, and New England rushed for 2,134 yards in 2004, the team's highest total since 1985.
- In 2001, Weis' second season as New England's offensive coordinator, he added the responsibility of quarterbacks coach after the death of Dick Rehbein in August of that year.

Weis filled both roles for New England in both the 2001 and 2002 seasons. During the second game of the 2001 season, starter Drew Bledsoe was injured, and Brady stepped in to help the team achieve its first Super Bowl championship.

- From 1997-99, the Trenton, N.J., native spent three seasons on staff with the N.Y. Jets, working under head coach Bill Parcells. Weis came on staff as the wide receivers coach and was promoted to offensive coordinator in 1998. That season, the Jets advanced the AFC Championship Game for the first time since 1982.
- In Weis' first stint with the Patriots, he helped the club earn its second AFC Championship in team history, reaching the Super Bowl following the 1996 season. Over the four years of his first tour with New England, Weis coached tight ends (1993-94), running backs (1995) and wide receivers (1996), helping players like Ben Coates, Curtis Martin and Terry Glenn emerge as playmakers.
- Weis first broke into the NFL as an assistant on Parcells' N.Y. Giants staff from 1990-92, as a defensive/special teams assistant in 1990 and as running backs coach in 1991-92. In his first season with the team, the Giants won the Super Bowl. He then helped Rodney Hampton to a pair of 1,000-yard rushing seasons.
- Weis spent time working in the Giants' propersonnel department in 1989 before joining the team on a full-time basis. While doing that, he served as head coach at Township (N.J.) High School and led the team to the state championship.
- From 1985-88, Weis worked as an assistant at South Carolina. He began his coaching career at Boonton (N.J.) High School in 1979 before serving five seasons at Morristown (N.J.) High School (1980-84).
- In 2003, Weis and his wife Maura created the Hannah & Friends Foundation, a non-profit organization dedicated to improving the quality of life for children and adults with special needs. The foundation funds Hannah's Helping Hands, which provides quality of life grants to families across the country who care for children and adults with special needs. The Weis family opened the Hannah and Friends Neighborhood, a 40-acre facility north of South Bend, Ind., that provides much-needed housing and care services for adults with special needs.
- In the spring of 2008, Weis traveled to the Middle East as part of a contingent of college football coaches who were visiting military personnel stationed in the region.

#### PROMINENT PLAYERS COACHED

#### **KANSAS CITY CHIEFS:**

**QB MATT CASSEL** – Pro Bowl quarterback who threw for 3,116 yards and 27 touchdowns with just seven interceptions during 2010.

**RB JAMAAL CHARLES** – Finished No. 2 in the NFL with 1,467 rushing yards and 1,935

scrimmage yards. Had a 2010 season-high 238 yards from scrimmage (177 rushing, 61 receiving) in Kansas City's overtime win against Buffalo.

WR DWAYNE BOWE – Led the NFL with 15 touchdown catches with a career-best 1,162 yards and earned a Pro Bowl appearance and AP second-team All-Pro honors.

#### **NOTRE DAME:**

**QB JIMMY CLAUSEN** – Passed for 3,722 yards as a senior, the second-highest total in Notre Dame history. Went on to be a rookie starter in the NFL with the Carolina Panthers.

**QB BRADY QUINN** – Set the all-time Notre Dame Record with 3,919 passing yards in 2006 and led the Irish to two BCS bowls.

WR GOLDEN TATE – The 2009 Biletnikoff Award winner as the nation's top receiver, he set Notre Dame single-season records with 93 receptions and 1,496 yards and tied the school mark with 15 touchdown catches.

### NEW ENGLAND PATRIOTS (2000-04):

**QB TOM BRADY** – Brought three Super Bowl titles to the Patriots in his first four seasons as an NFL starter and was twice named the Super Bowl MVP.

WR DEION BRANCH – Led the Patriots in receptions as a second-year player and caught 10 passes in Super Bowl XXXVIII to earn MVP honors.

**RB COREY DILLON** – Rushed for 1,635 yards and 12 touchdowns, including nine 100-yard games, in 2004.

#### **NEW YORK JETS:**

**RB CURTIS MARTIN** – One of the NFL's top-15 all-time rushing leaders, including a 1999 season in which he rushed for 1,464 yards to finish No. 2 in rushing.

WR KEYSHAWN JOHNSON – Totaled back-to-back 1,000-yard seasons and Pro Bowl berths in 1998-99 under Weis.

### NEW ENGLAND PATRIOTS (1993-96):

**TE BEN COATES** – Set an NFL tight ends record with 96 grabs in 1994.

**RB CURTIS MARTIN** – Won NFL Offensive Rookie of the Year honors in 1995 while setting a New England franchise record with 1,487 yards and 14 touchdowns.

**WR TERRY GLENN** – Set an NFL rookie record with 90 receptions in 1996, which went for 1,132 yards and six touchdowns.

#### **NEW YORK GIANTS:**

**RB RODNEY HAMPTON** – Had back-to-back 1,000-yard rushing seasons under Weis.

NFL DRAFT PICKS COACHED IN COLLEGE (ROUND DRAFTED)

**TE ANTHONY FASANO** (2nd) – Notre Dame '06 – Dallas Cowboys

**WR MAURICE STOVALL** (3rd) – Notre Dame '06 – Tampa Bay Buccaneers

**G DAN STEVENSON** (6th) – Notre Dame '06 – New England Patriots

**QB BRADY QUINN** (1st) – Notre Dame '07 – Cleveland Browns

**DE VICTOR ABIAMIRI** (2nd) – Notre Dame '07 – Philadelphia Eagles

**OT RYAN HARRIS** (3rd) – Notre Dame '07 – Denver Broncos

**DT DEREK LANDRI** (5th) – Notre Dame '07 – Jacksonville Jaguars

**CB MIKE RICHARDSON** (6th) – Notre Dame '07 – New England Patriots

**G DAN SANTUCCI** (7th) – Notre Dame '07 – Cincinnati Bengals

**S CHINEDUM NDUKWE** (7th) – Notre Dame '07 – Cincinnati Bengals

**TE JOHN CARLSON** (2nd) – Notre Dame '08 – Seattle Seahawks

**DT TREVOR LAWS** (2nd) – Notre Dame '08 – Philadelphia Eagles

**S TOM ZBIKOWSKI** (3rd) – Notre Dame '08 – Baltimore Ravens

**C JOHN SULLIVAN** (6th) – Notre Dame '08 – Minnesota Vikings

**S DAVID BRUTON** (4th) – Notre Dame '09 – Denver Broncos

**QB JIMMY CLAUSEN** (2nd) – Notre Dame '10 – Carolina Panthers

**WR GOLDEN TATE** (2nd) – Notre Dame '10 – Seattle Seahawks

**OT SAM YOUNG** (6th) – Notre Dame '10 – Dallas Cowboys

CERIC OLSEN (6th) – Notre Dame '10 – Denver Broncos

#### PERSONAL INFORMATION

**Birthdate:** March 30, 1956 **Hometown:** Trenton, N.J.

Education: 1978 – Bachelor's Degree from Notre Dame; 1989 – Master's Degree from South Carolina

**Family:** Wife – Maura and children Charles Joseph (17) and Hannah Margaret (15)

### COLLEGE BOWL GAMES AS A COACH

**1987:** Gator

**1988:** Liberty

**2006:** Fiesta

**2007:** Sugar

**2008:** Hawai'i

#### NFL PLAYOFF FINISHES

1990: Super Bowl Champions (N.Y. Giants)

1994: Wild Card (New England)

**1996:** Super Bowl Appearance (New England)

1998: AFC Championship Game (N.Y. Jets)

**2001:** Super Bowl Champions (New England)

**2003:** Super Bowl Champions (New England)

2004: Super Bowl Champions (New England)

**2010:** Wild Card/AFC West Champions

(Kansas City)

### **RUNNING BACKS**



#### **COACHING EXPERIENCE**

ams ls)
ls)
Bacl
acks
eive
s)
)

#### COACHING ACCOMPLISHMENTS

- A 25-year coaching veteran and 2004 winner of the American Football Coaches Association (AFCA) Division I Assistant Coach of the Year. Has coached in 14 bowl games and served on coaching staffs that have won a national title and two league championships.
- Following the 2010 season, shifted from tight ends coach to running backs coach.
- In his first year at Florida, guided 2009 John Mackey Award winner Aaron Hernandez, who became the first Gator and first player from the SEC to receive the honor bestowed to the nation's top tight end. Hernandez's 68 receptions in 2009 ranked first among the nation's tight ends and set a new UF singleseason record for tight ends.

### **Brian White**

- One of two assistant coaches retained by Will Muschamp from Urban Meyer's 2010 staff.
- During his 11-year tenure at Wisconsin, mentored 1999 Heisman Trophy winner Ron Dayne, 2001 NFL first-round draft choice Michael Bennett, 2001 Big Ten Freshman of the Year Anthony Davis and 2006 Capital One Bowl Most Valuable Player Brian Calhoun.
- In his first year as offensive coordinator in 1999, the Badgers set a school record and finished 10th nationally in scoring. The next season, Bennett was the third-leading rusher in Division I-A and had a school-record six 200-yard passing games.
- Coached Wisconsin in the 2006 Capital One Bowl, which the Badgers captured with a 24-10 win over No. 7 Auburn.
- In 2004, White was named the AFCA Division I Assistant Coach of the Year while at Wisconsin.
- In 2001, UW quarterbacks Brooks Bollinger and Jim Sorgi each threw for more than 1,000 yards, while Davis was fifth in the nation in rushing and wide receiver Lee Evans set the Big Ten record for receiving yards in a season.
- During each of his first eight years, White helped the Badgers produce a 1,000-yard rusher.
- He served as the running backs coach during the Badgers' 1998 Big Ten championship season and was the offensive coordinator the next year when UW repeated as Big Ten champions.
- Was the passing game coordinator and wide receivers coach for UNLV in 1994 when the Rebels owned the nation's 14th-best passing offense (265 yards per game).
- In 1993 during his stint at Nevada-Reno, the Wolf Pack led the nation in total offense (582.7 yards per game) and passing offense (401 yards per game).
- Was a graduate assistant for the 1988 Notre Dame team that won the National Championship.

### PROMINENT PLAYERS COACHED FLORIDA:

TE AARON HERNANDEZ – A Sporting News and AP First-Team All-American who was also named the 2009 Walter Camp Connecticut Player of the Year. In 2009, he led the SEC in receptions (68), receiving yards (850) and average yards per game (60.7). Won the 2009 John Mackey Award. Selected in the fourth round of the 2010 NFL Draft by the New England Patriots.

#### **WISCONSIN:**

**QB BROOKS BOLLINGER** – Wisconsin quarterback who threw for more than 1,000

yards in 2001, while fellow quarterback Jim Sorgi additionally threw for more then 1,000 yards in the same season.

**WR LEE EVANS** – Set the Big Ten record for receiving yards in 2001, and was a first-team All-Big Ten team selection in 2001 and 2003.

**RB ANTHONY DAVIS** – Big Ten Freshman of the Year in 2006.

**RB RON DAYNE** – 1999 Heisman Trophy Winner that set an NCAA record for career rushing yards. Dayne had 1,220 career carries and gained 1,863 yards as a freshman, 1,421 as a sophomore, 1,325 as a junior, and 1,834 as a senior. He finally broke the record in the final game of the 1999 season against Iowa. Dayne ended his career with 6,397 rushing yards, eclipsing Ricky Williams' (Texas) record.

#### NFL PLAYERS (ROUND DRAFTED)

**RB RON DAYNE** (1st ) – Wisconsin '00 – New York Giants

**RB MICHAEL BENNETT** (1st) – Wisconsin '01 – Minnesota Vikings

**WR LEE EVANS** (1st) – Wisconsin '04 – Buffalo Bills

**RB ANTHONY DAVIS** (7th ) – Wisconsin '05 – Indianapolis Colts

**RB BRIAN CALHOUN** (3rd) – Wisconsin '06 – Detroit Lions

**TE AARON HERNANDEZ** (4th) – Florida '10 – New England Patriots

#### **PLAYING CAREER**

Was a two-year letterman as starting quarter-back for Harvard (1985-86).

#### PERSONAL INFORMATION

Birthdate: July 2, 1964

Hometown: Groveland, Mass.

Education: 1986 – Bachelor's Degree in History from Harvard University; 1987 – Master's Degree in Communications from Fordham University; 1990 – Master's Degree in Business Administration (Finance) from the University of Notre Dame

Family: Married to Salli White. Has one daughter, Cassidy, and one son, Jackson

#### **BOWL GAMES AS A COACH**

<b>1989:</b> Fiesta	<b>2002:</b> Alamo
<b>1990:</b> Orange	2003: Music City
<b>1994:</b> Las Vegas	2005: Outback
<b>1996:</b> Copper	2006: Capital One
<b>1998:</b> Outback	<b>2010:</b> Sugar
<b>1999:</b> Rose	2011: Outback
<b>2000:</b> Rose	

### DEFENSIVE LINE



COACHING EXPERIENCE

2010

San Jose State (Defensive Line)

2009

Notre Dame

(Defensive Graduate Assistant)

#### COACHING ACCOMPLISHMENTS

- In his one season as the defensive line coach at San Jose State University, Young helped sophomore defensive end Travis Johnson increase both his total sacks and tackles for loss, with an increase from two sacks and 2.5 tackles for loss in 2009, to 7.5 sacks and 9.5 tackles-for-loss in 2010.
- The Spartans posted the third-best red zone defense in the WAC, allowing scores on 49-of-63 trips (77.8 percent), with only 34 touchdowns surrendered (54.0 percent).
- Notre Dame was tied for the 15th-strongest red zone defense in the nation in 2009, conceding scores on 33 of 44 (75.0 percent) trips (25 TD, 8 FG).

# Bryant Young

#### PROMINENT PLAYERS COACHED

### **SAN JOSE STATE:**

**DE TRAVIS JOHNSON** – Finished his sophomore season with 7.5 sacks, good for 7th overall in the WAC, and 9.5 TFL. Those numbers were an increase from 2 sacks and 2.5 TFL during his freshman season.

#### **NOTRE DAME:**

**LB MANTI TE'O** – Started 10 games as a freshman and finished with 63 tackles, third-most ever by a Notre Dame freshman, earning Freshman All-American honors from College Football News.

#### PLAYING CAREER

- While at Notre Dame Young was an All-American defensive tackle who started 30 of the 41 games that he played in. He was a four-year letterman at Notre Dame (1990-93), earning a first-team All-American selection as a senior captain in 1993. During his collegiate career Young totaled 176 tackles, 22.5 tackles for loss, and 18 sacks. He played in four bowl games (1991 Orange Bowl; 1992 Sugar Bowl; 1993 Cotton Bowl; 1994 Cotton Bowl) and was a starter in three of those games.
- Young was selected seventh overall by the San Francisco 49ers in the 1994 NFL Draft and earned NFL Rookie of the Year honors after leading the team's defensive line with 49 tackles and also tallying six sacks. In the NFL, Young spent his entire 14-year career as a member of the San Francisco 49ers. He played in and started 208 games in his 49ers career, second in team history only to Jerry Rice (224). The 49ers reached the playoffs in each of his first five seasons, including a victory in Super Bowl XXIX as a rookie.
- A four-time Pro Bowl selection (1996, 1999, 2001, 2002), tallied 89.5 sacks throughout his career, and was one of four defensive tackles named to the NFL's 1990's

All-Decade Team. He earned the NFL's Comeback Player of the Year award in 1999, recording 11 sacks and earning his second trip to the Pro Bowl following a seasonending leg injury in 1998. Young also was an eight-time recipient of the team's Len Eshmont award, which is given to the player that best exemplifies courage and leadership, no other player in team history has won it more than twice. Young was named a first-team All-Pro in 1996 by the Associated Press, Pro Football Writers of America and Sporting News and was also recognized as a first-team All-Pro by Sporting News in 1998 and second-team All-Pro by the AP in 1999.

#### PERSONAL INFORMATION

Birthdate: Jan. 27, 1972

**Hometown:** Chicago Heights, Ill. (Bloom Township High School)

**Education: 1994** – Bachelor's Degree from Notre Dame

**Family:** Young and his wife, Kristen, have four children: Kai, Colby, Kennedy, Bryce and Kamille

#### **BOWL GAMES AS A PLAYER**

1991: Orange

**1992:** Sugar

1993: Cotton

1994: Cotton

### DIRECTOR OF STRENGTH AND CONDITIONING



#### **EXPERIENCE**

_	
2005-present	Florida (Director of Strengt and Conditioning)
1998- 2004	Notre Dame (Director of Strength and Conditioning)
1990-98	University of Cincinnati (Head Strength and Conditioning Coach)
1989-90	West Virginia (Strength Assistant)
1987-1988	Ohio State (Graduate Assistant Strength Coach)
1987-1988	Grove City High School (Head Strength Coach)

#### **ACCOMPLISHMENTS**

- 24 years of experience, including the past 22 at the collegiate level.
- One of 71 people in the world to hold the Master of Strength and Conditioning (MSCC) certification.
- Entering his seventh year at UF, Marotti has already developed 25 All-Americans and eight first-round NFL draft choices during his tenure. Sixty different Gators have earned All-SEC or SEC All-Freshman team honors under his watch.
- Under the development of Coach Marotti, a Gator has won the Heisman Trophy, Maxwell Award, Davey O'Brien Award, Rimington Trophy, Sullivan Award, Wuerffel Trophy, Manning Award, John Mackey Award, National Player of the Year Award, Ray Guy Award, SEC Player of the Year, SEC Offensive Player of the Year, MVP of the BCS National Championship Game, the SEC Championship Game and the Outback Bowl.
- The Gators won two BCS National Championships and two SEC Championships in three years with Marotti as the director of Strength and Conditioning.

# Mickey Marotti

- Responsible for the total development of sport-specific strength and conditioning programs for all 26 varsity sports in his time at Notre Dame.
- Coordinated strength and conditioning program for 20 sports at Cincinnati and also worked in the areas of diet analysis and planning and assisted in student-athlete rehabilitation from injuries.
- Certified through the Collegiate Strength and Conditioning (CSCC) and the National Strength and Conditioning Association (NSCA). Serves on the board of directors of CSCCA and is certified by the National Academy of Speed and Explosion.
- Earned four letters in football as a fullback at West Liberty State, serving as tri-captain in 1986 and winning first team NAIA All-Academic honors in 1987.

#### PROMINENT FORMER PLAYERS

**ILB ANTHONY DENMAN** – Second-team All-American by the AP and The Sporting News in 2000. Selected by the Jacksonville Jaguars in the seventh round of the 2001 NFL Draft.

**TB AUTRY DENSON** – Second-team All-American selection in 1998 by the AP. Selected by Green Bay in the seventh round of the 1999 NFL Draft.

C JEFF FAINE – First-team 2002 All-American choice by The Sporting News and ESPN.com. A first round NFL Draft pick by the Cleveland Browns in 2003.

**OT JASON FABINI** – A three-time all-Conference USA selection and earned all-America honors his senior season.. Selected by the New York Jets in the fourth round of the 1998 NFL Draft.

**DB SAM GARNES** – Tied for the University of Cincinnati single-season record with six interceptions during 1995. A fifth round selection by the New York Giants in 1997.

**CB ARTRELL HAWKINS** – Finished Cincinnati career with 139 tackles, four interceptions, 32 passes defended. As a senior he helped lead Cincinnati to their first bowl appearance since 1950. Selected by Cincinnati Bengals in the second round of the 1998 NFL Draft.

**DE ERIC KUMEROW** – 1986 and 1987 firstteam All-Big 10 honoree. Selected in the first round of the NFL Draft by Miami.

**LB BRAD JACKSON** – All-Conference USA first-team selection in 1997. A third-round choice by the Miami Dolphins in the 1998 NFL Draft.

RB JULIUS JONES – Earned All-America honors as a senior. Notre Dame's all-time leader in all-purpose yards with 5,372. Carried the ball 634 times for 3,018 yards (4.8 avg.) and 26 touchdowns. Was one of four Irish players to rush for more than 3,000 yards in a career. Owns the school record for kick return yards with 2,104. Was a second-round pick by the Dallas Cowboys in the 2004 NFL Draft.

QB MAJOR HARRIS - Two-time Heisman

Trophy finalist and a 1989 All-America selection by Kodak/AFCA. Second-team All-America in 1989 by the Associated Press and Football News. Ranks second in career total offense at West Virginia. Was a 12th round draft selection by the Los Angeles Raiders.

**OT LUKE PETITGOUT** – Selected by the New York Giants in the first round of the 1999 NFL Draft.

**OT MIKE ROSENTHAL** – A first-team All-America honoree in 1998 by the Walter Camp Foundation and a second-team choice by the AP. A fifth-round choice in the 1999 NFL Draft by the N.Y. Giants.

**DE JUSTIN TUCK** – Set Notre Dame career sack record with 24.5 in just three seasons of action. Garnered 43 tackles for loss, 164 total tackles and seven passes broken up. Named the Most Valuable Player of the 2004 squad by his teammates.

**LB RENALDO TURNBULL** – A first round selection in the 1990 NFL Draft by the New Orleans Saints.

**CB SHANE WALTON** – Earned consensus All-America honors in 2002 and was a finalist for the 2002 Bronko Nagurski Award. A fifth round selection in the 2003 NFL Draft by the St. Louis Rams

**LB COURTNEY WATSON** – 2002 first-team ESPN.com All-American and a second-round choice in the 2004 NFL Draft by the New Orleans Saints.

**DE TONY WEAVER** – In 2001 he won secondteam All-America honors from The NFL Draft Report and ABC Sports Online, plus honorable mention from Football News. Was a consensus All-Independent first-team pick. A second round selection by the Baltimore Ravens in the 2002 NFL Draft.

**WR CHAD JACKSON** – 2005 first-team All-Southeastern Conference selection and second-round draft pick by the New England Patriots in 2006 (36th overall).

**DE JEREMY MINCEY** – Drafted by the New England Patriots in the sixth round of the 2006 draft (191st overall).

**CB DEE WEBB** – 2005 first-team All-Southeastern Conference selection and seventh-round draft pick by the Jacksonville Jaguars in 2006 (236th overall).

**K CHRIS HETLAND** – 2005 second-team All-Southeastern Conference selection.

C MIKE DEGORY – 2005 first-team All-Southeastern Conference selection.

**OT RANDY HAND** – 2005 second-team All-Southeastern Conference selection and free agent signee for the Cleveland Browns in 2006.

**QB CHRIS LEAK** – 2005 and 2006 second-team All-Southeastern Conference selection.

**DT MARCUS THOMAS** – 2005 honorable mention All-Southeastern Conference selection.

**WR DALLAS BAKER** – 2006 first-team All-Southeastern Conference selection.

**LB EARL EVERETT** – 2006 first-team All-Southeastern Conference (coaches) and second-team All-SEC (AP).

**DL RAY MCDONALD** – 2006 first-team All-Southeastern Conference selection.

**S REGGIE NELSON** – 2006 first-team AP and Walter Camp All-America selection; Jack Tatum Award recipient and Thorpe Award finalist.

**LB BRANDON SILER** – 2006 third-team AP All-America selection and second-team All-Southeastern Conference pick.

**CB RYAN SMITH** – 2006 second-team AP All-America selection and first-team All-Southeastern Conference pick.

WR PERCY HARVIN – Owns the record for most career yards rushing by a Florida wide receiver (1,852) and the most rushing yards in a single season by a UF receiver (858 yards in 2007). Had six 100-yard rushing games and six 100-yard receiving games in his career. The only player in Florida history to have 100 yards rushing and receiving in a game, doing so against Vanderbilt in 2007. Named the 2006 SEC Championship Game MVP.

QB TIM TEBOW – 20th Anniversary William V. Campbell Trophy winner, who is also a three-time Heisman Trophy finalist, taking home the award as a sophomore in 2007. The two-time SEC Offensive Player of the Year (2007 & 2009) was a first-team All-American in 2008.

C MAURKICE POUNCEY – First-team All-American who won the Steelers' starting job in training camp and helped Pittsburgh to an

AFC Championship and Super Bowl appearance with a Pro Bowl rookie season.

NFL PLAYERS (First Round Only) **DE ERIC KUMEROW** – Ohio State '87

– Miami

**LB RENALDO TURNBULL -** WVU '89 - New Orleans

**OT LUKE PETITGOUT -** ND '98 – N.Y. Giants

C JEFF FAINE – ND '02 – Cleveland DE JUSTIN TUCK – ND '05 – N.Y. Giants DE JARVIS MOSS – Florida '07 – Denver S REGGIE NELSON – Florida '07

- Jacksonville

**DE DERRICK HARVEY –** Florida '08 – Jacksonville

**WR PERCY HARVIN** – Florida '09

– Minnesota

**CB JOE HADEN** – Florida '10 – Cleveland **C MAURKICE POUNCEY** – Florida '10 – Pittsburgh

**QB TIM TEBOW** – Florida '10 – Denver **C/G MIKE POUNCEY** – Florida '11 – Miami

NBA PLAYERS (First Round Only)
CORIE BLOUNT – Cincinnati '93 – Chicago
DANNY FORSTON – Cincinnati '97
– Milwaukee

PAT GARRITY - ND '98 - Milwaukee

**KENYON MARTIN** – Cincinnati '00 – New Jersey

**TROY MURPHY –** ND '01 – Golden State **RYAN HUMPHREY –** ND '02 – Utah

#### PERSONAL INFORMATION

**Birthdate:** Dec. 24, 1964 **Hometown:** Ambridge, Pa.

Education: 1987 – B.S. in Exercise Physiology at West Liberty State; 1988 – Master of Arts in Strength and Conditioning at Ohio State; 1990 – Master of Science in Sports Medicine from West Virginia

**Marital Status:** Married to the former Susie Laffey

**Children:** Son, Mitchell (17) and daughter, Maddie (15)

#### **BOWL GAMES**

**1989:** Fiesta 2007: BCS National Championship 1989: Gator Game 1997: Humanitarian 2008: Capitol One 1999: Gator 2009: BCS National **2001:** Fiesta Championship 2003: Gator Game **2004:** Insight 2010: Sugar Bowl 2006: Outback 2011: Outback

### 2011 Football Support Staff

#### **Football Administration**

Ben Carrillo – Office Assistant Patraillia Davis – Administrative Assistant, Recruiting

**Amy Halpin** – Staff Assistant

**Jackie Hensel** – Program Assistant **Terry Jackson** – Director of Player

**Terry Jackson** – Director of Player & Community Relations

Ryan Magee – Staff Assistant Mark Pantoni – Director of Football Administration

Nancy Scarborough – Executive Assistant to Head Coach

**George Wynn** – Assistant Athletics Director for Football Operations

#### **Football Staff**

**Jeff Blasko** – Football Intern, Offense

**Kirk Callahan** – Graduate Assistant, Defense

**Coleman Hutzler** – Football Intern, Special Teams

**Adam Sitter** – Graduate Assistant, Offense

Scott Vestal – Football Intern, Defense

### **Strength & Conditioning**

Aaron Burkhart – Assistant, Strength & Conditioning

Gary Beemer – Intern

Mark Campbell – Coordinator,
Strength & Conditioning

**Paul Chandler** – Coordinator, Strength & Conditioning

Dean Hansen - Intern

Scott Holsopple – Assistant Director of Strength & Conditioning

Marquand Manuel – Intern Mickey Marotti – Director of Strength & Conditioning

Ken Morris - Intern

#### **Video**

**Reuel Joaquin** – Assistant Director, Football Video

Ryan Mickens – Student Assistant Brian Voltolini – Director, Football Video

Clark Willcox – Football Video Intern

#### **Equipment**

**Jason Baisden** – Football Equipment Manager

**Bert Bell** – Student Manager **Kevin Cattani** – Student Manager

Johnny Hutchinson – Student Manager

**Trey Lundquist** – Student Manager **Josh Marlow** – Student Manager

**Jeff McGrew** – Assistant Equipment Manager

Ralph Perrone – Student Manager Eric Rundle – Student Manager **Matthew Toney** – Post Graduate Assistant

#### **Sports Health**

Randy Caton, DMD – Oral Surgeon

Dr. Jay Clugston – Team PhysicianDr. Kevin Farmer – Team Physician

**Marty Huegel** – Coordinator of Rehabilitation

**Dr. Mike Moser** – Head Team Physician

**Anthony Ornella** – Athletic Training Student

**Dr. Cheree Padilla** – Team Physician

Anthony Pass – Associate Director of Sports Health/Head Athletic Trainer, Football

**Chris Patrick** – Assistant Athletic Director of Sports Health

Ricky Ray – Massage Therapist Matt Redd – Assistant Athletic Trainer, Football

Jarrett Schweim – Assistant Athletic Trainer, Football

Tim Shay – Physical Therapist Ethan Solger – Athletic Training Student

Spencer Thomas – Assistant Athletic Trainer, Football Susan Tillman – Physical Therapist Kyle Walker – Graduate Assistant Athletic Trainer, Football & Men's Golf

**Thomas Weber, DMD** – Team Dentist

Dr. David West - Chiropractor

#### **Communications**

**Dan Apple** – Assistant Communications Director

**John Hines** – Associate Communications Director

**Steve McClain** – Associate Athletic Director, Communications

#### Office of Student Life

Keith Carodine, Ph.D. – Senior Associate Athletic Director, Academic Affairs

**Ann Hughes** – Assistant Director for Student Services

**Tony Meacham** – Assistant Director of Academic Services

Michelle Roberts – Learning Specialist

Caleb Sorgius – Academic Counselor

**Jason Storch, Ph.D.** – Assistant Director of Academic Services

**Buddy Wellman** – Coordinator for Student Services

Rew Woodruff – Career Counselor/ Life Coordinator

# 2011 Players

## 25 AJAGBE



Linebacker 6-2 • 230 RS-Freshman, SQ Naples Naples HS

**2010:** Tore rotator cuff in preseason camp and did not play.

PRIOR TO FLORIDA: A dual threat that played running back and linebacker at Ransom Everglades...A three-star prospect and rated No. 25 outside linebacker according to Scout.com...During his senior season, rushed for 1,294 yards and 12 touchdowns on offense...had 96 tackles, seven sacks, 17 pass deflections, five forced fumbles and four fumble recoveries on defense...Was an FSWA Second-Team All-State selection in 2008...Racked up 57 tackles, including nine tackles for loss and two sacks on defense, and 1,354 yards rushing with 12 touchdowns offensively as a junior...Chose Florida over Florida State, Boston College, North Carolina, South Florida and UCF... Coached by David Hewett.

MAJOR: Social and Behavioral Sciences.

## 58 ALAJAJIAN



Center
6-4 • 295
RS-Sophomore,
1L
Naples
Naples HS

CAREER: Has played in 20 games as a Gator...A true sophomore who enrolled at UF in January of 2009.

**2010**: Saw action in all of Florida's 13 games on its special teams' field-goal unit and saw limited action on the offensive line at right tackle.

2009: Played in seven games for the Gators his freshman season, including games versus Charleston Southern, Troy, Kentucky, Georgia, FIU, FSU and Cincinnati in the 2010 Sugar Bowl...Dressed out for UF's match-up versus Alabama in the 2009 SEC Championship Game...Played against his brother in the contest versus FIU...Also dressed for, but did not play in, UF's games against Vanderbilt, South Carolina, Arkansas, Mississippi State, Tennessee...Was one of nine true freshmen to see their first game action as a Gator in the victory over Charleston Southern in the season opener.

PRIOR TO FLORIDA: Participant in the U.S. Army All-American Bowl...Ranked as the fourth-best offensive tackle in the 2009 class by Rivals.com and ranked as a five-star recruit by Scout.com...All-State first-team selection in Florida 3A...Helped lead Naples High School to a 16-0 record and 2007 Class 3A State Championship...Gave up only one sack in the entire 2007 season...Three-year starter for Naples...Missed six games in his senior season due to an ankle injury... Received Marco Island YMCA's Male High School Athlete of the Year in 2008...Selected to MaxPreps 1st All-American Team... Claims biggest strengths are his footwork and agility...Chose Florida over FSU, Miami and Georgia...Coached by Bill Kramer.

MAJOR: Sociology.

# STEPHEN ALLI



Wide Receiver
6-5 • 220
RS-Sophomore,
1L
Andover, N.H.
Proctor Academy

2010: Made collegiate debut against Miami University and saw action in all 13 contests this year...Appeared in the Outback Bowl on the kickoff return and punt block units... Had a career-long nine-yard reception against Appalachian State for a first down in the fourth quarter...Appeared on special teams against South Carolina, seeing action on the punt block, field goal, extra point and kickoff return units...Recorded second career reception against Vanderbilt, a career-long six-yard grab from Jordan Reed in the fourth quarter...Saw action on special teams against Georgia, seeing action on the kickoff return and punt block units...Appeared on special teams against Mississippi State, seeing action on the punt block and kickoff return units...Saw action on special teams against LSU, making appearances on the punt block and kickoff return units...Recorded first career reception, snagging a two-yard pass in the fourth quarter at Alabama.

**2009:** Dressed but did not see game action against Charleston Southern, Vanderbilt, FIU, Florida State, Alabama and Cincinnati ...Named to the SEC Freshmen Academic Honor Roll in Spring 2010.

PRIOR TO FLORIDA: Rated the 60th wide receiver in the class of 2009 by Rivals... Tallied 14 receptions for eight touchdowns as a junior in 2008...Led the Hornets to the Evergreen Northeast Division Championship and the Evergreen League Titles.

MAJOR: Social & Behavioral Sciences.

#### ALLI'S CAREER HIGHS

**Receptions:** 1 (3x, last vs. Appalachian State, 2010)

**Receiving Yards:** 9 (Appalachian State, 2010)

Receiving TDs: None

**Longest Reception:** 9 (Appalachian State, 2010)

#### CAREER RECEIVING STATISTICS

Year	No.	Yds	Avg.	TDs	Long
2010	3	17	5.7	0	9
Totals:	3	17	5.7	0	9

# 48 NEIRON BALL



Linebacker 6-2 • 220 Sophomore, 1L Jackson, Ga. Jackson HS

2010: Member of kickoff and kickoff return units who saw action in all 13 games...Had 10 tackles on the season, three unassisted and assisted...Matched his seasonhigh with two tackles (one solo) vs. Penn State in the 2011 Outback Bowl...Registered an assisted tackle and was credited for his first career tackle-for-loss vs. Appalachian State... Tied his season-high with two tackles (one solo) at Vanderbilt...Made one tackle vs. LSU...Collected one tackle vs. Kentucky... Had one solo tackle at Tennessee...Recorded the first two tackles of career vs. USF...Made collegiate debut against Miami University... Enrolled at UF in January of 2010.

PRIOR TO FLORIDA: Rated a four-star prospect by Scout.com and Rivals.com... Rated the No. 16 outside linebacker in the country by Scout.com and the No. 19 weak-side defensive end by Rivals.com...Named first-team All-State defensive line in Georgia class AAA for 2009 by the Atlanta Journal-Constitution...Recorded 104 tackles, 35 tackles for loss, 19 sacks and forced seven fumbles his junior season...Chose Florida over Alabama, Clemson, Georgia, LSU and South Carolina...Coached by Mike Parris.

MAJOR: Social and Behavioral Sciences.

#### **BALL'S CAREER HIGHS**

**Tackles:** 2 (3x-last vs. Penn State, 2011 Outback Bowl)

QB Sacks: None Forced Fumbles: None Interceptions: None

#### CAREER DEFENSIVE STATISTICS

Year	UT-AT	TT	TBL	QBS	FF	FR	PD	INT
2010	3-7	10	0.5	0	0	0	0	0
Totals:	3-7	10	0.5	0	0	0	0	0

## BELLINO



Running back
6-0 • 190
RS-Freshman, SQ
Boca Raton
Pope John
Paul II HS

CAREER: A redshirt freshman running back who enrolled in Florida in January of 2010 and walked on in March of 2010.

**2010:** Scout team player who dressed in two games (USF and Mississippi State).

PRIOR TO FLORIDA: Played wide receiver, free safety, kick returner and punt returner during his time at Pope John Paul II high school...Helped lead the team to win the district championship his senior year by leading the team in touchdowns and all-purpose yards...Was a three-year varsity letterman and awarded first team All-Conference and first team All-County... Played football for coach Dirk Moran... Played football, basketball, weightlifting, and track in high school...Awarded the State Farm Sportsmanship Award senior year.

MAJOR: Food and Resource Economics.

## 31 BIADA



Cornerback
5-8 • 180
Senior, SQ
Naples
Gulf Coast HS

CAREER: A senior cornerback who enrolled in Florida in June of 2009 and walked on in September 2009.

**2010:** Worked with the scout team at cornerback but did not dress for any game.

**2009:** Worked with a Scout team at cornerback but did not see any game action.

PRIOR TO FLORIDA: Football team

captain at Gulf Coast High School...Named to the All-Area Football Team in 2008... Played outside linebacker and defensive back for the Gulf Coast Sharks...Led the county in interceptions in 2008 and led the team in tackles...All-County and All-Region player his senior year...Played Rugby in high school and helped lead his school to win the 2009 state championship where he was named MVP...Participated in wrestling and track and field...Active member of Big Brothers Big Sisters for two years in high school...Graduated fourth in his class.

MAJOR: Sustainable Building Construction with a minor in Business.

## 52 BOSTIC



Linebacker
6-1 • 240
Junior, 2L
Wellington
Palm Beach
Central HS

CAREER: Appeared in 25 games, including six starts, and totaled 75 tackles, three interceptions, two and a half tackles-for-loss and one and a half sacks at linebacker.

2010: Appeared in all 13 games, starting six (Miami University, USF, Tennessee, Kentucky, Alabama, Florida State)... Finished season tied for third on the Gators with 57 tackles, 36 solo and 21 assisted. Hecompleted the season with seven games of five or more tackles...Tied for ninth in the SEC in interceptions and tied for eighth nationally among linebackers for interceptions with three...Had five tackles (four solo) and a career-high two pass break-ups vs. Penn State in the 2011 Outback Bowl...Registered five tackles (two solo) at Florida State...Credited with three solo tackles vs. Appalachian State and added his first career pass break-up... Tallied three solo tackles vs. South Carolina ... Had four tackles, including one tacklefor-loss at Vanderbilt...Notched his first career solo sack vs. Georgia for a three-yard loss...Recorded eight tackles vs. Mississippi State, matching his career-high...Collected five tackles vs. LSU, which marked the fourth time he had made five or more tackles in a game this season and notched a half-sack...

Made one tackle at Alabama...Had three tackles, a quarterback hit and his third interception of the season (second in as many games) vs. Kentucky...Graded out as a Champion vs. Tennessee...Led the Gators with a career-high eight tackles at Tennessee (five solo)...Made a crucial interception in the red zone to end a second-quarter Tennessee drive, preserving a 7-3 Florida lead...Held the point of attack on Omarius Hines' 36-yard fake punt run vs. Tennessee... Registered six tackles vs. USF and his pressure forced a third-quarter Justin Trattou interception from USF QB B.J. Daniels... Recorded his first career start in the season opener at middle linebacker with five tackles and his first career interception.

2009: Led all freshmen with 18 total tackles, including 14 solo...Totaled five tackles, three solo, playing special teams and linebacker against Vanderbilt...Ranked first among Gator freshmen with 12 total tackles (11 solo)...Collected three total tackles, second among linebackers, against Troy... Led the team in tackles with seven (six solo) in his collegiate debut against Charleston Southern...Enrolled at UF in January of 2009.

PRIOR TO FLORIDA: Selected to the U.S. Army All-American Bowl...Ranked as the fifth-best Inside Linebacker prospect according to Rivals.com...Had over 100 tackles in his junior season...Selected UF over Miami, LSU, FSU and Clemson...Coached by Rodney Harris...In 2008, he rushed the ball 75 times for 458 yards and six touchdowns...Member of the ESPNU Top 150... All-State selection for Florida Class-6A... Claims greatest strengths are his speed and aggressiveness...Helped lead Palm Beach Central to the eighth-best defense in Palm Beach County.

MAJOR: Health Education and Behavior.

#### **BOSTIC'S CAREER HIGHS**

**Tackles:** 8 (2x-last vs. Mississippi State, 2010)

QB Sacks: 1 (Georgia, 2010)

Forced Fumbles: None

**Interceptions:** 1 (3x-last vs. Kentucky,

### CAREER DEFENSIVE STATISTICS

Year	UT-AT	TT	TBL	QBS	FF	FR	PD	INT
2009	14-4	18	0	0	0	0	0	0
2010	36-21	57	2.5	1.5	0	0	3	3
Totals:	50-25	75	2.5	1.5	n	N	3	3

# 12 BRANTLEY



Quarterback
6-3 • 220
RS-Senior, 3L
Ocala
Trinity Catholic
HS

CAREER: A redshirt senior quarterback who has thrown for 2,706 yards and 19 touchdowns as a Gator.

2010: Was 200-of-329 on the season with 2,061 yards, nine touchdowns, and a completion percentage of 60.8...Was 6-for 13 for 41 yards in the Outback Bowl against Penn State while being utilized on thirddown conversions in Florida's three-quarterback system...Went 6-of-12 for 52 yards at Florida State and threw a 20-yard touchdown pass to true freshman Robert Clark, while also starting at wide receiver for the first time in his career...Was 16-of-22 for 222 yards against Appalachian State, including his first career touchdown reception, a five-yard grab from Jordan Reed...Recorded a quarterback rating of 148.40 against Appalachian State, the second-highest of his career. His highest (171.04) was against Vanderbilt...The last time a starting quarterback had a receiving touchdown was in 1998, when Doug Johnson caught a 10-yard reception from wide receiver Travis McGriff against Georgia on October 31, 1998... Went 16-of-31 for 130 yards against South Carolina, including a 22-yard pass to Omarius Hines...Went 11-of-18 for 157 yards with two touchdowns against Vanderbilt, a 40-yard toss to Chris Rainey and a 39-yard pass to Frankie Hammond... Recorded two passing touchdowns against Vanderbilt after not having thrown for a touchdown in the four previous games... Went 16-of-25 for 193 yards against Georgia, helping lead Florida to 450 yards of total offense, the Gators' second-highest offensive showing of the season (at the time)...Also averaged 8.1 yards per pass against the Bulldogs, the highest output of the season, and completed multiple passes to six different receivers...Recorded career highs in rushing attempts (nine), passing attempts (39), and tied his career high in

completions (24) against Mississippi State... Went 24-of-39 for 210 yards against Mississippi State...Went 16-of-24 for 154 yards against LSU, including a career-long 51-yard pass to Carl Moore in the fourth quarter...Went 16-of-31 for 202 yards against Alabama, including a career-high eight rushing attempts...Had a streak of 156 passes without an interception until the game against Kentucky. His last interception previously was against Vanderbilt in 2008... Went 24-for-35 for 248 yards and a touchdown, an 11-yard pass to Trey Burton in the first quarter against Kentucky...Completed 14 of 23 passes for 167 yards and a touchdown at Tennessee, a seven-yard pass to Frankie Hammond, Jr. that gave the Gators a 17-10 lead...Completed 18 of 31 passes for 172 yards and two touchdowns versus USF...Completed 17 of 25 passes for 113 yards and two touchdowns in the season opener.

2009: Dressed for every game and saw action in seven (Charleston Southern, Troy, Kentucky, Georgia, Vanderbilt, FIU and FSU)...Finished the season 36-for-48 for 410 yards, seven touchdowns and zero interceptions...Also tallied 67 rushing yards on 13 carries...Connected on both of his pass attempts against FSU, tallying 13 yards... Was 9-for-13 and set career marks with 146 passing yards and three touchdowns against FIU, connecting with Omarius Hines and Justin Williams...Also found Frankie Hammond, Jr. in the endzone on fourth down and 11 in the final quarter... Tallied 23 yards on three carries on the ground against the Golden Panthers...Went 3-for-3 for 19 yards to finish off a 27-3 victory over Vanderbilt in Gainesville...Was 4-for-6 for 30 yards at Kentucky, including an eight-yard scoring toss to Riley Cooper... Had a career-high 10 completions on 12 attempts for a career-high 135 yards while also connecting with Mike Gillislee on a sixyard toss for a touchdown in the win against Troy...Set then-career highs after going eight-of-12 for 67 yards and a career-high two touchdowns against Charleston Southern, connecting with Justin Williams and Cade Holliday for the receivers' first career scores...Also set career marks in rushing against the Buccaneers with six attempts for 40 yards, including a 23-yard carry.

**2008:** Dressed for every game and saw action in all contests except for Miami, Tennessee, Ole Miss and Alabama... Went 18-for-28 for 235 yards with three touchdowns and one

interception...Led the Florida offense on 22 drives, with 10 ending in a touchdown... Threw his first career touchdown on a 38-yard pass to David Nelson in the fourth quarter against Kentucky...Saw his most action of the season after leading the Gators through 2.5 quarters versus the Citadel, where he had a career day, completing 8-of-11 for a career-high 110 yards and one score...Recorded the second touchdown of his career on a pass to Deonte Thompson in the win over Georgia...Made the first appearance of his career versus Hawaii, where he attempted one pass and rushed for one yard.

**2007**: Redshirted during his true freshman year...Dressed for all 13 games during the season but did not see any action.

PRIOR TO FLORIDA: Heralded as one of the top-three overall quarterback prospects in the nation by Rivals.com...Was chosen as a U.S. Army All-American and the Gatorade National Player of the Year in 2006... Owned a 27-1 record as a starter and broke the state record for career touchdown passes with 99, topping the total of 98 shared by UF quarterback Tim Tebow and Florida State signal-caller Xavier Lee...Threw for 2,766 yards and 41 touchdowns in his final prep season...Established a Trinity Catholic career passing record with 6,802 yards...Was an all-state selection in Class 2B...A Scout. com five-star passer who was named the Most Valuable Player of the Elite 11 Quarterback Camp...As a junior, he threw for over 2,800 yards and had 41 touchdowns in leading Trinity Catholic to the Class 2B State title...During his sophomore season, Brantley threw for over 1,200 yards, 17 touchdowns and only one interception... Chose Florida over Texas.

MAJOR: Humanities and Letters.

#### **BRANTLEY'S CAREER HIGHS**

Passing Att.: 39 (Mississippi State, 2010) Completions: 24 (2x, last vs. Mississippi State, 2010)

Longest Pass: 51 (LSU, 2010) Passing Yards: 248 (Kentucky, 2010)

Passing TDs: 3 (FIU, 2009) Interceptions: 3 (Mississippi State, 2010)

**Rushing Attempts:** 9 (Mississippi State, 2010)

**Rushing Yards:** 40 (Charleston Southern, 2009)

Rushing TDs: None

**Longest Rush:** 23 (Charleston Southern, 2009)

**Receptions:** 1 (2x, last vs. Appalachian State, 2010)

**Receiving Yards:** 5 (Appalachian State, 2010)

**Receiving TDs:** 1 (Appalachian State, 2010)

**Longest Reception:** 5 (Appalachian State, 2010)

#### CAREER PASSING STATISTICS

Year	Att	Cmp	Yds	Pct.	Int	TDs	LG	P.Eff.
2008	28	18	235	64.3	1	3	38	163.00
2009	48	36	410	75.0	0	7	33	194.88
2010	329	200	2,061	60.8	10	9	51	116.36
Tot.:	405	254	2,706	62.7	11	19	51	128.89

#### CAREER RUSHING STATISTICS

Year	No.	Yds	Avg.	TDs	Long	
2008	9	8	.90	0	9	
2009	13	67	5.2	0	23	
2010	52	-111	-2.1	0	12	
Totals:	74	-36	-0.5	0	23	

#### CAREER RECEIVING STATISTICS

Year	No.	Yds	Avg.	TDs	Long
2010	2	-5	-2.5	1	5
Totals:	2	-5	-2.5	1	5



CAREER: Cornerback who enrolled at Florida in January of 2008 and made his Gator debut in 2010 after missing the first two seasons with chronic back issues.

2010: Appeared in 11 games, making 10 starts...Missed the last two games of the regular season due to a right hamstring injury after playing in the first 10 games, starting in nine of them (all but Miami University) before returning to the starting lineup in the Outback Bowl vs. Penn State... Tied for eighth in the SEC in passes defended (0.80 per game)...Started at corner and tallied a career-high three tackles in the 2011 Outback Bowl win against Penn State... Before the Appalachian State game, started the previous nine games at one corner spot after coming off the bench in the season

opener as he battled an ankle sprain... Tied a then career high with two tackles at home vs. South Carolina... Registered at ackle for a fouryard loss in the road victory at Vanderbilt... Tallied one tackle in the overtime win against Georgia...Recorded one pass breakup and a tackle at home vs. LSU...Started against Alabama but did not record any stats... Recorded an interception for the secondstraight week, taking it 52 yards for a touchdown in the win vs. Kentucky. Also recorded a pass breakup and a tackle in the victory, grading out a Champion...Picked off his second career interception, broke up a teamhigh two passes, and tallied two tackles in the victory against Tennessee...Picked off his second career interception, broke up a teamhigh two passes, and tallied two tackles in the victory against Tennessee...Registered two tackles again in the win over USF... Recorded two tackles and his first career interception against Miami University... Graded out as a Champion vs. Miami University.

**2009**: Sidelined by back problems for the entire season.

**2008:** Suffered back problems during preseason and took a medical redshirt.

PRIOR TO FLORIDA: Helped lead Boone to the Florida Class 6A title game...First-team Class 6A all-state selection as a senior... Selected to participate in the Offense-Defense All-American Bowl...Hauled in an 80-yard touchdown reception in Boone's win over Apopka and picked off two passes against Sarasota...Intercepted eight passes during his senior year...Two-way standout as a junior, picking off seven passes while registering 13 receptions for 213 yards and six touchdowns...Member of the ESPN 150 class...Four-star prospect by Rivals.com... Chose Florida over Georgia, Auburn and LSU.

MAJOR: Social and Behavioral Sciences.

#### **BROWN'S CAREER HIGHS**

Tackles: 3 (vs. Penn State, 2010)

QB Sacks: None

Fumble Recovery: None Forced Fumbles: None

**Interceptions:** 1 (3x, last vs. Kentucky,

#### CAREER DEFENSIVE STATISTICS

Year	UT-AT	TT	TBL	QBS	FF	FR	PD	INT
2010	11-4	15	1.0	0.0	0	0	5	3
Totals:	11-4	15	1.0	0.0	0	0	5	3

# 33 BROWN



Running Back 5-10 • 205 Sophomore, SQ Lithonia, Ga. King H.S.

**CAREER:** Appeared in two games (USF, Kentucky) as a true freshman.

2010: Dressed for all but one game (FSU) during the regular season, appearing in two, including time at running back and special teams...Did not dress in the 2011 Outback Bowl victory against Penn State...Saw playing time in the win over Kentucky, while recording a tackle on special teams...Ran for 23 yards on his first three career carries (7.7 average) in the win vs. USF.

PRIOR TO FLORIDA: Named a four-star prospect by both Scout.com and Rivals. com...Ranked No. 12 running back by Scout.com...Named to the Top 150 Dream Team by PrepStar Magazine...Rushed for over 1,700 yards and 20 touchdowns as a junior and a senior...Participated in the 2010 Under Armour All-American Game... Chose Florida over Alabama, Michigan, Oklahoma and Tennessee...Coached by Corey Jarvis.

MAJOR: Social and Behavioral Sciences.

#### **BROWN'S CAREER HIGHS**

Rushing Attempts: 3 (vs. USF, 2010) Rushing Yards: 23 (vs. USF, 2010)

Rushing TDs: None

**Longest Rush:** 13 (vs. USF, 2010)

#### CAREER RUSHING STATISTICS

Year	No.	Yds	Avg.	TDs	Long	
2010	3	23	7.7	0	13	
Totals:	3	23	7.7	0	13	

## 98 BRUST



Kicker
6-1 • 175
Senior, 1L
Jacksonville
Stanton College
Prep

CAREER: A junior kicker who enrolled at Florida in August of 2007 and walked on in the fall of 2009.

2010: Participated in four games for the Gators...Named to the 2010 Fall SEC Academic Honor Roll...Saw first game action as kickoff specialist vs. Georgia and performed the same duty at Vanderbilt, vs. South Carolina and vs. Appalachian State... Had nine kickoffs for 491 yards (61.4 avg.) and attempted his first extra point, which he missed late in the fourth quarter vs. Appalachian State...Booted three kickoffs for 193 yards and set a career-high in kickoff average (64.3) against South Carolina... Kicked off nine times for 526 yards (58.4 avg.) at Vanderbilt...Totaled six kickoffs for 352 yards (58.7 avg.) and recorded his first career tackle vs. Georgia.

PRIOR TO FLORIDA: Played place kicker and punter for Stanton College Prep... Averaged a 40.5 yard punting average... Scored the game winning field goal in double overtime his senior year... Awarded First-Team All-County Academics in 2007, Scholar Athlete of the Year for Stanton College Prep in 2007 and was a Scholar Athlete of the Year nominee by the Florida Times Union... Also participated in golf and soccer... Was the regional runner-up in golf... Named Second-Team All-County in soccer... Was a three-year varsity letterman in golf and soccer.

MAJOR: Building Construction.

#### CAREER KICKING STATISTICS

Year	XPM	XPA	Pct.	FGA/M	Pct.	Lng	Pts.	
2010	0	1	.000	0/0	-	_	0	_
Totals:	0	1	.000	0/0	_	_	0	_

#### CAREER KICKOFF STATISTICS

Year	No.	Yds	Avg	TB	OB	
2010	26	1,562	60.1	1	1	
Totals:	26	1,562	60.1	1	1	

# BURTON



Running Back 6-2 • 230 Sophomore, 1L Venice Venice Senior HS

CAREER: A true sophomore quarterback who led Florida with 12 total touchdowns, rushing 75 times for 349 yards and 11 touchdowns, and receiving 32 times for 210 yards and one touchdown in 2010.

2010: Named to the 2010 SEC All-Freshman Team and named SEC Freshman Player of the Week twice during the 2010 season...Also earned a place on the 2010 Fall SEC Academic Honor Roll...Saw action at quarterback, fullback, tight end, wide receiver and on kickoff coverage...Started 11 games (all but Miami University and Mississippi State), including three games each at fullback and wide receiver, two games each at H-back and tight end, and one game at quarterback...Had a team-high 11 rushing touchdowns on 75 carries and gained 349 yards (4.7 avg.)...Led Florida with 12 total touchdowns and scored over a fourth of the team's TDs (12 out of 45)...Started 11 of 13 games in which he appeared and was one of only four true freshmen to start this season...Led the nation in touchdowns scored in a single game with six against Kentucky...Tied for eighth in the SEC with 11 rushing touchdowns, along with Washaun Ealey (Ga.) and Tauren Poole (Tenn.)...Ranked second on the Gators with 32 receptions for 210 yards (6.6 avg.) and one TD... Was third on the team in rushing, with 75 rushes for 349 yards (4.7 avg.) and 11 TD...Ranked third in Florida history for total freshman touchdowns in a season (14: Jabar Gaffney; 13: Emmitt Smith) and second in Gator history for total freshman rushing touchdowns in a season (13: Emmitt Smith)...Recorded two rushes and two receptions for a combined 24 yards in the Outback Bowl against Penn State...Had nine carries for 31 yards and one reception for six yards against Florida State, while starting his first game at quarterback...Recorded eight rushes for 56 yards and a three-yard

touchdown run, along with one reception for three yards against Appalachian State... Had three receptions for 29 yards against South Carolina, while also completing a career-long 15-yard pass to Jordan Reed... Had six carries for 30 yards against Vanderbilt...Scored two rushing touchdowns against Georgia, including a one-yard scamper in the first quarter to put the Gators up 21-7, and a career-high 51-yard breakaway run to put the Gators ahead, 31-24... Recorded career highs in carries (17) and rushing yards (110) against Georgia, while also contributing 35 receiving yards... Accounted for a career-high 145 all-purpose vards against the Bulldogs...Recorded thencareer highs in rushing yards (43), longest rush (16), and tied his career high in receptions (five) against Mississippi State... Started at wide receiver against LSU and had nine rushes for a team-high 36 yards and a touchdown, and three receptions. Also had a then-career-long rush against the Tigers, with a 13-yard carry in the fourth quarter to convert a 3rd-and-1 into a first down... Started at wide receiver against Alabama and had four receptions for 33 yards, including a career-long 21-yard reception, and four carries against Alabama...Started at tight end against Kentucky and scored six touchdowns (5 rushing, 1 receiving), setting a new Florida record and becoming only the fourth player in SEC history to score 36 or more points. Burton is now tied for second in SEC history with points scored in a single game. The last player in conference history to score six touchdowns was Cadillac Williams in the Auburn vs. Mississippi State game in 2003. The previous freshman record was 24 points, set by DeShawn Wynn against Florida A&M in 2003...Completed first career passing attempt, a 42-yard completion to Omarius Hines...Set new career highs in every possible category against Kentucky...Scored on six of 10 touches against Kentucky...Started at wide receiver against Tennessee and scored a rushing touchdown in the fourth quarter. Also played as a fullback, wide receiver, H-back and on the kickoff coverage team... Gained 12 total yards on two rushes and two receptions in the UF victory over USF... With a two-yard rush against Miami

University, became the first true freshman quarterback to score on opening day since 2007, when Cam Newton had a four-yard rush against Western Kentucky...Scored on his first snap at quarterback.

PRIOR TO FLORIDA: Rated a three-star prospect by Rivals.com and the No. 18 dualthreat quarterback in the country...Led Venice to a 9-2 record as a senior...Passed for 1,876 yards with 18 touchdowns and only one interception and rushed for 821 yards with 22 touchdowns in 2009...Completed 80 of 133 pass attempts for 1,399 yards and 12 touchdowns, along with 919 rushing yards and 24 touchdowns as a junior... Was named to the 2008 FSWA 5A All-State First-Team and named the Team MVP and All-Area first-team...Followed that by earning FSWA 5A All-State First-Team honors again in 2009...Threw for 1,318 yards with 13 touchdowns and rushed for 708 yards and nine touchdowns in 2007 as a sophomore...Chose Florida over USF, West Virginia, Miami and FSU...Coached by John Peacock.

MAJOR: Social and Behavioral Sciences.

#### **BURTON'S CAREER HIGHS**

Rushing Attempts: 17 (Georgia, 2010) Rushing Yards: 110 (Georgia, 2010) Rushing TDs: 5 (Kentucky, 2010) Longest Rush: 51 (Georgia, 2010) Receptions: 5 (3x, last vs. Georgia, 2010) Receiving Yards: 37 (Kentucky, 2010) Receiving TDs: 1 (Kentucky, 2010) Longest Reception: 21 (Alabama, 2010) Longest Pass: 15 (South Carolina, 2010)

#### **All-Purpose Yards:** 145 (Georgia, 2010) CAREER RUSHING STATISTICS


Year	No.	Yds	Avg.	TDs	Long	
2010	75	349	4.7	11	51	
Totals:	75	349	4.7	11	51	

#### CAREER RECEIVING STATISTICS

Year	No.	Yds	Avg.	TDs	Long	
2010	32	210	6.6	1	21	
Totals:	32	210	6.6	1	21	

#### CAREER PASSING STATISTICS

Year	Att	Cmp	Yds	Pct.	Int	TDs	LG	P.Eff.
2010	6	4	83	66.6	1	0	42	149.53
Tot.:	6	4	83	66.6	1	0	42	149.53



**CAREER:** A walk-on redshirt freshman quarterback who has yet to see action for the Gators.

**2010:** Dressed for three games (Miami, USF, Appalachian State), but did not see action in the 2010 season.

PRIOR TO FLORIDA: Played varsity football for three years and was on three state championship teams...Led his team to two back-to-back state titles as a starting quarter-back...Threw for 27 touchdowns and three interceptions his senior year...During his career he threw for 57 touchdowns, 4,258 yards and eight interceptions in three years as a starting quarterback...Awarded the Mark Bradley Memorial Award by The Bolles School for 2009 as the Most Outstanding Athlete in Football and was coached by Corky Rogers...Also a member of the varsity basketball team his junior and senior year.

MAJOR: Sport Management.

## 32 GERALD CHRISTIAN



Tight End 6-3 • 245 Sophomore, 1L West Palm Beach Dwyer HS

CAREER: Has seen action in eight games as a Gator...Enrolled at UF in January of 2010.

2010: Dressed in all 13 of Florida's games... Played in eight games as a Gator...Graded out a Champion in Florida's win over Vanderbilt...Played in Florida's games versus Alabama, Georgia, Vanderbilt, South Carolina, Appalachian State and Florida State...Played on the field goal unit and in goal-line packages...Saw action for the first time as a Gator in the season opener and had his first road action at Tennessee.

PRIOR TO FLORIDA: Rated a four-star prospect by Rivals.com and the No. 2 tight end in the country...Participant in the 2010 U.S. Army All-American Bowl in San Antonio...Named to the Top 150 Dream Team by PrepStar Magazine...Helped lead Dwyer to the Florida Class 4A State Title in 2009 with a 14-1 record...Had 367 receiving yards on 21 catches and three touchdowns as a senior...Totaled over 170 tackles his final two years at Dwyer...Named to 2008 All-Area First Team...Chose Florida over Miami, Georgia, LSU, Oklahoma, FSU...Coached by Jack Daniels, a UF alum.

MAJOR: Social and Behavioral Sciences.

### **ROBERT CLARK**



Wide Receiver 5-8 • 175 Sophomore, 1L West Palm Beach Dwyer HS

CAREER: True sophomore wide receiver who had seven catches for 69 yards in his first season in the Orange and Blue.

2010: Saw action in 11 games (missed Georgia and Vanderbilt with a right ankle sprain) with catches vs. Penn State, Florida State, Mississippi State, Kentucky, Tennessee and USF...Had seven catches for 69 yards on the season, a 9.9 average...Recorded one reception in the Outback Bowl against Penn State...Scored his first career touchdown against Florida State, a career-long 20-yard reception from John Brantley on the opening drive of the game...With his touchdown against the Seminoles, the Gators scored on their opening drive for the second-straight week. Also, a freshman scored in all but three of the Gators' games in 2010...Recorded a tackle on special teams against Appalachian State...Caught two passes for 21 yards against Mississippi State, including a 14-yard reception for a first down on 4th-and-3 in the second quarter...Recorded a solo tackle on kickoff return team against LSU... Recorded a four-yard reception against Kentucky...Recorded an eight-yard reception against Tennessee, which put the Gators in the red zone...Recorded one reception against USF for a career-high 15 yards... Made collegiate debut against Miami University...First freshman to have the stripe from his helmet removed at preseason camp...Enrolled at UF in January of 2010.

PRIOR TO FLORIDA: Rated a three-star wide receiver by Rivals.com and a three-star cornerback by Scout.com...Had 30 catches for 664 yards and nine touchdowns as a senior as Dwyer finished with a 14-1 record and won the Florida Class 4A State Title... Had one rushing touchdown, one receiving touchdown and an interception in the 4A State Championship game against Niceville ...Named All-Area first-team in 2008 after recording 50 tackles and four interceptions

...Chose Florida over Kentucky, Louisville, Purdue, South Florida, Vanderbilt, West Virginia and Wisconsin...Coached by Jack Daniels, a UF alum.

MAJOR: Social and Behavioral Sciences.

#### **CLARK'S CAREER HIGHS**

Receptions: 2 (Mississippi State, 2010) Receiving Yards: 21 (Mississippi State, 2010)

Receiving TDs: 1 (Florida State, 2010) Longest Reception: 20 (Florida State, 2010)

**Tackles:** 1 (2x, last vs. Appalachian State, 2010)

#### CAREER RECEIVING STATISTICS

Year	No.	Yds	Avg.	TDs	Long
2010	7	69	9.9	1	20
Totals:	7	69	9.9	1	20

## 30 CLARK



Safety
5-9 • 199
RS-Sophomore,
SQ
Wellborn
Branford HS

CAREER: A redshirt sophomore corner-back who enrolled at Florida in August of 2009 and walked on to the team in September of 2009 and has appeared in two career games.

2010: Appeared in two games, while dressing in all but three games (Tennessee, Georgia and Alabama)...Dressed for the FSU game and the 2011 Outback Bowl victory over Penn State but did not see game action... Made his home debut in the win over Appalachian State, seeing time on kickoff coverage in the second half and defense in the fourth quarter...Made his collegiate debut in the road win at Vanderbilt... Defensive Scout Team Player of the Week vs. Miami University.

**2009:** Member of the scout team who did not see game action.

PRIOR TO FLORIDA: Played running back, quarterback, linebacker and punter at Branford High School...Was a three-year captain for the football team...2007 and 2008 Class 1B-2A First Team All-Area

Selection...Second-team All-State Selection in 2007, first-team All-State Selection in 2008...Played three years of varsity basketball and five years of varsity track...Leading scorer for the Bucs' basketball team in 2008...MVP of the track team in 2009... Class A District 4 Champion in 110 meter high hurdles and pole vault in 2009...Also named valedictorian of his senior class.

MAJOR: Business.




CAREER: A redshirt sophomore kicker who enrolled at Florida in July of 2009 and walked on in August of 2009...Switched from long snapper to kicker in the spring of 2010...Made collegiate debut at Alabama as a holder...With his first collegiate action at Alabama, he became the fourth member of his family to play football at an SEC school, as Ike was a long snapper and holder at South Carolina from 2003-06, Chas was a snapper at Auburn in 2004-05 and Clayton was a holder at Auburn in 2008-09.

2010: Saw first game action as a holder on both of Chas Henry's successful field-goal attempts at Alabama and Georgia, including Henry's game-winning 37-yard field goal in overtime vs. the Bulldogs, and performed the same duty vs. LSU, Mississippi State, Vanderbilt, South Carolina, Appalachian State, Florida State and Penn State in the 2011 Outback Bowl.

**2009:** Did not see any action while playing long snapper.

PRIOR TO FLORIDA: Four-year football letterman at The First Academy under coach Leroy Kinard...Played quarterback and long snapper...Three-year starter and team captain for one year...Team won the 2007 and 2008 District Championship...Also lettered in basketball, tennis and track in high school.

MAJOR: Business.



CAREER: Redshirt sophomore wide receiver who had a stellar first year on special teams, returning two kickoff returns for touchdowns and averaging 28.0 yards per return.

2010: Honored as a Freshman All-America by Sporting News and named to the 2010 SEC Coaches All-Freshman Team and Phil Steele All-SEC First Team...Named the nation's top kick returner by the College Football Performance Awards...Recorded two kickoff returns for 23 yards against Penn State in the Outback Bowl...Had 10 receptions for 96 yards (9.6 avg.) this season... Averaged a conference-high 29.7 yards per kickoff return (19 kickoff returns for 564 yards), including two for touchdowns, also good for sixth nationally...Led the team in all-purpose yards for two-straight weeks against Alabama and LSU...Had a teamhigh 125 all-purpose yards against Florida State, all from kickoff returns...Did not see action against Appalachian State due to a right ankle sprain...Led the team in allpurpose yards (159) against South Carolina, including returning the opening kickoff 99 yards for a touchdown. The last time a Gator returned the opening kickoff for a touchdown was Bo Carroll against Arkansas in 1997...Leads the nation as the only freshman in the country this season to account for two kickoffs for touchdowns (South Carolina, LSU)...Holds a first-place tie in UF history in kickoff return yards in a game with 159 kickoff return yards against South Carolina, equaling Tony Lomack vs. Kentucky in 1989...Recorded one catch for 14 yards against Vanderbilt in his return from injury...Did not see action against Georgia due to a right ankle sprain...Had one catch for three yards against Mississippi State before an injury kept him out of the rest of the game...Scored first career touchdown against LSU, returning a kickoff 88 vards for a touchdown...Second UF freshman to return a kickoff for a touchdown (Bo Carroll vs. Arkansas, Oct. 4, 1997)...Had 154 all-purpose yards against the Tigers, as well as one rush for nine yards...His kickoff return of 88 yards was the longest vs. LSU since at least 1996 and the third-longest return in the SEC this season...Became the second Gator player since 1996 (Brandon James) to have 154-or-more return yards in a game...Led the Gators with 75 all-purpose vards at Alabama (45 yards on kick return, 30 yards receiving)...Recorded two catches for 30 yards against Alabama, including a career-long 26-yard reception in the third quarter...Made first appearance on kickoff return team, returning two kicks for 45 yards...Made first career start against Kentucky, nabbing four receptions for 36 yards, all in the first half...Saw action against Tennessee...Made collegiate debut against USF.

**2009:** Did not see any game action after undergoing a knee biceps femoris graft to address a lingering high school track injury.

PRIOR TO FLORIDA: Led Sanford to the Class 6A title over Miami-Northwestern by catching the game-winning touchdown in the final seconds....Accumulated more than 2,000 yards at wide receiver, running back and quarterback...Rushed for 1,332 yards on 117 carries and scored 12 touchdowns... As a part-time quarterback, he completed 25 of 44 pass attempts for 353 yards and four touchdowns...Returned 10 punts for 236 yards and 14 kicks for 497 yards....Caught 27 passes for 664 yards and six touchdowns...Ranked No. 30 nationally in the ESPN 150....Played in ESPN/Under Armour All-Star Game, catching a 90-yard TD pass...Named First-Team 2008 EA Sports All-America Team...Named to the Orlando Sentinel's All-Southern Team... Ranked sixth out of 120 top recruits by Mobile's Press Register Super Southeast... Ranked second as a five-star wide receiver and the top receiver after a catch by Rivals. com...Finished his junior season with 712 yards and 11 touchdowns rushing; 204 yards and one touchdown passing; and had 18 catches for 270 yards receiving...State track champion as a member of Sanford Seminole Track & Field team...Posted four personal bests during the 2008 season: 10.68 in the 100-meter dash, 22.21 in the 200-meter dash, a 23' 2.5" long jump, and a triple jump length of 44' 7.25"...Coached by Mike Cullison...Selected Florida over Florida State, Georgia, LSU, Miami and Southern Cal.

MAJOR: Social and Behavioral Sciences.

#### **DEBOSE'S CAREER HIGHS**

**Receiving Yards:** 36 (USF, 2010)

Receiving TDs: None

Longest Reception: 26 (Alabama, 2010)

Kick Returns: 5 (LSU, 2010)

Kick Return Yardage: 159 (South Carolina,

2010)

**Longest Kick Return:** 99 (South Carolina, 2010)

Rushing Attempts: 1 (LSU, 2010) Rushing Yards: 9 (LSU, 2010)

#### CAREER RECEIVING STATISTICS

Year	No.	Yds	Avg.	TDs	Long	
2010	10	96	9.6	0	26	
Totals:	10	96	9.6	0	26	

### CAREER KICKOFF RETURN STATISTICS

Year	No.	Yds	Avg.	TDs	Long	
2010	21	587	28.0	2	99	
Totals:	21	587	28.0	2	99	

# 2 DEMPS



Running Back 5-8 • 188 Senior, 3L Winter Garden South Lake HS

CAREER: Has seen action in 39 games, with 22 starts in his career as a Gator...Since 1996, has twice as many 60-plus yard career rushes (four) than any other Gator...Has 1,901 yards rushing on 269 carries, a 7.1 average, and 17 touchdowns on the ground...Has 309 yards receiving on 41 receptions (7.5 avg.) and one receiving TD...Is also a member of the UF men's track team and has won six national titles, four as an individual (indoor 60m in 2010 and 2011, outdoor 100m in 2010, outdoor 4x100m in 2010) and two with the team (indoor in 2010 and 2011).

HONORS: 2008 SEC All-Freshman selection...A CollegeFootballNews.com

All-Freshman Honorable Mention...A 2009 nominee for the Doak Walker Award, who was also named a third-team All-SEC selection by Phil Steele...Nominee for the 2010 Allstate AFCA Good Works Team.

2010: One of only nine players in the country in 2010 with a rush of over 70 yards and a kick return of over 50 yards...Led the team with 551 rushing yards on a team-best 92 carries (team-high 50.1 yards per game)... Had a team-high 927 all-purpose yards, while catching a running back-high 18 receptions for 116 yards (6.4 average)... Returned eight kickoff s for 260 yards for a 32.5-yard average, with a long of 54 yards against USF, including three kick returns of over 40 yards...Named SEC Special Teams Player of the Week for his performance against USF...Overall, appeared in 11 games with five starts (Miami University, Tennessee, Kentucky, Alabama, Penn State)...Suffered a sprained left foot against Tennessee and was limited the remainder of the season, missing the LSU and Vanderbilt games...Ran three times for 20 yards and caught two passes for five yards in the 2011 Outback Bowl victory over Penn State...Saw action in the final four regular-season games after not playing in the road victory against Vanderbilt...Carried nine times for 44 yards on the road at FSU...Carried twice for -1 yard vs. South Carolina, while recording no stats vs. Appalachian State...Ran for 38 vards and a touchdown on nine carries in the win over Georgia, while also catching two passes for 43 yards, including a team-high 40-yard pass...Snapped his streak of 33-straight games played to start his career by missing the LSU game, but ran for 36 yards on five carries the following week vs. Mississippi State...Ran for a team-high 47 yards on 11 carries in a start against Alabama ...Ran for 57 yards on eight carries and caught three passes for two yards in the victory vs. Kentucky, while returning two kickoffs for 39 yards...Ran for a team-high 73 yards on a career-high 26 attempts in the win at Tennessee, the most by a Gator running back since Ciatrick Fason vs. Kentucky in 2004...Also led the team with 177 all-purpose yards, including two kick returns for 70 yards (35.0 average, longest of 43)...Also caught three passes for 34 yards... Ran for a career-high 139 yards on 11 carries, and finished with a career-high 255 allpurpose yards in the win over USF...His 62-yard touchdown run made him the first player in the nation in 2010 to have two rushes on the season of more than 60 yards...

The 139 yards were the most by a Florida running back since Chris Rainey ran for 142 vs. The Citadel in 2008...Ran back a careerhigh 95 yards on a career-high tying two kickoff returns, including a career-best 54-yard kickoff return...Graded out as a Champion vs. USF and was named co-offensive player of the game...Finished with a team-high 98 yards on eight carries against Miami University, including a career-long 72-yard touchdown run...Also matched his career high with four receptions (for four yards) and reeled off a 34-yard kickoff return. 2009: A 2009 SEC Fall Academic Honor Roll selection for his work in the classroom during his sophomore season...Played in all 14 games for the Gators, including 12

career high with four receptions (for four yards) and reeled off a 34-yard kickoff return. 2009: A 2009 SEC Fall Academic Honor Roll selection for his work in the classroom during his sophomore season...Played in all 14 games for the Gators, including 12 starts...Accumulated 745 yards rushing on 99 carries (7.5 avg.) and scored seven touchdowns...Had eight receptions for 52 yards (6.5 avg.)...Ranked fifth in the nation with 7.5 yards per carry avg. and finished second on the Gator squad, first among running backs, in 2009 with 745rushing yards and seven touchdowns...Carried three times for seven yards before suffering an injury in the 2010 Allstate Sugar Bowl and had one carry for nine yards in the 2009 SEC Championship Game against Alabama...Additionally returned two kickoffs for 55 yards, his first of the season, against the Crimson Tide... Recorded his first 100-yard rushing performance of the season against FSU, running seven times for a total of 106 yards on the ground, including a career-tying 62-yard advance in the second half...Led the Florida running back corps against FIU, tallying 46 yards on nine carries, including a three-yard touchdown scamper - his seventh of the season...Led the UF rushing attack against Vanderbilt with seven carries for 57 yards on the ground and one touchdown, a 25-vard run to the house... Tallied five carries for 31 yards in Florida's victory over Georgia in Jacksonville...Had five carries for 13 yards and a five-yard reception in UF's road victory over Mississippi State...Scored his fifth rushing touchdown of the season on a 10-yard carry to the end zone to tie the Homecoming game with Arkansas at 20-all with seven minutes to go in the fourth quarter - carried nine times for 54 yards and the one TD versus the Razorbacks...Additionally moved past the 1,000-yard rushing mark for his career in the win against the Razorbacks... Carried a career-high 16 times for 86 yards in Florida's win over LSU on the road... Came up just shy of the century mark at Kentucky with a then season-high 97 yards on 12 carries...Had four rushes for 31 yards and a TD against Tennessee in the SEC opener and also rallied for two catches and 15 yards in the air...Scored his third rushing touchdown of the season on a 24-yard scurry in the second quarter in the 56-6 win over Troy and also led the Gators in rushing against the Trojans with 87 yards on the ground...Scored two rushing touchdowns against Charleston Southern in the first half alone, one an eight yarder and the other a 23-yard scamper...Demps' eight-yard run was the first touchdown of the 2009 season for the Gators and his two scores tied a career-high for touchdowns in one game.

2008: Saw action in all 14 games as a freshman, starting in five against Kentucky, Vanderbilt, South Carolina, Alabama and Oklahoma...Started at running back in the 2009 FedEx BCS National Championship Game, where he rushed nine times for 23 yards...Also played an intricate role in UF's win over Alabama in the SEC Championship Game, rushing for 53 yards and catching one touchdown pass...Set a career high with 14 rushing attempts in the SEC Championship Game...Average touchdown run in 2008 was 32.7 yards...Five of his seven rushing touchdowns were 36 or more yards and three of the seven were 40 yards or more...Ranked fourth on the team in rushing (605 yards on 78 carries) and sixth in receiving (141 yards, 15 receptions)...Rushed for 100 or more yards in two of UF's games, racking up 103 yards against Arkansas and a career-high 129 yards against LSU...Named the SEC Freshman of the Week for his work against Arkansas...Additionally played a key role on special teams, blocking two punts, one in the win over Miami and another against Kentucky on Homecoming...Named the SEC Special Teams' Player of the Week after his punt block against Kentucky... Unleashed a 62-yard run against Hawaii in the season-opener, the longest run by UF freshman since 1987.

PRIOR TO FLORIDA: Considered one of the nation's fastest recruits...Second-team Class 4A all-state selection at running back as a senior...Gained 1,401 yards on the ground, along with 16 touchdowns on 157 carries during his senior year...Rushed for 21 scores and 1,761 yards on 170 touches in junior campaign...Second-team all-state Class 3A selection...Ran the 100-meter dash at the Florida state final, the fastest time recorded at that event at 10.37 seconds... Clocked a 10.25 at the AAU Junior

Olympics, the second-fastest time ever in the state and the fastest clocking recorded by a high school senior that year...Finished 13th nationally with a 21.04 time in the 200-meter dash...No. 4 athlete and ranked 53rd in the ESPN 150...Earned four-star billing by Rivals.com and was part of the Rivals.com250...Listed as the sixth-best all-purpose back by Rivals.com...Coached by Walter Banks.

MAJOR: Social and Behavioral Sciences.

#### **DEMPS' CAREER HIGHS**

Rushing Attempts: 26 (at Tennessee, 2010) Rushing Yards: 139 (vs. USF, 2010) Rushing TDs: 2 (2x, last vs. Charleston Southern, 2009)

**Longest Rush:** 72 (vs. Miami University, 2010)

**Receptions:** 4 (2x, last vs. Miami University, 2010)

Receiving Yards: 67 (vs. Kentucky, 2008) Longest Reception: 61 (vs. Kentucky, 2008)

Receiving TDs: 1 (vs. Kentucky, 2008) Longest Reception: 61 (vs. Kentucky, 2008)

Punt Blocks: 1 (2x, last vs. Kentucky, 2008) Punt Returns: 1 (2x, last vs. Kentucky, 2008)

**Punt Return Yards:** 27 (vs. Kentucky, 2008)

**Longest Punt Return:** 27 (vs. Kentucky, 2008)

**Kickoff Returns:** 2 (4x, last vs. Kentucky, 2010)

Kickoff Return Yards: 95 (vs. USF, 2010) Longest Kickoff Return: 54 (vs. USF, 2010)

#### CAREER RUSHING STATISTICS

Year	No.	Yds	Avg.	TDs	Long
2008	78	605	7.8	7	62
2009	99	745	7.5	7	62
2010	92	551	6.0	3	72
Totals:	269	1,901	7.1	17	72

#### CAREER RECEIVING STATISTICS


Year	No.	Yds	Avg.	TDs	Long
2008	15	141	9.4	1	61
2009	8	52	6.5	0	11
2010	18	116	6.4	9	40
Totals:	41	309	7.5	1	61

#### CAREER PUNT RETURN STATS

Year	No.	Yds	Avg.	TDs	Long	
2008	2	37	18.5	0	0	
Totals:	2	37	18.5	0	0	

#### CAREER KICKOFF RETURN STATS

Year	No.	Yds	Avg.	TDs	Long	
2008	1	39	39.0	0	39	
2009	2	55	27.5	0	28	
2010	8	260	32.5	0	54	
Totals:	11	354	32.2	0	54	



CAREER: Sophomore wide receiver who saw action in two contests (Miami and LSU) in 2010.

**2010:** Made collegiate debut against Miami University and also saw action on special teams against LSU.

PRIOR TO FLORIDA: Rated a four-star prospect and the No. 24 wide receiver in the country by Rivals.com...Had over 500 yards receiving as a senior...Caught 39 passes for 703 yards and seven touchdowns during his junior season...Named All-Dade First Team wide receiver in 2008...Received FSWA 4A All-State Honorable Mention in 2008 ...Chose Florida over Miami, Michigan, Tennessee, Purdue, Rutgers and UCF... Coached by Earl Tillman.

MAJOR: Social and Behavioral Sciences.

# 2 DOMINIQUE EASLEY



Defensive Tackle 6-1 • 285 Sophomore, 1L Staten Island, N.Y. Curtis HS

2010: Teamed up for a tackle versus Appalachian State...Had one tackle in Florida's victory over Georgia...Recorded one tackle in his first game as a Gator on opening day and teamed up for a tackle in Florida's game versus Alabama...Also dressed versus USF, Tennessee, LSU and Penn State...Did not see action in Florida's games versus LSU, Mississippi State, or Vanderbilt.

PRIOR TO FLORIDA: Ranked a five-star prospect and No. 2 defensive tackle in the country by both Scout.com and Rivals.com.

MAJOR: Social and Behavioral Sciences.

#### EASLEY'S CAREER HIGHS

**Tackles:** 1 (4x, last vs. Appalachian State, 2010)

QB Sacks: None Forced Fumbles: None Interceptions: None

#### CAREER DEFENSIVE STATISTICS

Year	UT-AT	TT	TBL	QBS	FF	FR	PD	INT
2010	1-3	4	0.0	0.0	0	0	0	0
Totals:	1-3	4	0.0	0.0	0	0	0	0

## 22 ELAM



Safety 5-10 • 205 Sophomore, 1L West Palm Beach Dwyer HS

CAREER: Appeared in all 13 games as a true freshman after enrolling at UF in January of 2010, totaling 22 tackles playing special teams and backing up at safety.

2010: One of six true freshmen to play in all 12 regular season games and one bowl game...A starter on kickoff coverage and kickoff returns all season...Recorded 22 tackles on the season, 16 of which were solo, and two tackles for loss...One of the first defensive backs off the bench all season, playing primarily in the nickelback spot...Saw playing time in the 2011 Outback Bowl victory over Penn State...Made one tackle on the road at FSU...Registered three tackles in the home victory over Appalachian State... Tallied three tackles and a pass breakup in the win at Vanderbilt...Registered a quarterback hurry vs. LSU, which led to an interception by teammate Jelani Jenkins...Recorded his first-career sack, along with a career-high five tackles, on the road at Alabama...Registered four tackles in the victory vs. Kentucky... Recorded the team's only fumble recovery in the win against Tennessee...Tied for the freshman team lead in tackles with two in the win over USF...Collected a freshman-high four tackles, while starting on the punt return squad, kick return squad, kickoff coverage team and field goal coverage team in the season opener against Miami University... Graded as a special mention Champion vs. Miami University.

PRIOR TO FLORIDA: A five-star prospect rated the No. 1 safety and the No. 10 overall prospect in the nation according to Scout. com...Played in the 2010 U.S. Army All-American Bowl...Selected the Gatorade Player of the Year and named Mr. Football for the state of Florida in 2009...Selected to the 2009 EA Sports All-America first team as an all-purpose player...Named a 2010 Parade High School All-American and No. 12 on the Top 150 Dream Team by

PrepStar Magazine...Rushed for 1,883 yards and 27 touchdowns as a senior, including 918 yards and 13 touchdowns as he led Dwyer to a 14-1 record and the 4A State Title...Rushed for 187 yards and four touchdowns in the 2009 state title game against Niceville...Selected the Palm Beach County Player of the Year in 2008 and was an FSWA first-team all-state selection...Racked up over 200 tackles, including 38 tackles-forloss and 15 sacks in his final two years at Dwyer...Also rushed for 435 yards with four touchdowns and had 758 receiving yards with nine touchdowns as a junior...Chose Florida over Florida State, Georgia, Miami, Tennessee and West Virginia...Coached by Jack Daniels, a UF alum.

MAJOR: Social and Behavioral Sciences.

#### **ELAM'S CAREER HIGHS**

Tackles: 5 (at Alabama, 2010) QB Sacks: 1 (at Alabama, 2010)

Forced Fumbles: None

Fumble Recovery: 1 (at Tennessee, 2010)

**Interceptions:** None

#### CAREER DEFENSIVE STATISTICS

Year	UT-AT	TT	TBL	QBS	FF	FR	PD	INT
2010	16-6	22	2.0	1.0	0	1	1	0
Totals:	16-6	22	2.0	1.0	0	1	1	0

# 24 EVANS



Safety
6-1 • 202
Junior, 2L
Irvington, N.J.
Irvington HS

CAREER: True junior safety has appeared in 21 games (three starts) and recorded 20 tackles...Also competed with the UF track team during the spring indoor season in 2010.

2010: Appeared in all 13 games, starting the first three games of his career...Ten of his 14 tackles this season were solo...Started on the kickoff return unit all season...Started the first two games vs. Miami University and USF and the 2011 Outback Bowl vs. Penn State...Started the third game of his career and season in the 2011 Outback Bowl triumph against Penn State, collecting a

career-high four tackles...Made one tackle on the road at FSU...Notched his first-career interception in the road win at Vanderbilt, returning it 36 yards...Recorded a tackle in the win over Georgia...Registered two tackles against Alabama...Saw time on defense and special teams in the triumph vs. Kentucky, tallying a career-high three tackles...Made his second-career start in the win over USF, tallying one tackle...Made his first career start and collected two tackles against Miami University...Graded as a Champion vs. Miami University.

**2009:** Totaled six tackles, including four solo, as a true freshman playing special teams and backing up at safety...Recorded one tackle in the Sugar Bowl win over Cincinnati ...Had a career-high two tackles in the regular -season finale versus FSU...Collected his first career tackle against Troy.

PRIOR TO FLORIDA: Rushed for 1,403 yards and 14 touchdowns and completed 123 of 190 pass attempts for 1,856 yards and 18 touchdowns in his career at Irvington... Also recorded 78 tackles and seven interceptions on defense during his senior year... Named the Star-Ledger Essex County Player of the Year and a was a first-team all-state selection as a senior...Led his high school track team to the Group 3 Track co-state championship title competing in hurdles, relay and high jump...Chose Florida over Oklahoma, Pittsburgh and Purdue... Coached by Darnell Grant.

#### **EVANS' CAREER HIGHS**

Tackles: 4 (vs. Penn State, 2010)

QB Sacks: None Forced Fumbles: None Fumble Recovery: None

Interceptions: 1 (at Vanderbilt, 2010)

#### CAREER DEFENSIVE STATISTICS

Year	UT-AT	TT	TBL	QBS	FF	FR	PD	INT
2009	4-2	6	0.0	0.0	0	0	0	0
2010	10-4	14	0.0	0.0	0	0	0	1
Totals:	14-6	20	0	0	0	0	0	1

## 46 FERRIS



Long Snapper 6-0 • 215 RS-Freshman, SQ Carlsbad, Calif. San Diego Jewish Academy

CAREER: Enrolled at UF in the summer of 2010...Has yet to see game action for the Gators.

2010: Did not see action in the 2010 season but dressed for Miami University, USF, Kentucky, LSU, Mississippi State, South Carolina, Appalachian State and Florida State.

PRIOR TO FLORIDA: Played defensive end, offensive tackle and middle line-backer... Was a 5-star rated long snapper and ranked 14th in the nation by Chris Rubio Long Snapping... Won Coaches Award for hardest worker in Fall 2008 and named to second-team All-Conference on offense and defense in the fall of 2009... Member of the varsity basketball team his junior and senior years and a member of the varsity baseball team his senior year... Named to San Diego Union Tribune All-Academic Team four times in high school.

MAJOR: Social and Behavioral Sciences.

## 13 FINLEY



Linebacker
6-2 • 220
RS-Sophomore,
1L
Auburn, Ala.
Auburn HS
Milford Academy

CAREER: Has appeared in 14 games and recorded eight tackles playing special teams and backing up at linebacker.

2010: Member of the starting kickoff and kickoff return units but missed the final seven games of the season after fracturing his collarbone in the LSU game...Played on the kickoff team vs. Tennessee, Kentucky, Alabama and LSU...Collected only tackle of the season at Alabama...Saw first action of the season on opening kickoff at Tennessee... Wore jersey #18 against Tennessee since both he and Trey Burton (#13) appeared on kickoff coverage together (the following game, Burton switched permanently to #8).

**2009:** Appeared in 10 games and collected seven tackles, including five solo...Had two solo tackles versus FSU...Made his collegiate debut in the win over Charleston Southern, tallying two solo tackles.

PRIOR TO FLORIDA: Attended Prep School at the Milford Academy for a year in 2008...Coached by Bill Chaplick at Milford...Participant in the Under Armour High School All-American Game in 2008... USA Today second-team All-American... Class 6A all-state selection in Alabama... Amassed 70 tackles and seven interceptions as a senior for Auburn...Registered 50 tackles, picked off eight passes and returned three back for touchdowns as junior...Credited with seven pass breakups in his junior season...Also brought back a punt return for a score...Reeled in nine passes for 98 yards and touchdown as a receiver...Hauled in three touchdowns as sophomore on just seven receptions for 70 yards...Racked up 50 tackles and interception as a sophomore...Four-star recruit by Rivals.com and rated as the fifth-best safety prospect. No. 10 in the ESPN 150 and the top safety prospect ... Coached in high school by Tim Carter.

MAJOR: Sociology.


#### CAREER DEFENSIVE STATISTICS

Year	UT-AT	TT	TBL	QBS	FF	FR	PD	INT	
2009	5-2	7	0	0	0	0	0	0	
2010	0-1	1	0	0	0	0	0	0	
Totals:	5-3	8	0	0	0	0	0	0	

#### FINLEY'S CAREER HIGHS

Tackles: 2 (2x-last vs. Florida State, 2009)

QB Sacks: None Forced Fumbles: None Interceptions: None



CAREER: Played in all 13 of Florida's games as a true freshman and earned two starts vs. Kentucky and Penn State.

2010: Named to the 2010 Coaches' Freshman All-SEC Team...Had 23 tackles, 13 assisted and 10 solo, with 6.5 for loss... Was one of seven true freshmen to make a start in 2010...Earned a starting spot and contributed two tackles, including one for loss, in the Gators' win over Penn State in the Outback Bowl...Was named Player of the Game in Florida's win over Vanderbilt... Had a career game against Vanderbilt with seven tackles, three tackles for a loss of 10 yards and one quarterback hurry...Recorded three tackles and one for loss versus Appalachian State...Had two tackles in UF's win over Georgia... Teamed up for a tackle in Florida's game versus LSU...Recorded two tackles in the Gators' game versus Alabama... Recorded his first-career start in Florida's win over Kentucky. Had two tackles and teamed up for a tackle for a loss of one yard...Tallied one tackle for a loss of one yard versus USF... In his first game as a Gator in the season opener, he recorded three tackles and received a special mention from his coaches.

PRIOR TO FLORIDA: Ranked a five-star prospect and No. 1 defensive tackle in the country by Scout.com.

MAJOR: Social and Behavioral Sciences.

#### FLOYD'S CAREER HIGHS

Tackles: 7 (Vanderbilt, 2010)

QB Sacks: None Forced Fumbles: None Interceptions: None

#### CAREER DEFENSIVE STATISTICS

Year	UT-AT	TT	TBL	QBS	FF	FR	PD	INT
2010	10-13	23	6.5	0.0	0	0	0	0
Totals:	10-13	23	6.5	0.0	0	0	0	0



CAREER: Has dressed for nine games during his tenure as a Gator, but has yet to make his collegiate debut for the Gators.

**2010:** Dressed in Florida's games versus Miami University, USF, Appalachian State and Penn State, but did not see action for the Gators in his second season.

2009: Suited up for five games his freshman campaign, including the first two games of the season against Charleston Southern and Troy...Also dressed for FIU and FSU on Senior Day, as well as the 2010 Allstate Sugar Bowl versus Cincinnati...Did not play in game action his first season on campus.

PRIOR TO FLORIDA: Three-year football starter at Durant H.S. under coach Mike Gottman and played offensive tackle...Was a captain for two years...Had shoulder surgery following his senior season in high school...First Team All-Conference and First Team All-County junior and senior years...Second-Team All-State his junior year.

MAJOR: Criminology.





Running Back 5-11 • 205 Junior, 2L DeLand DeLand HS

CAREER: Junior running back who has appeared in 25 games as a freshman and sophomore, recording eight rushing touchdowns...Led the Gator running backs with seven rushing touchdowns in 2010... Totaled 267 yards rushing on 31 carries in 2010, including a career-long 52-yard rush in the 2010 Allstate Sugar Bowl versus Cincinnati...Also has one six-yard receiving touchdown.

2010: Appeared in 12 games as a sophomore, only missing the game vs. Georgia in Jacksonville...Along with freshman teammate Trey Burton, scored on 16 of 43 (37.2) percent) carries inside the red zone, the best duo percentage in the SEC (min. 40 carries)...Was a gunner on punt and kickoff coverage and also second on the depth chart returning kickoffs...Ranked second on Florida with seven rushing touchdowns and fifth with 325 yards rushing (5.8 avg.)... Recorded five receptions his last seven games after having two in his first 18 career games... Rushed four times for 10 yards, including a one-vard touchdown run, in the 2011 Outback Bowl victory vs. Penn State...Made a tackle on special teams on the road at FSU...Ran for 56 yards on eight carries in the home win over Appalachian State, grading out a Champion...Took back a kick return for 14 yards vs. South Carolina...Tied a career high with two touchdowns in the win at Vanderbilt, rushing for 57 yards on a career-high nine carries...Scored touchdowns of three yards and a career-high score of 43 yards against the Commodores... Graded out a Champion for his efforts... Missed only his second career game vs. Georgia...Ran for 33 yards on six carries at home against Mississippi State...Finished with 20 yards on six carries vs. LSU, including a five-yard touchdown run with 4:34 remaining in the fourth quarter that moved the Gators in front...Set career highs in receptions (3), receiving yards (17), and longest reception (13) against LSU...Carried one time for six yards against Alabama...Ran for 32 yards on six carries in the win over Kentucky, while tying a career high with one reception...Scored a career-high two touchdowns and finished with 27 yards on a career-high eight carries in the road victory against Tennessee...Totaled 29 yards on four carries, including his first touchdown of the season, in the win vs. USF...Ran for 55 yards on six carries against Miami University in the season opener, including a 41-yard run... Also had a career-best and team-high 50-yard kickoff return.

2009: Played in 13 games for the Gators his freshman campaign, only missing the matchup versus Vanderbilt...Rushed 31 times for 267 yards (8.6 avg), one touchdown, and had a career-long 52-yard gain against Cincinnati in the Allstate Sugar Bowl victory...Led all UF rushers in the Sugar Bowl against the Bearcats, with five carries for a season and career-best 78 yards (15.6 avg.), including the career-long 52-yard advance...Collected a tackle as a member of UF's special teams unit against Alabama in the 2009 SEC Championship Game...Had his second-best outing of the season against FSU in The Swamp, rushing six times for 44 yards to help UF to a 37-10 victory... Notched a tackle on special teams in UF's 24-14 win over South Carolina in Columbia ...Had a career night against Georgia in Jacksonville as UF's second-leading rusher with three carries for 57 yards, including a then career-long 49-yard rush...Gained 39 yards on six carries in the win at Kentucky and set a then career-long rush of 20 yards... Scored the first receiving touchdown of his career as a Gator with a six-yard reception from John Brantley in the fourth quarter of UF's 56-6 win over Troy...Was Florida's fourth-leading rusher in the season-opener versus Charleston Southern, where he had six attempts for 41 yards and became the first freshman to score in 2009 with a seven-yard run in the fourth quarter.

PRIOR TO FLORIDA: Rushed for 1,149 yards on 227 carries for a 5.1-yard average... Ran for over 900 yards as a sophomore and over 1,200 yards as a junior...Carried 28 times for 200 yards (7.1 average) and scored the game-winning two-point conversion in DeLand's 29-28 win over Mandarin... Considered South Carolina, Auburn, Ole Miss, and Mississippi State, among others... Also played slot receiver at DeLand for head

coach Kevin Pettis...Ranked the No. 7 running back by Rivals.com and was tabbed the No. 8 all-purpose back by the organization.

#### GILLISLEE'S CAREER HIGHS

Rushing Attempts: 9 (at Vanderbilt, 2010) Rushing Yards: 78 (vs. Cincinnati, 2009) Rushing TDs: 2 (2x, last at Vanderbilt, 2010)

Longest Rush: 52 (vs. Cincinnati, 2009) Receptions: 3 (vs. LSU, 2010) Receiving Yards: 17 (vs. LSU, 2010) Receiving TDs: 1 (vs. Troy, 2009) Longest Reception: 13 (vs. LSU, 2010) Kickoff Returns: 2 (2x, last at Alabama, 2010)

**Kickoff Return Yards:** 65 (vs. Miami University, 2010)

**Longest Kickoff Return:** 50 (vs. Miami University, 2010)

#### CAREER RUSHING STATISTICS

Year	No.	Yds	Avg.	TDs	Long
2009	31	267	8.6	1	52
2010	58	328	5.6	7	43
Totals:	89	592	6.7	7	52

#### CAREER RECEIVING STATISTICS

Year	No.	Yds	Avg.	TDs	Long	
2009	1	6	6.0	1	6	
2010	6	17	2.8	0	13	
Totals:	7	23	3.3	1	13	

#### CAREER KICKOFF RETURN STATS

Year	No.	Yds	Avg.	TDs	Long	
2010	6	148	24.7	0	50	
Totals:	6	148	24.7	0	50	





Offensive Tackle
6-5 • 305
RS-Freshman, SQ
Tampa
Tampa Catholic
HS

2010: Dressed for Florida's games versus USF, Tennessee, Kentucky, Alabama, LSU, Mississippi State, Georgia, Vanderbilt, South Carolina, Appalachian State, Florida State and Penn State, but has yet to see action for the Gators.

PRIOR TO FLORIDA: A four-star prospect who was rated the No. 6 offensive lineman in the nation, according to Rivals.com. MAJOR: Social and Behavioral Sciences.

# 96 WILLIAM GREEN



Defensive End 6-3 • 255 Senior, 3L Hoover, AL Spain Park HS

CAREER: True senior defensive lineman who saw action in 39 games, including one start during his career at Florida...Has collected 32 tackles (21 solo, 11 assisted), 9.0 tackles for loss, two quarterback sacks and one punt block donning the Orange and Blue.

2010: Played in all 13 of Florida's games... Recorded 13 tackles, 11 solo, and had four tackles for a loss of 15 yards...Contributed a tackle in Florida's win over Penn State in the Outback Bowl...Recorded two solo tackles and one for loss versus Florida State...Had three tackles and his first sack of the season versus Appalachian State...Contributed a solo tackle in Florida's defeat of Vanderbilt and returned a kickoff a career-high 11 yards ...Recorded a tackle for a loss of five yards in UF's win over Georgia...Had a tackle in the Gators' game versus LSU and saw time on special teams on the punt, punt block and kickoff return units...Recorded two tackles in Florida's game versus Alabama...Recorded two unassisted tackles, including one for a loss of eight yards on UF's one-yard line... Played in the season opener and fielded a kickoff return for eight yards.

2009: Saw action in all 14 of UF's games his sophomore season in 2009, securing a start at defensive end the first game of the season versus Charleston Southern...Had 12 total tackles, including six solo, six assisted and three tackles for loss...Notched two tackles, including 1.0 for a loss of five yards as the Gators topped Cincinnati, 51-24, in the 2010 Allstate Sugar Bowl...Grabbed two tackles versus Alabama in the 2009 SEC Championship Game...Came up with two tackles, including one for a loss of three yards

as the Gators rolled on to 11-0 with a win over FIU...Collected his sixth tackle of the season in the 41-17 win over Georgia in Jacksonville...Had a stellar day on special teams against Mississippi State, recovering running back Chris Rainey's blocked punt against the Bulldogs...Saw action on special teams in Florida's victories over LSU and Arkansas...Played in UF's SEC wins over Tennessee and Kentucky, but did not record any tackles...Saw significant time in the 56-6 win over Troy, grabbing a career-tying three tackles and one tackle for a loss of three yards...Made his first career start at defensive end for the Gators in the first game of the season against Charleston Southern, tallying two tackles in the 62-3 victory.

2008: Played in 13 games for Florida during his freshman campaign, including the 2008 SEC Championship Game and the 2009 FedEx BCS National Championship Game ...Recorded seven tackles, including four solo and three assisted...Owns 2.0 tackles for loss, one sack and one punt block...A back-up at defensive end who recorded one of the two punt blocks against the Kentucky Wildcats on Homecoming which led to a UF score...Recorded his first career tackles as a Gator in the win at Vanderbilt...Tallied the first sack of his career for a loss of three yards against The Citadel.

PRIOR TO FLORIDA: Parade All-American...EA Sports All-American...One of 12 members on the Alabama Sports Writers' Association Super 12 football team as a senior...First team all-state selection in his final prep season...Competed in the U.S. Army All-American Bowl as the only player from Alabama...Also participated in the Alabama-Mississippi All-Star Classic in Mobile, Ala., where he recorded six tackles...Senior awards included ASWA Super 12 Defensive Lineman, Super All-Metro Birmingham News, Alabama Class 6A nominee for Lineman of the Year, ASWA 6A All-State First Team, Orlando 2007 All-Southern Football Team (Alabama) Linebacker...Had 114 tackles, four sacks and one fumble recovery as a senior during Spain Park's 6A Championship runner-up season, the school's deepest playoff run in history... Led a defense that allowed only 12.9 points per game...Tallied 54 tackles, 18 tackles-forloss and eight sacks as a junior...Four-star athlete on Rivals.com...Rated as the seventhbest outside linebacker nationally by Rivals. com...ESPN 150 member...Numberfour prospect in the Alabama top 30 of 2008...Rivals 100 member...Coached by John Grass.

MAJOR: Social and Behavioral Sciences.

#### GREEN'S CAREER HIGHS

**Tackles:** 3 (3x, last vs. Appalachian State, 2010)

**QB Sacks:** 1 (2x, last vs. Appalachian State, 2010)

Forced Fumbles: None

**Interceptions:** None

**Punt Blocks:** 1 (Kentucky, 2008) **Kick Returns:** 1 (3x, last vs. Vanderbilt, 2010)

**Kick Return Yardage:** 11 (Vanderbilt, 2010)

**Longest Kick Return:** 11 (Vanderbilt, 2010)

#### CAREER DEFENSIVE STATISTICS

Year	UT-AT	TT	TBL	QBS	FF	FR	PD	INT
2008	4-3	7	2.0	1.0	0	0	0	0
2009	6-6	12	3.0	0.0	0	0	0	0
2010	11-2	13	4.0	1.0	0	0	0	0
Totals:	21-11	32	9.0	2.0	0	0	0	0





CAREER: A redshirt sophomore long snapper who enrolled at Florida in June of 2009 and walked on in August of 2009.

**2010:** Appeared in all 13 games for the Gators as the long snapper on the punt unit...Picked up first career tackle at Tennessee...Made collegiate debut in the victory over the Miami RedHawks.

**2009:** Dressed for all 14 of Florida's games his freshman season on campus as the back-up long snapper...Did not make his collegiate debut his first season as a Gator.

PRIOR TO FLORIDA: Three-year football starter at Lake Brantley under coach George Clayton...Team captain for one year...Team played in the 2006 6A State Championship game and had an 11-2 record...Won the

District and Conference championships in 2007 and 2008...Played for the East Team in the Central Florida All-Star Game.

MAJOR: Health Science.





Guard
6-3 • 315
RS-Sophomore,
1L
St. Petersburg
St. Petersburg
Catholic HS

**CAREER:** Has played in 15 games during his career as a Gator and earned seven starts.

**HONORS:** Named to the 2010 Sporting News All-Freshman Team.

2010: Played in 12 games for the Gators, starting at right guard in seven games (Miami University, USF, LSU, Vanderbilt, South Carolina, Florida State and Penn State)... Was sidelined for the Mississippi State game with a finger injury...Saw time in UF's wins over Georgia and Vanderbilt...Had his fifthcareer start versus South Carolina...Started at right guard in the Gators' game versus LSU and Vanderbilt for his third and fourth starts in 2010...Saw time in Florida's game versus Alabama on the offensive line and on the field-goal unit...Graded out a Champion in Florida's games versus Kentucky and Georgia...Saw time in Florida's win over Tennessee...Made his first-career start in the season opener at right guard and started in UF's victory over USF.

2009: Played in three games his freshman season for the Gators, including Charleston Southern, Troy and in the SEC match-up with Kentucky in Lexington...Played the entire last series versus the Wildcats on the road as UF topped UK, 41-7...Was one of nine true freshmen to see their first game action in the victory over CSU in the season opener...Also dressed for the 2009 SEC Championship and the 2010 Allstate Sugar Bowl victory over Cincinnati...Suited up for six other SEC games in 2009, including Tennessee, Arkansas, Mississippi State, Georgia, Vanderbilt and South Carolina... Received a medical redshirt.

PRIOR TO FLORIDA: Played all five

positions on the offensive line...Named First-Team All-Pinellas County as a senior as was referred to "an immovable object on the line" by the St. Petersburg Times...Also played on defensive line for St. Petersburg Catholic...Played in the Pinellas County All-Star Game...Aims to lower his 40-yard dash time from 5.1 to 4.9 before he arrives in Gainesville...Has a vertical jump of 26-1/2 inches...Bench presses 340 pounds and squats 515 pounds...Was named the Offensive Lineman Most Valuable Player at the Gainesville NIKE Camp...Has a 3.0 GPA... Chose to play for the Gators over Colorado and Notre Dame...Coached by Tod Creneti. MAJOR: Social and Behavioral Sciences.

FRANKIE
HAMMOND, JR

Wide Receiver
5-11 • 188
RS-Junior, 2L
Hollywood
Hallandale HS

CAREER: Redshirt junior wide receiver who appeared in 11 games in 2010, after seeing action in 11 games in 2009 and dressing but not seeing game action in any as a freshman in 2008...Also competed with the UF track team during the spring indoor season in 2010.

2010: Appeared in 11 games (all but Miami University and USF)... Named to the 2010 Fall SEC Academic Honor Roll...Fifth on the team with 22 catches for 276 yards (12.5 avg.) this season and has scored twice...Had 16 catches over the past six games for 241 yards...Had two receptions for six yards against Penn State in the Outback Bowl... Had one reception for nine yards against Florida State...Had two receptions for 25 yards against Appalachian State, both for a first down...Recorded three receptions for 37 yards against South Carolina, two of which were for first downs...Had three receptions for 49 vards and a career-long 39-yard reception for a touchdown against Vanderbilt, putting the Gators ahead of the Commodores, 34-0...Recorded three receptions for 46 yards against Georgia, including a 12-yard catch on 3rd-and-five to continue

a drive that ended with a Chris Rainey 20-yard rushing touchdown to put the Gators on the scoreboard...Led the Gators in receiving yards against Mississippi State with five catches for 69 yards, both career highs...Had catches more against Mississippi State (five) than he did in the entire 2009 season (four)...Caught the 2-point conversion to give Florida a 29-26 lead against LSU...Also saw action in loss against LSU, appearing on special teams for the punt unit...Had two receptions for 28 vards at Alabama, both in the second half... Made first career start against Kentucky and recorded two solo tackles on special teams... Caught a seven-yard touchdown pass in his first action of the 2010 season against Tennessee, that snapped a 10-10 tie late in the third quarter.

2009: Finished his redshirt freshman campaign with four catches for 57 yards (14.2 avg.) and one touchdown while also returning three punts for 23 yards and one kickoff for 16 yards...Appeared in 11 games for the Gators...Collected six tackles as a member of the kickoff unit in 2009, including four in the Gators' Sugar Bowl win over Cincinnati...Tallied his first career kick return and carried it 23 vards versus Florida State...Set career marks in receptions (two), receiving yards (38) and longest reception (31) and scored the first TD of his career off a John Brantley pass on fourth and 11 in the final quarter against FIU...Caught his second pass of the season, a six-yard advance, in the 27-3 win over Vanderbilt in Gainesville...Saw action as punt returner in the win over Troy...Made his first appearance for the Gators in the win over Charleston Southern, tallying one reception for 13 yards, while also seeing action on punt return.

**2008:** Dressed in five contests for the Gators (Hawaii, Miami, South Carolina, Alabama and Oklahoma) but did not see any game action.

PRIOR TO FLORIDA: Third-team Class 4A all-state selection as a senior...Ended his senior season with 47 receptions for 898 yards and 10 touchdowns...Averaged almost 20 yards per catch (19.1)...Returned two punts for touchdowns...Hauled in seven catches for 95 yards during his junior year...Also was a long-jumper for the Hallandale track and field team with a personal-best jump of 6-10...Competed at the fifth IAAF World Youth Championships in Ostrava, Czech Republic in July and

entered at the AAU Junior Olympics in Knoxville, Tenn...Jumped 2.08 meters in the high jump to claim top honors at the AAU Junior Olympics...Four-star prospect by Rivals.com...Rated the 26th-best wideout on Rivals.com...Three-star recruit on Scout.com...Coached by Dameon Jones.

#### HAMMOND'S CAREER HIGHS

MAJOR: Social and Behavioral Sciences.

Receptions: 5 (Mississippi State, 2010) Receiving Yards: 49 (Vanderbilt, 2010) Receiving TDs: 1 (3x, last at Vanderbilt, 2010)

Longest Reception: 39 (Vanderbilt, 2010)

Punt Returns: 2 (Troy, 2009)

Punt Return Yardage: 16 (Charleston

Southern, 2009)

**Longest Punt Return:** 16 (Charleston Southern, 2009)

Kick Returns: 1 (FSU, 2009)

Kick Return Yardage: 23 (FSU, 2009) Longest Kick Return: 23 (FSU, 2009)

#### CAREER RECEIVING STATISTICS

Year	No.	Yds	Avg.	TDs	Long	
2009	4	57	14.2	1	31	
2010	22	276	12.5	2	39	
Totals:	26	333	12.8	3	39	

#### CAREER PUNT RETURN STATS

Year	No.	Yds	Avg.	TDs	Long	
2009	3	16	5.3	0	16	
2010	2	0	0.0	0	0	
Totals:	3	16	5.3	Ŋ	16	

#### CAREER KICK RETURN STATS

Year	No.	Yds	Avg.	TDs	Long	
2009	1	23	23.0	0	23	
2010	0	0	0.0	0	0	
Totals:	1	23	23.0	0	23	

# 50 CODY HAMPTON



Long Snapper 5-11 • 215 RS-Senior, SQ St. Petersburg Boca Ciega HS

CAREER: A senior long snapper who enrolled at Florida in June of 2008 and walked on in August of 2009.

**2010:** Named to the 2010 Fall SEC Academic Honor Roll...Did not see action but dressed for the Miami University, USF and Appalachian State games.

**2009:** Did not see game action for the Gators.

PRIOR TO FLORIDA: Four-year letterman and three-year starter who played center, defensive lineman and long snapper ...Helped lead the Pirates to their only two district championships in school history.

MAJOR: Biology.

# 72 JONOTTHAN HARRISON



Center
6-3 • 300
RS-Sophomore,
1L
Groveland
South Lake HS

CAREER: Made his career debut as a Gator versus Miami University in the season opener, played in all 13 games and made his first career start at left guard in the Outback Bowl vs. Penn State.

2010: Played in all 13 of Florida's games... Made his starting debut at left guard against Penn State in the Outback Bowl...Graded out a Champion in Florida's win over Vanderbilt...Was a part of Florida's special teams on the field-goal unit and saw limited action throughout the season at left guard.

2009: A 2009 Fall SEC Academic Honor Roll selection with a 3.0 GPA in Social and Behavioral Sciences...Dressed for nine of UF's 14 games the 2009 season, including Charleston Southern, Troy, Tennessee, Arkansas, Vanderbilt, FIU, FSU, Alabama and Cincinnati for the 2010 All-State Sugar Bowl, but has yet to make his debut as a Gator.

PRIOR TO FLORIDA: Participated in offense/defense All-American Bowl...Chose Florida over USF and UCF...Participated in the Offense-Defense All-American Bowl... High school teammate of current Gator Jeff Demps...Versatile athlete that can play any of the five offensive line positions...Selected as the Offense-Defense All-American Bowl Offensive Lineman of the Year...Selected to the Orlando Sentinel's All-Central Florida First Team...Rated as a Four-Star Offensive Guard Prospect by Rivals.com...Coached by Walter Banks...Selected as the team's MVP and the Offensive Player of the Year.

MAJOR: Psychology.

## 82 MARIUS HINES



Wide Receiver 6-0 • 220 RS-Junior, 2L Corsicana, TX Corsicana HS

CAREER: Started seven contests and appeared in all 13 games for the Gators as a redshirt sophomore after seeing action in all 13 games of his redshirt freshman season and taking a redshirt after his freshman campaign.

2010: Appeared in all 13 games and started seven (USF, Mississippi State, Georgia, Vanderbilt, South Carolina, Appalachian State and Florida State)...Sixth on the team with 20 receptions, good for 281 yards and a 14.1-yard average...Gained 152 yards on the ground on 12 carries for a 12.7-yard average and scored twice...Had at least one reception in every game this season, except LSU, Mississippi State and Florida State... Opened the scoring for the Gators with a 16-yard touchdown on an end-around in the second quarter against Penn State... Recorded two receptions for 27 yards, in the

Outback Bowl including a 21-yard grab that began a Florida scoring drive ending with a Chas Henry field goal in the third quarter... Had one reception for 37 yards against Appalachian State, setting up the Florida offense in the red zone for a Trey Burton for a three-yard touchdown rush, putting the Gators ahead 14-0...Had three receptions for 38 yards, with a long of 22 against South Carolina...Recorded one catch for three yards against Vanderbilt...Tied his career high in receptions (four) against Georgia, and totaled for 50 yards against the Bulldogs...Led the team in rushing for the first time in his career against Mississippi State, with six rushes for 58 yards and a touchdown, including a 31-yard rush in the fourth quarter...Rushing touchdown against Mississippi State was the first rushing touchdown of his career and third career score...Recorded a 10-yard rush in the loss against LSU...Had one rushing attempt, for 19 yards, and one reception for a total of 23 yards in the loss to Alabama...Recorded two catches for 55 yards against Kentucky, including a 42-yard reception thrown by Trey Burton...Recorded two catches for 15 yards against Tennessee and executed a fake punt that yielded 36 yards on a 4th down and 6 in the third quarter...Recorded his first career start against USF and had two catches for six yards...Scored his secondcareer touchdown and Florida's first of the 2010 season against Miami in the season opener on a 10-yard pass from John Brantley. 2009: Finished sixth on the team in receptions (14) and receiving yards (172)...Had one catch for four yards versus Alabama in the SEC Championship Game...Tied his career high with four receptions for 50 yards and scored his first touchdown of his career on a 20-yard pass from John Brantley against FIU...Notched two receptions for 20 yards in the SEC win at South Carolina and made two special teams' tackles...Tied for second among receivers with a career-high four catches for 67 yards, including a personalbest 25-yard reception, in the Gators' win over Troy...Tallied three receptions for 31 yards in his first-career appearance for Florida in the win over Charleston Southern. 2008: Dressed in four contests for the Gators (Hawaii, Miami, Alabama and Oklahoma) but did not see any game action. PRIOR TO FLORIDA: Honorable mention Texas Class 4A all-state selection... Compiled over 1,000 all-purpose yards rush-

ing and receiving as a senior...Registered

824 yards on 38 receptions, averaging over 21 yards per catch, and had 13 touchdowns...Also rushed for 330 yards and six touchdowns...Caught 62 passes for 1,280 yards and 23 touchdowns as a junior... Earned first-team all-state and first-team all-district honors as a junior...Four-star prospect by Rivals.com...Ranked the No. 21 wideout in the country according to Rivals.com...Also played basketball and ran cross-country for Coriscana...Coached by Dave Henigan.

MAJOR: Social & Behavioral Sciences.

#### HINES' CAREER HIGHS

Receptions: 4 (2x, last vs. Georgia, 2010) Receiving Yards: 67 (Troy, 2009) Receiving TDs: 1 (2x, last vs. Miami, 2010) Longest Reception: 42 (Kentucky, 2010) Rushing Attempts: 6 (Mississippi State,

Rushing Yards: 58 (Mississippi State, 2010) Rushing TDs: 1 (2x, last vs. Penn State, 2010)

Longest Rush: 36 (Tennessee, 2010)


2010)

## CAREER RECEIVING STATISTICS

Year	No.	Yds	Avg.	TDs	Long	
2009	14	172	12.3	1	25	
2010	20	281	14.1	1	42	
Totals:	34	453	13.3	2	42	

## CAREER RUSHING STATISTICS

Year	No.	Yds	Avg.	TDs	Long	
2009	0	0	0.0	0	0	
2010	12	152	12.7	2	36	
Totals:	12	152	12.7	2	36	



CAREER: Has played in 31 games as a Gator, including 12 starts... Has collected 66 tackles (43 solo, 23 assisted), 15.5 tackles for loss, 5.5 quarterback sacks and a fumble recovery during his time at UF.

**2010:** Appeared in 11 games, starting eight and missing Georgia and Vanderbilt eith a

right ankle sprain...Started at defensive tackle vs. Miami University, USF, LSU and Penn State...Started at defensive end in Florida's victories over Tennessee and Kentucky, at Alabama and vs. Mississippi State...Wore jersey number 62 at Alabama in tribute to former Gator Lamar Abel, a former walk-on who was part of the 2008 Florida National Championship team. Abel passed away on May 22, 2010...Had 29 tackles on the season with 10.0 tackles for loss...Graded out a Champion and was named Player of the Game versus Miami and Kentucky...Started at defensive tackle and contributed five tackles, all solo, including one for loss in Florida's win over Penn State in the Outback Bowl...Recorded two tackles for a loss of five yards versus Florida State... Teamed up for a tackle versus Appalachian State...Contributed a tackle Appalachian State...Contributed a tackle in Florida's game versus South Carolina... Was sidelined for UF's games versus Georgia and Vanderbilt with a right ankle injury... Contributed three tackles, including a half for a loss versus Mississippi State...Had five tackles, two for a loss of 11 yards and teamed up for a sack in the Gators' game versus LSU...Started and recorded one tackle in Florida's game versus Alabama... Was named the Player of the Game versus Kentucky for his three tackles and one tackle for loss... Recorded his first start of the season, had two sacks for a total loss of 12 yards and graded out a Champion versus Miami University... Was one of three SEC players to record the most (two) sacks in the first week...Only five players in all of college football had more sacks than Howard in the first week.

2009: Saw time in 12 games for the Gators his redshirt sophomore campaign, including four starts versus Charleston Southern, Tennessee, FIU and FSU...Notched 29 tackles, 18 solo, 11 assisted, 3.0 tackles for loss and 1.5 quarterback sacks in 2009... Contributed to UF's defeat over Cincinnati in the 2010 Allstate Sugar Bowl...Led the Florida defense, for the second time in 2009, with a career-high 10 tackles in the 2009 SEC Championship Game versus Alabama ...Started his fourth game of the season, collecting one solo tackle, as the Gators defeated FSU, 37-10...Bested his previous career mark in tackles (7), after leading the Gators in total tackles in the 62-3 win over FIU...Had a then career day on the road against the Gamecocks in South Carolina, rallying for a career-tying three tackles and a career-high sack for a loss of 10 yards in the

win...Collected two tackles in UF's winning efforts over Vanderbilt Nov. 7...Saw game action in UF's 41-17 win over Georgia in Jacksonville after missing the wins over Arkansas and Mississippi State...Came up with a new career-high three tackles at the time, including a half of a tackle for a loss of two vards in UF's win over LSU in Baton Rouge...Secured the starting spot at defensive tackle in Florida's win over Tennessee in the SEC opener, collecting one key tackle for a loss of six yards...Notched one tackle in Florida's winning efforts against Troy... Made the first start of his career as a Gator at defensive tackle in the first game of the season against Charleston.

2008: Played in nine of UF's games during the season...Recorded eight tackles, including six solo and two assisted...Also owns 2.5 tackles for loss, 1.5 quarterback sacks and one fumble recover...Played a role in Florida's 2008 SEC Championship Title, recording two tackles in the 31-20 win over Alabama...Tallied two tackles in four different games in 2008...The first tackle of his career came against South Carolina... Teamed up with classmate Matt Patchan to record his first career quarterback sack against the Gamecocks...Earned his first solo quarterback sack against Florida State and also notched his first fumble recovery against the Seminoles.

**2007**: True freshman who earned a redshirt season and did not see any action.

PRIOR TO FLORIDA: Rated ninth among defensive ends by ESPN.com...Played both defensive end and linebacker in high school ...During his senior year, had 80 sacks, 15 tackles and four fumble recoveries...As a junior, he collected 116 tackles, including 20 for a loss, and totaled 10 sacks...Also played basketball in high school and led Jones to the Class 3A state title...High school football coach was Mike Cullison.

MAJOR: Social and Behavioral Sciences.

### **HOWARD'S CAREER HIGHS**

Tackles: 10 (Alabama, 2009) QB Sacks: 2.0 (Miami, 2010) Forced Fumbles: None Interceptions: None

## CAREER DEFENSIVE STATISTICS

Year	UT-AT	TT	TBL	QBS	FF	FR	PD	INT
2008	6-2	8	2.5	1.5	0	1	0	0
2009	18-11	29	3.0	1.5	0	0	0	0
2010	43-23	66	15.5	5.5	0	1	0	0
Totals:	24-13	37	5.5	3.0	0	1	0	0

# 99 HUNTER



Defensive Tackle 6-0 • 300 RS-Junior, 2L Buford, Ga. Buford HS

CAREER: Has seen action in 29 games during his career as a Gator, starting 17 of those contests...Has collected 40 tackles, including 17 solo and 23 assisted, 4.5 tackles for loss, a pass breakup and a blocked field goal.

HONORS: Named to the 2009 SEC All-Freshman team (DL) by vote of the league's head coaches...Also a 2009 CollegeFootballNews.com Second-Team Freshman All-American.

2010: Appeared in 13 games, starting six (Miami University, Tennessee, Alabama, Georgia, Florida State and Penn State)... Had 23 tackles in 13 games this year...Also contributed to Florida's special teams on the punt coverage and kick return units... Contributed two tackles including one for loss, in Florida's win over Penn State in the Outback Bowl...Recorded four tackles, including one for loss versus Florida State... Had one tackle in the Gators' game versus South Carolina...Contributed two tackles in Florida's defeat of Vanderbilt...Earned a starting spot in UF's win over Georgia... Recorded four tackles in the Gators' game versus Mississippi State...Had one tackle in Florida's game versus LSU...Started and recorded a tackle in the Gators' game versus Alabama...Recorded three tackles and one pass breakup and graded out a Champion versus Kentucky. Also blocked Florida's first kick of the season on a field-goal attempt in the fourth quarter...Started in Florida's victory over Tennessee.

2009: Played in all 14 games for Florida his redshirt freshman campaign and started all but three games (11)...Recorded his first statistics as a Gator, rallying for 17 total tackles (eight solo, nine assisted) and two tackles for loss...Contributed to the Florida defensive efforts as the Gators routed Cincinnati, 51-24, in the 2010 Allstate Sugar Bowl... Rallied for two tackles for the Gators against

Alabama in the SEC Championship Game ...Collected three tackles in UF's victory over FIU in Gainesville...Notched the start at DT in the 41-17 victory over Georgia in Jacksonville, collecting two tackles in he win...Grabbed two tackles in UF's winning efforts over Mississippi State on the road, giving him eight total tackles combined between MSU and Arkansas...Had a careerbest day in the win over the Razorbacks on Homecoming, collecting six tackles, including 2.0 tackles for loss...Secured the start at defensive tackle against Tennessee, and recorded the first tackle of his career as a Gator...Played in UF's game against Charleston Southern and secured one of the starting defensive tackle positions, the first of his career donning the Orange and Blue, while additionally contributing to UF's winning efforts against Troy.

**2008:** Dressed for eight of UF's games during the season and saw action in three, against Hawaii, Miami and Ole Miss, but did not record any statistics.

PRIOR TO FLORIDA: Parade All-American...EA Sports All-American...Firstteam Class AA all-state selection as a senior...Played in the Under Armour High School All-American Game...Ranked as the strongest player in the Under Armour All-Star Awards...Helped lead Buford to an undefeated season and a state title his senior year...Georgia Sports Writers' Association Class AA choice....Registered 93 tackles and seven sacks as a senior...Had 85 tackles, six sacks, a fumble recovery and 13 tackles for a loss as a junior...No. 37 in the ESPN 150 and ranked as the No. 2 defensive tackle in the position rankings...Rivals.com five-star recruit and No. 2 defensive tackle nationally...Received five-star billing and rated the second-best defensive tackle in the nation by Scout.com...Teammate of Florida recruit T.J. Pridemore at Buford...Coached by Jess Simpson.

MAJOR: Social and Behavioral Sciences.


## **HUNTER'S CAREER HIGHS**

**Tackles:** 6 (Arkansas, 2009)

QB Sacks: None
Forced Fumbles: None
Interceptions: None

## CAREER DEFENSIVE STATISTICS

Year	UI-AI	Ш	IRF	AR2	H	FK	Pυ	INI	
2009	8-9	17	2.0	0.0	0	0	0	0	_
2010	9-14	23	2.5	0.0	0	0	1	0	
Totals:	17-23	40	4.5	0.0	0	0	1	0	_



CAREER: Appeared in 15 games, including 11 starts, and has recorded 78 tackles with 42 solo, recovered one fumble and snared one interception.

**Our Lady Good** 

Counsel HS

2010: Appeared in all 13 games, starting 11 (all but Tennessee and Alabama) at middle or weakside linebacker...Selected to the Freshman All-SEC Team...Named Fourth Team All-SEC in Phil Steele's Postseason Awards...Earned a place on the 2010 Fall SEC Academic Honor Roll...His 76 tackles on the season ranked second on UF's defense and was the most among SEC freshmen and 21st overall in the SEC...His 51 tackles in SEC games ranked second on the Gators... Had at least six tackles in eight of Florida's 13 games and at least eight tackles four times... Started six games at weakside linebacker and five games at middle linebacker...Credited with three tackles with a tackle-for-loss vs. Penn State in the 2011 Outback Bowl... Paced the Gators at Florida State with nine tackles...Came up with four tackles in the victory over Appalachian State...Recorded a career-high 11 tackles and added one sack and two tackles-for-loss vs. South Carolina which marked the first double-digit tackle game of his career...Graded out a Champion at Vanderbilt as he led the Gators with eight tackles...Graded out as a Champion for his play vs. Georgia...Had four tackles (three solo) vs. Georgia and recorded the first pass break-up of his career, along with scooping up an Aaron Murray fumble and returning it 10 yards to set up Florida's second touchdown of the game...Tipped pass by UGA's Aaron Murray in overtime that was picked off by Will Hill...Made two tackles vs. Mississippi State...Registered six tackles and his first career interception which he returned 47 yards vs. LSU...Collected six tackles and added a quarterback hurry at Alabama...Set a then career-high with eight tackles, including a tackle-for-loss, vs. Kentucky and graded out as a Champion...

Earned SEC Freshman of the Week honors for his performace against Tennessee and graded out as a Champion...Matched his career-high with six tackles at Tennessee... Recorded his first career sack at Tennessee, which was initially ruled a safety until overturned by instant replay...Collected a thencareer-high six tackles vs. USF...Notched three tackles in the season opener versus Miami, when he made his first career start at weakside linebacker.

**2009:** Dressed for all 14 games for the Gators, seeing action versus Charleston Southern and Kentucky...Notched two tackles, including one for a loss, in his collegiate debut against Charleston Southern... Named to the SEC Freshmen Academic Honor Roll in Spring 2010.

PRIOR TO FLORIDA: Earned first-team Washington-Post All-Met honors and was first-team all-state in Maryland...Played in the Under Armour All-America Game... Highest-rated outside linebacker by Rivals. com and the 10th-best player overall... Selected as a first-team 2008 EA Sports All-American...Named the Maryland Gatorade Player of the Year in both 2007 and 2008... Rushed for 22 touchdowns on 87 carries during his senior season and made 70 tackles on defense...First player in the 71-year history of the District's Pigskin Club to earn both Defensive Player of the Year and Scholar-Athlete of the Year honors...Will travel to Los Angeles later in February as one of five national finalists for the Watkins Award, the high school equivalent of the Heisman Trophy...Registered 60 tackles, four sacks, an interception, a forced fumble and recovered two fumbles as a junior on defense....Rushed for 791 yards and 16 touchdowns that season...A standout sprinter in track, he has recorded a 4.4 40-yard dash...Chose Florida over Notre Dame, Penn State, Southern Cal and Stanford...Coached by Bob Milloy.

MAJOR: Social and Behavioral Sciences.

## JENKINS' CAREER HIGHS

**Tackles:** 11 (vs. South Carolina, 2010) **QB Sacks:** 1 (2x-last vs. South Carolina, 2010)

Forced Fumbles: None

**Interceptions:** 1 (vs. LSU, 2010)

## CAREER DEFENSIVE STATISTICS

Year	UT-AT	II	TBL	QBS	FF	FR	PD	INT	
2009	1-1	2	1.0	0	0	0	0	0	
2010	41-35	76	4.5	2.0	0	1	1	1	
Totals:	42-36	78	5.5	2.0	0	1	1	1	

# 36 JENKINS



Cornerback 6-2 • 190 RS-Senior, 4L Coral Springs Boyd H. Anderson HS

**CAREER:** Has appeared in 29 games for the Gators, including three starts, mostly on special teams and as a backup at cornerback.

2010: Granted a fifth year of eligibility for 2011 by the NCAA as he was given a medical hardship...Appeared in six games with three starts...Made first career start against Miami University in the season opener, but hyperextended his left elbow and missed the next seven games...Appeared against Vanderbilt, South Carolina and Penn State, starting vs. Appalachian State and Florida State... Notched four tackles, his first career interception and a pass breakup in the 2011 Outback Bowl victory over Penn State... Recorded his third career start on the road at FSU, registering two tackles and one pass breakup...Made his second career start and first since the season opener in the win over Appalachian State, making a career-high seven tackles and grading out a Champion.

**2009:** Appeared in four games and recorded six tackles...Suffered a concussion against Kentucky and missed the remainder of the season

**2008:** Played in 13 games as a key member on special teams...Recorded a career-high with four tackles against The Citadel... Notched two tackles at Vanderbilt.

2007: Selected to the SEC Freshman Academic Honor Roll...True freshman who played in seven games...Had a total of four tackles on the season, all solo, and had one quarterback sack for a loss of seven yards against Florida State...Also broke up a pass versus Florida State...Had a season-high two tackles versus Florida Atlantic.

PRIOR TO FLORIDA: Rated No. 54 among cornerbacks in the nation by Scout. com...As a senior, he collected 48 tackles, three interceptions, three forced fumbles and broke up 12 passes...Was an All-Broward County and all-state selection in 2006...As a

junior, Jenkins recorded 43 tackles and one interception...Also ran track at Boyd Anderson...Chose Florida over Nebraska, Auburn, Wisconsin, Iowa and LSU...High school coach was Mark Jones.

MAJOR: Social and Behavioral Sciences.

### JENKINS' CAREER HIGHS

**Tackles:** 7 (vs. Appalachian State, 2010) **QB Sacks:** 1 (Florida State, 2007)

Forced Fumbles: None Fumble Recovery: None

Interceptions: 1 (vs. Penn State, 2010)

### CAREER DEFENSIVE STATISTICS

Year	UT-AT	TT	TBL	QBS	FF	FR	PD	INT
2007	4-0	4	1.0	1.0	0	0	1	0
2008	11-1	12	0.0	0.0	0	0	0	0
2009	4-2	6	0.0	0.0	0	0	0	0
2010	13-2	15	0.0	0.0	0	0	2	1
Totals:	32-5	37	1.0	1.0	0	0	3	1

# 93 JOHNSON



Defensive End
6-4 • 225
RS-Sophomore,
1L
Palmetto
Palmetto HS

**CAREER:** A redshirt sophomore defensive end who has played in 13 games as a Gator.

2010: Saw action in all 13 games with two solo tackles and two assisted tackles, one tackle for loss and one pass breakup...Saw time on Florida's punt block, kickoff and kick return units...Recorded a career-high two tackles, one for loss and a pass breakup versus Appalachian State...Collected two of the Gators' four quarterback hurries against the Vols...Played on kickoff coverage and kick return teams in Florida's win over Tennessee.

2009: Dressed for seven games his first season at Florida, including Charleston Southern, Troy, Arkansas, FIU, FSU, versus Alabama in the SEC Championship Game and against Cincinnati in the 2010 Allstate Sugar Bowl, but did not see game action.

PRIOR TO FLORIDA: Recorded 41 tackles, 24.5 sacks, 27 quarterback hurries, four pass breakups and an interception for a touchdown during his senior season... Finished his junior season with 40 tackles and 19 sacks, giving him 43.5 sacks his junior and senior seasons combined... Awarded the Bradenton Herald Co-Player of the Year... A first-team all-state selection as a junior... Owns a 4.69 40-yard dash, bench max is 255 pounds and has a 35-inch vertical ... Coached by Raymond Woody.

MAJOR: Social and Behavioral Sciences.

## JOHNSON'S CAREER HIGHS

Tackles: 2 (Appalachian State, 2010)

QB Sacks: None Forced Fumbles: None Interceptions: None

## CAREER DEFENSIVE STATISTICS

Year	UT-AT	TT	TBL	QBS	FF	FR	PD	INT	
2010	2-2	4	1.0	0.0	0	0	1	0	
TOTAL:	2-2	4	1.0	0.0	0	0	1	0	-

## 20 MALCOLM JONES



Cornerback
5-9 • 190
RS-Freshman, SQ
Fleming Island
Fleming Island
HS

CAREER: Enrolled at UF in the summer of 2010 and walked on to the football team in August 2010.

**2010:** Dressed for four games (Miami University, USF, Appalachian State, Penn State), but did not see game action.

PRIOR TO FLORIDA: Played running back in high school and rushed for 1,449 yards with 14 touchdowns in 2009 leading the team to a District Championship...Also, rushed for 1,103 yards and 12 touchdowns in 2008...Posted a 4.32 40-yard dash at a Scout.com football camp in Orlando in 2009...Selected First-team All-District as a running back in 2008 and 2009...Member of the track team and helped lead the team to a 5A District 4x100 meter and 100 meter championship...Was a two-year football letterman and a four-year track letterman.

MAJOR: Social and Behavioral Sciences.

# 49 KITCHENS



Linebacker 6-2 • 230 Sophomore, 1L Homestead, Fla. Homestead HS

CAREER: Appeared in 10 games as a freshman and was a member of the kickoff coverage unit as well as a reserve linebacker.

**2010:** Saw action on the kickoff team in every game except for the season opener vs. Miami University, USF and vs. Appalachian State...Recorded his first career tackle at Vanderbilt.

PRIOR TO FLORIDA: A three-star prospect who was rated the No. 41 outside line-backer in the nation to Scout.com... Recorded 48 solo tackles, 18 sacks and 24 tackles-for-loss in 2008...Has been timed at 10.9 in the 100 meters and 22.1 in the 200 meters and also recorded a long jump of 22'11" in track...Chose Florida over Florida State and Michigan...Coached by Bobby McCray.

MAJOR: Social and Behavioral Sciences.

### KITCHENS' CAREER HIGHS

**Tackles:** 1 (2x-last vs. Penn State, 2011 Outback Bowl)

QB Sacks: None Forced Fumbles: None Interceptions: None

## CAREER DEFENSIVE STATISTICS

Year	UT-AT	TT	TBL	QBS	FF	FR	PD	INT
2010	0-2	2	0	0	0	0	0	0
Totals:	0-2	2	0	0	0	0	0	0

# 64 KOEHNE



Offensive Tackle 6-5 • 300 Sophomore, 1L Indianapolis, Ind. Cathedral HS

CAREER: Has played in 13 games for the Gators, including the Gators' 2011 Outback Bowl victory over Penn State.

2010: Participated in all 13 games during the campaign...Played on Florida's field-goal unit and saw limited action on the offensive line at guard and tackle...Saw action for the first time as a Gator in UF's season opener against Miami University.

2009: Dressed in six games for the Gators his freshman season on campus, including the 2009 SEC Championship Game versus Alabama and the 2010 Allstate Sugar Bowl victory over Cincinnati...Also suited up for Charleston Southern and Troy the first two games of the 2009 season and FIU and FSU, the last two games of the regular-season... Has yet to make his career debut as a Gator.

PRIOR TO FLORIDA: A two-year starter at right tackle who shifted to left tackle his senior year at Indianapolis Cathedral... Received first-team all-state honors by the Associated Press and Indiana high school coaches...Led Indianapolis Cathedral to the 2008 Class 4A state championship, its second championship in the last three seasons...Named the Indiana Player of the Year by the Indianapolis Star...Graded out at 82 percent his senior season...Benches 320 pounds, squats 420 pounds, has a 24-inch vertical jump and runs the 40-yard dash in 5.3 seconds...Earned Scout.com All-Combine honors after a successful performance at the U.S. Army Combine... Named the 2008 Indianapolis Player of the Year...Garnered 2008 All-City and All-Marion County high school football honor teams...A Class 4A all-state selection as a junior...Coached by Rick Streiff.

MAJOR: Social and Behavioral Sciences.

# 40 LERNER



Punter
5-11 • 195
RS-Junior, SQ
Gainesville
Buchholz HS

CAREER: A redshirt junior who enrolled at Florida in May of 2008 and walked on in August of 2008...Has not seen game action for Gators...Named to the SEC Academic Honor Roll in the fall of 2009 and 2010.

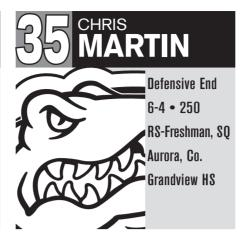
**2010:** Did not see action but dressed for Miami University, USF, Kentucky, LSU, Mississippi State, South Carolina, Appalachian State and Florida State.

**2009:** Earned a place on the 2010 Fall SEC Academic Honor Roll...Did not see any game action for the Gators...Named to the SEC Academic Honor Roll in the fall of 2009.

**2008:** Dressed for games against Miami, The Citadel and Oklahoma but did not see any game action.

PRIOR TO FLORIDA: A two-year letterman at wide receiver and punter for Buchholz High School...Selected as first-team all-area punter by the Gainesville Sun...Helped lead Buchholz to back-to-back city championships in 2006 and 2007 and district runner-ups in 2007...Collected Outstanding Academic Achievement Awards in 2006 and 2007...High school coach was Jay Goodwin.

MAJOR: Sport Management.



CAREER: Transferred to UF from California in July 2010 and redshirted the 2010 season.

PRIOR TO FLORIDA: Chris Martin played linebacker at Grandview High School...For three years he tallied over 100 tackles per year...In his senior year Martin had 110 tackles, 20 for a loss of yards and four sacks...During his junior year he had 40 tackles for losses...Martin was part of the All-State selection as a sophomore because of his 110 tackles, four sacks, three forced fumbles and two interceptions...He was honored as an Army All-American as well as the top rated player in Colorado... Rated No. 18 among the nations Top 100 prospects by Rivals.com...Interested in Oklahoma, California, USC and Notre Dame...Transferred from the University of California-Berkeley to become a Gator... High school coach was John Schultz.

MAJOR: Social and Behavioral Sciences.





RS-Junior, 2L Ocala Dunnellon HS

CAREER: Has appeared in 21 games for the Gators...Redshirt junior who made the switch from linebacker to defensive end in fall of 2009...Has 16 tackles (14 solo, two assisted) in his career at UF.

2010: Dressed in all 13 games and played in

10 games (missed Tennessee, LSU and Mississippi State with a right ankle sprain)... Returned a blocked punt 27 yards for his first-career touchdown in the second quarter of the Outback Bowl versus Penn State... Had one tackle in Florida's victory over USF and one tackle for loss versus Kentucky... Contributed a tackle versus Florida State... Had two tackles versus South Carolina... Recorded one tackle, forced one fumble, had two quarterback hurries and graded out a Champion in Florida's defeat of Vanderbilt.

2009: Played in three games for the Gators his junior season in 2009, including the Gator wins over Charleston Southern and Troy at home and the win over LSU on the road...Rallied for five total tackles, including four solo and one assisted...Suited up as UF defeated Cincinnati, 51-24, in the 2010 Allstate Sugar Bowl...Additionally dressed for the 2009 SEC Championship...Notched one tackle in the Gators' 13-3 win over LSU in Baton Rouge...Grabbed on tackle in Florida's winning efforts over Troy the second game of the season...Rallied for three solo tackles in the season opener versus Charleston Southern, setting a new careerhigh...Additionally dressed for five other games on the season, including Arkansas, Mississippi State, Georgia, Vanderbilt and FIU...Received a medical redshirt.

2008: Dressed for 13 games on the season and saw action eight times, mostly on special teams and as a reserve at linebacker... Collected five tackles on the season, all solo...Recorded two tackles against South Carolina and two at Vanderbilt.

PRIOR TO FLORIDA: Participated in the U.S. Army All-American Game and had three tackles...First-team Class 3A all-state selection at linebacker...Recognized as the top athlete with the best closing speed following the All-Star Game in San Antonio ...Played in the North/South All-Star Game ...Named to the Florida All-Combine team in Jacksonville...Averaged 17 tackles per game as a senior...Collected 118 tackles and nine sacks his senior year while rushing for over 500 yards and scoring 11 touchdowns...Earned 11 sacks and 97 tackles as a junior...Versatile athlete who played wide receiver, special teams and linebacker for Dunnellon...Four-star prospect by Rivals. com...No. 10 outside linebacker nationally by Rivals.com...Ranked in the ESPN 150 class...Coached by Frank Beasley.

MAJOR: Social and Behavioral Sciences.

### MCCRAY'S CAREER HIGHS

Tackles: 3 (Charleston Southern, 2009)

QB Sacks: None

Forced Fumbles: 1 (Vanderbilt, 2010)

Fumble Recoveries: None Interceptions: None

### CAREER DEFENSIVE STATISTICS

Year	UT-AT	TT	TBL	QBS	FF	FR	PD	INT
2008	5-0	5	0	0	0	0	0	0
2009	4-1	5	0	0	0	0	0	0
2010	5-1	6	0.5	0	1	0	0	0
Totals:	14-2	16	0.5	0.0	1	0	0	0




CAREER: Has dressed for three Florida games during his tenure as a Gator, but has yet to make his career debut...A redshirt freshman who enrolled at UF in January of 2009.

**2010**: Dressed in Florida's games versus Miami University, USF and Kentucky.

PRIOR TO FLORIDA: Ranked a four-star prospect and No. 12 tight end in the country by Scout.com...Played quarterback during his high school career as well, passing for 308 yards and three touchdowns as a senior... Finished his junior season with 10 catches for 120 yards and two scores...Added 100 yards on the ground and had 155 passing... Earned All-League as well as some All-Area honors...Chose Florida over Auburn, Boston College and South Carolina... Coached by Harry Hubbard.

MAJOR: Social and Behavioral Sciences.




**CAREER:** A walk-on sophomore quarter-back who has yet to see action for the Gators.

**2010**: Dressed for all 13 games, but did not see action in the 2010 season...Played an important role on scout teams.

PRIOR TO FLORIDA: Ranked a two-star prospect by Rivals.com...Accounted for more than 30 touchdowns with 1,100 passing and 1,100 rushing during his career as a dual-threat quarterback at Wethersfield... Won the triple jump at the State Open Track Meet with a jump of 46'7"...Coached by John Campanello.

MAJOR: Social and Behavioral Sciences.



**CAREER:** Has seen action in 22 games as a Gator, with 13 career starts.

HONORS: A 2009 SEC All-Freshman Team selection by the league's head coaches ... Sporting News 2009 SEC All-Freshman team honoree... A CollegeFootballNews. com Freshman All-America Team Honorable Mention for his contributions his first season as a Gator.

2010: Played in 12 games (all but Miami University) and started eight...In addition to playing primarily right tackle, saw time at left tackle, as a blocking tight end in certain situations and on special teams on the

field-goal unit...Started in Florida's games versus Tennessee, Kentucky, Alabama, Mississippi State, Georgia, Vanderbilt, Appalachian State and Florida State, with all starts coming at right tackle except Tennessee (left tackle)...Graded out a Champion in Florida's win over Kentucky... Started at left tackle versus Tennessee...Was sidelined for Florida's first game of the season, but saw action versus USF.

2009: Played in 10 games his freshman season, starting the last five contests, including South Carolina, FIU, FSU, Alabama in the 2009 SEC Championship Game and Cincinnati in the 2010 Allstate Sugar Bowl...Secured his first career start as a Gator at left tackle in the 24-14 win over South Carolina on the road and played the entire game...Became the first true freshman to start at left tackle since Reggie Green in 1992, and the last freshman to start at either tackle since Mo Collins started at right tackle for UF in 1995...Played in the last series in UF's 41-17 win over Georgia in Jacksonville, as well as in the last series against Vanderbilt in Gainesville...Dressed for UF's game at home against Arkansas, as well as the victory over Mississippi State on the road, but did not get in on game action...Saw action in the last series of the game in the win over Kentucky, grading out a Champion at 83 percent...Dressed for the Gators' game against Tennessee and LSU...Saw action on the line in Florida's second game of the season against Troy, taking 16 snaps and grading out a Champion at 81 percent... Was one of nine true freshmen to see their first game action in the victory.

PRIOR TO FLORIDA: Named the High School Maxwell Award winner among offensive linemen...Named first-team all-state on the offensive line...In addition to his time on offensive line, collected 50 tackles while playing on defense...Led Jack Britt to the Class 4-AA state championship game... Played in the U.S. Army All-American Bowl...Selected as a First-team 2008 EA Sports All-American ... Named a U.S. Army All-American Bowl Player of the Year finalist...Chosen as the Cape Fear Region Player of the Year...Named to Parade Magazine's High School All-American team...The North Carolina ESPN Rise Gatorade Football Player of the Year...A 2007 AP allstate selection...Rated #3 player in the North Carolina top 30 of 2009...Named #37 recuit in the Rivals 100...Both parents are in the U.S. Military and have served in the Middle East...Father has been stationed in Afghanistan, but was approved for leave to see Nixon commit to the Gators at the U.S. Army All-American Bowl in Orlando, Fla... Coached by Richard Bailey.

MAJOR: Sociology.

# 91 OKINE



Defensive End 6-6 • 290 RS-Junior, 1L Gainesville Gainesville HS

CAREER: Redshirt junior defensive lineman who has seen action in 16 games as a Gator with five tackles.

2010: Played in 11 games, recorded five total tackles and played on special teams on the punt block and field-goal units... Was sidelined for Florida's games versus Florida State and Penn State... Contributed a tackle in Florida's defeat of Vanderbilt... Had one tackle, his first-career sack for five yards and one tackle for a five-yard loss against Kentucky.

2009: Played in five games his redshirt freshman season and tallied the first two tackles of his career as a Gator...Saw time in Charleston Southern, Troy, Vanderbilt, FIU and FSU...Suited up for the 2010 Allstate Sugar Bowl and the 2009 SEC Championship Game versus Alabama...Also dressed against South Carolina, Tennessee and Mississippi State, but did not see game action...Saw his first action as a Gator in the season opener versus Charleston Southern, coming up with two solo tackles, the first of his career, and also contributed to Florida's win over Troy the second game of the season...Played in Florida's win over Vanderbilt, but did not record any tackles.

2008: Dressed for six games during the season, including Ole Miss, LSU, South Carolina, The Citadel, Alabama and Oklahoma, but has yet to see game action... Tabbed the Defensive Scout Team Player of the Week for his role in preparing the Gators for LSU.

PRIOR TO FLORIDA: Third-team Class

5A all-state selection as a senior...Competed at the Offense-Defense All-American Bowl in Miami, where he garnered Defensive MVP honors with 3.5 sacks (three tackles for loss)...Turned in 3.5 sacks at the Florida Athletic Coaches Association North-South Game...Collected 84 tackles with 11 sacks his senior year and caught 15 passes as a tight end...Had 87 tackles, 50 solo, along with 10 sacks during his junior season...Third-team all-state selection and first-team all-area honoree as a junior...Also played basketball for the Hurricanes and lifts weights competitively...Coached in high school by Eddy Moore.

MAJOR: Social and Behavioral Sciences.

## **OKINE'S CAREER HIGHS**

**Tackles:** 2 (Charleston Southern, 2009) **QB Sacks:** 1 (Kentucky, 2010)

Forced Fumbles: None
Interceptions: None

## CAREER DEFENSIVE STATISTICS

Year	UT-AT	TT	TBL	QBS	FF	FR	PD	INT
2009	2-0	2	0.0	0.0	0	0	0	0
2010	3-2	5	1.0	1.0	0	0	0	0
Totals:	5-2	7	1.0	1.0	0	0	0	0

# 68 ORR



Defensive Tackle 6-4 • 299 RS-Freshman, SQ New Port Richey Gulf HS

CAREER: Dressed in the Gators' games vs. Kentucky, LSU, Mississippi State and South Carolina, but did not appear in a game and took a redshirt his freshman season.

PRIOR TO FLORIDA: A four-star prospect rated the No. 8 defensive tackle in the nation by Rivals.com...Also played tight end in high school...Was invited to play in the 2010 Under Armour All-American Game but could not participate while recovering from a broken leg...Named to the Top 150 Dream Team by PrepStar Magazine... Chose Florida over Florida State and Miami ...Coached by Jay Fulmer.

MAJOR: Social and Behavioral Sciences.

# 71 PATCHAN



Offensive Tackle 6-6 • 295 RS-Junior, 2L Tampa Armwood HS

CAREER: Has seen action in 15 games during his tenure as a Gator...Made 11 appearances as a true freshman on the defensive line, but switched back to the offensive line during the spring of 2009.

**2010:** Dressed in Florida's games versus USF, Kentucky, LSU and Mississippi State, but was sidelined for the entire season with a right wrist injury suffered in training camp.

2009: Played in Florida's first four games of the season against Charleston Southern, Troy, Tennessee and Kentucky, but suffered a season-ending knee injury in September... Was on the sideline as the Gators defeated Cincinnati in the 2010 Allstate Sugar Bowl...Took 37 snaps in the victory over Kentucky on the road...Saw game action in UF's 23-13 win over Tennessee in the first game of the SEC season for the Gators, grading out at 85 percent after taking 13 snaps... Contributed to Florida's winning efforts against Troy the second game of the season and also lined up at tight end twice during one of Florida's series in the second half... Saw game action on the line in Florida's season opener against Charleston Southern, recording one knock down in the win... Received a medical redshirt.

2008: Played in 11 games during his true freshman campaign, securing one start at defensive tackle against Kentucky... Recorded seven tackles, two solo and five assisted, 1.5 sacks and tackles for loss... Graded out a Champion for his work on the special teams' unit that blocked a Miami punt and led to a Florida safety...Recorded his first career sack at Arkansas...Made his first start as a Gator against Kentucky on Homecoming...Rallied for a half of a quarterback sack against The Citadel...Was sidelined for the final three games of the season after a leg injury.

PRIOR TO FLORIDA: USA Today firstteam All-American...EA Sports All-American...Selected to play in the U.S. Army All-American Bowl...First-team Class 4A All-State offensive line selection as a senior...Honored on the Florida Football Magazine's 2007 Post-Season Florida Phenoms' team...Racked up over 50 pancake blocks and did not allow a sack his junior season en route to Class 4A all-state first-team honors...On the defensive side, registered 97 tackles (27 for loss), eight sacks, forced four fumbles and recovered four...St. Petersburg Times First-Team All-Suncoast selection as a junior...Five-star recruit by Rivals.com and No. 11 overall nationally... No. 4 offensive tackle and five-star prospect by Scout.com...Ranked in the ESPN 150... MVP of the Scout.com combine in March of 2007...Played both ways at Armwood, starring at left tackle and defensive end... Transfer from Freedom High School in Tampa...Coached in high school by Sean Callahan.

MAJOR: Political Science.

## PATCHAN'S CAREER HIGHS

Tackles: 2 (Tennessee, 2008) QB Sacks: 1 (Arkansas, 2008) Forced Fumbles: None Interceptions: None

## CAREER DEFENSIVE STATISTICS

Year	UT-AT	TT	TBL	QBS F	F FR	PD IN	IT		
2008	2-5	7	1.5	1.5	0	0	0	0	
Totals:	2-5	7	1.5	1.5	0	0	0	0	

# SOLOMON PATTON



Wide Receiver 5-8 • 175 Sophomore, 1L Mobile, Ala. Murphy HS

CAREER: True sophomore who appeared in 10 games (Kentucky, Alabama, LSU, Mississippi State, Georgia, Vanderbilt, South Carolina, Appalachian State, Florida State, Penn State) for the Gators in 2010.

**2010:** Appeared in 10 games (Kentucky, Alabama, LSU, Mississippi State, Georgia, Vanderbilt, South Carolina, Appalachian

State, Florida State, Penn State)...Was a special teams factor, blocking one punt and returning another blocked punt for a touchdown...Averaged 28.0 yards per kickoff this season, four returns for 196 yards...Blocked a punt in the second quarter against Penn State in the Outback Bowl, leading to a Lerentee McCray return for a touchdown, putting the Gators ahead, 14-7...Had a career-high 96 all-purpose yards, including a career-long 48-yard kickoff return... Returned two kickoffs for 71 yards, including one for 46 yards, against Appalachian State...Returned one kickoff for 20 yards against South Carolina...Had a career game against Vanderbilt, recording a fumble recovery for a touchdown, three receptions for 24 yards, a tackle, and 66 all-purpose yards... Returned a blocked punt by Chris Rainey 42 yards for a touchdown in the second quarter against the Commodores...Had the first four receptions of his career for 27 yards at Vanderbilt...Saw action on special teams against Georgia, recording two tackles against the Bulldogs...Appeared on punt block team against Mississippi State...Saw action on punt block team against LSU...Made debut on kickoff return team, recording a 23-yard return against Alabama...Made collegiate debut against Kentucky in the SEC home opener...Imitated Kentucky's versatile Randall Cobb in the week of practice leading up tot he game with the Wildcats... Enrolled at UF in January of 2010.

PRIOR TO FLORIDA: Rated a four-star prospect and the No. 36 wide receiver in the nation by Scout.com...Participant in the 2010 Under Armour All-American Game in Orlando...Played in the Alabama/ Mississippi All-Star Game...Had 30 rushes for 371 yards and three touchdowns and caught 71 passes for 891 yards and seven touchdowns as a senior...Also averaged 38.8 yards on five kickoff returns as a senior... Recorded 845 receiving yards and 12 touchdowns during his junior season in 2008... Was named to the ASWA All-State 6A firstteam in 2008...Hauled in 66 receptions for 950 yards and nine touchdowns as a sophomore...Chose Florida over Alabama. Auburn, LSU, Ole Miss and Southern Miss...Also ran track in high school... Coached by Ronn Lee.

MAJOR: Social and Behavioral Sciences.

### PATTON'S CAREER HIGHS

Receptions: 4 (Vanderbilt, 2010) Reception Yards: 27 (Vanderbilt, 2010) All-Purpose Yards: 96 (Penn State, 2010) Fumble Recoveries: 1 (Vanderbilt, 2010) Kick Returns: 3 (Penn State, 2010) Kick Return Yardage: 82 (Penn State, 2010)

**Longest Kick Return:** 48 (Penn State, 2010)

Tackles: 2 (Georgia, 2010)

Blocked Punts: 1 (Penn State, 2010)

## CAREER RECEIVING STATISTICS

Year	No.	Yds	Avg.	TDs	Long	
2010	4	27	6.8	0	12	
Totals:	4	27	6.8	0	12	

## CAREER KICKOFF RETURN STATISTICS

Year	No.	Yds	Avg.	TDs	Long	
2010	7	196	28.0	0	48	
Totals:	7	196	28.0	O	48	

# 53 SCOTT PEEK



Linebacker 6-1 • 220 RS-Junior, SQ Tampa Freedom HS

**CAREER:** A redshirt junior linebacker who enrolled at Florida in June of 2008 and walked on in August of 2008.

**2010:** Made his Gator debut vs. Appalachian State and recorded his first two tackles... Dressed for the Miami University, South Florida, LSU, Mississippi State, Florida State and Penn State games.

**2009:** Dressed but did not see game action for the Gators against Charleston Southern, Troy, FIU, South Carolina, FSU and Cincinnati.

**2008:** Dressed for games against Miami and The Citadel but did not see any game action.

**PREP:** A two-year letterman at wide receiver/safety/corner/quarterback after transferring to Freedom High School as a junior...Lettered two years in football, track and basketball at Jesuit High School prior to transferring...Named to the All-Combine team at both the Nike, Scout.com and Schuman's National combines.

MAJOR: Economics.

### PEEK'S CAREER HIGHS

Tackles: 2 (vs. Appalachian State, 2010)

QB Sacks: None Forced Fumbles: None Interceptions: None

### CAREER DEFENSIVE STATISTICS

Year	UT-AT	TT	TBL	QBS	FF	FR	PD	INT	
2010	2-0	2	0	0	0	0	0	0	-
Totals:	2-0	2	O	O	O	0	O	0	_

# 97 PHILLIPS



Kicker
5-9 • 190
Sophomore, 1L
Gainesville
Buchholz HS

CAREER: Enrolled at UF in summer 2010 and handled kickoffs for the Gators in three games.

2010: Saw the first action of his career, as he handled kickoff duties for the Gators at Alabama and was in the same role vs. LSU and Mississippi State...Had one kickoff for 43 yards vs. Mississippi State before suffering a right hip injury...His five kickoffs vs. LSU averaged 66.2 yards...His three kickoffs averaged 66.0 yards at Alabama.

PRIOR TO FLORIDA: Converted all 37 of his extra-point attempts during his senior year and was successful on 5 of 9 field-goal attempts...As a placekicker, 90 percent of his kicks were touchbacks...Member of the North Florida-South Georgia All-Star Team in 2010...Played soccer for 13 years...Was the President of the National Honor Society.

MAJOR: Pre-Pharmacy.

### PHILLIPS' CAREER HIGHS

Kickoffs: 5 (vs. LSU, 2010) Kickoff Yards: 331 (vs. LSU, 2010) Kickoff Average: 66.2, 5 kicks (vs. LSU, 2010)

## CAREER KICKOFF STATISTICS

Year	No.	Yds	Avg	TB	OB	
2010	9	572	63.6	0	0	
Totals:	9	572	63.6	0	0	

# POSTELL



Tight End 6-3 • 230 RS-Junior, 1L Atlanta Ga. Therrell HS

CAREER: A redshirt junior wide receiver who appeared in two games (Vanderbilt, Appalachian State) in 2010.

2010: Saw his first career action against Vanderbilt, recording two catches for 16 yards. Also saw action against Appalachian State and dressed for seven other contests (USF, Kentucky, LSU, Mississippi State, South Carolina, Appalachian State, Florida State).

2009: Member of the scout team, but did not see game action...enrolled in Florida in June of 2008 and walked on in August of 2009...Originally competed with the track team before joining the football team... Placed 15th in the triple jump at the 2009 SEC Indoor Championships and recorded a season-best mark of 14.14m/46-4.75 at the Tom Jones Memorial Invitational on Jan. 24.

PRIOR TO FLORIDA: Played tight end and wide receiver for Therrell High School... In his junior and senior year he caught a combined 45 catches for 476 yards...Also competed in track and basketball. Finished sixth in the triple jump at the 2008 Georgia high school state championships...Track coach was Tony Rambo...Personal bests include: 46-2 in the triple jump and 22-6 in the long jump...In 2006-07 he was nominated the Most Valuable Field Event Athlete...For the 2006-07 season he received the Varsity's Most Valuable Basketball Player Award...Ranked in the top 10 percent of his class and had perfect attendance in high school.

MAJOR: Health Education and Behavior.

### POSTELL'S CAREER HIGHS

Receptions: 2 (Vanderbilt, 2010) Reception Yards: 16 (Vanderbilt, 2010)

### CAREER RECEIVING STATISTICS

Year	No.	Yds	Avg.	TDs	Long	
2010	2	16	8.0	0	10	
Totals:	2	16	8.0	0	10	

## 7 POWELL



Defensive End 6-4 • 245 Sophomore, 1L Moreno Valley, Calif. Rancho Verde HS

CAREER: A true sophomore defensive end/ linebacker who has 13 career appearances and one start for Florida.

2010: Appeared in all 13 games and earned one start (Appalachian State) at the strongside linebacker position...Selected to the Freshman All-SEC Team...One of six true freshmen to play in every game in 2010... Contributed on Florida's special teams on the kickoff, kickoff return and punt block units...Made 25 tackles this season... Credited with one tackle and a pass break-up vs. Penn State in the 2011 Outback Bowl... Collected two tackles at Florida State... Made his first career start vs. Appalachian State and led the Gators with nine tackles (six solo) and a tackle-for-loss...Recorded two tackles and his first kickoff return for 20 yards versus South Carolina while also delivering a key block to help spring Andre Debose on his game-opening 99-yard kickoff return touchdown...Contributed two tackles and a pass breakup in Florida's defeat of Vanderbilt...Had a career-high three tackles in UF's win over Georgia... Contributed two tackles in Florida's game versus Mississippi State...Recorded one tackle in the Gators' game at Alabama... Recorded his first-career sack for a loss of four yards and one tackle versus Tennessee.

PRIOR TO FLORIDA: Ranked a five-star prospect, the No. 1 defensive end and the No. 1 overall prospect by Rivals.com... Totaled 60 tackles and 13 sacks on defense and six touchdown receptions as a tight end during his junior season...Named a 2010 Parade High School All-American...Participated in the 2010 U.S. Army All-American Bowl...Selected to the 2009 EA Sports All-America first-team defense...Named No. 11 on the Top 150 Dream Team by PrepStar Magazine...Totaled over 80 tackles, 13 sacks, 28 tackles for losses on defense and averaged over 15 yards per catch on

offense during his senior year...Nominated for U.S. Army Player of the Year award... Clocked as low as 4.5 in the 40-yard dash... Chose Florida over Auburn, Georgia, LSU, Miami, Tennessee, UCLA and USC... Coached by Pete Duffy.

MAJOR: Social and Behavioral Sciences.

## POWELL'S CAREER HIGHS

**Tackles:** 9 (vs. Appalachian State, 2010) **OB Sacks:** 1 (at Tennessee, 2010)

Forced Fumbles: None
Interceptions: None

## CAREER DEFENSIVE STATISTICS

Year	UT-AT	TT	TBL	QBS	FF	FR	PD	INT	
2010	16-9	25	2.5	1.0	0	0	2	0	-
Totals:	16-9	25	2.5	1.0	0	0	2	0	

# 13 PROVANCHA



Quarterback
6-5 • 215
RS-Freshman, SQ
Cocoa
Cocoa Beach HS

CAREER: A walk-on redshirt freshman quarterback who has yet to see action for the Gators.

**2010:** Dressed for three games (Miami, USF, Appalachian State), but did not see action in the 2010 season.

PRIOR TO FLORIDA: Quarterback for Cocoa Beach High School...He considered Delaware, FAU and Charleston Southern... High school coach was John Wilkinson.

MAJOR: Social and Behavioral Sciences.

# RAINEY



Running Back 5-9 • 180 RS-Senior, 3L Lakeland Lakeland HS

CAREER: A redshirt senior hybrid wide receiver and running back... Has appeared in 41 games as a Gator and has made nine starts... Has accumulated 1,603 yards rushing on 225 attempts (7.1 average) and scored 11 touchdowns... Has also recorded 38 receptions for 414 yards (10.9 average) and scored four touchdowns... Also competed with the UF track team in the spring indoor season in 2010.

2010: Appeared in eight games, starting six...Made starts against Miami University, Georgia, Vanderbilt, South Carolina, Appalachian State and Florida State...Also appeared against USF and Penn State... Played wide receiver primarily, but shifted back to running back at times to aid UF's injury-depleted running back group... Second on the Gators in rushing with 51 carries for 366 yards (7.2 avg)...Fourth on the squad in receptions and rushing, with 25 receptions for 216 yards (8.6 avg.)...Led the Gators with three receiving touchdowns and had two on the ground...Scored in five of the eight games in which he played this season...Had six rushes, three receptions and two punt returns against Penn State in the Outback Bowl, contributing 93 allpurpose yards, including a season-long 51-yard rush...Had 98 all-purpose yards against Florida State, recording 11 carries for 73 yards and four receptions for 25 yards... Led the Gators in all-purpose yards (110) against Appalachian State with 87 yards rushing and a 16-yard rushing touchdown on the opening drive, as well as 23 yards receiving...Led UF in both receiving (four catches for 32 yards) and rushing (five rushes for 32 yards) against South Carolina. Totaled 66 all-purpose yards, highlighted by a 26-yard touchdown pass from Jordan Reed in the fourth quarter...Led the Gators in allpurpose yards against Georgia and Vanderbilt (108 rushing yards, 118 receiving

vards, 162 kick returns for 444 total vards)... Matched UF's career record for blocked kicks with two versus Vanderbilt, giving him four in his career...Led Florida against Vanderbilt with four receptions for a careerhigh 75 yards, including a career-long 40-yard touchdown reception, and two blocked punts, for a combined 136 allpurpose yards...Returned to the lineup against Georgia and totaled 241 all-purpose yards (148 on kick return, 84 rushing, nine receiving)...Scored his first rushing touchdown of the year against Georgia, a seasonhigh 20-yard rush to put the Gators on the scoreboard, 7-0. Rushed a career-high 16 times for 84 yards and had two receptions for nine yards...Returned six kickoffs for a career-high 148 yards (24.7 avg) against the Bulldogs...Had one catch for 15 yards versus USF...Recorded the second receiving touchdown of his career on a 25-yard catch in the season opener versus Miami University on the 4th down in the fourth quarter.

2009: Saw action in all 14 games in 2009, including starts against Kentucky, LSU and Arkansas on Homecoming...Rushed 89 times for 575 yards (6.5 avg.) and scored five touchdowns...Also had 10 receptions for 161 yards (16.1 avg.) and one receiving touchdown...As one of UF's punt and kickoff returners, returned four punts for 40 yards (10.0 avg.) and five kickoffs for 144 yards (28.8 avg.) during the season... Ranked second among running backs on the Gators' squad with his 575 total rushing yards...Had an exceptional, career-best showing in the 2010 Allstate Sugar Bowl victory over Cincinnati, with 224 allpurpose yards, including 27 rushing yards, a career-high 71 receiving yards and 116 kick return yards...Ran back a career-long 51-yard kick return to start the second half of play against the Bearcats, the sixth-best return in Sugar Bowl history...Played in the 2009 SEC Championship Game versus Alabama, recording two rushes for seven yards...Had a stellar outing against FSU, rushing eight times for 73 yards, including a 45-yard advance that helped lead UF to its second score, a field goal, against the Seminoles...Showed versatility as a doublethreat with a career day against FIU, where he scored the first receiving touchdown of his career and also ran for a score...Led the UF rushing attack against South Carolina, picking up 46 yards on 10 carries against the Gamecocks on the road...Had a career outing in UF's 29-19 win over Mississippi State in Starkeville, rushing for 90 yards on a career-high 12 carries and scoring on an eight-yard scamper, his third rushing TD of the season...Surpassed the 1,000 career rushing yard mark in the win over the Bulldogs...Additionally blocked a key punt in UF's win over the Mississippi State, the second for Rainey in 2009 and in his career at UF...Made the second start of his career at Florida at RB against LSU on the road, carrying four times for 11 yards...Blocked his first career punt and recovered it in the end zone for a touchdown at Kentucky... Rushed for 64 yards and nine carries in the 23-13 win over Tennessee to open SEC play...Was Florida's second-leading rusher the second game of the season against Troy, accumulating 85 yards on 12 carries, while scampering for a one-yard score in the third quarter...Had a 76-yard career-long rushing touchdown against Charleston Southern in the season opener that was his only attempt on the night...With the 76-yard score against CSU, Rainey became only the second player in school history to record two touchdown runs of 75 yards or more (tallied a 75-yard score against Arkansas in 2008), as Neal Anderson was the first (76-yards in '83 and 80 yards in '84).

2008: Played in all 14 games during his redshirt freshman season, tallying 84 rushes for 652 yards on the ground, including four touchdowns...A 2008 SEC All-Freshman selection...Garnered CollegeFootballNews. com All-Freshman Honorable Mention accolades...Was one of five Gators to record at least one 100-yards-plus rushing game in 2008...Had two games with 100 or more yards rushing (Arkansas and The Citadel)... Additionally reeled in three Tim Tebow passes for 37 yards...Scored his first career touchdown against Hawaii on a 33-yard run, the sixth-longest by any freshman in the first week of 2008 college football games... Rushed a career-high 11 times against LSU...Recovered his first fumble recovery as a member of the punt-block special teams' unit against Kentucky...Also recorded a career-long 16-yard reception against UK... Rushed for 103 yards against Arkansas, including a career-long 75-yarder...Teammate Jeff Demps rushed for over a 100 yards against the Razorbacks and the duo marked the first time since 1997 that two Gator running backs rushed for 100 or more yards in the same game...Named the SEC Freshman of the Week after his performance against The Citadel, where he rushed for 142 yards on seven carries and scored one touchdown.

2007: Received a medical hardship... Appeared in the first four games before a shoulder injury ended his season....Finished the season with one rush for 10 yards, one punt return for 22 yards and one kickoff return of 39 yards...Rushed 10 yards against Tennessee to set up the Gators' final touchdown of the game...Returned one punt for a total of 22 yards in his first collegiate appearance versus Western Kentucky to set up a Florida touchdown.

PRIOR TO FLORIDA: A standout running back who helped to lead Lakeland to its 45th-consecutive victory, third-consecutive Class 5A state championship and secondstraight USA Today national championship in 2006...He was rated fourth among allpurpose backs and 17th among Florida's Top-100 by Scout.com...Also rated 34th on the ESPN150 list of top prospects... Was chosen as a U.S. Army All-American during his senior year...Broke the school record with 32 touchdowns and 2,478 yards rushing as a senior...Of those 32 touchdowns, 15 were of runs of 50 yards or more... Established another school mark with 326 yards in a single game...Was the first player at Lakeland to rush for over 2,000 yards in a campaign...Rainey was chosen as an all-state Offensive Player by the Florida Sports Writers Association, all-county by the Lakeland Ledger and was the Ledger's 2006 Offensive Player of the Year...Ended his senior year with prep career totals of more than 7,000 yards and 90 touchdowns... High school coach was Bill Castle.

MAJOR: Humanities and Letters.

## RAINEY'S CAREER HIGHS

Rushing Attempts: 16 (Georgia, 2010) Rushing Yards: 142 (The Citadel, 2008) Rushing TDs: 1 (11x, last vs. Appalachian State, 2010)

**Longest Rush:** 76 (Charleston Southern, 2009)

Receptions: 6 (Miami (OH), 2010) Receiving Yards: 75 (Vanderbilt, 2010) Receiving TDs: 1 (3x, last at Vanderbilt, 2010)

**Longest Reception:** 40 (Vanderbilt, 2010) **Punt Returns:** 2 (3x, last vs. Penn State, 2010)

**Punt Return Yardage:** 39 (Vanderbilt, 2010)

**Longest Punt Return:** 23 (at Kentucky, 2009)

**Punt Blocks:** 2 (Vanderbilt, 2010) **Kickoff Returns:** 4 (Cincinnati, 2009)

**Kickoff Return Yardage:** 148 (Georgia, 2010)

**Longest Kickoff Return:** 51 (Cincinnati, 2009)

### CAREER RUSHING STATISTICS

Year	No.	Yds	Avg.	TDs	Long	
2007	1	10	10	0	10	
2008	84	652	7.5	4	75	
2009	89	575	6.5	5	76	
2010	51	366	7.2	2	51	
Totals:	225	1,603	7.1	11	76	

## CAREER RECEIVING STATISTICS

Year	No.	Yds	Avg.	TDs	Long	
2008	3	37	12.3	0	16	
2009	10	161	16.1	1	33	
2010	25	216	8.8	3	40	
Totals:	38	414	10.9	4	40	

## CAREER PUNT RETURN STATISTICS

Year	No.	Yds	Avg.	TDs	Long	
2007	1	22	22.0	0	22	
2008	0	0	0.0	0	0	
2009	4	40	10.0	1	23	
2010	9	67	7.4	0	15	
Totals:	14	129	92	1	23	

## CAREER KICKOFF RETURN STATISTICS

Year	No.	Yds	Avg.	TDs	Long	
2007	1	39	39.0	0	39	
2008	1	6	6.0	0	6	
2009	5	144	28.8	0	51	
2010	7	162	23.1	0	45	
Totals:	14	351	25.1	0	51	

# 11 PORDAN REED



Tight End 6-3 • 240 RS-Sophomore, 1L New London, Conn. New London HS

CAREER: Has played in 12 games and started four at the quarterback and tight end positions.

**2010:** Played in 12 games with four starts... Missed the season opener against Miami University with a right knee injury that hampered him throughout training camp, as

well...Started vs. Tennessee, Alabama, LSU and Penn State...Had six catches for 79 yards (13.2 average) and one touchdown and gained 335 rushing yards on 77 attempts (4.4 average) and five touchdowns...Earned a starting spot in the Gators' games versus Tennessee, Alabama, LSU and Penn State... Rushed for a team-high 75 yards and completed eight of 13 passes for 60 yards in the Gators' win over Penn State in the Outback Bowl...Completed two of his four passes for 12 yards and rushed 13 times for 74 yards (5.4 average) in Florida's game versus Florida State...Had a career game versus Appalachian State, gaining 71 yards on 11 rushes and three touchdowns (two one-yard rushes and one three-yard rush)... Completed two of his three passes for 14 yards and a touchdown to John Brantley versus Appalachian State...Went 3-for-7 for 46 yards and one touchdown versus South Carolina. Also rushed eight times for 12 vards and recorded one reception for 15 yards...Threw his first career touchdown pass on the first play of the second quarter versus Vanderbilt. It was his first-career passing attempt and resulted in a 31-yard touchdown to redshirt junior Deonte Thompson...Graded out a Champion and was named Player of the Game in his career game versus Vanderbilt, going 11-for-19 for 130 passing yards and one touchdown. Also rushed 16 times for 84 yards and scored a touchdown...Graded out a Champion for the first time as a Gator in Florida's win over Georgia...Had three rushes for 19 yards, including a 12-yard rush in UF's victory over Georgia...Had one catch for 11 yards in Florida's game versus Mississippi State... Recorded his first-career rushing touchdown on a one-yard run versus LSU. Also had one reception for 12 yards...Caught one pass for 17 yards in Florida's game versus Alabama... Saw time in Florida's win over Kentucky... Had one reception for 22 yards in his first-career start in Florida's victory over Tennessee...Saw action for the first time as a Gator and had a two-yard touchdown reception for his first career catch against USF in the fourth quarter to complete Florida's scoring.

**2009:** Dressed but did not see any game action against Charleston Southern, Troy, FIU, Alabama and Cincinnati.

PRIOR TO FLORIDA: As a junior, he completed 122-of-222 passes for 1,706 yards and 28 touchdowns...Threw only two interceptions...Also rushed for 370 yards and

eight touchdowns...Three-year starter for the New London Whalers...Known for his great size and incredible arm strength... Led New London to an undefeated regular season in 2007...Chose Florida over Connecticut, Oregon, Boston College and Maryland...Coached by Jack Cochrane... Ranked by Rivals as the 10th-best dual-threat quarterback and the second-best prospect from the state of Connecticut... Member of the ESPNU Top 150...Finalist for the 2008 Joe Montana High School Quarterback of the Year.

MAJOR: Social and Behavioral Sciences.

## REED'S CAREER HIGHS

Receiving Touchdowns: 1 (vs. USF, 2010) Receptions: 1 (6x, last vs. South Carolina, 2010)

Receiving Yards: 24 (at Tennessee, 2010)
Receiving TDs: 1 (at Tennessee, 2010)
Longest Reception: 22 (at Tennessee, 2010)

**Rushing Touchdowns:** 3 (Appalachian State, 2010)

Rushes: 16 (at Vanderbilt, 2010)
Rushing Yards: 84 (at Vanderbilt, 2010)
Longest Rush: 22 (at Vanderbilt, 2010)
Passing Att.: 19 (at Vanderbilt, 2010)
Completions: 11 (at Vanderbilt, 2010)
Longest Pass: 31 (at Vanderbilt, 2010)
Passing Yards: 130 (at Vanderbilt, 2010)
Passing TDs: 1 (3x, last vs. Appalachian State, 2010)

#### CAREER RECEIVING STATISTICS

Year	No.	Yds	Avg.	TDs	Long	
2010	6	79	13.2	1	22	
Totals:	6	79	13.2	1	22	

### CAREER RUSHING STATISTICS

Year	No.	Yds	Avg.	TDs	Long	
2010	77	328	4.3	5	22	
Totals:	77	328	4.3	5	22	

### CAREER PASSING STATISTICS

Year	Att	Cmp	Yds	Pct.	Int	TDs	LG	P.Eff.
2010	46	26	252	.57	1	3	31	119.71
Totals:	46	26	252	.57	1	3	31	119.71

# 31 RIGGS



Cornerback 5-9 • 180 Sophomore, 1L Fort Lauderdale St. Thomas Aquinas HS

CAREER: True sophomore who appeared in all 13 games as a freshman, starting three, totaling 18 tackles playing special teams and mostly backing up at cornerback.

2010: One of six true freshmen to play in all 13 games, while starting three (Kentucky, South Carolina, Penn State)...The only freshman to start on the punt and kickoff coverage teams all season...Usually the first corner to sub in on defense all season... Thirteen of his 18 tackles were solo and he had two pass breakups...Started at corner in the 2011 Outback Bowl win vs. Penn State, notching his first-career interception and making two tackles...Made one tackle on the road at FSU...Collected one tackle in the home win over Appalachian State... Registered two tackles in the road triumph at Vanderbilt, including one for a five-yard loss...Tallied a freshman game-high three solo tackles in the win over Georgia...Made his first career start in the win vs. Kentucky, recording a career-high four tackles and a pass breakup...Played gunner on the punt team and appeared at corner in the fourth quarter in the road victory vs. Tennessee... Registered one tackle and a pass breakup in the win over USF...Started on the kickoff coverage unit against Miami University and recorded two tackles.

PRIOR TO FLORIDA: Ranked a four-star prospect and No. 9 cornerback in the country by Scout.com...Participated in the 2010 Under Armour All-American Game... Recorded 25 tackles, picked off eight passes and batted down an Aquinas team record of 24 others during his senior season... Received Honorable Mention for defensive backs by the U.S. Army National All-Combine...Had 25 tackles and 8 interceptions during his junior season...Also ran track in high school...Chose Florida over Georgia, Notre Dame, Tennessee, and South Carolina...Coached by George F. Smith.

MAJOR: Social and Behavioral Sciences.

### RIGGS' CAREER HIGHS

Tackles: 4 (vs. Kentucky, 2010)

QB Sacks: None Forced Fumbles: None Fumble Recovery: None

Interceptions: 1 (vs. Penn State, 2010)

## CAREER DEFENSIVE STATISTICS

Year	UT-AT	TT	TBL	QBS	FF	FR	PD	INT
2010	13-5	18	1.0	0.0	0	0	2	1
Totals:	13-5	18	1.0	0.0	0	0	2	1





Center
6-4 • 295
RS-Junior, 2L
Louisville, KY
Trinity HS

CAREER: A redshirt junior offensive lineman that has seen action in 23 games for the Gators during his tenure on campus.

2010: Named to the 2010 Fall SEC Academic Honor Roll...Dressed in all of Florida's games and played in 10 (all but Miami University, Georgia and South Carolina)...Saw time at center in Florida's wins over Kentucky, Vanderbilt, Appalachian State and Florida State...Played on special teams in the goal-line package and field-goal team in Florida's victory over Tennessee... Saw his first action of the season in Florida's victory over USF.

2009: Played in a total of 13 games for the Gators his redshirt freshman season, only missing the Tennessee game...Saw snaps in the 2009 SEC Championship Game, as well as the 2010 Allstate Sugar Bowl versus Cincinnati...Saw action in his 11th game of the season against Florida State...Helped the Gators defeat FIU at home...Contributed to the Gators victory over Georgia in Jacksonville, while helping in UF's 27-3 win over Vanderbilt in Gainesville...Played in the Gators' wins over Arkansas, Mississippi State and Troy...Took six snaps on the last series in the win over Kentucky on the road...Dressed for UF's win over Tennessee, but did not see game action...Saw his first action as a Gator on the offensive line against Charleston Southern.

2008: Dressed for Florida's contests against Alabama in the 2008 SEC Championship Game and Oklahoma in the FedEx BCS National Championship Game, but did not see action for the Gators during the season due to an injured left knee...Took a medical redshirt

PRIOR TO FLORIDA: Versatile athlete along the line who projects to play either center or guard collegiately...Three-time AP first-team all-state honoree as a three year starting offensive tackle...Helped lead Trinity to three consecutive state titles... Anchored a line for an offense that averaged over 40 points and over 450 years of offense as a senior. Also was a two-year starting defensive end collecting seven tackles in an overtime victory in the Class 6A state final over St. Xavier as a senior...Honored as a co-winner of the Paul Hornung Award, sponsored by the Louisville Quarterback Club, presented to the state's top high school player...Two-time Kentucky High School first-team all state selection...Rivals.com three star recruit and No. 8 in the Kentucky Top 10...Three star prospect by Scout. com....Coached by Bob Beatty.

MAJOR: Finance.

# 37 SAMS



Running Back
5-11 • 215
RS-Freshman, SQ
St. Petersburg
St. Petersburg HS

CAREER: Enrolled at UF in Summer of 2010.

**2010:** Dressed in three games (Miami University, USF, Appalachian State), but did not see game action.

PRIOR TO FLORIDA: Rushed for over 1,000 yards junior and senior year and was All-State senior year...Led the county in scoring junior year...First-team All-County junior and senior year...Named Male Athlete of the year for St. Pete High School...Also participated in track and field sophomore and junior year...Graduated with a 4.4 G.P.A as an International Baccalaureatte student.

MAJOR: Chemical Engineering.

# 37 BRANDERS



Cornerback
5-9 • 185
RS-Freshman, SQ
Ocala
Carver HS

CAREER: Enrolled at UF in summer 2010 and walked on to the football team prior to the 2010 season.

**2010:** Named to the 2010 Fall SEC Academic Honor Roll...Dressed in three games (Miami University, USF, Appalachian State), but did not see game action.

MAJOR: Health Education and Behavior.

## JOSHUA SHAW



Safety 6-0 • 205 RS-Freshman, SQ Palmdale, Calif. Palmdale HS

CAREER: Appeared in one game as a true freshman after enrolling at UF in January of 2010.

2010: Did not dress in five of the last six games after dressing but not seeing game action in the previous five games...Saw action in the win over USF...Dressed but did not see game action in the season-opening win over Miami University.

PRIOR TO FLORIDA: Rated a four-star prospect and the No. 3 cornerback in the nation by Rivals.com...Was an outstanding two-way player at Palmdale, leading them a 10-3 record and the third round of the state playoffs in 2009 as a senior...Participant in the 2010 Under Armour All-American Game...Named a 2010 Parade High School All-American...Selected to the 2009 EA Sports All-America second-team defense... Named to the Top 150 Dream Team by

PrepStar Magazine...Recorded 50 tackles, two fumble recoveries, two blocked field goals and one interceptions as a senior...Also passed for 2,279 yards with 18 touchdowns and rushed for 921 yards with 14 touchdowns...As a junior, he totaled 40 solo tackles, six tackles-for-loss and four interceptions...He also had 27 receptions for 443 yards and 133 rushing yards on just five carries...Earned first-team All-CIF Southern Section, All-Golden League and first-team All-Los Angeles County in 2008...Chose Florida over LSU, Notre Dame, Ohio State, USC and Washington...Coached by Jeff Williams.

MAJOR: Social and Behavioral Sciences.

# 77 SILBERMAN



Guard
6-4 • 300
RS-Freshman, SQ
Orange Park
Fleming Island HS

**CAREER:** Enrolled at UF in January 2010 and has appeared in one game.

**2010:** Dressed for all 13 of Florida's games ... Saw first and only action as a Gator in the season opener versus Miami University.

PRIOR TO FLORIDA: A four-star recruit and eighth-ranked offensive tackle according to Rivals.com...Participant in the 2010 Under Armour All-American Game in Orlando...Named to the Top 150 Dream Team by PrepStar Magazine...Saw limited action at defensive end as a senior...Led Fleming Island to a 10-2 record in his senior season, advancing to the FHSAA Regional finals...As a junior, was named to the FSWA 4A All-State Second Team OL, All-Area First Team and First Team All-County...Chose Florida over Auburn, LSU and USC... Coached by Jeff Webb.

MAJOR: Social and Behavioral Sciences.

# 60 STEINMANN



Offensive Tackle 6-5 • 265 Senior, 2L Daytona Beach Spruce Creek HS

CAREER: Senior offensive lineman who has seen action in 18 games during his career as a Gator.

2010: Named to the 2010 Fall SEC Academic Honor Roll...Dressed in all 13 games in 2010...Saw time in 12 of Florida's 13 games, playing in all but the Miami University game...Played on special teams on Florida's field-goal unit.

2009: Named to the 2009 Fall SEC Academic Honor Roll for his 3.0 GPA in Political Science...Played in five games his sophomore season in 2009, including Charleston Southern, Troy, South Carolina, FIU and against Cincinnati in the 2010 All-State Sugar Bowl victory...Suited up for the 2009 SEC Championship Game versus Alabama and on Senior Day versus Florida State, but did not play...Also dressed for UF's SEC games versus Tennessee, Kentucky, LSU, Arkansas, Mississippi State, Georgia and Vanderbilt

**2008:** Saw his first career action as a Gator in the win over the Citadel...Named a Scout Team Player of the Week for his role in preparing the Gators for Hawaii.

PRIOR TO FLORIDA: Named first-team All-County as a senior...Chose Florida over Davidson and FAU.

MAJOR: Political Science.

# 19 STURGIS



Kicker
5-10 • 190
RS-Junior, 2L
St. Augustine
St. Augustine HS

CAREER: A senior kicker who enrolled at Florida in January of 2008...Named a semifinalist for the Lou Groza Award in 2009... Handled all kickoff duties in 2008-09 and was the team's primary placekicker in 2009 and at the start of 2010 before his injury...Is 24-for-34 on field goal attempts and 65-for-70 on PATs...Kicked a career-long 56-yard field goal against Georgia in 2009, the longest in the SEC that season.

2010: Named to the 2010 Fall SEC Academic Honor Roll...Was the primary placekicker in the first four games vs. Miami University, South Florida, Tennessee and Kentucky before suffering a back injury that sidelined him for the final nine games of the season...Was 2-for-4 on field goals this season and was 19-for-21 on extra points... Went 6-for-7 on extra points and had two touchbacks vs. Kentucky...Was perfect 4-for-4 on extra points and made his only field-goal attempt-a 44-yarder at Tennessee ...Converted all five extra points and was 1-of-2 on field goals vs. USF, while also recording a tackle after a kickoff...Converted 4-of-5 extra-point attempts against Miami University, but missed a 44-yarder in the third quarter.

2009: Named a semifinalist for the 2009 Lou Groza Award, given to the nation's top placekicker...Finished 22-for-30 on field goal attempts in 2009, including six-fornine beyond 40 yards...Made a career-long 56-yard field goal against Georgia, the longest field goal in the SEC on the season... Made two or more field goals in seven of eight SEC regular-season games this season, and added a pair against Alabama in the SEC title game...Booted a 40-yard field goal in the Sugar Bowl win over Cincinnati, making him 4-for-4 on the year between 40-49 yards...Was 2-for-2 on field goal attempts, connecting from 48 and 32 yards against Alabama in the SEC Championship Game.

Converted on his only PAT of the game and amassed 277 yards on four kickoffs (69.2 avg.) versus the Crimson Tide...Connected on a 37-yarder and amassed 433 yards on seven kickoffs while going 4-of-5 on PATs versus Florida State...Tallied 649 yards on 10 kickoffs (64.9 average) and was 8-of-8 on PATs, but missed a 53-yarder against FIU... Was 1-for-4 on field goals, connecting on a 32-yarder but missing from 52, 54 and 29 yards at South Carolina. Averaged 66.6 vards on kickoffs (333 yards on five kicks) and was 2-for-2 on PATs in the road win at South Carolina...Went 2-for-2 with field goals from 27 and 45 yards against Vanderbilt and also went 3-for-3 on extra points...Nailed a career-long 56-yard field goal in the first half against Georgia, while also connecting on a 44-yard attempt. It was the second-longest FG in school history. Amassed 546 yards on eight kickoffs (68.2) in with win...His 56-yarder against the Bulldogs was the longest field goal in the SEC on the season. He is the only Gator since 1984 to connect on two field goals over 51 yards in the same season...Connected a field-goal attempt from 27 yards and twice from 21, but missed a 37-yard attempt against Mississippi State. Tallied 451 yards on seven kickoffs (64.4 average) and was 2-for-3 on PATs in the road victory...Made the game-winning field goal in the closing seconds of the game versus Arkansas from 27 yards out. Also connected on 30 and 51-yard field-goal attempts. Was named the SEC Special Teams Player of the Week and the Lou Groza Placekicker "Star of the Week" for his efforts... Was 2-for-3 in field goal attempts, connecting from 28 and 32 yards, but missed from 20 at LSU. Also averaged 60.2 yards by amassing 241 yards on four kickoffs in the win...Remained perfect on the season with two field goals at Kentucky and was one of four kickers in the SEC who had not missed a FG this season to that point... Was 3-for-3 on his first-career field goal attempts and 2-for-2 on PATs against Tennessee...Collected nine kickoffs for 557 yards while also chipping in two extra-point attempts against Troy...Tallied 10 kickoffs for 642 yards in the Gators' win over Charleston Southern...Named to the SEC Academic Honor Roll in the fall of 2009.

**2008:** Handled the kickoff duties for the Gators, averaging 63.7 yards on 90 kicks this season, including 12 touchbacks...Kicked off six times for 412 yards, a 68.7 average, in the SEC Championship Game against

Alabama...Had a career-high 10 kickoffs in the win over The Citadel...Kicked off nine times against Kentucky, averaging 67.2 yards per kick, including three touchbacks...Was 2-for-2 on PAT attempts for the season.

PRIOR TO FLORIDA: Played in the Under-Armour High School All-American Game... First-team Class 3A all-state honoree at placekicker...Converted 13-of-25 field goal attempts his senior year and made 63-of-64 PAT's...Offensive Player of the Week in the Jacksonville area by the Florida Times-Union after connecting on 32, 37 and a 50-yard field goals...Booted field goals of 42, 40 and 46 yards against Ponte Vedra Beach (Nease)...Made 8-of-16 field goal attempts in junior year, but six misses were beyond 56 yards...Made 54 of 57 point-after attempts ... Named one of the most outstanding kickers by One-On-One Kicking...Averaged over 70 yards on kickoff distance at the kicking expo with Mike McCabe and kicked a long field goal of 55 yards...Also played forward on St. Augustine's soccer squad and competed for Julington Creek...Two-star recruit by Rivals.com and earned three-star status by Scout.com...Scout.com's No. 3 kicker nationally...Coached by Joey Wiles.

MAJOR: Sport Management.

### STURGIS' CAREER HIGHS

**FG Attempted:** 4 (3x-last at South Carolina, 2009)

**FG Made:** 3 (3x-last at. Miss. St., 2009)

**FG Long:** 56 (vs. Georgia, 2009)

**Kickoffs:** 10 (3x-last vs. FIU, 2009)

Kickoff Yards: 658 (vs. The Citadel, 2008)

Kickoff Average: 69.2, 4 kicks

(vs. Alabama, 2009)

## CAREER KICKING STATISTICS

Year	XPM	XPA	Pct.	FGA/M	Pct.	Lng	Pts.
2008	2	2	1.00	0/0	.000	_	2
2009	44	47	.936	22/30	.733	56	110
2010	19	21	.905	2/4	.500	44	25
Totals:	65	70	.929	24/34	.706	56	137

### CAREER KICKOFF STATISTICS

Year	No.	Yds	Avg	TB	OB	
2008	90	5733	63.7	12	8	
2009	99	6377	64.4	10	4	
2010	27	1765	65.4	4	2	
Totals:	216	13,875	64.2	26	14	

# 51 MICHAEL TAYLOR



Linebacker 5-11 • 220 RS-Freshman, SQ Atlanta, Ga. Westlake HS

**2010:** Did not see game action but dressed for the Miami University, South Florida, Kentucky and Mississippi State games.

PRIOR TO FLORIDA: Ranked a four-star prospect and No. 3 inside linebacker in the country by Rivals.com...Named the White Team MVP in the 2010 Under Armour All-American Game...Finished his junior season with 160 tackles, 20 tackles for loss, eight fumbles caused, five sacks and three fumbles recovered...Earned All-League Honors...Chose Florida over LSU, Miami, Stanford, Tennessee and Virginia Tech... Coached by Gregory Minnis

MAJOR: Social and Behavioral Sciences.

# 6 DEONTE THOMPSON



Wide Receiver 5-11 • 200 RS-Senior, 3L Belle Glade Glades Central HS

CAREER: Redshirt senior wide receiver who has appeared in 39 games with 24 career starts, including 12 starts (all except Appalachian State) in 2010...Has 80 receptions for 1,182 yards (14.8 avg.) and eight touchdowns in his three seasons of play for the Gators...Participated with the men's track and field team in the spring of 2008.

2010: Appeared in all 13 games, starting all but the Appalachian State game...Led Florida with 38 catches for 570 yards (15.0 avg.) and scored once...27 of his 38 receptions were for a first down, a 73.7% reception average...Had two receptions for 22 yards against Penn State in the Outback Bowl, including a 16-yard reception that set the Gators up for a Chas Henry field goal in the third quarter...Recorded his first career 100-yard receiving performance against Appalachian State, including a 44-yard reception and four grabs for first down. Tied career best with six receptions and had exactly 100 yards...Had one reception for 20 yards against South Carolina...Recorded his only touchdown of the season with a 31-yard grab from Jordan Reed at the beginning of the second quarter against Vanderbilt, while also contributing another snatch for eight yards later in the game... Recorded two receptions for 36 yards, both for first down, including a clutch 21-yard snag on 3rd-and-19 to set the Gators up on the UGA2 for Jeff Demps' two-yard touchdown rush, giving the Gators a 14-7 lead... With his 36 yards against Georgia, became the 27th receiver in school history to amass 1,000 career receiving yards...Had two catches for 25 yards against Mississippi State, including one for a first down...Had two receptions for 20 yards against LSU...Had three receptions for a game-high 60 yards against Alabama, including a 24-yard catch in the first quarter...Had five receptions for 86 yards against Kentucky...Caught a

team-high four passes and led UF with 55 yards against Tennessee...Three of his four receptions against Tennessee were for first downs...Had a career game versus USF with six receptions for 83 yards, all for first downs...Caught three passes, all for first downs, for 24 yards in Florida's season opener versus Miami University.

2009: Started in all 12 games that he appeared in, after being forced to miss games versus Tennessee and Kentucky due to injury...Finished the season ranked third on the team with 343 receiving yards in 2009, with four of his 24 catches accounting for touchdowns...Matched his career high with five receptions for 63 yards, including one seven-yard touchdown reception in the corner of the endzone, in the Gators' Sugar Bowl win over Cincinnati... Tallied 22 yards on two receptions in the SEC Championship game versus Alabama...Had two catches for 13 yards in the regular season finale versus Florida State...Led the team and set a career mark in receptions (five) and receiving yards (66) against FIU...Grabbed a 16-yard pass from Tim Tebow as the Gators defeated Vanderbilt, 27-3, in Gainesville...Matched a career high with three catches for 17 yards against Georgia...Collected one catch versus Arkansas, a career-long 77-yard touchdown grab to give the Gators a 13-10 lead in the third quarter...His first two receptions of the 2009 season were for touchdowns, the first off a six-yard pass from Tebow in the first quarter and the second off a 33-yard toss from Tebow in the second against Troy... Returned to the lineup at LSU after suffering a hamstring injury and had two receptions for 11 yards...Made his first-career start in the Gators' win over Charleston Southern.

2008: Appeared in every game for the Gators...Also appeared on special teams as a member of the punt block unit and hands' team...Ranked fourth on the squad with 269 receiving yards...Collected 18 receptions, averaging 14.9 yards per catch... Scored his first-career touchdown on a seven-yard pass from John Brantley in the win over Georgia...Also added receiving touchdowns against South Carolina and The Citadel...Had a career-high three receptions against Georgia, South Carolina and The Citadel...Had a career night against South Carolina, amassing 66 receiving yards, including a 46-yard touchdown reception which was the longest catch of the night... Recovered a fumble on a blocked punt versus Kentucky.

**2007:** Redshirted and did not see any action ...Dressed for all 13 games during the season.

PRIOR TO FLORIDA: An explosive wide receiver who helped lead Glades Central to the Class 3A state championship in 2006 with 30 receptions for 504 yards and eight touchdowns...Rushed for 82 yards and two touchdowns, including a 22-yard run, in the state title game...Sat out five games during his senior season due to a foot injury...Was selected as a U.S. Army All-American... Rated the third-best wide receiver prospect byScout.com...NamedtheSouthFloridaSun-Sentinel's High School Athlete of the Year... Was a Class 3-A all-state selection...Had 35 receptions for 767 yards, averaging 21.9 yards per catch, as a junior...Also had 12 kick returns for 515 yards and two touchdowns, averaging 42.9 yards per return... Caught 21 passes for 375 yards and six touchdowns as a sophomore...Ran the 100 and 200 meters for the track & field team... Chose Florida over Miami (Fla.), Ohio State and Southern Cal...Coached by Willie

MAJOR: Humanities and Letters.

### THOMPSON'S CAREER HIGHS

Receptions: 6 (2x, Appalachian State, 2010) Receiving Yards: 100 (Appalachian State, 2010)

Receiving TDs: 2 (Troy, 2009)

**Longest Reception:** 77 (Arkansas, 2009)

### CAREER RECEIVING STATISTICS

Year	No.	Yds	Avg.	TDs	Long	
2008	18	269	14.9	3	46	
2009	24	343	14.3	4	77	
2010	38	570	15.0	1	44	
Totals:	42	R12	14 6	7	77	

## **Defensive End** 6-7 • 250 RS-Freshman, SO Miami Rooker T. Washington HS

2010: Dressed in Florida's games vs. Miami University and USF, but did not play and took a redshirt for his freshman season.

PRIOR TO FLORIDA: Ranked a four-star prospect and No. 7 weakside defensive end in the country by Rivals.com...Recorded 77 tackles, 14 sacks and two interceptions during his junior season...Named FSWA 4A Second Team All-State in 2008...Recorded 95 tackles, a league high of 22 sacks, picked off two passes and batted down a school record 15 passes during his senior season... Earned All-League honors in 2009... Participated in the 2009 Aloha Prep Bowl... Also played track and basketball in high school...Chose Florida over LSU, Florida State, Purdue, Georgia, Miami, Michigan, Tennessee and USC...Coached by Earl Tillman.

MAJOR: Social and Behavioral Sciences.

# ATKINS



5-11 • 195 Sophomore, 1L Cape Coral Cape Coral HS

CAREER: Appeared in 10 games as a true freshman after enrolling at UF in January of 2010.

2010: Saw action in all but three games this season (Tennessee, Mississippi State, Georgia), mostly as a gunner on punt returns ... Notched a career-high three tackles in the 2011 Outback Bowl victory over Penn State...Tallied two tackles in the home win over Appalachian State, playing on punt return coverage all game and cornerback in the second half...Registered his first tackle since the Kentucky game in the road win at Vanderbilt...Recorded one tackle in the home victory vs. Kentucky...Dressed but did not see action in the road win against Tennessee...Recorded his first career tackle and pass breakup in the win over USF...Saw action against Miami University in the season opener.

PRIOR TO FLORIDA: A dual threat who played quarterback and defensive back at Cape Coral...The No. 4 cornerback prospect according to Scout.com...Participant in the 2010 U.S. Army All-American Bowl in San Antonio...Named to the Top 150 Dream Team by PrepStar Magazine...Led Cape Coral to an 11-1 record in his senior season, advancing to the FHSAA 4A Regional semifinals...Passed for 1,230 yards and 13 touchdowns as a senior and rushed for 928 yards with 10 touchdowns...Also had 29 receptions for 461 yards and five TDs...Named the Florida Athletic Coaches Association District 16 Player of the Year in 2009...Tallied 71 total tackles with 36 solo, three interceptions and a fumble recovery a junior, while also rushing for 329 yards and five touchdowns and passing for 419 yards and another five touchdowns as a part time quarterback...Named All-Area first-team and FSWA 5A second-team All-State in 2008...Ran track at Cape Coral and advanced to the 4A Track Championships in the 4x100 relay...Chose Florida over Alabama, Duke, Florida State, Miami, Tennessee and Wake Forest...Coached by Mike Goebbel.

MAJOR: Social and Behavioral Sciences.

### WATKINS' CAREER HIGHS

Tackles: 3 (vs. Penn State, 2010) **OB Sacks:** None

Forced Fumbles: None Fumble Recovery: None **Interceptions:** None

## CAREER DEFENSIVE STATISTICS

Year	UT-AT	TT	TBL	QBS	FF	FR	PD	INT
2010	5-3	8	0.0	0.0	0	0	1	0
Totals:	5-3	8	0.0	0.0	0	0	1	0

# **LSON**



Guard 6-3 • 325 RS-Senior, 2L St. Augustine Nease HS

CAREER: Redshirt senior offensive lineman who has played in 26 games at Florida, including five starts.

2010: Did not play in Florida's last 10 games, as he was sidelined with a left knee injury...Dressed in the Gators' games versus Tennessee, LSU and Mississippi State... Made the start at left guard versus the Miami RedHawks and also saw time against USF.


2009: Played in all 14 of UF's games his redshirt sophomore season, and secured four starts versus Charleston Southern, Trov, Tennessee and Arkansas...Contributed to Florida's 51-24 2010 Allstate Sugar Bowl victory in New Orleans, La., as the Gators finished the 2009 season 13-1...Played in the 2009 SEC Championship Game versus Alabama...Helped the Gators defeat FIU at home...Contributed to Florida's win over Georgia in Jacksonville, as well as in the win over Vanderbilt...Made the start at left guard as Florida rolled on to defeat Arkansas 23-20 on Homecoming...Took 33 snaps on the road in Lexington as the Gators defeated UK, 41-7...Contributed to Florida's offensive efforts in the win over Tennessee, taking 49 snaps on the line...Started at left guard in UF's win over Troy, taking 51 snaps and grading out at 80 percent in the 56-6 victory...Made his first career start as a Gator, securing the left guard position in the first game and victory of the 2009 season against Charleston Southern, where he graded out at 86 percent and recorded one knock down.

2008: Dressed for all 14 games and saw action in 10 as a Gator during Florida's 2008 SEC and 2008 BCS title runs...Played against Hawaii, Arkansas, LSU, Kentucky, Georgia, Vanderbilt, South Carolina, The Citadel, Florida State and Alabama... Graded out a Champion for the first time during the season for his effort against The Citadel, checking in at 82 percent.

**2007**: Did not see action as a redshirt, but dressed for four games (Western Kentucky, Troy, Tennessee, Michigan).

PRIOR TO FLORIDA: Rated the No. 1 offensive guard and No. 2 overall prospect by Rivals.com...Rated second among offensive guards according to Scout.com...Rated 44th on the ESPN150 list...The Scout.com five-star offensive guard chose Florida over Southern California and Notre Dame...In 2006, he was chosen as a U.S. Army All-American...A member of the Class 4A allstate team after leading Nease to a 14-1 record with district and regional championship wins...Helped Nease win the state championship in 2005 by collecting 69 pancakes and 51 downfield blocks...Also played basketball for Nease and was a state weightlifting qualifier in '06...High school coach was Craig Howard.

MAJOR: Social and Behavioral Sciences.



CAREER: A redshirt junior offensive lineman that has seen action in 16 games during his career as a Gator.

**2010:** Suffered a knee injury and was sidelined for Florida's last 10 games...Saw time on the offensive line and on Florida's fieldgoal unit in the season opener and in UF's victory over USF.

2009: Named to the 2009 Fall SEC Academic Honor Roll for his work in the classroom, earning a 3.23 GPA as a recreation and event management major...Played in 13 games his redshirt freshman season on campus, only missing the 2010 Allstate Sugar Bowl versus Cincinnati...Played in the 2009 SEC Championship Game against Alabama...Saw action in every game season on the offensive line and as a member of UF's special teams units...Contributed to UF's 62-3 win over FIU in Gainesville...Helped UF to its eighth and ninth wins of the season over Georgia in Jacksonville and Vanderbilt in Gainesville...Saw playing time in Florida's 23-20 victory over Arkansas on Homecoming, as well as on the road at Mississippi State in Starkeville...Played in the final series on the road at Kentucky as the Gators defeated the Cats, 41-7...Contributed to UF's offensive efforts in the first win of the SEC season over Tennessee...Also helped in the Gators' win over Troy the second game of the season where he took 20 snaps...Saw action in the home opener against Charleston Southern, his second career game playing as a Gator.

2008: Dressed for seven games during the season, including Hawaii, Miami, LSU, Kentucky, South Carolina, Alabama and Oklahoma...Made his career debut at Florida in the season-opener against Hawaii, his only game action of the season...Named a Scout Team Player of the Week for his role in preparing the team for the Hawaii Warriors.

PRIOR TO FLORIDA: Three-year varsity starter on both sides of the ball for the Tigers...Totaled 120 pancake blocks, did not allow any sacks since his sophomore season and committed zero holding penalties...Listed third according to St. Louis Dispatch Super 30 recruits...Three-time all-area selection...An all-conference selection as a sophomore and unanimous all-area and all-conference selection as a junior... Received his first scholarship offer as a sophomore...Coached by Tim Dougherty.

MAJOR: Recreation and Event Management.

# 2011 Signees

## JACOBY BRISSETT

## QUARTERBACK 6-5 • 225 WEST PALM BEACH • DWYER H.S.

PRIOR TO FLORIDA: A four-star prospect by both Rivals.com and Scout.com... The No. 75 prospect in the nation at any position and the No. 3 quarterback...Participated in the 2011 U.S. Army All-American Bowl...Helped Dwyer to a 12-2 record and the state 4A semifinals as a senior...Named to the 2010 All-Area Team by the Palm Beach Post...Joins trio of Dwyer players Gerald Christian, Robert Clark and Matt Elam who were 2010 freshmen and all saw the field significantly in their first season... Chose Florida over many schools, including Miami, Washington, Wisconsin, Alabama, Florida State, LSU and Notre Dame... Coached by Jack Daniels.

## CLAY BURTON

## DEFENSIVE END 6-4 • 252 VENICE • VENICE H.S.

Enrolled at UF in January of 2011...PRIOR TO FLORIDA: A three-star prospect rated the No. 35 linebacker according to Rivals. com...Ranked the No. 19 weakside defensive end in the country by Rivals.com... Finished his junior season with 80 tackles and 13 sacks...Participated in the Offense-Defense All-American Bowl...Chose Florida over LSU, Mississippi, Tennessee, Notre Dame and West Virginia among others... Coached by John Peacock.

## KYLE CHRISTY

PUNTER
6-2 • 195
BROWNSBURG, IND. •
BROWNSBURG H.S.

Enrolled at UF in January of 2011...PRIOR TO FLORIDA: A three-star prospect rated the No. 2 punter nationally according to Scout.com...Completed 31 of 37 extra points and five of eight field goals with a long of 45 yards his junior year...Participated in the Offense-Defense All-American Bowl in 2010...Named AP Indiana 5A All-State Honorable Mention...Chose Florida over LSU...Coached by Brett Comer.

## JEFF DRISKEL

## QUARTERBACK 6-4 • 235 OVIEDO • HAGERTY H.S.

Enrolled at UF in January of 2011... PRIOR TO FLORIDA: Maxwell Football Club National High School Player of the Year...Gatorade Florida Player of the Year...Rated the No. 1 quarterback nationally according to Scout.com and Rivals. com...Threw for a career 4,844 passing yards and 36 touchdowns and helped lead the Huskies to their first winning season in their fourth year as a varsity program... Had 1,819 yards and 15 touchdowns passing, 1,333 rushing yards with 20 touchdowns and caught two touchdown passes his senior year...Threw for 1,427 yards with 11 touchdowns and ran for 170 yards with five touchdowns his junior year... Participated in the Under Armour High School All-American Game in 2011... Chose Florida over Alabama, Auburn, LSU, Tennessee, Virginia Tech, Mississippi and Clemson, among others...Coached by Nate Gierke.

## JABARI **GORMAN**

## SAFETY 5-11 • 170 MIAMI • MONSIGNOR PACE H.S.

PRIOR TO FLORIDA: A four-star recruit, ranked the No. 10 safety in the nation by Rivals.com...Rated No. 86 on the ESPNU 150 list...Ranked in Rivals250 national list...Helped lead Monsignor Pace into the Class 2B regional final before suffering its only loss of the season (10-1)...Competed in the 2011 Under Armour All-American Game...A second-team all-state defensive back in the 2B classification...Also played running back in high school...Chose Florida over many schools, including Florida State, Iowa, LSU, Miami, Nebraska, Ohio State, South Carolina, Tennessee and Wisconsin...Coached by Alvin Slaughter.

## CHRIS **JOHNSON**

## SAFETY 5-10 • 198 OCALA • TRINITY CATHOLIC

PRIOR TO FLORIDA: A three-star recruit by Rivals.com and Scout.com... Rated in the Rivals.com Florida Postseason Top 100...Helped Trinity Catholic to a 14-0 record and the 2B state champion-ship as a senior...Chose Florida over Louisville, Memphis, South Carolina and Vanderbilt...Coached by John Brantley III

## TOMMY **JORDAN**

GUARD 6-5 • 297 RIDGEFIELD, CONN. • RIDGEFIELD H.S.

PRIOR TO FLORIDA: A three-star recruit by Rivals.com and Scout.com... The No. 2 prospect in Connecticut... Helped Ridgefield to a 7-3 record as a senior...Chose Florida over Boston College, California, Duke, Rutgers and Wisconsin...Coached by Kevin Callahan.

## **HUNTER JOYER**

RUNNING BACK 6-0 • 237 WESLEY CHAPEL • WESLEY CHAPEL H.S.

PRIOR TO FLORIDA: The No. 1-rated fullback in the nation by Rivals.com and Scout.com...Ranked in the Florida Postseason Top 100 by Rivals.com... Chose Florida over UConn, Louisville, Miami, USF, Stanford and Texas A&M... Coached by Ben Alford.

## A.C. **LEONARD**

TIGHT END
6-2 • 245
JACKSONVILLE •
UNIVERSITY CHRISTIAN H.S.

Enrolled at UF in January of 2011... PRIOR TO FLORIDA: A four-star prospect and No. 5 tight end nationally according to Rivals.com...Member of the

ESPNU 150 class and Rivals100 class... Averaged 20 yards-per-catch as a tight end...On defense, he recorded 21 sacks and 60 tackles with 10 for a loss... Also had two blocked punts, one blocked extra point, five forced fumbles and one fumble recovery...Participated in the Under Armour High School All-American Game... Chose Florida over Alabama, Miami, Nebraska, UCF and FIU... Coached by Heath Nivens.

## LOUCHEIZ **PURIFOY**

CORNERBACK 6-0 • 171 PENSACOLA • PINE FOREST H.S.

PRIOR TO FLORIDA: A four-star prospect and the No. 11 cornerback in the nation, according to Rivals.com...Also among Rivals.com's top 150 national recruits and top 25 prospects in Florida... Helped Pine Forest to a 10-3 record and an appearance in the Class 4A regional semifinals...Chose Florida over Alabama, Auburn and Miami...Coached by Matt Brunson.

## MARCUS ROBERSON

CORNERBACK
6-1 • 175
FT. LAUDERDALE •
ST. THOMAS AQUINAS

PRIOR TO FLORIDA: Ranked a four-star recruit by Rivals.com and Scout. com...The No. 2 cornerback and the No. 37 overall player in the nation and the No. 11 player in the state of Florida, according to Rivals.com...Helped lead St. Thomas Aquinas to a 15-0 record, a 5A state championship and the No. 3 national ranking in the USA Today Super 25...Chose Florida over Texas Tech, Auburn and USC...Coached by George Smith.

## DE'ANTE "POP" **SAUNDERS**

CORNERBACK 5-9 • 190 DELAND • DELAND H.S.

Enrolled at UF in January of 2011...PRIOR TO FLORIDA: Rated a three-star prospect according to Scout.com and Rivals.com...In 2010, the 6A Florida Athletic Coaches Association Player of the Year for Seminole

and Volusia counties...In his junior year, ran for 1,634 yards and 23 touchdowns...As a kick returner, had 580 yards and three touchdowns and led the Bulldogs on both sides of the ball to 6A state title game in his junior vear...First-team All-State defensive back for 6A classification and named All-Central Florida Defensive Player of the Year by the Orlando Sentinel in 2009...Participated in Under Armour High School All-American Game in 2011...Chose Florida over South Carolina, Mississippi, Clemson, Cincinnati, USF and FIU... Coached by Kevin Pettis.

## VALDEZ **SHOWERS**

CORNERBACK
5-11 • 192
MADISON HEIGHTS, MICH. •
MADISON H.S.

PRIOR TO FLORIDA: Rated a four-star prospect by Scout.com, which ranks him the No. 13 cornerback available...Picked Florida because of great football and great academics...Named the Gatorade Player of the Year for Michigan and earned first-team all-state and all-conference honors...The Detroit News' Player of the Year...Played defensive back and running back...Recorded three interceptions and two fumble recoveries...He also rushed for 2,024 yards and 29 touchdowns as a senior and added 18 receptions for 257 yards and three touchdowns... As a junior, rushed for 1,572 yards and 20 touchdowns...Helped Madison Heights reach the regional finals in his junior and senior years...Chose Florida over Auburn, Iowa, Michigan, Michigan State and Wisconsin...Coached by Drake Wilkins.

## GRAHAM **STEWART**

LINEBACKER 6-1 • 216 MIDDLETOWN, CONN. • XAVIER H.S.

PRIOR TO FLORIDA: A Scout.com and Rivals.com four-star recruit, named the top prospect in Connecticut by Rivals.com... Led Xavier to a 13-0 record and a state championship...Chose Florida over Boston College, UConn, Iowa, Syracuse and Temple...Coached by Sean Marinan.

## JA'JUAN STORY

WIDE RECEIVER
6-3 • 196
BROOKSVILLE • NATURE COAST
TECHNICAL H.S.

PRIOR TO FLORIDA: Ranked as a four-star recruit by Rivals.com and Scout. com...Rated the No. 6 wide receiver by ESPN.com...Ranked No. 43 on the ESPNU Top 150 list...Competed in the 2011 Under Armour All-American Game...Also played quarterback in high school...Rushed for 847 yards and 12 touchdowns, passed for 427 yards and three touchdowns and caught seven passes for 123 yards and two touchdowns during his senior year...Chose Florida over Georgia, Ohio State, Oregon and USF... Coached by Mark Nash.

## TRIP **THURMAN**

GUARD 6-6 • 302 DOVER, DEL. • DOVER H.S.

PRIOR TO FLORIDA: A four-star recruit by Rivals.com, which rates him the No. 13 prospect at his position in the nation and the top recruit from Delaware...A first-team All-Cape Henlopen Conference performer on both sides of the ball... Chose Florida over Boston College, South Carolina, Rutgers, Maryland and Clemson...Coached by Carlton Brown.

## TEVIN **WESTBROOK**

DEFENSIVE END
6-5 • 268
COCONUT CREEK •
NORTH BROWARD PREP

PRIORTOFLORIDA: A Rivals.com three-star prospect...Helped North Broward Prep to a 6-3 record his senior year...Also played basketball in high school...Chose Florida over UConn, North Carolina, Purdue and USF...Coached by Rex Nottage.

## 2010 Season Stats

## Florida Overall Team Statistics All Games

TEAM STATISTICS	UF	OPP
SCORING	388	277
Points Per Game	29.8	21.3
FIRST DOWNS	247	231
Rushing	108	104
Passing	122	107
Penalty	17	20
RUSHING YARDAGE	2165	1698
Yards gained rushing	2580	1964
Yards lost rushing	415	266
Rushing Attempts	504	481
Average Per Rush	4.3	3.5
Average Per Game	166.5	130.6
TDs Rushing	31	14
PASSING YARDAGE	2396	2287
Comp-Att-Int	230-381-12	200-372-22
Average Per Pass	6.3	6.1
Average Per Catch	10.4	11.4
Average Per Game	184.3	175.9
TDs Passing	12	17
TOTAL OFFENSE	4561	3985
Total Plays	885	853
Average Per Play	5.2	4.7
Average Per Game	350.8	306.5
KICK RETURNS: #-Yards	53-1392	63-1266
PUNT RETURNS: #-Yards	33-302	13-109
INT RETURNS: #-Yards	22-538	12-116
KICK RETURN AVERAGE	26.3	20.1
PUNT RETURN AVERAGE	9.2	8.4
INT RETURN AVERAGE	24.5	9.7
FUMBLES-LOST	34-15	18-7
PENALTIES-Yards	101-745	75-557
Average Per Game	57.3	42.8
PUNTS-Yards	51-2253	73-2991
Average Per Punt	44.2	41.0
Net punt average	40.9	35.2
TIME OF POSSESSION/Game	28:36	31:24
3RD-DOWN Conversions	64/170	71/187
3rd-Down Pct	38%	38%
4TH-DOWN Conversions	17/33	6/10
4th-Down Pct	52%	60%
SACKS BY-Yards	21-115	24-144
MISC YARDS	0	-27
TOUCHDOWNS SCORED	52	33
FIELD GOALS-ATTEMPTS	9-15	16-18
ON-SIDE KICKS	0-0	0-0
RED-ZONE SCORES		(33-40) 82%
RED-ZONE TOUCHDOWNS	(41-58) 71% (35-58) 60%	(22-40) 55%
PAT-ATTEMPTS		
ATTENDANCE	(47-51) 92% 633579	(29-30) 97% 320448
	7/90511	4/80112
Games/Avg Per Game Neutral Site Games	//70)11	
redutal Site Gaines		2/72509

SCORE BY QUART	TERS 1st	2nd	3rd	4th	OT	Total
Florida	56	135	95	99	3	388
Opponents	48	92	65	72	0	277

## Florida Overall Individual Statistics All Games

RUSHING	gp	att	gain	loss	net	avg	td	lg	avg/g
Demps, J.	11	92	591	40	551	6.0	3	72	50.1
Rainey, C.	8	51	384	18	366	7.2	2	51	45.8
Burton, T.	13	75	356	7	349	4.7	11	51	26.8
Reed, J.	12	77	359	31	328	4.3	5	22	27.3
Gillislee, M.	12	58	329	4	325	5.6	7	43	27.1
Moody, E.	10	66	290	25	265	4.0	0	22	26.5
Hines, O.	13	12	154	2	152	12.7	2	36	11.7
Brown, M.	2	3	23	0	23	7.7	0	13	11.5
Debose, A.	10	1	9	0	9	9.0	0	9	0.9
Henry, C	13	2	8	0	8	4.0	0	4	0.6
Beemer, G.	1	3	4	0	4	1.3	1	3	4.0
Clark, R.	11	1	0	2	-2	-2.0	0	0	-0.2
TEAM	5	11	0	102	-102	-9.3	0	0	-20.4
Brantley, J.	13	52	73	184	-111	-2.1	0	12	-8.5
Total	13	504	2580	415	2165	4.3	31	72	166.5
Opponents	13	481	1964	266	1698	3.5	14	33	130.6
PASSING	gp	effic	com	ıp-att-iı	nt pct	yds	td	lg	avg/g
Brantley, I.	13	116.36	200	0-329-10	60.8	206	1 9	51	158.5

<b>FA33INU</b>	gp	епіс	comp-att-int	pct	yas	ta	ıg	avg/g
Brantley, J.	13	116.36	200-329-10	60.8	2061	9	51	158.5
Reed, J.	12	119.71	26-46-1	56.5	252	3	31	21.0
Burton, T.	13	149.53	4-6-1	66.7	83	0	42	6.4
Total	13	117.29	230-381-12	60.4	2396	12	51	184.3
Opponents	13	108.66	200-372-22	53.8	2287	17	63	175.9
DECEIVING			1		. 1	- 1		,

RECEIVING	gp	no.	yds	avg	td	lg	avg/g
Thompson, D.	13	38	570	15.0	1	44	43.8
Burton, T.	13	32	210	6.6	1	21	16.2
Moore, C.	13	27	349	12.9	1	51	26.8
Rainey, C.	8	25	216	8.6	3	40	27.0
Hammond, F.	11	22	276	12.5	2	39	25.1
Hines, O.	13	20	281	14.1	1	42	21.6
Demps, J.	11	18	116	6.4	0	40	10.5
Debose, A.	10	10	96	9.6	0	26	9.6
Clark, R.	11	7	69	9.9	1	20	6.3
Reed, J.	12	6	79	13.2	1	22	6.6
Gillislee, M.	12	6	17	2.8	0	13	1.4
Williams, J.	8	5	53	10.6	0	19	6.6
Patton, S.	10	4	27	6.8	0	12	2.7
Alli, S.	12	3	17	5.7	0	9	1.4
Moody, E.	10	3	9	3.0	0	6	0.9
Postell, J.	2	2	16	8.0	0	10	8.0
Brantley, J.	13	2	-5	-2.5	1	5	-0.4
Total	13	230	2396	10.4	12	51	184.3
Opponents	13	200	2287	11.4	17	63	175.9

* *						
PUNT RETURNS	no.	yds	avg	td	lg	
Jenkins, Ja.	18	150	8.3	0	33	
Rainey, C.	9	67	7.4	0	15	
Hammond, F.	2	0	0.0	0	0	
Debose, A.	1	4	4.0	0	4	
Patton, S.	1	56	56.0	1	42	
Watkins, J.	1	-2	-2.0	0	0	
Elam, M.	1	0	0.0	0	0	
McCray, L.	0	27	0.0	1	27	
Total	33	302	9.2	2	42	
Opponents	13	109	8.4	1	41	

Opponents	13	109	0.4	1	41	
INTERCEPTIONS	no.	yds	avg	td	lg	
Black, A.	5	171	34.2	1	80	
Jenkins, Ja.	3	68	22.7	1	67	
Bostic, J.	3	9	3.0	0	10	
Brown, J.	3	56	18.7	1	52	
Hill, W.	2	102	51.0	0	89	
Jenkins, Je.	1	47	47.0	0	47	
Trattou, J.	1	35	35.0	1	35	
Hicks, B.	1	14	14.0	0	14	
Riggs, C.	1	0	0.0	0	0	
Evans, I.	1	36	36.0	0	36	
Jenkins, M.	1	0	0.0	0	0	
Total	22	538	24.5	4	89	
Opponents	12	116	9.7	1	35	

KICK RETURNS	no.	yds	avg	td	lg
Debose, A.	21	587	28.0	2	99
Demps, J.	8	260	32.5	0	54
Rainey, C.	7	162	23.1	0	45
Patton, S.	7	196	28.0	0	48
Gillislee, M.	6	148	24.7	0	50
Green, W.	3	19	6.3	0	11
Powell, R.	1	20	20.0	0	20
Total	53	1392	26.3	2	99
Opponents	63	1266	20.1	0	51

<b>FUMBLE RETURNS</b>	no.	yds	avg	td	lg
Sanders, T.	1	45	45.0	1	45
Black, A.	1	3	3.0	0	3
Jenkins, Je.	1	10	10.0	0	10
Total	3	58	19.3	1	45
Opponents	1	8	8.0	0	6

				PA	Γ				
SCORING	td	fg	kick	rush	rcv	pass	dxp	saf	pts
Burton, T.	12		_						72
Henry, C	_	7-11	28-29	_	_	_	_	_	49
Gillislee, M.	7	_	_	_	_	_	_	_	42
Reed, J.	6	_	—	_	_		_		36
Rainey, C.	5	_	_	_	_	_	_	_	30
Sturgis, C		2-4	19-21	_	_	_	_		25
Demps, J.	3	_	_	_	_	_	_	_	18
Hines, O.	3	_	_	_	_	_	_	_	18
Hammond, F.	2	_	_	_	1	_	_	_	14
Debose, A.	2	_	_	_	_	_	_		12
Beemer, G.	1	_	_	—	_		_		6
McCray, L.	1	_	_	_	_	_	_	_	6
Clark,Ř.	1	_	_	_	_	_	_	_	6
Moore, C.	1	_	_	_	_	_	_	_	6
Brantley, J.	1	_	_	_	_	1-1	_	_	6
Thompson, D.	1	_	_	_	_	_	_	_	6
Trattou, J.	1	_	_	_	_	_	_	_	6
Brown, J.	1	_	_	_	_	_	_		6
Jenkins, Ja.	1	_	_	_	_	_	_	_	6
Patton, S.	1	_	_	_	_	_	_	_	6
Black, A.	1	_	_	_	_	_	_	_	6
Sanders, T.	1	_	_	_	_	_	_	_	6
Brust, Z.			0-1						0
Total	52	9-15	47-51	_	1	1-1	_	_	388
Opponents	33	16-18	29-30	1-2	_	0-1	_	_	277

FIELD GOALS	fg	pct.	1-19	20-29	30-39	40-49	50-99	lg	blk
Sturgis, C	2-4	50.0	0-0	1-1	0-1	1-2	0-0	44	0
Henry, C	7-11	63.6	0-0	2-3	4-5	1-3	0-0	47	0
PUNTING	no.	yds	avg	lg	tb	fc i	20 50	)+	blk
Henry, C	50	2253	45.1	1 75	3	14	18 16	ó	0
TEAM	1	0	0.0	0	0	0 (	0		1
Total	51	2253	44.2	2 75	3	14	18 16	ó	1
Opponents	73	2991	2991 41.		60 6		21 12	2	3

KICKOFFS	no.	yds	avg	tb	ob	retn net	ydln
Sturgis, C	27	1765	65.4	4	2		
Brust, Z.	26	1562	60.1	1	1		
Henry, C	11	669	60.8	0	1		
Phillips, B.	9	572	63.6	0	0		
Total	73	4568	62.6	5	4	20.1 43.9	26
Opponents	60	3690	61.5	5	2	26.3 36.6	33

FG SEQUENCE	Florida	Opponents
Miami	44	(33),(31),(31),(33)
USF	39,(22)	_
Tennessee	(44)	(49)
Kentucky	_	35
Alabama	(39),(21)	(28)
LSU	25	(45),(39)
Mississippi State	38,42	(31),40
Georgia	42,(34),(37)	(28)
Vanderbilt	_	
South Carolina	_	(49),(47),(41)
Appalachian State	_	(33)
Florida State	_	(38)
Penn State	(30),(47),(20)	(20)

Numbers in (parentheses) indicate field goal was made.

<b>TOTAL OFFENSE</b>	g	plays	rush	pass	total	avg/g
Brantley, J.	13	381	-111	2061	1950	150.0
Reed, J.	12	123	328	252	580	48.3
Demps, J.	11	92	551	0	551	50.1
Burton, T.	13	81	349	83	432	33.2
Rainey, C.	8	51	366	0	366	45.8
Gillislee, M.	12	58	325	0	325	27.1
Moody, E.	10	66	265	0	265	26.5
Hines, O.	13	12	152	0	152	11.7
Brown, M.	2	3	23	0	23	11.5
Debose, A.	10	1	9	0	9	0.9
Henry, C	13	2	8	0	8	0.6
Beemer, G.	1	3	4	0	4	4.0
Clark, R.	11	1	-2	0	-2	-0.2
TEAM	5	11	-102	0	-102	-20.4
Total	13	885	2165	2396	4561	350.8
Opponents	13	853	1698	2287	3985	306.5

## Florida Football 2010 Florida Overall Defensive Statistics

	DEFENSIVE	GP	UA		TACKLES	TFL/YDS	SACKS NO-YDS	PASS INT-YDS	S DEFENSE BRUP	QBH	FUMBLI RCV-YDS	ES FF	KICK	KD SAF
35	LEADERS Black, A.	13	73	A 35	TOT 108	11-38	1-20	5-171	BRUP	-	2-3	3	KICK	SAF
43	Jenkins, Je.	13	73 41	35 35 21	76	5-23	2-17	1-47	í	1	1-10	_	_	_
52	Bostic, J.	13		21	57	3-9	2-7 2-5	3-9 1-35	3	1	_	_	_	_
94	Trattou, J.	13	36 35 32 34 32	22 22	57 57 54 54 44	12-20	2-5	1-35	1	_	-	_	_	_
16	Jones, A	12	32	22	54	6-12	1-3		3	-	-		_	_
10	Hill, W.	11	34	20	54	2-1	-	2-102	1	_ 1	_	1	-	_
1	Jenkins, Ja.	13	32	12 25	44	6-21	1-6 4-14	3-68	8	1 5	1-0	-	_	_
44 40	Lemmens, D. Hicks, B.	13 13	18 25	13	43	8-23 3-11	4-14 3-11	1-14	_	1	1-0	_ 1	_	_
6H	Howard, J.	11	19	10	43 38 29 25	12-39	3-16	-	_	1	_	_	_	_
7P	Powell, R.	13	16	9	25	3-7	1-4	_	2	_	_	_	_	_
73	Floyd, S.	13	10	13	$\frac{1}{23}$	8-17	_	_	_	1	_	_	_	_
99	Hunter, O.	13	9	14	23	3-6	_	_	1	_	-	_	1	_
22	Elam, M	13	16	6	23 23 22 18	2-3	1-1	_	1	1	1-0	-	_	-
92	Sanders, T.	11	7.	11	18	2-2 1-5	-	_	1	_	1-45	-	_	-
31	Riggs, C.	13	13 13	5 2	18		-	1-0	2	-	-	-	_	_
36 8B	Jenkins, M. Brown, J.	6 11	13	2/4	15 15	1-4	_	1-0	5	_	_	_	_	-
24	Evans, J.	13	10	4	14	1-4	_	3-56 1-36	,	_	_	_		_
26	Edwards, L.	13	11	3	14	_	_	- 50	_	_	1-0	_	_	_
96	Green, W.	13	11	2	13	4-15	1-1	_	_	_		_	_	_
48	Ball, N.	13	3	7	10	1-0	_	_	_	_	-	_	_	_
90	Marsh, L.	9	4	5	9		.7.	-	_	_	-	-	_	_
47	Antwine, B.	9	6	3	9	3-8	1-5	_	-	_	-	-	_	_
14	Watkins, J.	10 10	2	3	8	1-1	-	_	1	2	-	1	_	-
34 81	McCray, L. Clark, R.	11	2	4	6	1-1	_	_	_		_	1 —	_	_
85	Hammond, F.	11	4	2	6	_	_	_	_	_	_	_	_	_
23	Gillislee, M.	12	3	3	6	_	_	_	_	_	_	_	_	_
91	Okine, E.	11	3	2	5	1-5	1-5	_	_	_	_	_	_	_
83	Patton, S.	10	4	1	5	_	_	_	_	_	-	_	1	_
58	Easley, D.	6	1	3	4	_	-	_	_	_	_	-	_	_
93	Johnson, K.	12	2	2	4	2-3	-	-	1	_	-	_	-	-
8 53	Burton, T. Peek, S.	13 2	2	1	2	-	-	_	_	_	_	-	_	_
- 33 4	Debose, A.	10	2	_	2 2 2	_	_		_	_	_	_		_
49	Kitchens, D.	9	_	2	2	_	_		_	_		_		_
82	Hines, O.	13	2	_	2	_	_	_	_	_	_	_	_	_
54	Guido, C.	13	_	1	1	_	_	_	_	_	-	_	_	-
17	Henry, C.	13	1	_	1	-	-	_	_	_	-	-	_	-
5A	Alajajian, N.	12	1	-	1	-	-	-	_	_	-	-	_	-
41	Carodine, M.	2	l l	_	l 1	-	-	-	_	_	-	-	_	-
76 98	Gilbert, M. Brust, Z.	13 4	1	_	1 1	-	_	_	_	_	_	-	_	-
33	Brown, M.	2	1	1	1	_	_		_	_		_		_
19	Sturgis, C.	$\frac{2}{4}$	_	1	i	_	_	_	_	_	_	_	_	_
89	Sturgis, C. Alli, S.	12	1	_	ī	_	_	_	_	_	_	_	_	_
11	Reed, I.	12	ī	_	1	_	_	_	-	_	-	_	_	_
13	Finley, D.	4	_	1	1	_	-	_	_	_	-	-	_	-
3	Rainey, C.	8	520	221	-	100.272	21 115	22.520	- 20	1.2	7.50	-	2 4	-
	Total Opponents	13 13	528 588	331 260	859 848	100-273 94-291	21-115 24-144	22-538 12-116	38 44	13 18	7-58 15-8	6 14	3	-
	Opponents	13	200	200	040	フサームフェ	Z4-144	12-110	44	10	1)-0	14	)	_

## 2010 Game-by-Game Starters/ Red Zone

## **RED ZONE ANALYSIS (20 and Inside)**

## **SPECIAL TEAMS TACKLES**

FLORIDA							FAI	LED		PLAYER	UA	A	TT
Opponent	No.	TDs	FG	Score Pct.	TD Pct.	TO	Dwn.	EOQ	MFG	Black	7	4	11
Miami (OH)	5	3	0	.600	.600	1	0	0	1	Ball	2	7	9
USF	4	3	1	1.000	.750	0	0	0	0				
at Tennessee	4	4	0	1.000	.750	0	0	0	0	Hammond	4	2	6
Kentucky	6	6	0	1.000	1.000	0	0	0	0	Clark, R.	1	4	5
at Alabama	4	0	1	.250	.000	2	1	0	0	Elam	3	2	5
LSU	4	3	0	.750	.750	0	0	0	1	Jenkins, Je.	3	2	5
Miss. State	3	1	0	.333	.333	1	0	0	1	Gillislee	3	2	5
vs. Georgia	6	3	2	.833	.500	0	0	0	1				
at Vanderbilt	3	2	0	.667	.667	0	1	0	0	Patton	4	1	5
South Carolina	2	0	0	.000	.000	0	2	0	0	Hicks	4	0	4
Appalachian State	9	7	0	.778	.778	1	1	0	0	Hill	1	3	4
at Florida State	3	1	0	.333	.333	2	0	0	0		2	2	4
Penn State	5	2	2	.800	.400	1	0	0	0	Riggs			
TOTAL	58	35	6	.707	.603	8	5	0	4	M. Jenkins	1	2	3
							EAT	LED		Burton	1	1	2
OPPONENTS								LED		Edwards	2	0	2
Team	No.	TDs	FG	Score Pct.	TD Pct.	TO	Dwn.	EOQ	MFG	Johnson, K.	2	0	2
Miami (OH)	4	0	4	1.000	.000	0	0	0	0	Kitchens	0	2	2
USF	3	2	0	.667	.667	1	0	0	0				
at Tennessee	1	0	0	.000	.000	1	0	0	0	Bostic	1	0	1
Kentucky	3	1	0	.333	.333	0	0	1	1	Brown, M.	0	1	1
at Alabama	4	3	1	1.000	.750	0	0	0	0	Brust	1	0	1
LSU	4	3	1	1.000	.750	0	0	0	0	Carodine	1	0	1
Miss. State	3	1	1	.667	.333	0	0	0	1		•		1
vs. Georgia	3	2	1	1.000	.667	0	0	0	0	Evans	1	0	1
at Vanderbilt	2	1	0	.500	.500	0	1	0	0	Finley	0	1	1
South Carolina	3	3	0	1.000	1.000	0	0	0	0	Guido	0	1	1
Appalachian State	3	1	1	.667	.333	0	0	1	0	Henry	1	0	1
at Florida State Penn State	3	2	1	1.000	.667	0	0	0	0	,	•		1
TOTAL	40	<u>3</u> 22	11	1.000 .825	.750 .550	2	0	2	2	Sturgis	0	1	1

TO: Turnover; Dwn.: Loss of possession on downs; EOQ: End of quarter/half/game;

MFG: Missed/blocked Field Goal

## **GAME-BY-GAME STARTERS**

## **OFFENSE**

Game	LT	LG	C	RG	RT	TE/WR	QB	RB/FB/WR	WR/RB	WR	WR
Miami Univ	M. Gilbert	J Wilson	M Pouncey	J Halapio	M Hurt	C Rainey	J Brantley	T Pridemore	J Demps	C Moore	D Thompson
USF	M Gilbert	C Johnson	M Pouncey	J Halapio	M Hurt	O Hines	J Brantley	T Burton	E Moody	C Moore	D Thompson
at Tennessee	X Nixon	C Johnson	M Pouncey	M Hurt	M Gilbert	J Reed	J Brantley	T Burton	J Demps	C Moore	D Thompson
Kentucky	M Gilbert	C Johnson	M Pouncey	M Hurt	X Nixon	T Burton	J Brantley	A Debose	J Demps	F Hammond	D Thompson
at Alabama	M Gilbert	C Johnson	M Pouncey	M Hurt	X Nixon	J Reed	J Brantley	T Burton	J Demps	C Moore	D Thompson
LSU	M Gilbert	C Johnson	M Pouncey	J Halapio	M Hurt	J Reed	J Brantley	T Burton	E Moody	C Moore	D Thompson
Miss State	M Gilbert	C Johnson	M Pouncey	M Hurt	X Nixon	O Hines	J Brantley	A Debose	E Moody	F Hammond	D Thompson
vs Georgia	M Gilbert	C Johnson	M Pouncey	M Hurt	X Nixon	O Hines	J Brantley	T Burton	C Rainey	F Hammond	D Thompson
at Vanderbilt	M Gilbert	M Hurt	M Pouncey	J Halapio	X Nixon	O Hines	J Brantley	T Burton	C Rainey	F Hammond	D Thompson
South Carolina	M Gilbert	C Johnson	M Pouncey	J Halapio	M Hurt	T Burton	J Brantley	O Hines	C Rainey	F Hammond	D Thompson
Appalachian State	M Gilbert	C Johnson	M Pouncey	M Hurt	X Nixon	T Burton	J Brantley	O Hines	C Rainey	F Hammond	C Moore
at Florida State	M Gilbert	C Johnson	M Pouncey	J Halapio	X Nixon	J Brantley	T Burton	O Hines	C Rainey	F Hammond	D Thompson
Penn State	C Johnson	J Harrison	M Pouncey	J Halapio	M Gilbert	J Reed	J Brantley	T Burton	J Demps	C Moore	D Thompson

### **DEFENSE**

DEILITOR											
Game	DE	DT	DT/DE	DE/DB	SLB	MLB	WLB/CB	CB	SS	FS	CB
Miami Univ	J Trattou	O Hunter	J Howard	D Lemmens	A Jones	J Bostic	Je Jenkins	Ja Jenkins	A Black	J Evans	M Jenkins
USF	J Trattou	L Marsh	J Howard	D Lemmens	A Jones	J Bostic	Je Jenkins	Ja Jenkins	A Black	J Evans	J Brown
at Tennessee	J Trattou	O Hunter	T Sanders	J Howard	D Lemmens	J Bostic	A Jones	Ja Jenkins	A Black	W Hill	J Brown
Kentucky	J Trattou	J Howard	S Floyd	D Lemmens	A Jones	J Bostic	Je Jenkins	C Riggs	A Black	W Hill	J Brown
at Alabama	J Trattou	O Hunter	T Sanders	J Howard	D Lemmens	J Bostic	A Jones	Ja Jenkins	A Black	W Hill	J Brown
LSU	J Trattou	L Marsh	T Sanders	J Howard	D Lemmens	Je Jenkins	A Jones	Ja Jenkins	A Black	W Hill	J Brown
Miss State	J Trattou	L Marsh	J Howard	D Lemmens	A Jones	Je Jenkins	B Hicks	Ja Jenkins	A Black	W Hill	J Brown
vs Georgia	J Trattou	O Hunter	T Sanders	D Lemmens	A Jones	Je Jenkins	B Hicks	Ja Jenkins	A Black	W Hill	J Brown
at Vanderbilt	J Trattou	L Marsh	T Sanders	D Lemmens	A Jones	Je Jenkins	B Hicks	Ja Jenkins	A Black	W Hill	J Brown
South Carolina	J Trattou	L Marsh	T Sanders	D Lemmens	A Jones	Je Jenkins	C Riggs	Ja Jenkins	A Black	W Hill	J Brown
Appalachian State	J Trattou	B Antwine	T Sanders	D Lemmens	R Powell	Je Jenkins	B Hicks	Ja Jenkins	A Black	W Hill	M Jenkins
at Florida State	J Trattou	O Hunter	T Sanders	D Lemmens	B Hicks	J Bostic	Je Jenkins	Ja Jenkins	A Black	W Hill	M Jenkins
Penn State	J Trattou	O Hunter	J Howard	S Floyd	A Jones	Je Jenkins	D Lemmens	C Riggs	A Black	J Evans	J Brown

## **2010 Season Stats**

## Florida Team Game-by-Game TEAM STATISTICS

			Rusl	hing		Receiving			Passing			Kick Returns				Punt Returns				tot		
DATE	OPPONENT	NO.	YDS	TD	LG	NO.	YDS	TD	LG	CMP-ATT-INT	YDS	TD	LG	NO.	YDS	TD	LG	NO.	YDS	TD	LG	0FF
Sept 4	MIAMI	31	99	2	72	17	113	2	25	17-25-0	113	2	25	5	129	0	50	2	15	0	15	212
Sept 11	USF	37	251	2	62	18	172	2	23	18-31-0	172	2	23	2	95	0	54	3	32	0	30	423
Sept 18	at Tennessee	49	150	3	36	14	167	1	24	14-23-0	167	1	24	2	70	0	43	2	6	0	4	317
Sept 25	KENTUCKY	33	176	5	19	25	290	1	42	25-36-1	290	1	42	2	39	0	22	3	38	0	33	466
Oct 2	at Alabama	31	79	0	19	16	202	0	26	16-32-3	202	0	26	5	117	0	28	2	6	0	8	281
Oct 9	LSU	32	89	3	17	16	154	0	51	16-24-1	154	0	51	6	154	1	88	2	10	0	10	243
Oct 16	MISSISSIPPI STATE	35	151	1	31	24	210	0	23	24-39-1	210	0	23	3	63	0	23	1	5	0	5	361
Oct 30	vs Georgia	50	231	4	51	18	219	0	40	18-27-1	219	0	40	6	148	0	45	1	0	0	0	450
Nov 6	at Vanderbilt	51	203	3	43	22	277	3	40	22-37-1	277	3	40	3	43	0	18	6	96	1	42	480
Nov 13	SOUTH CAROLINA	20	35	0	25	20	191	1	26	20-39-1	191	1	26	7	213	1	99	4	19	0	11	226
Nov 20	APPALACHIAN STATE	43	311	6	35	18	236	1	44	18-25-1	236	1	44	3	91	0	46	3	25	0	16	547
Nov 27	at Florida State	47	212	0	18	8	64	1	20	8-16-1	64	1	20	4	125	0	62	0	0	0	0	276
Jan 1	vs Penn State	45	178	2	51	14	101	0	21	14-27-1	101	0	21	5	105	0	48	4	50	1	27	279
	Florida	504	2165	31	72	230	2396	12	51	230-381-12	2396	12	51	53	1392	2	99	33	302	2	42	4561
	Opponents	481	1698	14	33	200	2287	17	63	200-372-22	2287	17	63	63	1266	0	51	13	109	1	41	3985

Games played: 13 Avg per rush: 4.3 Avg per catch: 10.4 Pass efficiency: 117.29 Kick ret avg: 26.3 Punt ret avg: 9.2 All purpose avg/game: 522.5 Total offense avg/gm: 350.8

		Tackles			Sacks	Fu	mble	Pass	Defense		Blkd	PAT	Attempts				
DATE	OPPONENT	UA	Α	TOTAL	TFL-YDS	NO-YDS	FF	FR-YDS	INT-YDS	QBH	BRUP	KICK	KICK	RUSH	RCV	SAF	PTS
Sept 4	MIAMI	38	28	66	11-40	2-12	0	0-0	4-106	0	4	0	4-5	0	0	0	34
Sept 11	USF	34	24	58	4-18	1-6	0	1-0	4-38	0	4	0	5-5	0	0	0	38
Sept 18	at Tennessee	32	28	60	10-38	6-34	1	1-0	2-4	4	2	0	4-4	0	0	0	31
Sept 25	KENTUCKY	42	22	64	7-13	1-5	0	0-0	2-62	2	5	1	6-7	0	0	0	48
Oct 2	at Alabama	35	25	60	4-8	2-2	1	0-0	0-0	2	1	0	0-0	0	0	0	6
Oct 9	LSU	45	36	81	11-20	1-8	0	1-0	1-47	1	2	0	3-3	0	1	0	29
Oct 16	MISSISSIPPI STATE	30	42	72	5-10	0-0	0	0-0	0-0	1	1	0	1-1	0	0	0	7
Oct 30	vs Georgia	43	12	55	5-32	2-23	1	1-10	3-102	0	4	0	4-4	0	0	0	34
Nov 6	at Vanderbilt	42	28	70	13-47	4-17	2	2-45	1-36	3	2	2	7-8	0	0	0	55
Nov 13	SOUTH CAROLINA	50	24	74	6-14	1-7	0	0-0	0-0	0	2	0	2-2	0	0	0	14
Nov 20	APPALACHIAN STATE	50	22	72	8-11	1-1	1	1-3	0-0	0	2	0	6-7	0	0	0	48
Nov 27	at Florida State	39	20	59	7-9	0-0	0	0-0	0-0	0	2	0	1-1	0	0	0	7
Jan 1	vs Penn State	48	20	68	9-13	0-0	0	0-0	5-143	0	7	1	4-4	0	0	0	37
	Florida	528	331	859	100-273	24-115	6	7-58	22-538	13	38	4	47-51	0	1	0	388
	Opponents	588	260	848	94-291	27-144	14	15-8	12-116	18	44	3	29-30	1	0	0	277

					P	unting					F	ield Goals				Kickoffs		
DATE	OPPONENT	NO.	YDS	AVG	LONG	BLKD	TB	FC	50+	120	MD-ATT	LONG	BLKD	NO.	YDS	AVG	TB	OB
Sept 4	MIAMI	1	27	27.0	27	0	0	0	0	0	0-1	0	0	6	383	63.8	0	0
Sept 11	USF	4	174	43.5	50	0	0	2	1	2	1-2	22	0	7	465	66.4	2	1
Sept 18	at Tennessee	3	131	43.7	47	0	0	0	0	2	1-1	44	0	6	395	65.8	0	0
Sept 25	KENTUCKY	3	168	56.0	61	0	1	1	2	0	0-0	0	0	8	522	65.2	2	1
Oct 2	at Alabama	3	187	62.3	75	0	0	0	3	2	2-2	39	0	3	198	66.0	0	0
Oct 9	LSU	4	210	52.5	58	0	1	1	3	1	0-1	0	0	5	331	66.2	0	0
Oct 16	MISSISSIPPI STATE	4	188	47.0	67	0	0	2	1	1	0-2	0	0	2	111	55.5	0	1
Oct 30	vs Georgia	6	281	46.8	61	0	1	1	2	2	2-3	37	0	6	352	58.7	0	0
Nov 6	at Vanderbilt	6	224	37.3	57	1	0	3	2	2	0-0	0	0	9	526	58.4	0	0
Nov 13	SOUTH CAROLINA	6	260	43.3	51	0	0	1	1	2	0-0	0	0	3	193	64.3	1	1
Nov 20	APPALACHIAN STATE	1	42	42.0	42	0	0	0	0	1	0-0	0	0	8	491	61.4	0	0
Nov 27	at Florida State	4	150	37.5	49	0	0	2	0	1	0-0	0	0	2	129	64.5	0	0
Jan 1	vs Penn State	6	211	35.2	58	0	0	1	1	2	3-3	47	0	8	472	59.0	0	0
	Florida	51	2253	44.2	75	1	3	14	16	18	9-15	47	0	73	4568	62.6	5	4
	Opponents	73	2991	41.0	60	3	6	9	12	21	16-18	49	1	60	3690	61.5	5	2

## **Opponents Statistics**

			Rusl	hing		Receiving				Passing				Kick Ro	eturns			Punt R	eturns		tot	
DATE	OPPONENT	NO.	YDS	TD	LG	NO.	YDS	TD	LG	CMP-ATT-INT	YDS	TD	LG	NO.	YDS	TD	LG	NO.	YDS	TD	LG	0FF
Sept 04	MIAMI	22	4	0	9	26	208	0	19	26-46-4	208	0	19	6	125	0	27	0	0	0	0	212
Sept 11	USF	39	244	1	33	6	86	1	51	6-23-4	86	1	51	4	100	0	39	1	1	0	1	330
Sept 18	at Tennessee	23	29	0	12	19	259	2	49	19-31-2	259	2	49	6	114	0	25	1	2	0	2	288
Sept 25	KENTUCKY	28	99	0	13	22	253	2	42	22-41-2	253	2	42	5	102	0	24	1	21	0	21	352
Oct 02	at Alabama	34	170	2	30	12	103	1	19	12-18-0	103	1	19	3	58	0	23	1	41	0	41	273
Oct 09	LSU	47	161	2	25	16	224	2	38	16-24-1	224	2	38	5	138	0	32	1	0	0	0	385
Oct 16	MISSISSIPPI STATE	49	212	1	18	4	33	0	30	4-9-0	33	0	30	1	0	0	0	0	0	0	0	245
Oct 30	vs Georgia	34	126	1	19	18	313	3	63	18-37-3	313	3	63	5	111	0	51	2	14	0	16	439
Nov 06	at Vanderbilt	38	46	0	22	10	63	1	21	10-27-1	63	1	21	9	176	0	30	3	21	1	4	109
Nov 13	SOUTH CAROLINA	54	239	4	21	15	156	0	20	15-22-0	156	0	20	1	18	0	18	1	0	0	0	395
Nov 20	APPALACHIAN STATE	36	117	0	13	19	157	1	17	19-29-0	157	1	17	8	138	0	29	0	0	0	0	274
Nov 27	at Florida State	41	112	1	13	16	221	3	39	16-24-0	221	3	39	2	48	0	25	0	0	0	0	333
Jan 01	vs Penn State	36	139	2	23	17	211	1	44	17-41-5	211	1	44	8	138	0	30	2	9	0	6	350
	Opponents	481	1698	14	33	200	2287	17	63	200-372-22	2287	17	63	63	1266	0	51	13	109	1	41	3985
	Florida	504	2165	31	72	230	2396	12	51	230-381-12	2396	12	51	53	1392	2	99	33	302	2	42	4561

Games played: 13 Avg per rush: 3.5 Avg per catch: 11.4 Pass efficiency: 108.66 Kick ret avg: 20.1 Punt ret avg: 8.4 All purpose avg/game: 421.2 Total offense avg/gm: 306.5

				Tackles		Sacks	Fu	mble	Pass	Defense		Blkd	PAT	Attempts			
DATE	OPPONENT	UA	Α	TOTAL	TFL-YDS	NO-YDS	FF	FR-YDS	INT-YDS	QBH	BRUP	KICK	KICK	RUSH	RCV	SAF	PTS
Sept 04	MIAMI	40	14	54	8-31	0-0	2	3-6	0-0	0	1	0	0-0	0	0	0	12
Sept 11	USF	42	20	62	3-18	1-11	1	0-0	0-0	1	5	0	2-2	0	0	0	14
Sept 18	at Tennessee	36	40	76	9-24	1-8	1	2-0	0-0	2	3	0	2-2	0	0	0	17
Sept 25	KENTUCKY	46	12	58	3-8	1-4	0	0-0	1-0	1	4	1	2-2	0	0	0	14
Oct 02	at Alabama	42	20	62	8-25	1-8	1	1-0	3-44	9	8	0	4-4	0	0	0	31
Oct 09	LSU	46	10	56	10-31	3-20	2	1-0	1-15	0	3	0	3-3	0	0	0	33
Oct 16	MISSISSIPPI STATE	47	24	71	12-37	3-18	2	1-0	1-12	1	2	0	1-1	0	0	0	10
Oct 30	vs Georgia	57	20	77	7-28	3-21	1	0-0	1-0	0	2	0	2-2	1	0	0	31
Nov 06	at Vanderbilt	60	22	82	9-35	4-22	1	1-2	1-33	3	3	2	2-2	0	0	0	14
Nov 13	SOUTH CAROLINA	36	18	54	8-28	3-17	0	1-0	1-9	1	6	0	3-4	0	0	0	36
Nov 20	APPALACHIAN STATE	45	18	63	1-5	1-5	0	1-0	1-2	0	2	0	1-1	0	0	0	10
Nov 27	at Florida State	41	24	65	5-8	2-6	3	3-0	1-1	0	3	0	4-4	0	0	0	31
Jan 01	vs Penn State	50	18	68	11-13	1-4	0	1-0	1-0	0	2	0	3-3	0	0	0	24
	Opponents	588	260	848	94-291	27-144	14	15-8	12-116	18	44	3	29-30	1	0	0	277
	Florida	528	331	859	100-273	24-115	6	7-58	22-538	13	38	4	47-51	0	1	0	388

					P	unting					F	ield Goals				Kickoffs		
DATE	OPPONENT	NO.	YDS	AVG	LONG	BLKD	TB	FC	50+	120	MD-ATT	LONG	BLKD	NO.	YDS	AVG	TB	OB
Sept 04	MIAMI	3	89	29.7	41	0	0	1	0	0	4-4	33	0	5	269	53.8	0	0
Sept 11	USF	5	244	48.8	57	0	0	1	2	2	0-0	0	0	3	202	67.3	1	0
Sept 18	at Tennessee	5	222	44.4	48	0	0	1	0	1	1-1	49	0	4	251	62.8	1	1
Sept 25	KENTUCKY	5	201	40.2	49	0	0	1	0	2	0-1	0	1	3	210	70.0	1	0
Oct 02	at Alabama	4	161	40.2	53	0	0	0	1	1	1-1	28	0	6	408	68.0	1	0
Oct 09	LSU	4	167	41.8	48	0	1	0	0	2	2-2	45	0	6	359	59.8	0	0
Oct 16	MISSISSIPPI STATE	6	260	43.3	50	0	2	0	1	3	1-2	31	0	3	189	63.0	0	0
Oct 30	vs Georgia	5	227	45.4	51	0	1	3	2	3	1-1	28	0	6	390	65.0	0	0
Nov 06	at Vanderbilt	12	443	36.9	60	2	0	1	2	1	0-0	0	0	3	168	56.0	0	0
Nov 13	SOUTH CAROLINA	6	262	43.7	49	0	1	0	0	1	3-3	49	0	7	397	56.7	0	0
Nov 20	APPALACHIAN STATE	6	270	45.0	59	0	0	1	2	1	1-1	33	0	3	169	56.3	0	0
Nov 27	at Florida State	4	161	40.2	49	0	0	0	0	3	1-1	38	0	6	364	60.7	1	1
Jan 01	vs Penn State	8	284	35.5	52	1	1	0	2	1	1-1	20	0	5	314	62.8	0	0
	Opponents	73	2991	41.0	60	3	6	9	12	21	16-18	49	1	60	3690	61.5	5	2
	Florida	51	2253	44.2	75	1	3	14	16	18	9-15	47	0	73	4568	62.6	5	4

## Florida Team Game-by-Game Comparison

			First	Downs		Rushing	Passing		Total Offense		
OPPONENT	Score	Total	Rush	Pass	Pen	Number-Yards	Comp-Att-Int	Yards	Plays-Yards	Return Yards	Turn Overs
MIAMI	34-12	12/16	4/3	7/10	1/3	31-99/22-4	17-25-0/26-46-4	113/208	56-212/68-212	250/131	3/4
USF	38-14	21/16	10/13	10/2	1/1	37-251/39-244	18-31-0/6-23-4	172/86	68-423/62-330	165/101	0/5
Tennessee	31-17	18/11	6/3	11/8	1/0	49-150/23-29	14-23-0/19-31-2	167/259	72-317/54-288	80/116	2/3
KENTUCKY	48-14	26/23	11/7	14/13	1/3	33-176/28-99	25-36-1/22-41-2	290/253	69-466/69-352	139/123	1/2
Alabama	6-31	17/18	4/10	10/7	3/1	31-79/34-170	16-32-3/12-18-0	202/103	63-281/52-273	123/143	4/0
LSU	29-33	12/20	4/9	5/9	3/2	32-89/47-161	16-24-1/16-24-1	154/224	56-243/71-385	211/153	2/2
MISSISSIPPI STATE	7-10	20/16	9/14	10/1	1/1	35-151/49-212	24-39-1/4-9-0	210/33	74-361/58-245	68/12	2/0
Georgia	34-31	23/22	10/7	12/14	1/1	50-231/34-126	18-27-1/18-37-3	219/313	77-450/71-439	260/125	1/4
Vanderbilt	55-14	24/7	12/4	12/2	0/1	51-203/38-46	22-37-1/10-27-1	277/63	88-480/65-109	220/232	2/3
SOUTH CAROLINA	14-36	11/24	2/12	9/11	0/1	20-35/54-239	20-39-1/15-22-0	191/156	59-226/76-395	232/27	2/0
APPALACHIAN STATE	48-10	29/20	15/8	13/9	1/3	43-311/36-117	18-25-1/19-29-0	236/157	68-547/65-274	119/140	2/1
Florida State	7-31	17/21	12/6	3/12	2/3	47-212/41-112	8-16-1/16-24-0	64/221	63-276/65-333	125/49	4/0
Penn State	37-24	17/17	9/8	6/9	2/0	45-178/36-139	14-27-1/17-41-5	101/211	72-279/77-350	298/147	2/5
Totals	388-277	247/231	108/104	122/107	17/20	504-2165/481-1698	230-381-12/200-372-22	2396/2287	885-4561/853-3985	2290/1499	27/29

OPPONENT	3rd Down Conversions	4th Down Conversions	Time of Possession	TOP Margin	Avg Yds/Rush	Avg Yds/Pass	Avg Yds/Play	Punting Number-Avg	Penalties Number-Yards	Sacks
MIAMI	3-12/4-15	3-5/1-2	25:16/34:44	-9:28	3.2/0.2	4.5/4.5	3.8/3.1	1-27.0/3-29.7	6-51/9-51	2/0
USF	5-13/5-12	2-2/0-0	31:55/28:05	3:50	6.8/6.3	5.5/3.7	6.2/5.3	4-43.5/5-48.8	8-56/7-45	1/1
Tennessee	8-14/2-13	1-2/1-2	36:46/23:14	13:32	3.1/1.3	7.3/8.4	4.4/5.3	3-43.7/5-44.4	5-25/9-54	6/1
KENTUCKY	7-11/5-14	1-1/1-1	30:05/29:55	0:10	5.3/3.5	8.1/6.2	6.8/5.1	3-56.0/5-40.2	9-65/7-44	1/1
Alabama	3-13/4-9	1-3/0-0	32:50/27:10	5:40	2.5/5.0	6.3/5.7	4.5/5.2	3-62.3/4-40.2	7-49/5-47	2/1
LSU	6-11/8-16	0-0/2-2	25:52/34:08	-8:16	2.8/3.4	6.4/9.3	4.3/5.4	4-52.5/4-41.8	11-69/6-61	1/3
MISSISSIPPI STATE	6-16/6-14	2-4/0-0	28:46/31:14	-2:28	4.3/4.3	5.4/3.7	4.9/4.2	4-47.0/6-43.3	6-60/6-45	0/3
Georgia	4-14/8-15	0-1/0-0	30:38/29:22	1:16	4.6/3.7	8.1/8.5	5.8/6.2	6-46.8/5-45.4	9-54/2-25	2/3
Vanderbilt	7-19/2-16	3-5/0-1	31:11/28:49	2:22	4.0/1.2	7.5/2.3	5.5/1.7	6-37.3/12-36.9	11-68/1-5	4/4
SOUTH CAROLINA	2-14/8-16	2-5/0-0	19:14/40:46	-21:32	1.8/4.4	4.9/7.1	3.8/5.2	6-43.3/6-43.7	6-55/3-20	1/3
APPALACHIAN STATE	3-6/6-14	1-2/0-1	25:06/34:54	-9:48	7.2/3.2	9.4/5.4	8.0/4.2	1-42.0/6-45.0	7-79/10-80	1/1
Florida State	6-12/8-15	0-1/1-1	27:01/32:59	-5:58	4.5/2.7	4.0/9.2	4.4/5.1	4-37.5/4-40.2	11-79/5-51	0/2
Penn State	4-15/5-18	1-2/0-0	27:11/32:49	-5:38	4.0/3.9	3.7/5.1	3.9/4.5	6-35.2/8-35.5	5-35/5-29	0/1
Totals	64-170/71-187	17-33/6-10	371:51/408:09	-36:18	4.3/3.5	6.3/6.1	5.2/4.7	51-44.2/73-41.0	101-745/75-557	21/24

Note: Game totals are displayed in the format TEAM/OPPONENT for each category

## **Florida Passing Game-by-Game**

#12 Brantley, J.	Comp	Att	Int	Pct	Yards	TD	Long	Sacked	Effic
Miami	17	25	0	68.0	113	2	25	0-0	132.37
USF	18	31	0	58.1	172	2	23	1-11	125.96
Tennessee	14	23	0	60.9	167	1	24	1-8	136.21
Kentucky	24	35	1	68.6	248	1	30	1-4	131.81
Alabama	16	31	2	51.6	202	0	26	1-8	93.45
LSU	16	24	1	66.7	154	0	51	3-20	112.23
Mississippi State	24	39	1	61.5	210	0	23	3-18	101.64
Georgia	16	25	1	64.0	193	0	40	3-21	120.85
Vanderbilt	11	18	0	61.1	157	2	40	3-21	171.04
South Carolina	16	31	1	51.6	130	0	22	2-13	80.39
Appalachian State	16	22	1	72.7	222	0	44	1-5	148.40
Florida State	6	12	1	50.0	52	1	20	2-6	97.23
Penn State	6	13	1	46.2	41	0	16	1-4	57.26
TOTALS	200	329	10	60.8	2061	9	51	22-139	116.36
#11 Reed, J.	Comp	Att	Int	Pct	Yards	TD	Long	Sacked	Effic
Vanderbilt	11	19	1	57.9	120	1	31	1-1	117.79
South Carolina	3	7	0	42.9	46	1	26	1-4	145.20
Appalachian State	2	3	0	66.7	14	1	9	0-0	215.87
Florida State	2	4	0	50.0	12	0	9	0-0	75.20
Penn State							0.1	0.0	100.01
Pellii State	8	13	0	61.5	60	0	21	0-0	100.31
TOTALS	8 26	13 46	<u> </u>	61.5 56.5	60 252	3	21 31	U-U 2-5	119.71
TOTALS	26	46	1	56.5	252	3	31	2-5	119.71
TOTALS #8 Burton, T.			1 Int	56.5 <b>Pct</b>	252 Yards	3 <b>TD</b>	31 Long	2-5 Sacked	119.71 <b>Effic</b>
TOTALS #8 Burton, T. Kentucky	26 <b>Comp</b> 1	46	1	56.5 <b>Pct</b> 100.0	252 <b>Yards</b> 42	3 <b>TD</b> 0	31 <b>Long</b> 42	2-5 <b>Sacked</b> 0-0	119.71 <b>Effic</b> 452.80
#8 Burton, T. Kentucky Alabama	26 <b>Comp</b> 1 0	46 Att 1	1 Int 0	56.5 <b>Pct</b> 100.0 0.0	252 <b>Yards</b> 42 0	3 <b>TD</b> 0 0	31 <b>Long</b> 42 0	2-5 <b>Sacked</b> 0-0 0-0	119.71 <b>Effic</b> 452.80 -200.00
#8 Burton, T. Kentucky Alabama Georgia	26 <b>Comp</b> 1	46	1 Int 0 1	56.5  Pct 100.0 0.0 100.0	252 <b>Yards</b> 42 0 26	3 TD 0 0	31 <b>Long</b> 42 0 23	2-5 <b>Sacked</b> 0-0 0-0 0-0	119.71 <b>Effic</b> 452.80 -200.00 209.20
#8 Burton, T. Kentucky Alabama	26 <b>Comp</b> 1 0 2	46 Att 1	1 Int 0	56.5 <b>Pct</b> 100.0 0.0	252 <b>Yards</b> 42 0	3 <b>TD</b> 0 0	31 <b>Long</b> 42 0	2-5 <b>Sacked</b> 0-0 0-0	119.71 <b>Effic</b> 452.80 -200.00

## Florida Rushing/Receiving Game-by-Game

RUSHING	No-Yds/TD	MU	USF	UT	UK	UA	LSU	MS	GA	VU	SC	ASU	FS	PSU
Demps, J.	92-551/3	8-98/1	11-139/1	26-73/0	8-57/0	11-47/0	DNP	5-36/0	9-38/1	DNP	21/0	-	9-44/0	3-20/0
Rainey, C.	51-366/2	3-1/0	1-15/0	DNP	DNP	DNP	DNP	DNP	16-84/1	3-8/0	5-32/0	6-87/1	11-73/0	6-66/0
Burton, T.	75-349/11	2-4/1	2-7/0	2-4/1	5-40/5	4-5/0	9-35/1	8-43/0	17-110/2	6-30/0	1-1/0	8-37/1	9-31/0	2-2/0
Reed, J.	77-328/5	DNP	-	-	-	-	2-0/1	-	3-19/0	16-84/1	8-12/0	11-71/3	13-74/0	24-68/0
Gillislee, M.	58-325/7	6-55/0	4-29/1	8-27/2	6-32/0	1-6/0	6-20/1	6-33/0	DNP	9-57/2	-	8-56/0	-	4-10/1
Moody, E.	66-265/0	5-5/0	14-54/0	5-20/0	10-46/0	6-3/0	8-34/0	-	DNP	13-46/0	1-1/0	4-56/0	DNP	DNP
Hines, O.	12-152/2	-	-	1-36/0	-	1-19/0	1-10/0	6-58/1	12/0	-	-	-	-	2-31/1
Brown, M.	3-23/0	DNP	3-23/0	DNP	-	DNP	DNP	DNP	DNP	DNP	DNP	DNP	DNP	DNP
Debose, A.	1-9/0	DNP	-	-	-	-	1-9/0	-	DNP	-	-	DNP	-	-
Henry, C	2-8/0	-	-	-	-	-	-	-	-	-	-	-	1-4/0	1-4/0
Beemer, G.	3-4/1	DNP	DNP	DNP	DNP	DNP	DNP	DNP	DNP	DNP	DNP	3-4/1	DNP	DNP
Clark, R.	12/0	-	-	-	-	-	-	12/0	DNP	DNP	-	-	-	-
TEAM	11102/0	455/0	DNP	319/0	DNP	DNP	DNP	DNP	DNP	11/0	DNP	DNP	18/0	2-19/0
Brantley, J.	52111/0	39/0	216/0	4-9/0	4-1/0	81/0	519/0	917/0	418/0	321/0	310/0	3-0/0	36/0	1-4/0
RECEIVING	No-Yds/TD	MU	USF	UT	UK	UA	LSU	MS	GA	VU	SC	ASU	FS	PSU
Thompson, D.	38-570/1	3-24/0	6-83/0	4-55/0	5-86/0	3-60/0	2-20/0	2-25/0	2-36/0	2-39/1	1-20/0	6-100/0	-	2-22/0
Moore, C.	27-349/1	-	5-40/1	2-26/0	4-72/0	2-28/0	4-95/0	3-35/0	-	4-32/0	2-17/0	-	1-4/0	_
Hines, O.	20-281/1	3-49/1	2-6/0	2-15/0	2-55/0	1-4/0	-	_	4-50/0	_	3-38/0	1-37/0	_	2-27/0
Hammond, F.	22-276/2	DNP	DNP	1-7/1	-	2-28/0	_	5-69/0	3-46/0	3-49/1	3-37/0	2-25/0	1-9/0	2-6/0
Rainey, C.	25-216/3	6-34/1	-	DNP	DNP	DNP	DNP	DNP	2-9/0	4-75/1	4-32/1	2-23/0	4-25/0	3-18/0
Burton, T.	32-210/1	1-2/0	2-5/0	_	5-37/1	4-33/0	3-1/0	5-37/0	5-35/0	_	3-29/0	1-3/0	1-6/0	2-22/0
Demps, J.	18-116/0	4-4/0	1-21/0	3-34/0	3-2/0	_	DNP	3-7/0	2-43/0	DNP	_	_	_	2-5/0
Debose, A.	10-96/0	DNP	-	_	4-36/0	2-30/0	-	1-3/0	DNP	1-14/0	2-13/0	DNP	-	_
Reed, J.	6-79/1	DNP	1-2/1	1-22/0	-	1-17/0	1-12/0	1-11/0	-	_	1-15/0	-	-	_
Clark, R.	7-69/1	-	1-15/0	1-8/0	1-4/0	-	-	2-21/0	DNP	DNP	-	-	1-20/1	1-1/0
Williams, J.	5-53/0	DNP	DNP	DNP	DNP	-	-	-	-	1-19/0	-	4-34/0	DNP	-
Patton, S.	4-27/0	DNP	DNP	DNP	-	-	-	-	-	4-27/0	-	-	-	-
Gillislee, M.	6-17/0	-	-	-	12/0	-	3-17/0	2-2/0	DNP	-	-	-	-	-
Alli, S.	3-17/0	-	-	-	-	1-2/0	-	-	-	1-6/0	-	1-9/0	-	DNP
Postell, J.	2-16/0	DNP	DNP	DNP	DNP	DNP	DNP	DNP	DNP	2-16/0	DNP	-	DNP	DNP
Moody, E.	3-9/0	-	-	-	-	-	3-9/0	-	DNP	-	-	-	DNP	DNP
Brantley, J.	2-5/1	-	-	-	-	-	-	-	-	-	110/0	1-5/1	-	_

## Florida Return Stats Game-by-Game

PUNT RETURNS	No-Yds	MU	USF	UT	UK	UA	LSU	MS	GA	VU	SC	ASU	FS	PSU
Jenkins, Ja.	18-150	-	1-30	2-6	3-38	2-6	2-10	1-5	1-0	2-13	2-17	2-25	-	-
Rainey, C.	9-67	1-15	2-2	DNP	DNP	DNP	DNP	DNP	-	2-39	2-2	-	-	2-9
Patton, S.	1-56	DNP	DNP	DNP	-	-	-	-	-	-	-	-	-	1-14
Debose, A.	1-4	DNP	-	-	-	-	-	-	DNP	1-4	-	DNP	-	-
Hammond, F.	2-0	DNP	DNP	-	-	-	-	-	-	-	-	1-0	-	1-0
Elam, M	1-0	1-0	-	-	-	-	-	-	-	-	-	-	-	-
Watkins, J.	12	-	-	DNP	-	-	-	DNP	DNP	12	-	-	-	-
KICK RETURNS	No-Yds	MU	USF	UT	UK	UA	LSU	MS	GA	VU	SC	ASU	FS	PSU
Debose, A.	21-587	DNP	-	-	-	2-45	5-154	3-63	DNP	1-18	4-159	DNP	4-125	2-23
Demps, J.	8-260	2-56	2-95	2-70	2-39	_	DNP	-	-	DNP	-	-	-	-
Patton, S.	7-196	DNP	DNP	DNP	-	1-23	-	-	-	-	1-20	2-71	-	3-82
Rainey, C.	7-162	-	-	DNP	DNP	DNP	DNP	DNP	6-148	1-14	_	-	-	-
Gillislee, M.	6-148	2-65	-	-	-	2-49	-	-	DNP	-	1-14	1-20	-	-
Powell, R.	1-20	-	-	-	-	-	-	-	-	-	1-20	-	-	-
Green, W.	3-19	1-8	-	-	_	_	1-0	-	-	1-11	-	-	-	-
INT. RETURNS	No-Yds	MU	USF	UT	UK	UA	LSU	MS	GA	VU	SC	ASU	FS	PSU
Black, A.	5-171	1-40	2-2	-	-	-	-	-	-	-	-	-	-	2-129
Jenkins, Ja.	3-68	1-67	1-1	-	-	-	-	-	1-0	-	-	-	-	-
Brown, J.	3-56	1-0	-	1-4	1-52	-	-	-	-	-	-	DNP	DNP	-
Bostic, J.	3-9	11	-	1-0	1-10	_	-	-	-	-	-	-	-	-
Hill, W.	2-102	DNP	DNP	-	_	_	-	-	2-102	-	-	-	-	-
Trattou, J.	1-35	-	1-35	-	-	-	-	-	-	-	-	-	-	-
Jenkins, Je.	1-47	-	-	-	-	-	1-47	-	-	-	-	-	-	-
Evans, J.	1-36	-	-	-	-	-	-	-	-	1-36	-	-	-	-
Riggs, C.	1-0	-	-	-	-	-	-	-	-	-	-	-	-	1-0
Jenkins, M.	1-0	-	DNP	DNP	DNP	DNP	DNP	DNP	DNP	-	-	-	-	1-0
Hicks, B.	1-14	-	-	-	-	-	-	-	-	-	-	-	-	1-14
FUMBLE RETURNS	No-Yds	MU	USF	UT	UK	UA	LSU	MS	GA	VU	SC	ASU	FS	PSU
Sanders, T.	1-45	DNP	-	-	-	-	-	-	-	1-45	-	-	-	DNP
Jenkins, Je.	1-10	-	-	-	-	-	-	-	1-10	-	-	-	-	-
Black, A.	1-3	-	-	-	-	-	-	-	-	-	-	1-3	-	-

## Florida All-Purpose Yards Game-by-Game

ALL-PURPOSE YARDS	Total	MU	USF	UT	UK	UA	LSU	MS	GA	VU	SC	ASU	FS	PSU
Demps, J.	927	158	255	177	98	47	DNP	43	81	DNP	-1	-	44	25
Rainey, C.	811	50	17	DNP	DNP	DNP	DNP	DNP	241	136	66	110	98	93
Debose, A.	696	DNP	-	_	36	75	163	66	DNP	36	172	DNP	125	23
Thompson, D.	570	24	83	55	86	60	20	25	36	39	20	100	-	22
Burton, T.	559	6	12	4	77	38	36	80	145	30	30	40	37	24
Gillislee, M.	490	120	29	27	30	55	37	35	DNP	57	14	76	-	10
Hines, O.	433	49	6	51	55	23	10	58	48	-	38	37	-	58
Reed, J.	407	DNP	2	22	-	17	12	11	19	84	27	71	74	68
Moore, C.	349	-	40	26	72	28	95	35	-	32	17	-	4	_
Patton, S.	279	DNP	DNP	DNP	-	23	-	-	-	69	20	71	_	96
Hammond, F.	276	DNP	DNP	7	-	28	-	69	46	49	37	25	9	6
Moody, E.	274	5	54	20	46	3	43	-	DNP	46	1	56	DNP	DNP
Jenkins, Ja.	218	67	31	6	38	6	10	5	-	13	17	25	-	-
Black, A.	171	40	2	-	-	-	-	-	-	-	-	-	-	129
Hill, W.	102	DNP	DNP	-	-	-	-	-	102	-	-	-	-	_
Clark, R.	67	-	15	8	4	-	-	19	DNP	DNP	-	-	20	1
Brown, J.	56	-	-	4	52	-	-	-	-	-	-	DNP	DNP	-
Williams, J.	53	DNP	DNP	DNP	DNP	-	-	-	-	19	-	34	DNP	-
Jenkins, Je.	47	-	-	-	-	-	47	-	-	-	-	-	-	-
Evans, J.	36	-	-	-	-	-	-	-	-	36	-	-	-	-
Trattou, J.	35	-	35	-	-	-	-	-	-	-	-	-	-	-
McCray, L.	27	-	-	DNP	-	-	DNP	DNP	-	-	-	-	-	27
Brown, M.	23	DNP	23	DNP	-	DNP								
Powell, R.	20	-	-	-	-	-	-	-	-	-	20	-	-	-
Green, W.	19	8	-	-	-	-	-	-	-	11	-	-	-	-
Alli, S.	17	-	-	-	-	2	-	-	-	6	-	9	-	DNP
Postell, J.	16	DNP	16	DNP	-	DNP	DNP							
Hicks, B.	14	-	-	-	-	-	-	-	-	-	-	-	-	14
Bostic, J.	9	-1	-	-	10	-	-	-	-	-	-	-	-	_
Henry, C	8	-	-	-	-	-	-	-	-	-	-	-	4	4
Beemer, G.	4	DNP	4	DNP	DNP									
Watkins, J.	-2	-	-	DNP	-	-	-	DNP	DNP	-2	-	-	-	-
TEAM	-102	-55	-	-19	-	-	-	-	-	-1	-	-	-8	-19
Brantley, J.	-116	-9	-16	9	1	-1	-19	-17	-18	-21	-20	5	-6	-4

## Florida Total Tackles Game-by-Game

TOTAL TACKLES	UA-A	Total	MU	USF	UT	UK	UA	LSU	MS	GA	VU	SC	ASU	FS	PSU
Black, A.	73-35	108	8-4	4-4	4-0	5–1	4-3	8-5	6-4	10-2	4–1	10-6	2-1	3-3	5–1
Jenkins, Je.	41-35	76	1-2	2-4	2-4	6-2	4-2	2-4	1-1	3–1	4-4	8-3	3–1	3-6	2-1
Trattou, J.	35-22	57	2–1	3-0	1-2	3-0	2-0	6-3	4–5	7-1	1-1	1-3	2-2	2-4	1-0
Bostic, J.	36-21	57	2-3	3–3	5–3	1-2	1-0	4–1	4–4	1-0	3–1	3-0	3-0	2-3	4–1
Hill, W.	34-20	54	DNP	DNP	3–3	4–1	2-0	5-4	2-5	5–1	2-0	1-3	2-1	4-0	4-2
Jones, A.	32-22	54	1-2	4-3	2-1	2-2	2-2	4-0	2-5	3-0	3-1	3-2	DNP	4–1	2-3
Jenkins, Ja.	32-12	44	5-0	1-0	2-1	4-0	3-3	4-2	1-3	2-1	3–1	4-0	1-0	2-1	-
Lemmens, D.	18-25	43	0-1	1-1	1-4	0-2	5-3	1-4	2-3	0-1	2-1	4-2	1-1	1-0	0-2
Hicks, B.	25-13	38	1-0	0-1	4-2	0-1	-	2-2	0-3	-	3–1	5-0	5-2	2-0	3–1
Howard, J.	19-10	29	3-2	1-1	0-1	3-0	0-1	2-3	2-1	DNP	DNP	1-0	0-1	2-0	5-0
Powell, R.	16-9	25	0-1	1-0	1-0	-	1-0	-	2-0	2-1	0-2	1-1	6-3	1-1	1-0
Floyd, S.	10-13	23	1-2	1-0	-	0-2	1-1	0-1	-	1-1	3-4	-	2-1	-	1-1
Hunter, O.	9-14	23	0-4	1-0	-	1-2	1-0	0-1	1-3	-	0-2	1-0	-	3–1	1-1
Elam, M.	16-6	22	3-1	2-0	-	3–1	3-2	-	-	-	1-2	-	3-0	1-0	-
Riggs, C.	13-5	18	1-1	1-0	-	2-2	-	-	-	3-0	2-0	1-1	1-0	1-0	1-1
Sanders, T.	7-11	18	DNP	-	2-0	-	1-4	2-2	1-2	0-1	-	1-1	0-1	-	DNP
Jenkins, M.	13-2	15	-	DNP	1-1	-	6-1	2-0	4-0						
Brown, J.	11-4	15	1-1	0-2	1-1	1-0	-	1-0	-	1-0	1-0	2-0	DNP	DNP	3-0
Evans, J.	10-4	14	1-1	1-0	-	3-0	1-1	_	-	0-1	-	-	-	1-0	3–1
Edwards, L.	11-3	14	4-0	2-0	-	0-1	-	_	-	-	2-1	-	3–1	_	-
Green, W.	11-2	13	-	2-0	-	-	1-1	1-0	-	1-0	1-0	-	3-0	2-0	0-1
Ball, N.	3-7	10	-	0-2	1-0	0-1	-	0-1	-	_	1-1	_	0-1	_	1-1
Marsh, L.	4-5	9	1-0	-	DNP	DNP	-	1-2	1-3	_	1-0	_	-	DNP	DNP
Antwine, B.	6-3	9	1-0	_	1-0	DNP	1-0	DNP	DNP	DNP	1-0	1-1	0-1	_	1-1
Watkins, J.	5-3	8	-	1-0	DNP	1-0	-	-	DNP	DNP	0-1	-	1-1	-	2-1
Gillislee, M.	3-3	6	0-1	1-1	-	-	-	-	-	DNP	-	0-1	-	1-0	1-0
McCray, L.	5-1	6	-	1-0	DNP	0-1	-	DNP	DNP	-	1-0	2-0	-	1-0	-
Clark, R.	2-4	6	-	1-1	0-2	-	-	1-0	-	DNP	DNP	-	0-1	_	-
Hammond, F.	4-2	6	DNP	DNP	1-2	2-0	-	_	-	_	-	_	-	_	1-0
Patton, S.	4-1	5	DNP	DNP	DNP	_	-	_	-	1-1	1-0	_	1-0	_	1-0

TOTAL TACKLES	UA-A	Total	MU	USF	UT	UK	UA	LSU	MS	GA	VU	SC	ASU	FS	PSU
Okine, E.	3-2	5	1-0	-	-	1-0	1-0	0-1	-	-	0-1	-	-	DNP	DNP
Easley, D.	1-3	4	0-1	DNP	-	DNP	0-1	DNP	DNP	1-0	DNP	DNP	0-1	DNP	-
Johnson, K.	2-2	4	1-0	-	-	-	-	-	-	-	0-1	-	1-1	-	DNP
Debose, A.	2-0	2	DNP	-	-	-	-	-	1-0	DNP	-	-	DNP	1-0	-
Hines, O.	2-0	2	-	-	-	-	-	-	-	1-0	-	1-0	-	-	-
Peek, S. LB	2-0	2	DNP	DNP	DNP	DNP	DNP	DNP	DNP	DNP	DNP	DNP	2-0	DNP	-
Burton, T.	1-1	2	-	-	1-1	-	-	-	-	-	-	-	-	-	-
Kitchens, D. LB	0-2	2	DNP	DNP	-	-	-	-	-	-	0-1	-	DNP	DNP	0-1
Sturgis, C	0-1	1	-	0-1	-	-	DNP	DNP	DNP	DNP	DNP	DNP	DNP	DNP	DNP
Finley, D. LB	0-1	1	DNP	DNP	-	-	0-1	-	DNP						
Guido, C.	0-1	1	-	-	0-1	-	-	-	-	-	-	-	-	-	-
Henry, C	1-0	1	-	-	-	-	1-0	-	-	-	-	-	-	-	-
Alajajian, N.	1-0	1	-	-	-	-	-	-	-	-	1-0	-	-	-	DNP
Gilbert, M.	1-0	1	-	-	-	-	-	1-0-	-	-	-	-	-	-	-
Brust, Z.	1-0	1	DNP	DNP	DNP	DNP	DNP	DNP	DNP	1-0	-	-	-	DNP	DNP
Reed, J.	1-0	1	DNP	DNP	-	-	-	-	-	-	-	-	-	-	1-0
Brown, M.	0-1	1	DNP	-	DNP	0-1	DNP	DNP	DNP	DNP	DNP	DNP	DNP	DNP	DNP
Carodine M.	1-0	1	-	DNP	DNP	DNP	DNP	DNP	DNP	DNP	DNP	DNP	1-0	DNP	DNP
Alli, S.	1-0	1	-	-	-	-	-	-	-	-	-	-	1-0	-	DNP

## Florida Tackle For Loss Game-by-Game

TACKLES FOR LOSS	UA-A	Total	MU	USF	UT	UK	UA	LSU	MS	GA	VU	SC	ASU	FS	PSU
Howard, J DT	8-4	12	3-17	-	_	1-1	_	3-11	1-1	DNP	DNP	1-1	-	2-5	1-3
Trattou, J. DE	8-4	12	-	-	1-2	2-2	1-4	1-1	2-3	1-2	1-3	-	1-1	2-2	-
Black, A. SS	9-2	11	2-4	-	1-2	-	-	1-1	-	2-22	1-3	3-5	-	-	1-1
Floyd, S. DT	5-3	8	1-1	1-1	-	1-1	-	-	-	-	3-10	-	1-2	-	1-2
Lemmens, D. DE	4-4	8	-	1-3	2-6	-	1-1	1-1	-	_	1-7	-	1-3	-	1-2
Jenkins, Ja. CB	5-1	6	1-4	1-6	-	_	1-2	-	1-5	_	1-4	_	-	1-0	-
Jones, A. LB	5-1	6	1-6	-	-	_	-	1-1	1-1	_	1-3	_	DNP	_	2-1
Jenkins, Je. LB	4-1	5	-	-	1-10	1-3	-	-	-	_	-	2-8	-	_	1-2
Green, W. DE	4-0	4	-	1-8	-	_	-	-	_	1-5	-	_	1-1	1-1	-
Bostic, J. LB	2-1	3	-	-	-	_	-	1-4	_	1-3	1-2	_	-		-
Hicks, B. LB	2-1	3	-	-	2-7	_	-	-	_	_	1-4	_	-	_	-
Antwine, B.	1-2	3	-	-	1-5	DNP	-	DNP	DNP	DNP	-	_	1-2	_	1-1
Powell, R. DE	2-1	3	1-2	-	1-4	_	-	-	-	_	-	_	1-1	_	-
Hunter, O.	2-1	3	1-4	-	-	_	-	-	-	_	-	_	-	1-1	1-1
Sanders, T. DT	1-1	2	DNP	_	1-2	_	-	1-0	-	_	-	_	-	_	DNP
Elam, M	1-1	2	1-2	-	-	_	1-1	-	-	_	-	_	-	_	-
Johnson, K. DE	0-2	2	-	-	-	_	-	-	-	_	1-2	_	1-1	_	DNP
Hill, W.	0-2	2	DNP	DNP	-	_	-	2-1	-	_	-	_	-	_	-
McCray, L. DE	0-1	1	-	-	DNP	1-1	-	DNP	DNP	-	-	-	-	-	-
Ball, N. LB	0-1	1	-	-	-	-	-	-	-	_	-	-	1-0	-	-
Okine, E. DE	1-0	1	-	-	-	1-5	-	-	-	-	-	-	-	DNP	DNP
Riggs, C. CB	1-0	1	-	-	-	-	-	-	-	-	1-5	-	-	-	-
Brown, J. CB	1-0	1	-	-	-	-	-	-	-	-	1-4	-	DNP	DNP	_

## Florida Sacks Game-by-Game

SACKS	UA-A	Total	MU	USF	UT	UK	UA	LSU	MS	GA	VU	SC	ASU	FS	PSU
Lemmens, D. DE	2-2	4	-	-	2-6	-	1-1	-	-	-	1-7	-	-	-	-
Hicks, B. LB	2-1	3	-	-	2-7	-	-	-	-	-	1-4	-	-	-	-
Howard, J DT	2-1	3	2-12	-	-	-	-	1-4	-	DNP	DNP	-	-	-	-
Trattou, J. DE	1-1	2	-	-	1-2	-	-	-	-	-	1-3	-	-	-	-
Bostic, J. LB	1-1	2	-	-	-	-	-	1-4	-	1-3	-	-	-	-	-
Jenkins, Je. LB	2-0	2	-	-	1-10	-	-	-	-	-	-	1-7	-	-	-
Okine, E. DE	1-0	1	-	-	-	1-5	-	-	-	-	-	-	-	DNP	DNP
Jones, A. LB	1-0	1	-	-	-	-	-	-	-	-	1-3	-	DNP	-	-
Antwine, B.	1-0	1	-	-	1-5	DNP	-	DNP	DNP	DNP	-	-	-	-	-
Elam, M	1-0	1	-	-	-	-	1-1	-	-	-	-	-	-	-	-
Jenkins, Ja. CB	1-0	1	-	1-6	-	-	-	-	-	-	-	-	-	-	-
Powell, R. DE	1-0	1	-	-	1-4	-	-	-	-	-	-	-	-	-	-
Black, A. SS	1-0	1	-	-	-	-	-	-	-	1-20	-	-	-	-	-
Green, W. DE	1-0	1	-	-	-	-	-	-	-	-	-	-	1-1	-	-

## **Florida Games Played**

## PLAYER	GP-GS	MU	USF	UT	UK	UA	LSU	MS	GA	VU	SC	ASU	FS	PSU
58 Alajajian, N.	13/-	XXX												
89 Alli, S.	13/-	XXX												
47 Antwine, B.	9/1	XXX	XXX	XXX		XXX				XXX	XXX	START	XXX	XXX
48 Ball, N.	13/-	XXX												
61 Beemer, G.	1/-											XXX		
35 Black, A.	13/13	START												
52 Bostic, J.	13/6	START	START	START	START	START	XXX	XXX	XXX	XXX	XXX	XXX	START	XXX
12 Brantley, J.	13/13	START												

## Games Played (cont.)

uames riayeu (com.)														
## PLAYER	GP-GS	MU	USF	UT	UK	UA	LSU	MS	GA	VU	SC	ASU	FS	PSU
8 Brown, J.	11/10	XXX	START	START	START	START	START	START	START	START	START			START
33 Brown, M.	2/-		XXX		XXX									
98 Brust, Z.	4/-								XXX	XXX	XXX	XXX		
8 Burton, T.	13/11	XXX	START	START	START	START	START	XXX	START	START	START	START	START	START
41 Carodine, M.	2/-	XXX										XXX		
32 Christian, G.	9/-	XXX	XXX	XXX		XXX			XXX	XXX		XXX	XXX	XXX
81 Clark, R.	11/-	XXX	XXX	XXX	XXX	XXX	XXX	XXX			XXX	XXX	XXX	XXX
34 Clark, T.	2/-						111	111	111	XXX		XXX		
47 Crofoot, J.	9/-					XXX	XXX	XXX	XXX	XXX	XXX	XXX	XXX	XXX
4 Debose, A.	10/2		XXX	XXX	START	XXX	XXX	START		XXX	XXX	· · ·	XXX	XXX
2 Demps, J.	11/5	START	XXX	START	START	START		XXX	XXX		XXX	XXX	XXX	START
30 Dowling, J.	2/-	XXX			XXX							• • • •		
84 Dunbar, Q.	1/-	XXX		···		 VVV			···			···		vvv
58 Easley, D.	6/-	XXX	 WWW	XXX	···	XXX	 WW	 VVV	XXX	···	···	XXX	 VVV	XXX
26 Edwards, L.	13/- 13/-	XXX	XXX	XXX	XXX	XXX	XXX	XXX	XXX	XXX	XXX	XXX	XXX	XXX
22 Elam, M	13/3	START	START	XXX	XXX	XXX	XXX	XXX	XXX	XXX	XXX	XXX	XXX	XXX START
24 Evans, J.	13/-	XXX	XXX	XXX	XXX	XXX	XXX	XXX	XXX	XXX	XXX	XXX	XXX	XXX
59 Fairbanks, J.					XXX									
13 Finley, D.	13/2	XXX	XXX	XXX	START	XXX	XXX	XXX	XXX	XXX	XXX	XXX	XXX	START
73 Floyd, S.	13/13	START	START	START	START	START	START	START	START	START	START	START	START	
76 Gilbert, M.					XXX								XXX	START
23 Gillislee, M.	12/- 13/-	XXX	XXX	XXX	XXX	XXX	XXX	XXX	 VVV	XXX	XXX	XXX	XXX	XXX
96 Green, W.	13/-		XXX					XXX	XXX				XXX	
54 Guido, C.		XXX		XXX	XXX	XXX	XXX	XXX	XXX	XXX	XXX START	XXX		XXX
67 Halapio, J.	12/7	START	START	XXX	XXX	XXX	START	CTADT	XXX	START		XXX	START	START
85 Hammond, F. 72 Harrison, J.	11/7 13/1	XXX	XXX	XXX	START XXX	XXX	XXX	START XXX	START	START XXX	START	START	START	XXX START
									XXX		XXX	XXX	XXX	
17 Henry, C	13/- 13/5	XXX	XXX	XXX	XXX	XXX	XXX	XXX START	XXX START	XXX START	XXX	XXX START	XXX	XXX
40 Hicks, B.				START	START	START	START				START		START	XXX
10 Hill, W.	11/10 13/7	XXX	START	XXX	XXX	XXX	XXX	START START	START START	START START	START	START	START START	XXX
82 Hines, O.	11/8	START	START	START	START	START	START	START			XXX	START		START
6 Howard, J	13/6	START	XXX	START	XXX	START		XXX	CTA DT	XXX	XXX	XXX	START	START
99 Hunter, O.							XXX		START					START
74 Hurt, M.	12/11	START	START	START	START	START	START	START	START	START	START	START	XXX	
1 Jenkins, Ja.	12/11	START	START	START	XXX	START	START	START	START	START	START	START	START	OTA DT
43 Jenkins, Je.	13/11	START	START	XXX	START	XXX	START	START	START	START	START	START	START	START
36 Jenkins, M.	6/3	START	OTA DT	OTA DT	OTA DT	OTA DT	OTA DT	OTA DT	OTA DT	XXX	XXX	START	START	XXX
57 Johnson, C.	12/11		START	START	START	START	START	START	START	XXX	START	START	START	START
93 Johnson, K.	12/-	XXX	XXX	XXX	XXX	XXX	XXX	XXX	XXX	XXX	XXX	XXX	XXX	
57 Johnson, S.	1/-		OTA DT	OTART	OTART	OTART	OTART	OTART	OTART	OTART	OTADT	XXX	 VVV	OTART
16 Jones, A.	12/11	START	START	START	START	START	START	START	START	START	START		XXX	START
49 Kitchens, D.	9/-	···	···	XXX	XXX	XXX	XXX	XXX	XXX	XXX	XXX	 WW	 VVV	XXX
64 Koehne, K.	13/-	XXX	XXX	XXX	XXX	XXX	XXX	XXX	XXX	XXX	XXX	XXX	XXX	XXX
44 Lemmens, D.	13/13	START	START	START	START	START	START	START	START	START	START	START	START	START
90 Marsh, L.	9/5	XXX	START		···	XXX	START	START	XXX	START	START	XXX	···	 VVV
34 McCray, L.	10/-	XXX	XXX		XXX	XXX		074.07	XXX	XXX	XXX	XXX	XXX	XXX
21 Moody, E.	10/3	XXX	START	XXX	XXX	XXX	START	START	 WW	XXX	XXX	XXX	 VVV	OTA DT
9 Moore, C.	13/7	START	START	START	XXX	START	START	XXX	XXX	XXX	XXX	START	XXX	START
73 Nixon, X.	12/8	···	XXX	START	START	START	XXX	START	START	START	XXX	START	START	XXX
91 Okine, E.	10/-	XXX	XXX	XXX	XXX	XXX	XXX		XXX	XXX	XXX	XXX		
80 Parks, D.	2/-	XXX	XXX		···	 VVV	 WW	···	 WWW	···	···	 VVV	 WW	 VVV
83 Patton, S.	10/-				XXX	XXX	XXX	XXX	XXX	XXX	XXX	XXX	XXX	XXX
53 Peek, S.	1/-						111					XXX		
97 Phillips, B.	3/-					XXX	XXX	XXX		···		···		
87 Postell, J.	2/-	OTA DT	OTA DT	OTA DT	OTA DT	OTA DT	OTA DT	OTA DT	OTA DT	XXX	OTA DT	XXX	CTART	OTA DT
55 Pouncey, M.	13/13	START	START	START	START	START	START	START	START	START	START	START	START	START
7 Powell, R.	13/1	XXX	XXX	XXX	XXX	XXX	XXX	XXX	XXX	XXX	XXX	START	XXX	XXX
45 Pridemore, T.J.	10/1	START	XXX	XXX	XXX	XXX	XXX	XXX	XXX	XXX	XXX	OTA DT	OTADT	 VVV
3 Rainey, C.	8/6	START	XXX	OTART	···	OTART	 OTA DT	···	START	START	START	START	START	XXX
11 Reed, J.	12/4	 VVV	XXX	START	XXX	START	START	XXX	XXX	XXX	XXX	XXX	XXX	START
31 Riggs, C.	13/3	XXX	XXX	XXX	START	XXX	XXX	XXX	XXX	XXX	START	XXX	XXX	START
50 Robey, S.	10/-		XXX	XXX	XXX	XXX	XXX	XXX	OTA DT	XXX	OTADT	XXX	XXX	XXX
92 Sanders, T.	11/8	 VVV	XXX	START	XXX	START	START	XXX	START	START	START	START	START	 vvv
70 Schmieder, S.	12/-	XXX	 VVV	XXX	XXX	XXX	XXX	XXX	XXX	XXX	XXX	XXX	XXX	XXX
29 Shaw, J.	1/-	···	XXX											
77 Silberman, I.	1/-	XXX	···	 VVV	···	···	 VVV	 WW	···	 VVV	···	 WWW	 VVV	 VVV
60 Steinmann, W.	12/-	VVV	XXX	XXX	XXX	XXX	XXX	XXX	XXX	XXX	XXX	XXX	XXX	XXX
19 Sturgis, C	4/-	XXX	XXX	XXX	XXX		OTADT	OTART		OTART	 OTADT	 WW	OTART	OTA DT
6 Thompson, D.	13/12	START	START	START	START	START	START	START	START	START	START	XXX	START	START
94 Trattou, J.	13/13	START	START	START	START	START	START	START	START	START	START	START	START	START
14 Watkins, J.	10/-	XXX	XXX		XXX	XXX	XXX	···	···	XXX	XXX	XXX	XXX	XXX
42 Wilks, S.	7/-					···	XXX	XXX	XXX	XXX	XXX	XXX	XXX	···
7 Williams, J.	8/-					XXX	XXX	XXX	XXX	XXX	XXX	XXX		XXX
66 Wilson, J.	2/1	START	XXX											
78 Young, D.	2/-	XXX	XXX											

## 2010 Game-by-Game Reviews

## No. 4 Florida 34 • Miami University 12

September 4, 2010

## Ben Hill Griffin Stadium at Florida Field, Gainesville, Florida

Gainesville, Fla. – The No. 4/3 Florida Gators opened the 2010 football season with a 34-12 victory over the Miami University RedHawks, debuting seven new starters in front of a crowd of 90,178, the fourth-largest crowd for a season-opener in school history. Redshirt junior quarterback John Brantley made his first career start for the Gators and went 17-for-25 for 113 yards and tossed two touchdown passes while connecting with five different receivers. The Gators defense came up big, picking off four passes on the game, returning one for a touchdown while scoring or setting up 21 of UF's 34 points. In the second quarter, cornerback Janoris Jenkins kicked things into high gear after snagging the Gators' second interception and first score of the game. Safety Ahmad Black captured the third interception of the first half and finished it with a 40-yard return to the MU 3-yard-line to keep the defense rolling for the Gators.

Team	1	2	3	4	Final	
Miami	3	3	3	3	12	
Florida	0	21	0	13	34	

### **SCORING SUMMARY**

Qtr	Time	Scoring Play	V-H
1st	07:01	MU - Cook, T. 33 yd field goal, 4-14/2:32	3 – 0
2nd	13:14	UF – Jenkins, Ja. 67 yd interception return (Sturgis, C kick)	3 – 7
	09:27	UF – Hines, O. 10 yd pass from Brantley, J. (Sturgis, C kick), 5-21/2:18	3 – 14
	08:03	UF - Burton, T. 2 yd run (Sturgis, C kick), 2-3/0:48	3 – 21
	00:21	MU - Cook, T. 31 yd field goal, 16-61/7:42	6 – 21
3rd	06:33	MU - Cook, T. 31 yd field goal, 6-15/2:14	9 - 21
4th	13:24	MU - Cook, T. 33 yd field goal, 9-57/4:43	12 – 21
	12:31	UF – Demps, J. 72 yd run (Sturgis, C kick failed), 2-75/0:53	12 – 27
	01:21	UF – Rainey, C. 25 yd pass from Brantley, J. (Sturgis, C kick), 5-55/2:14	12 – 34

TEAM STATISTICS	UF	MU
First Downs:	12	16
Time Of Possession:	25:16	34:44
Total Net Yards: (Ru/Pa):	212 (99/113)	212 (4/208)
Sacks/Yards:	2-12	0-0
Punts/Average:	1/27.0	3/29.7
Penalties/Yards:	6-51	9-51
Fumbles/Lost:	8-3	0-0

## INDIVIDUAL STATISTICS

PASSING: UF: J. Brantley 17-25-113 (2 TD); MU: Z. Dysert 25-44-191 (4 INT), R. Kennedy 1-2-17

RUSHING: UF: J. Demps 8-98 (TD), M. Gillislee 6-55, E. Moody 5-5, 2-4 (TD), C. Rainey 3-1, J. Brantley 3-(-9); MU: T. Woods 5-19, R. Lawson 1-3, Z. Dysert 8-2, T. Merriweather 5-(-2), J. Rogers 1-(-3), A. Robinson 2-(-15)

RECEIVING: UF: C. Rainey 6-34 (TD), J. Demps 4-4, O. Hines 3-49 (TD), D. Thompson 3-24, T. Burton 1-2; MU: A. Robinson 11-111, J. Rogers 4-16, T. Woods 3-(-1), C. Givens 2-25, T. Merriweather 2-18, D. Paine 2-11, K. Bruton 1-17, N. Harwell 1-11

INTERCEPTIONS: UF: Ja. Jenkins 1-67 (TD), A. Black 1-40, J. Brown 1-0, J. Bostic 1-(-1); MU: None

SACKS: UF: J. Howard 2-12; MU: None

**PUNTING: UF:** C. Henry 1-27 (27.0); **MU:** Z. Murphy 2-78 (39.0); R. Kennedy 1-11 (11.0)

PUNT RETURNS: UF: C. Rainey 1-15 (15.0), M. Elam 1-0 (1.0); MU: None KICKOFF RETURNS: UF: M. Gillislee 2-65 (32.5), J. Demps 2-56 (28.0), W. Green 1-8 (8.0); MU: D. Paine 6-125 (20.8)

MISSED FIELD GOALS: UF: C. Sturgis 44; MU: None

## No. 8 Florida 38 • USF 14

September 11, 2010

### Ben Hill Griffin Stadium at Florida Field, Gainesville, Florida

Gainesville, Fla. - The No. 8 Florida Gators' first meeting with USF resulted in a 38-14 victory in front of a crowd of 90,612 in The Swamp. The win extended the Gators regular season win streak to 22 games. The Gators' defense pulled off a second consecutive four-interception game as three different Gators combined for the four interceptions which set up 21 of the Gators' 38 points. John Brantley threw for 172 yards and two touchdowns, while wide receiver Deonte Thompson led the Gator receiving corps with 83 yards on six receptions. With one minute remaining in the first half, safety Ahmad Black grabbed an interception to set up an 11yard touchdown from Brantley to Carl Moore, which tied the game at 7-7. The Gators were able to capitalize on an early third-quarter fumble with a 1:27 drive that resulted in a 62-yard touchdown run by Demps, putting UF in the lead, 14-7. Once again, the Gator defense came up big with an interception by Janoris Jenkins, the Gators' fourth pick of the game. To close out the scoring, Brantley connected with Jordan Reed for a two-yard touchdown, the first of Reed's career, to finalize the margin at 38-14.

Team	1	2	3	4	Final	
USF	7	0	7	0	14	
Florida	0	7	21	10	38	

#### **SCORING SUMMARY**

Qtr	Time	Scoring Play	V-H
1st	03:53	USF – Ketchel, A. 2 yd pass from Daniels, B.J. (Schwartz, E. kick), 17-96/9:58	7 – 0
2nd	00:44	<b>UF</b> – Moore, C. 11 yd pass from Brantley, J. (Sturgis, C kick), 3-29/0:16	7 – 7
3rd	07:24	<b>UF</b> – Demps, J. 62 yd run (Sturgis, C kick), 3-88/1:27	7 – 14
	04:44	<b>UF</b> – Gillislee, M. 4 yd run (Sturgis, C kick), 4-35/1:40	7 – 21
	02:32	UF - Trattou, J. 35 yd interception return (Sturgis, C kick)	7 – 28
	00:25	USF – Murray,D. 3 yd run (Schwartz, E. kick), 5-69/2:00	14 – 28
4th		UF – Sturgis, C 22 yd field goal, 7-35/3:05 UF – Reed, J. 2 yd pass from Brantley, J. (Sturgis, C kick), 13-57/7:22	14 – 31 14 – 38

TEAM STATISTICS	UF	USF
First Downs:	21	16
Time Of Possession:	31:55	28:05
Total Net Yards: (Ru/Pa):	423 (251/172)	330 (244/86)
Sacks/Yards:	1-6	1-11
Punts/Average:	4/43.5	5/48.8
Penalties/Yards:	8-56	7-45
Fumbles/Lost:	2-0	2-1

### **INDIVIDUAL STATISTICS**

PASSING: UF: J. Brantley 18-31-172 (2 TD); USF: BJ. Daniels 5-20-84 (TD, 4 INT), B. Eveld 1-3-2

RUSHING: UF: J. Demps 11-139 (TD), E. Moody 14-54, M. Gillislee 4-29 (TD), M. Brown 3-23, C. Rainey 1-15, T. Burton 2-7, J. Brantley 2-(-16); USF: BJ. Daniels 17-107, D. Murray 11-62 (TD), M. Plancher 6-32, L. Lamar 2-27, M. Shaw 3-16

**RECEIVING: UF:** D. Thompson 6-83, C. Moore 5-40 (TD), O. Hines 2-6, T. Burton 2-5, J. Demps 1-21, R. Clark 1-15, J. Reed 1-2 (TD); **USF:** A. Shields 3-21, E. Landi 1-51, D. Bogan 1-12, A. Ketchel 1-2 (TD)

INTERCEPTIONS: UF: A. Black 2-2, J. Trattou 1-35 (TD), Ja. Jenkins 1-1; USF: None

SACKS: UF: Ja. Jenkins 1-6; USF: J. Lejiste 1-11

**PUNTING: UF:** C. Henry 4-174 (43.5); **USF:** Brockhaus-Kann 5-244 (48.8)

**PUNT RETURNS: UF:** C. Rainey 2-2 (1.0), Ja. Jenkins 1-30 (30.0); **USF:** T. Mitchell 1-1 (1.0)

KICKOFF RETURNS: UF: J. Demps 2-95 (47.5); USF: L. Lamar 3-87 (29.0), A. Shields 1-13 (13.0)

MISSED FIELD GOALS: UF: C. Sturgis 39; USF: None

## No. 10 Florida 31 • Tennessee 17

## September 18, 2010 Neyland Stadium, Knoxville, Tennessee

Knoxville, Tenn. - The No. 10 Florida Gators beat the Tennessee Volunteers, 31-17, in front of 102,455 fans at Neyland Stadium in Knoxville, Tenn. With the win, the Gators moved to 6-0 in SEC season openers under head coach Urban Meyer. The first half was a tale of two defenses, as both teams held each other to less than 100 yards of total offense in the first half, with UF holding a 7-3 halftime edge on Mike Gillislee's two-yard scoring run. The Gators extended their lead to 10-3 in the third quarter, but the Volunteers answered back quickly with a threeplay, 71-yard drive for a Tennessee touchdown, tying things up at 10 with 8:59 remaining in the third quarter. With the Gators facing fourth-and-six in the third quarter, Florida drew up a fake punt play to Omarius Hines, who rushed 36 yards, giving Florida a first down. Brantley then found Frankie Hammond, Jr. in the end zone with a seven-yard pass, giving the Gators a 17-10 lead with 4:31 remaining in the third quarter. Gillislee added another touchdown late in the third, but in the fourth quarter, Chris Simms hit Justin Hunter with a 35-yard pass for a Tennessee touchdown on fourth down, closing Florida's lead to 24-17. But Trey Burton capped the ensuing drive with his second rushing touchdown of the season, giving the Gators a 31-17 lead with 6:15 remaining in the fourth quarter.

Team	1	2	3	4	Final
Florida	0	7	17	7	31
Tennessee	3	0	7	7	17

#### **SCORING SUMMARY**

Time	Scoring Play	V-H
01:17	UT - Lincoln, D. 49 yd field goal, 8-25/3:08	0 – 3
11:49	UF - Gillislee, M. 2 yd run (Šturgis, C kick), 9-42/4:19	7 – 3
08:59	UT – Moore, D. 49 yd pass from Simms, M. (Lincoln, D. kick), 3-71/1:20	10 – 3 10 – 10 17 – 10
	(Sturgis, C kick), 10-65/4:22	24 – 10
	(Lincoln, D. kick), 6-51/1:52	24 – 17 31 – 17
	01:17 11:49 10:25 08:59 04:31 00:12 11:24	10:25 UF – Sturgis, C 44 yd field goal, 10-53/4:35 08:59 UT – Moore, D. 49 yd pass from Simms, M. (Lincoln, D. kick), 3-71/1:20 04:31 UF – Hammond, F. 7 yd pass from Brantley, J. (Sturgis, C kick), 10-65/4:22 00:12 UF – Gillislee, M. 5 yd run (Sturgis, C kick), 5-40/2:26 11:24 UT – Hunter, J. 35 yd pass from Simms, M. (Lincoln, D. kick), 6-51/1:52 06:15 UF – Burton, T. 2 yd run (Sturgis, C kick),

TEAM STATISTICS	UF	TENN
FIRST DOWNS:	18	11
TIME OF POSSESSION:	36:46	23:14
TOTAL NET YARDS: (Ru/Pa):	317 (150/167)	288 (29/259)
SACKS/Yards:	6-34	1-8
PUNTS/Average:	3/43.7	5/44.4
PENALTIES/Yards:	5-25	9-54
FUMBLES/Lost:	4-2	1-1

#### **INDIVIDUAL STATISTICS**

**PASSING: UF:** J. Brantley 14-23-167 (TD); **TENN:** M. Simms 19-31-259 (2 TD, 2 INT)

**RUSHING: UF:** J. Demps 26-73, O. Hines 1-36, M. Gillislee 8-27 (2 TD), E. Moody 5-20, J. Brantley 4-9, T. Burton 2-4 (TD); **TENN:** D. Oku 5-24, T. Poole 10-23, M. Simms 8-(-18)

RECEIVING: UF: D. Thompson 4-55, J. Demps 3-34, C. Moore 2-26, O. Hines 2-15, J. Reed 1-22, R. Clark 1-8, F. Hammond 1-7 (TD); TENN: L. Stocker 5-41, Z. Rogers 4-53, J. Hunter 3-60 (TD), T. Poole 3-38, K. Cooper 2-12, D. Moore 1-49 (TD), D. Oku 1-6

INTERCEPTIONS: UF: J. Brown 1-4, J. Bostic 1-0; TENN: None

**SACKS: UF:** B. Hicks 1.5-7, Je. Jenkins1-10, D. Lemmens 1-6, B. Antwine 1-5, R. Powell, J. Trattou 0.5-2

**PUNTING: UF:** C. Henry 3-131 (43.7); **TENN:** C. Cunningham 5-222 (44.4)

PUNT RETURNS: UF: Ja. Jenkins 2-6 (3.0); TENN: E. Gordon 1-2 (2.0) KICKOFF RETURNS: UF: J. Demps 2-70 (35.0); TENN: D. Oku 4-84

(21.0), D. Moore 2-30 (15.0)

MISSED FIELD GOALS: UF: None; TENN: None

## No. 9 Florida 48 • Kentucky 14

September 25, 2010

## Ben Hill Griffin Stadium at Florida Field, Gainesville, Florida

Gainesville, Fla. - The ninth-ranked Florida Gators defeated the Kentucky Wildcats 48-14, delivering head coach Urban Meyer his 100th career win. Freshman quarterback Trey Burton led the way with a school-record six touchdowns the most by an SEC player since 2003. Burton had five touchdowns on five carries, and also added his first career touchdown reception to propel a Gator offense that finished with 466 yards in its most productive outing of the season. Burton's six touchdowns broke Tim Tebow's school record of five touchdowns set in 2007. He became just the fourth player in SEC history to have six or more touchdowns in a game. In front of a crowd of 90,547, Florida notched its 24th straight win against Kentucky, the second-longest active streak for a major Division I school against a major opponent. The win also extended a series of winning streaks for the Gators, 24 regular-season games, 14 home games and 16 regular-season SEC games. Late in the game, Omar Hunter accounted for Florida's first blocked field goal of the season. The blocked kick was the sixth against Kentucky and the 29th blocked kick in coach Urban Meyer's tenure. John Brantley threw for a career-high 248 yards, connecting on 24 of 35 passes to eight different Florida receivers. Leading the Florida receiving corps was Deonte Thompson with five receptions for 86 yards.

Team	1	2	3	4	Final	
Kentucky	0	7	7	0	14	
Florida	14	7	13	14	48	

#### **SCORING SUMMARY**

Qtr		Scoring Play	V-H
1st	11:09	UF – Burton, T. 11 yd run (Sturgis, C kick), 6-64/2:27	0 – 7
	02:40	UF – Burton, T. 11 yd pass from Brantley, J. (Sturgis, C kick), 12-85/5:15	0 – 14
2nd	06:14	UF – Brown, J. 52 yd interception return (Sturgis, C kick)	0 – 21
	03:22	UK – Matthews, C. 11 yd pass from Cobb, R. (McIntosh, C. kick), 7-71/2:52	7 – 21
3rd	09:56	UF – Burton, T. 10 yd run (Sturgis, C kick blocked), 11-83/5:04	7 – 27
	06:58	UK – Matthews, C. 27 yd pass from Hartline, M. (McIntosh, C. kick), 7-77/2:58	14 – 27
	01:20	UF – Burton, T. 9 yd run (Sturgis, C kick), 11-80/5:38	14 – 34
4th	13:11	UF – Burton, T. 3 yd run (Sturgis, C kick), 7-51/2:00	14 – 41
	06:38	UF – Burton, T. 7 yd run (Sturgis, C kick), 5-55/2:25	14 – 48

TEAM STATISTICS	UF	UK
First Downs:	26	23
Time Of Possession:	30:05	29:55
Total Net Yards: (Ru/Pa):	466 (176/290)	352 (99/253)
Sacks/Yards:	1-5	1-4
Punts/Average:	3/56.0	5/40.2
Penalties/Yards:	9-65	7-44
Fumbles/Lost:	0-0	0-0

## **INDIVIDUAL STATISTICS**

PASSING: UF: J. Brantley 24-35-248 (TD, INT), T. Burton 1-1-42; UK: M. Hartline 21-39-242 (TD, 2 INT), R. Cobb 1-2-11 (TD)

RUSHING: UF: J. Demps 8-57, E. Moody 10-48, T. Burton 5-40 (5 TD),
M. Gillislee 6-32, J. Brantley 4-1; UK: D. Locke 23-103, R. Cobb 2-3,
D. Russell 2-(-2), M. Hartline 1-(-5)

RECEIVING: UF: D. Thompson 5-86, T. Burton 5-37 (TD), C. Moore 4-72, A. Debose 4-36, J. Demps 3-2, O. Hines 2-55, R. Clark 1-4, M. Gillislee 1-(-2); UK: R. Cobb 7-67, C. Matthews 6-114 (2 TD), L. King 4-44, D. Locke 3-10, M Roark 2-18

INTERCEPTIONS: UF: J. Brown 1-52 (TD), J. Bostic 1-10; UK: R. Wilson 1-0 SACKS: UF: E. Okine 1-5; UK: L. McDermott 1-4

**PUNTING: UF:** C. Henry 3-168 (56.0); **UK:** R. Tydlacka 5-201 (40.2)

PUNT RETURNS: UF: Ja. Jenkins 3-38 (12.7); UK: R. Cobb 1-21 (21.0)

KICKOFF RETURNS: UF: J. Demps 2-39 (19.5); UK: D. Locke 4-80 (20.0), J. Priester 1-22 (22.0)

MISSED FIELD GOALS: UF: None; UK: C. McIntosh 35-Blocked

## No. 1 Alabama 31 • No. 7 Florida 6

## October 2, 2010 Bryant-Denny Stadium, Tuscaloosa, Alabama

Tuscaloosa, Ala. - In front of a crowd of 101,821 at Bryant-Denny Stadium in Tuscaloosa, Ala., No. 1 Alabama (5-0, 2-0 SEC) defeated No. 7 Florida (4-1, 2-1), 31-6, ending Florida's streak of 24 regular-season wins, 16 SEC wins and 13 consecutive road wins. Florida recorded 279 total yards to Alabama's 273, but the Gators' four turnovers proved costly in the loss. John Brantley completed 16 of 31 passes for 202 yards, but the Crimson Tide's 170 rushing yards carried Alabama and held the Gators without a touchdown for the first time since Oct. 1, 2005, when Alabama defeated Florida 31-3. The Crimson Tide started the game with a 10-play drive that featured five first downs, but the Gator defense limited them to a field goal at the 5:32 mark in the first quarter. On the following possession, the Gators ended a long drive with a Trey Burton interception in the endzone. On Alabama's next drive, running back Mark Ingram recorded the first touchdown of the night to begin the second quarter. The Crimson Tide defense held the Gators to zero first downs in two drives on offense between two more touchdowns, but Chas Henry was able to score his first career field goal to make the score 24-3 at the half. After another Chas Henry field goal, the Gator defense forced an Alabama three-and-out. Florida got the ball back, but Brantley threw his second interception of the night for a pick-six that put the Crimson Tide up 31-6.

Team	1	2	3	4	Final	
Florida	0	3	3	0	6	
Alabama	3	21	7	0	31	

#### **SCORING SUMMARY**

Qtr	Time	Scoring Play	V-H
1st	09:28	UA – Shelley, J. 28 yd field goal, 11-68/5:32	0 – 3
2nd	14:14	UA – Ingram, M. 6 yd run (Shelley, J. kick), 9-80/3:07	0 – 10
	07:50	UA – Ingram, M. 1 yd run (Shelley, J. kick), 8-42/4:21	0 – 17
	06:09	UA – Williams, M. 19 yd pass from Maze, M. (Shelley, J. kick), 2-18/0:44	0 – 24
	00:36	ÙF - Henry, C. 39 yd field goal, 8-15/2:31	3 – 24
3rd	10:23 06:10	UF – Henry, C. 21 yd field goal, 10-69/4:37 UA – Mosley, C.J. 35 yd interception return (Shelley, J. kick)	6 – 24 6 – 31

TEAM STATISTICS	UF	ALA
First Downs:	17	18
Time Of Possession:	32:50	27:10
Total Net Yards: (Ru/Pa):	281 (79/202)	273 (170/103)
Sacks/Yards:	2-2	1-8
Punts/Average:	3/62.3	4/40.2
Penalties/Yards:	7-49	5-47
Fumbles/Lost:	3-1	1-0

### INDIVIDUAL STATISTICS

PASSING: UF: J. Brantley 16-31-202(2 INT), T. Burton 0-1-0 (INT); ALA: G. McElroy 11-17-84, M. Maze 1-1-19 (TD)

RUSHING: UF: J. Demps 11-47, O. Hines 1-19, M. Gillislee 1-6, T. Burton 4-5, E. Moody 6-3, J. Brantley 8-(-1); ALA: T. Richardson 10-63, M. Ingram 12-47 (2 TD), G. McElroy 7-33, E Lacy 4-20, A.J. McCarron 1-2, J. Jones 0-5

RECEIVING: UF: T. Burton 4-33, D. Thompson 3-60, A. Debose, 2-30, F. Hammond 2-28, C. Moore 2-28, J. Reed 1-17, O. Hines 1-4, S. Alli 1-2; ALA: J. Jones 4-19, D. Hanks 3-33, M. Ingram 3-19, M. Williams 1-19, M. Maze 1-13

INTERCEPTIONS: UF: None; ALA: C.J. Mosley 1-35 (TD), D. Kirkpatrick 1-9, N. Johnson 1-0

SACKS: UF: D. Lemmens 1-1, M. Elam 1-1; ALA: M. Barron 1-8

PUNTING: UF: C. Henry 3-187 (62.3); ALA: C. Mandell 4-161 (40.2)

PUNT RETURNS: UF: Ja. Jenkins 2-6 (3.0); ALA: J. Jones 1-41 (41.0)

KICKOFF RETURNS: UF: M. Gillislee 2-49 (24.5), A. Debose 2-45 (22.5),

S. Patton 1-23 (23.0); ALA: T. Richardson 3-58 (19.3)

MISSED FIELD GOALS: UF: None; ALA: None

## No. 12 LSU 33 • No. 14 Florida 29

### October 9, 2010

## Ben Hill Griffin Stadium at Florida Field, Gainesville, Florida

Gainesville, Fla. - The No. 14/12 Florida Gators (4-2, 2-2 SEC) fell to the No. 12/9 Tigers (6-0, 2-1 SEC), 33-29, in a down-to-the-wire finish. The loss was coach Urban Meyer's first at home since Ole Miss in 2008 and was in front of a crowd of 90,721, the fourth-best attendance in school history. John Brantley threw for 154 yards and went 16-for-24 with one interception, but it was Andre Debose who stepped up for Florida with five returns for 154 yards. After the Tigers opened the game with a field goal and a three-and-out, Jelani Jenkins halted an LSU drive when he intercepted Jordan Jefferson. The interception set up a Gator touchdown when Jordan Reed pounded it in the end zone on a one-yard run as the Gators took the lead, 7-3. The Tigers answered back quickly with a 77-yard drive of their own, re-taking the lead, 10-7. After a Gator three-and-out, Tiger cornerback Patrick Peterson fumbled on the punt return which was recovered by Ahmad Black, his first career fumble recovery. Trey Burton then took back the lead for UF, 14-10, with a one yard touchdown run. Lee threw a 38-yard pass to Terrence Toliver for a touchdown putting the Tigers up. 17-14. After a Gator turnover, the Tigers would extend the lead to 20-14 before half-time. The third quarter was a defensive battle containing no scores. After a LSU fourth-quarter touchdown and failed two point conversion, Debose returned the kickoff 88 yards for a touchdown making the score 26-21, LSU. A 51-yard throw from Brantley to Carl Moore, Brantley's longest are pass, gave the go-ahead for a five-yard touchdown run by sophomore running back Mike Gillislee. The two-point conversion was successful putting the Gators in the lead, 29-26. After being stopped at the 36-yard line on a third-and-one, the Tigers faked a 53-yard field goal with 35 seconds left in the fourth quarter for a first down. The conversion set up the three-yard touchdown pass from Lee to Toliver, winning it for LSU, 33-29.

Team	1	2	3	4	Final	
LSU	3	17	0	13	33	
Florida	0	14	0	15	29	

#### **SCORING SUMMARY**

(	Ωtr	Time	Scoring Play	V-H
1	st	10:54	LSU - Jasper, J. 45 yd field goal, 8-40/4:06	3 – 0
2	2nd	14:54 08:40	UF - Reed, J. 1 yd run (Henry, C kick), 5-17/2:34 LSU - Jefferson, J. 1 yd run (Jasper, J. kick), 13- 77/6:14	3 – 7 10 – 7
			UF – Burton, T. 1 yd run (Henry, C kick), 4-16/2:04 LSU – Toliver, T. 38 yd pass from Lee, J. (Jasper, J. kick), 2-39/0:27	10 – 14 17 – 14
		00:00	LSÚ – Jasper, J. 39 yd field goal, 5-21/1:04	20 – 14
4	‡th	14:17	LSU – Jefferson, J. 3 yd run (Jefferson, J. rush failed), 8-38/3:50	26 – 14
			UF – Debose, A. 88 yd kickoff return (Henry, C kick) UF – Gillislee, M. 5 yd run (Hammond, F. pass from  Brantley, J.) 10-80/4-34	26 – 21 26 – 29

Brantley, J.), 10-80/4:34 00:06 LSU – Toliver, T. 3 yd pass from Lee, J. (Jasper, J. kick), 33 – 29 10-62/3:15

TEAM STATISTICS	UF	LSU
First Downs:	12	20
Time Of Possession:	25:52	34:08
Total Net Yards: (Ru/Pa):	243 (89/154)	385 (161/224)
Sacks/Yards:	1-8	3-20
Punts/Average:	4/52.5	4/41.8
Penalties/Yards:	11-69	6-61
Fumbles/Lost:	2-1	1-1

#### INDIVIDUAL STATISTICS

**PASSING: UF:** J. Brantley 16-24-154 (INT); **LSU:** Jo. Jefferson 7-12-100 (INT), J. Lee 9-11-124 (2 TD)

RUSHING: UF: T. Burton 9-35 (TD), E. Moody 8-34, M. Gillislee 6-20 (TD), O. Hines 1-10, A. Debose 1-9, J. Reed 2-0 (TD), J. Brantley 5-(-19); LSU: S. Ridley 28-83, Jo. Jefferson 11-42 (2 TD), M. Ford 2-24, R. Murphy 2-9, J. Jasper 1-5, A. Blue 1-4, R. Shepard 2-(-6)

RECEIVING: UF: C. Moore 4-95, M. Gillislee 3-17, E. Moody 3-9, T. Burton 3-1, D. Thompson 2-20, J. Reed 1-12; LSU: T. Toliver 6-111 (2 TD), S. Ware 3-14, R. Shepard 3-11, De. Peterson 2-38, R Randle 1-29, C. Clement 1-21

INTERCEPTIONS: UF: Ja. Jenkins 1-47; LSU: Mo. Claiborne 1-15 SACKS: UF: J. Bostic 0.5-4, J. Howard 0.5-4; LSU: D. Nevis 1.5-9, K. Sheppard 1-7, L. Edwards 0.5-4

PUNTING: UF: C. Henry 4-210 (52.5); LSU: D. Helton 3-123 (41.0), J. Jasper 1-44 (44.0)

PUNT RETURNS: UF: Ja. Jenkins 2-10 (5.0); LSU: Pa. Peterson 1-0 (0.0) KICKOFF RETURNS: UF: A. Debose 5-154 (30.8 TD); LSU: Pa. Peterson 4-106 (26.5), Mo. Claiborne 1-32 (32.0)

MISSED FIELD GOALS: UF: C. Henry 25-Missed; LSU: None

## Mississippi State 10 • No. 22 Florida 7

October 16, 2010

## Ben Hill Griffin Stadium at Florida Field, Gainesville, Florida

Gainesville, Fla. - Mississippi State (5-2, 2-2 SEC) held off No. 22 Florida (4-3, 2-3 SEC), 10-7, in another frantic finish in The Swamp. Playing on Homecoming in front of a crowd of 90,517 fans, it was the Gators' 40thconsecutive home game with over 90,000 spectators. In the first quarter, MSU kicker Sean Brauchle booted a 31-yard field goal for the first points of the game. A 38-yard Gator drive in the first quarter was halted when Johnathan Banks intercepted John Brantley's pass. On the ensuing drive, MSU marched 64 yards and used a six-yard touchdown scamper by Relf and a successful point-after attempt to increase its lead to 10-0. Later in the second quarter, Brantley connected with four different receivers on a 15-play drive to get the Gators to the 21-yard line. However, Henry was wide left on a missed field goal from 38 yards to leave UF's deficit at 10-0. On Florida's initial drive of the third quarter, Omarius Hines scored his first career rushing touchdown from five yards out to cap off a 13-play, 80-yard scoring drive. The touchdown put the Gators on the board and left them trailing, 10-7. On the next possession, Florida drove down to Mississippi State's 17-yard line, but fumbled, ending what looked to be a promising drive. However, MSU was unable to capitalize on the fumble and was forced to punt the ball back to the Gators, who took over at their own four-yard line with a little over two minutes on the clock. UF used a 14-play, 71-yard drive to move into position for a game-tying field goal as regulation wound down. With nine seconds remaining in regulation, Chas Henry misfired on a 42-yard field-goal attempt that would have tied the game, and the Bulldogs ran out the clock to notch their first victory in Gainesville since 1965.

Team	1	2	3	4	Final
MSU	10	0	0	0	10
Florida	0	0	7	0	7

### **SCORING SUMMARY**

Qtr	Time	Scoring Play	V-H
1st	08:03	MS – Brauchle, S. 31 yd field goal, 7-54/3:15	3 – 0
	00:45	MS - Relf, C. 6 yd run (Sean Brauchle kick), 11-64/4:58	10 – 0
3rd	04:15	UF – Hines, O. 5 yd run (Henry, C kick), 13-80/5:25	10 – 7

TEAM STATISTICS	UF	MSU
First Downs:	20	16
Time Of Possession:	28:46	31:14
Total Net Yards: (Ru/Pa):	361 (151/210)	245 (212/33)
Sacks/Yards:	0-0	3-18
Punts/Average:	4/47.0	6/43.3
Penalties/Yards:	6-60	6-45
Fumbles/Lost:	1-1	0-0

## **INDIVIDUAL STATISTICS**

PASSING: UF: J. Brantley 24-39-210 (INT); MSU: C. Relf 4-9-33

RUSHING: UF: O. Hines 6-58 (TD), T. Burton 8-43, J. Demps 5-36, M. Gillislee 6-33, R. Clark 1-(-2), J. Brantley 9-(-17); MSU: V. Ballard 20-98, C. Relf 22-82 (TD), C. Bumphis 3-21, R. Elliott 2-8, L. Perkins 1-5

RECEIVING: UF: F. Hammond 5-69, T. Burton 5-37, C. Moore 3-35, J. Demps 3-7, D. Thompson 2-25, R. Clark 2-21, M. Gillislee 2-2, J. Reed 1-11, A. Debose 1-3; MSU: C. Bumphis 1-30, B. Henderson 1-4, A. Clark 1-4, V. Ballard 1-(-5)

INTERCEPTIONS: UF: None; MSU: J. Banks 1-12

**SACKS: UF:** None; **MSU:** C. White 2.5-16, K.J. Wright 0.5-2

PUNTING: UF: C. Henry 4-188 (47.0); MSU: H. Hutchins 6-260 (43.3)

PUNT RETURNS: UF: Ja. Jenkins 1-5 (5.0); MSU: None

KICKOFF RETURNS: UF: A. Debose 3-63 (21.0); MSU: S. Hemphill 1-0 (0.0)

MISSED FIELD GOALS: UF: C. Henry 38,42-Missed; MSU: S. Brauchle

## Florida 34 • Georgia 31

## EverBank Field, Jacksonville, Florida October 30, 2010

Jacksonville, Fla. – Chas Henry connected on a 37-yard field goal in overtime to lift Florida (5-3, 3-3 SEC) over Georgia (4-5, 3-4 SEC), 34-31, in the first-ever overtime affair between the two Eastern Division rivals in the 88th meeting of the series. The teams played the annual game at EverBank Field in Jacksonville, Fla. in front of a crowd of 84,444. On Georgia's possession in the extra period, Will Hill intercepted a pass from quarterback Aaron Murray and raced down the sideline for an apparent game-ending touchdown. However, he was ruled out of bounds after an 89-yard return, meaning that Florida was to begin its possession at UGA's 25-yard line. After UF ran three plays and gained six yards, Henry delivered the gamewinning 37-yard field goal giving the Orange and Blue its 18th win in the last 21 encounters with the Bulldogs. In the game, Hill had two picks and also thwarted a two-point conversion with a catch in the end zone. For Florida, Trey Burton had career highs in both carries (17) and yards (110), highlighted by a spectacular 51-yard touchdown with 6:56 remaining in regulation that gave the Gators a seven-point lead. Chris Rainey totaled 241 all-purpose yards, 148 on six kick returns, 84 rushing on 16 carries and nine receiving on two catches. He scored the game's first points on a season-high 20-yard rush in the second quarter. John Brantley completed 16 of 25 passes for 193 yards and one interception, while six different players had multiple receptions and accounted of 219 yards receiving for Florida. Burton had a team-high five catches for 35 yards, while Omarius Hines led the Gators with 50 yards on four receptions. Frankie Hammond Jr. also chipped in with three receptions for 46 yards.

Team		1	2	3	4	OT	Final
Florida		0	21	0	10	3	34
Georgia	a	0	7	3	21	0	31
SCORI	SCORING SUMMARY						
Qtr	Time	Scori	ng Play				<b>V-H</b> 7 – 0
2nd	14:41	UF – 11-91	Rainey, C. 2 /3:28	!0 yd run (F	Henry, C kic	k),	
	12:22		King, T. 63 (Walsh kick)			urray	7 – 7
	06:06		Demps, J. 2			),	14 – 7
	03:35	UF - 2-41/	Burton, T. 1 0:10	yd run (He	enry, C kick)	,	21 – 7
3rd	05:18	GA -	Blair Walsh	28 yd field	goal, 14-65	5/6:10	21 – 10
4th	14:57	GA –	Washaun E failed), 8-69	aley 4 yd ri /3:43	un (Aaron M	lurray	21 – 16
			Henry, C 34				24 - 16
	09:01		Orson Char ay (Aaron Mu			aron	24 – 24
	06:56	UF – 5-75/	Burton, T. 5	1 yď run (Ĥ	lenry, C kicl	k),	31 – 24
	04:36	(Blair	A.J. Green Walsh kick)	, 7-43/2:20	)	,	31 – 31
OT	15:00	ÚF –	Henry, C 37	yd field go	oal, 4-6/0:00	)	34 – 31
TEAM S	STATIST	ICS			UF		UGA
First Do	owns:				23		22
	Time Of Possession: 30:38					29:22	
						9) 439	(126/313)
	Sacks/Yards: 2-23						3-21
	Punts/Average: 6/46.8 Penalties/Yards: 9-54						5/45.4
Penaltie Fumble		:			9-54		2-25
rumble	S/LUST:				1-0		2-1

### **INDIVIDUAL STATISTICS**

PASSING: UF: J. Brantley 16-25-193 (INT), T. Burton 2-2-26; UGA: A. Murray 18-37-313 (3 TD, 3 INT)
RUSHING: UF: T. Burton 17-110 (2 TD), C. Rainey 16-84 (TD), J. Demps 9-38 (TD), J. Reed 3-19, O. Hines 1-(-2), J. Brantley 4-(-18);
UGA: C. King 12-64, W. Ealey 11-37 (TD), A. Murray 8-16, C. Thomas 1-13, A.J. Green 1-(-2)

RECEIVING: UF: T. Burton 5-35, O. Hines 4-50, F. Hammond 3-46, J. Demps 2-43, D. Thompson 2-36, C. Rainey 2-9; UGA: O. Charles 6-108 (TD), A.J. Green 4-42 (TD), T. King 3-104 (TD), K. Durham 3-41, W. Easley 1-13, A. White 1-5

INTERCEPTIONS: UF: W. Hill 2-102, Ja. Jenkins 1-0; UGA: B. Smith 1-0 SACKS: UF: A. Black 1-20, J. Bostic 1-3; UGA: B. Boykin 1-7, D. Dobbs 1-7, J. Houston 0.5-4, D. Tyson 0.5-3

PUNTING: UF: C. Henry 6-281 (46.8); UGA: D. Butler 5-227 (45.4) PUNT RETURNS: UF: Ja. Jenkins 1-0 (0.0); UGA: B. Smith 2-14 (7.0) KICKOFF RETURNS: UF: C. Rainey 6-148 (24.7); UGA: B. Boykin 4-111 (27.8) MISSED FIELD GOALS: UF: C. Henry 42-Missed; UGA: None

### Florida 55 • Vanderbilt 14

## Vanderbilt Stadium at Dudley Field, Nashville, Tennessee November 6, 2010

Nashville, Tenn. - The University of Florida football team scored 41 points in the first half and never looked back, defeating host Vanderbilt, 55-14, at Vanderbilt Stadium. With their 20th consecutive victory over the Commodores (2-7, 1-5 SEC), the Gators improved to 6-3 overall and 4-3 in league play. Florida's 41 first-half points were the most in a half against a SEC team since scoring 49 in the first half at Kentucky on Sept. 24, 2005. The 55 total points were the most by UF on the road in a SEC game since a 55-28 win at Kentucky on Sept. 27, 1997. The Gators scored in all three phases of the game, led by Chris Rainey, who blocked two punts on the day that each led to scores and caught four passes for a career-high 75 yards and a touchdown. John Brantley led the Gators in the air, finishing the day 11-of-18 for 157 yards and two touchdowns. On the ground, Mike Gillislee ran nine times for 57 yards and had a team-high two rushing touchdowns. Jordan Reed also had two scores, finishing 11-of-19 passing for 120 yards with a touchdown and an interception. Reed also ran for a game-high 84 yards on 16 carries. Florida's defense was anchored by several impressive individual performances that had 13 combined tackles for loss, four sacks, two forced fumbles and one interception.

Team	1	2	3	4	Final
Florida	7	34	14	0	55
Vanderbilt	0	0	7	7	14

#### **SCORING SUMMARY**

Qtr	Time	Scoring Play	V-H
1st	08:47	UF – Gillislee, M. 3 yd run (Henry, C kick), 2-3/0:27	7 – 0
2nd	14:54	UF – Thompson, D. 31 yd pass from Reed, J. (Henry, C kick), 9-71/1:42	14 – 0
	12:12	UF – Rainey, C. 40 yd pass from Brantley, J. (Henry, C kick), 5-56/1:17	21 – 0
	11:18	UF – Sanders, T. 45 yd fumble recovery (Henry, C kick blocked)	27 – 0
	05:43	UF – Hammond, F. 39 yd pass from Brantley, J. (Henry, C kick), 10-98/3:31	34 – 0
	03:29	UF – Patton, S. 42 yd blocked punt return (Henry, C kick)	41 – 0
3rd	11:00	VU – Marshall, J. 4 yd blocked punt return (Fowler, R. kick)	41 – 7
	08:33	ÜF – Gillislee, M. 43 yd run (Henry, C kick), 6-84/2:27	48 – 7
	03:47	UF - Reed, J. 6 yd run (Henry, C kick), 10-80/3:47	55 – 7
4th	00:39	VU – Matthews, J. 6 yd pass from Funk, J. (Fowler, R. kick), 3-23/0:32	55 – 14

TEAM STATISTICS	UF	VU
First Downs:	24	7
Time Of Possession:	31:11	28:49
Total Net Yards: (Ru/Pa):	480 (203/277)	109 (46/63)
Sacks/Yards:	4-17	4-22
Punts/Average:	6/37.3	12/36.9
Penalties/Yards:	11-68	1-5
Fumbles/Lost:	4-1	8-2

## **INDIVIDUAL STATISTICS**

PASSING: UF: J. Reed 11-19-120 (TD, INT), J. Brantley 11-18-157 (2 TD); VU: L. Smith 7-18-28, J. Funk 3-8-35 (TD, INT), R. Fowler 0-1-0

RUSHING: UF: J. Reed 16.84 (TD), M. Gillislee 9-57 (2 TD), E. Moody 13-46, T. Burton 6-30, C. Rainey 3-8, J. Brantley 3-(-21); VU: W. Tate 7-41, Z. Stacy 10-10, K. Reeves 13-6, L. Smith 7-(-12)

RECEIVING: UF: C. Rainey 4-75 (TD), C. Moore 4-32, S. Patton 4-27, F. Hammond 3-49 (TD), D. Thompson 2-39 (TD), J. Postell 2-16, J. Williams 1-19, A. Debose 1-14, S. Alli 1-6; VU: M. Johnston 2-24, Z. Stacy 2-5, J. Krause 2-(-2), B. Barden 1-14, K. Reeves 1-8, J. Cole 1-8, J. Matthews 1-6 (TD)

INTERCEPTIONS: UF: J. Evans 1-36; VU: K. Butler 1-33

SACKS: UF: D. Lemmens 1-7, B. Hicks 1-4, A. Jones 1-3, J. Trattou 1-3; VU: C. Marve 2-15, C. Nichter 1-6, R. Lohr 1-1

PUNTING: UF: C. Henry 5-224 (44.8); VU: R. Kent 10-443 (44.3)

PUNT RETURNS: UF: C. Rainey 2-39 (19.5), Ja. Jenkins 2-13 (6.5), A. Debose 1-4 (4.0), J. Watkins 1-(-2) (-2.0); VU: R. Rensburg 1-18 (18.0), J. Cole 2-(-1) (-1.0)

KICKOFF RETURNS: UF: A. Debose 1-18 (18.0), C. Rainey 1-14 (14.0), W. Green 1-11 (11.0); VU: E. Samuels 7-118 (16.9), A. Hal 2-58 (29.0)
 MISSED FIELD GOALS: UF: None; VU: None

## No. 22 South Carolina 36 • No. 24 Florida 14

## Ben Hill Griffin Stadium at Florida Field, Gainesville, Florida November 13, 2010

Gainesville, Fla. - The No. 22/24 Florida Gators fell to the No. 23/22 South Carolina Gamecocks, 36-14, at Ben Hill Griffin Stadium. The Gators struck early with a touchdown on the opening kickoff by Andre Debose, who ran 99 yards to give the Gators an early 7-0 lead, but UF couldn't fight off a potent South Carolina offense, allowing the Gamecocks to chalk up their first-ever Gainesville win in front of a crowd of 90,885, the third-highest attendance at The Swamp. John Brantley led the Gators through the air, completing 16 of 31 passes for 130 yards and one interception. Brantley connected with seven different Florida wide receivers. Jordan Reed (New London, Conn.) went 3-for-7 for 46 yards passing and one touchdown. The Gators finished with 191 yards through the air, compared to USC's 156. Ahmad Black notched a career-high 16 tackles on the night after tallying nine in the first half alone. Debose made Gator history by becoming the first player in school history to run two kickoffs back for a touchdown in one season. The touchdown was also only the third time in school history that an opening kickoff was returned for a touchdown, the last time was against Arkansas in 1997 by Bo Carroll. With 159 kickoff return vards against South Carolina, Debose also jumped to the top of the UF record book for a first-place tie in kickoff return yards in a game.

Team	1	2	3	4	Final	
South Carolina	9	6	7	14	36	
Florida	7	0	0	7	14	

### **SCORING SUMMARY**

Qtr		Scoring Play	V-H
1st	14:46	UF – Debose, A. 99 yd kickoff return (Henry, C kick)	0 – 7
		SC – Lanning, S. 49 yd field goal, 9-29/5:06 SC – Lattimore, M. 7 yd run (Lanning, S. kick failed), 6-46/2:49	3 – 7 9 – 7
2nd	04:37 00:00	SC – Lanning, S. 47 yd field goal, 11-43/5:26 SC – Lanning, S. 41 yd field goal, 9-45/3:19	12 – 7 15 – 7
3rd	10:05	SC – Lattimore, M. 21 yd run (Lanning, S. kick), 8-72/4:55	22 – 7
4th	13:35	SC – Garcia, S. 8 yd run (Lanning, S. kick), 4-28/1:52	29 – 7
	07:12	UF – Rainey, C. 26 yd pass from Reed, J. (Henry, C kick), 8-70/1:58	29 – 14
	02:43	SC – Lattimore, M. 11 yd run (Lanning, S. kick), 4-25/2:14	36 – 14

TEAM STATISTICS	UF	SC
First Downs:	11	24
Time Of Possession:	19:14	40:46
Total Net Yards: (Ru/Pa):	226 (35/191)	395 (239/156)
Sacks/Yards:	1-7	3-17
Punts/Average:	6/43.3	6/43.7
Penalties/Yards:	6-55	3-20
Fumbles/Lost:	1-1	2-0

### INDIVIDUAL STATISTICS

**PASSING: UF:** J. Brantley 16-31-130 (INT), J. Reed 3-7-46 (TD), T. Burton 1-1-15; **USC:** S. Garcia 15-22-156

RUSHING: UF: C. Rainey 5-32, J. Reed 8-12, T. Burton 1-1, E. Moody 1-1, J. Demps 2-(-1), 3-(-10); USC: M. Lattimore 40-212 (3 TD), S. Garcia 12-28 (TD), B. Maddox 1-(-1)

RECEIVING: UF: C. Rainey 4-32 (TD), O. Hines 3-38, F. Hammond 3-37, T. Burton 3-29, C. Moore 2-17, A. Debose 2-13, D. Thompson 1-20, J. Reed 1-15, J. Brantley 1-(-10); USC: A. Jeffery 6-53, T. Gurley 3-27, M. Lattimore 2-31, D.L. Moore 2-27, A. Sanders 1-13, J. Cunningham 1-5

INTERCEPTIONS: UF: None; USC: S. Gilmore 1-9
 SACKS: UF: Je. Jenkins 1-7; USC: D. Taylor 1-7, M. Ingram 1-6, L. Ajiboye
 PUNTING: UF: C. Henry 6-260 (43.3); USC: S. Lanning 6-262 (43.7)
 PUNT RETURNS: UF: Ja. Jenkins 2-17 (8.5), C. Rainey 2-2 (1.0); USC: A. Sanders 1-0 (0.0)

KICKOFF RETURNS: UF: A. Debose 4-159 (39.8 TD), R. Powell 1-20 (20.0), S. Patton 1-20 (20.0), M. Gillislee 1-14 (14.0)
MISSED FIELD GOALS: UF: None; USC: None

## Florida 48 • Appalachian State 10

## Ben Hill Griffin Stadium at Florida Field, Gainesville, Florida November 20, 2010

Gainesville, Fla. - The Florida football team celebrated its 23 seniors in style with a 48-10 victory over Appalachian State in front of 90,119 fans at The Swamp. The match-up was the first ever between Florida and FCS powerhouse Appalachian State. John Brantley went 16-for-22 with 222 yards passing and one interception and connected with eight different receivers, including Deonte Thompson, who had six receptions for 100 yards, becoming the first Gator all season to have a 100-yard receiving game. Leading the Gators on the ground was Chris Rainey, who rushed for 87 yards on six carries and one touchdown. Florida's offense was nearly unstoppable, scoring six rushing touchdowns, its most all season, while racking up 311 yards on the ground, its most since 251 against USF Sept. 11. The Gators finished the afternoon with 547 yards of total offense, also a season-best, as the senior class left The Swamp with a 23-5 record at Ben Hill Griffin Stadium. After forcing ASU to a three-and-out situation on its first possession, the Gators marched 55 yards on five plays, capped by a 16-yard run by Rainey and an extra point by Chas Henry to take a 7-0 lead. On Florida's next possession, Trey Burton scored on a three-yard rushing touchdown to complete a 70-yard drive and lengthen the Gators' lead to 14-0. The touchdown marked Burton's 11th rushing touchdown

Team	1	2	3	4	Final	
ASU	0	0	3	7	10	
Florida	21	7	14	6	48	

#### **SCORING SUMMARY**

Qtr	Time	Scoring Play	V-H
1st	11:42	UF – Rainey, C. 16 yd run (Henry, C kick), 5-55/1:24	0 – 7
	05:55	UF – Burton, T. 3 yd run (Henry, C kick), 7-70/2:43	0 – 14
	00:25	UF - Reed, J. 1 yd run (Henry, C kick), 9-87/2:21	0 - 21
2nd	05:02	UF – Brantley, J. 5 yd pass from Reed, J. (Henry, C kick), 6-28/2:27	0 – 28
3rd	04:54	UF – Reed, J. 1 yd run (Henry, C kick), 7-64/2:51 ASU – Vitaris, J. 33 yd field goal, 12-60/7:15 UF – Reed, J. 3 yd run (Henry, C kick), 5-58/2:16	0 – 35 3 – 35 3 – 42
4th		ASU – Cline, M. 9 yd pass from Presley, D. (Vitaris, J. kick), 8-64/4:24	10 – 42
	03:18	UF – Beemer, G. 1 yd run (Brust, Z. kick failed), 12-69/5:18	10 – 48

TEAM STATISTICS	UF	ASU
First Downs:	29	20
Time Of Possession:	25:06	34:54
Total Net Yards: (Ru/Pa):	547 (311/236)	274 (117/157)
Sacks/Yards:	1-1	1-5
Punts/Average:	1/42.0	6/45.0
Penalties/Yards:	7-79	10-80
Fumbles/Lost:	1-1	1-1

## **INDIVIDUAL STATISTICS**

PASSING: UF: J. Brantley 16-22-222 (INT), J. Reed 2-3-14 (TD); ASU: D. Presley 19-28-157 (TD), J. Jackson 0-1-0

RUSHING: UF: C. Rainey 6-87 (TD), J. Reed 11-71 (3 TD), E. Moody 4-56, M. Gillislee 8-56, T. Burton 8-37 (TD), G. Beemer 3-4 (TD), J. Brantley 3-0; ASU: R. Chisholm 5-31, T. Cadet 9-27, D. Presley 8-26, D. Moore 8-14, D. Radford 4-14, C. Baker 2-5

RECEIVING: UF: D. Thompson 6-100, J. Williams 4-34, F. Hammond 2-25, C. Rainey 2-23, O. Hines 1-37, S. Alli 1-9, J. Brantley 1-5 (TD), T. Burton 1-3; ASU: B. Quick 6-56, D. Moore 3-16, M. Cline 2-21 (TD), B. Jorden 2-21, T. Cadet 2-20, C. Hillary 2-12, D. Radford 2-11

INTERCEPTIONS: UF: None; ASU: D. McDuffle 1-2

SACKS: UF: W. Green 1-1; ASU: J. Wray 1-5

PUNTING: UF: C. Henry 1-42 (42.0); ASU: S. Martin 6-270 (45.0)
PUNT RETURNS: UF: Ja. Jenkins 2-25 (12.5), F. Hammond 1-0 (0.0);
ASU: None

KICKOFF RETURNS: UF: S. Patton 2-71 (35.5), M. Gillislee 1-20 (20.0);
ASU: T. Cadet 7-120 (17.1), R. Walker 1-18 (18.0)

MISSED FIELD GOALS: UF: None; ASU: None

## No. 22 Florida State 31 • Florida 7

## Doak Campbell Stadium, Tallahassee, Florida November 27, 2010

Tallahassee, Fla. – The Florida football team capped its regular season with a 31-7 loss to Florida State in front of 82,324 fans that snapped the Gators' six-game winning streak in the series and its three-game streak at Doak Campbell Stadium. The Gators led 7-3 early in the second quarter, but were unable to overcome four turnovers as the Seminoles scored 28 unanswered points to take control. The Seminoles opened the scoring with a Dustin Hopkins' 38-yard field goal on their opening drive. On the ensuing possession, the Gators responded with a touchdown, taking advantage of a 62-yard kickoff return by Andre Debose that set them up at the Florida State 32. Debose's return was his third this season in excess of 60 yards. Florida State regained the lead by capitalizing on a second-quarter fumble by Rainey, who appeared to be on his way to picking up a first down, when he lost the ball at Florida's 17-yard line. Seminole running back Lonnie Pryor found the end zone two plays later from nine yards out to put FSU in front, 10-7. On the Gators' next possession, a Jordan Reed 12-yard run was followed by three plays that left them five yards short of a first down. On fourth down, punter Chas Henry attempted to run for a first down on a fake punt and was stopped a yard shy of the marker. It was the first time in nine fake punt attempts during Urban Meyer's tenure that the Gators failed to pick up a first down. Christian Ponder hit Rodney Smith for a 39-yard touchdown on the next play from scrimmage, giving the Seminoles a 17-7 edge. After another Gator three-and-out, the Seminoles marched down the field, increasing the score to 24-7 at halftime. The Gators would not score after the opening possession, eventually losing the game 31-7.

Team	1	2	3	4	Final	
Florida	7	0	0	0	7	
Florida State	3	21	7	0	31	

#### **SCORING SUMMARY**

	Qtr	Time	Scoring Play	V-H
	1st	12:38	FS – Hopkins, D. 38 yd field goal, 7-46/2:22	0 – 3
		10:43	UF - Clark, R. 20 yd pass from Brantley, J. (Henry, C kick), 5-32/1:46	7 – 3
	2nd		FS – Pryor, L. 9 yd run (Hopkins, D. kick), 2-17/0:42	7 – 10
			FS – Smith, R. 39 yd pass from Ponder, C. (Hopkins, D. kick), 1-39/0:07	7 – 17
		02:47	FS – Easterling, T. 15 yd pass from Ponder, C. (Hopkins, D. kick), 12-73/6:01	7 – 24
	3rd	09:19	FS – Haulstead, W. 29 yd pass from Ponder, C. (Hopkins, D. kick), 10-71/3:54	7 – 31

### **TEAM STATISTICS**

	UF	FSU
First Downs:	17	21
Time Of Possession:	27:01	32:59
Total Net Yards: (Ru/Pa):	276 (212/64)	333 (112/221)
Sacks/Yards:	0-0	2-6
Punts/Average:	4/37.5	4/40.2
Penalties/Yards:	11-79	5-51
Fumbles/Lost:	5-3	0-0

### INDIVIDUAL STATISTICS

PASSING: UF: J. Brantley 6-12-52 (TD, INT), J. Reed 2-4-12; FSU: C. Ponder 16-24-221 (3 TD)

RUSHING: UF: J. Reed 13-79, C. Rainey 11-73, J. Demps 9-44, T. Burton 9-31, C. Henry 1-4, J. Brantley 3-(-6); FSU: C. Thompson 17-42, EJ Manuel 5-27, C. Ponder 7-18, T. Jones 5-15, L. Pryor 5-12 (TD)

**RECEIVING: UF:** C. Rainey 4-25, R. Clark 1-20 (TD), F. Hammond 1-9, T. Burton 1-6, C. Moore 1-4; **FSU:** R. Smith 4-79 (TD), T. Easterling 3-35 (TD), B. Reed 3-33, B. Reliford 2-30, C. Thompson 2-12, W. Haulstead 1-29 (TD), L. Pryor 1-3

INTERCEPTIONS: UF: None; FSU: M. Harris 1-1

SACKS: UF: None; FSU: B. Jenkins 2-6

PUNTING: UF: C. Henry 4-150 (37.5); FSU: S. Powell 4-161 (40.2)

PUNT RETURNS: UF: None; FSU: None

KICKOFF RETURNS: UF: A. Debose 4-125 (31.3); FSU: G. Reid 2-48 (24.0)

MISSED FIELD GOALS: UF: None; FSU: None

### Florida 37 • Penn State 24

### Raymond James Stadium, Tampa, Florida January 1, 2011

Tampa, Fla. - The Florida Gators (8-5, 4-4 SEC) defeated the Penn State Nittany Lions, 37-24, in the 2011 Outback Bowl in front of a crowd of 60,574. The Gators made their 20th-consecutive bowl appearance, the longest active streak in the SEC and the second-longest in the nation. The New Year's Day win marked the last game of head coach Urban Meyer's tenure at Florida, finishing with a 65-15 record over six seasons. The Nittany Lion defense stepped up when cornerback D'Anton Lynn intercepted John Brantley's pass on Florida's first play of the game, leading to a Penn State touchdown pass for the first points of the game. Black tjem had his first interception of the game off a pass by Matt McGloin and took it 49 yards to the PSU 15, but a Florida fumble gave Penn State the ball back. Cody Riggs later grabbed an interception that gave the Gators possession at the 15-yard line, putting them in the red zone for the second time of the game. Two plays later, Hines ran for 16 yards and a touchdown to put the Gators on the scoreboard and tie the game at 7-7. A blocked punt by Solomon Patton midway through the second quarter allowed Lerentee McCray to take it home for Florida on a 27-yard touchdown return. The Lions answered the Gators' score with a five-play, 72-yard touchdown drive, tying the game at 14-14, and a late first half field goal by Penn State gave the Lions a 17-14 advantage at half. After Chas Henry tied the game at 17-17, the Lions scored on a two-yard touchdown run by McGloin, making the score 24-17. The Gators followed the PSU touchdown with a 47-yard field goal by Henry, a career-long and the longest field goal this season by the Gators. The Gator defense again stepped up, intercepting McGloin for the third time, this one by Brandon Hicks. The Gators capitalized on the interception with a one-yard Mike Gillislee touchdown run, giving the Gators a fourth-quarter lead of 27-24. Henry added a field goal for a 30-24 lead. As Penn State tried to drive for the winning touchdown, an 80-yard interception return for a touchdown by Black sealed the game for the Gators, 37-24.

		•		C	
Team	1	2	3	4	Final
Florida	0	14	6	17	37
Penn State	7	10	7	0	24

### **SCORING SUMMARY**

Qtr	Time	Scoring Play	V-H
1st	09:08	PSU – Moye, D. 5 yd pass from McGloin, M. (Wagner, C. kick), 10-61/4:48	0 – 7
2nd	12:48	UF – Hines, O. 16 yd run (Henry, C kick), 2-15/0:38	7 – 7
	06:48	UF – McCray, L. 27 yd blocked punt return (Henry, C kick)	14 – 7
	04:09	PSU – Zordich, M. 1 yd run (Wagner, C. kick), 5-72/2:39	14 – 14
	00:46	PSU – Wagner, C. 20 yd field goal, 5-34/1:41	14 – 17
3rd		UF - Henry, C 30 yd field goal, 7-38/2:18	17 – 17
	04:39	PSU – McGloin, M. 2 yd run (Wagner, C. kick), 5-36/2:08	17 – 24
	02:42	UF - Henry, C 47 yd field goal, 7-14/1:57	20 - 24
4th	13:02	UF – Gillislee, M. 1 yd run (Henry, C kick), 8-25/2:57	27 – 24
	07:32	UF - Henry, C 20 yd field goal, 13-54/4:18	30 - 24
	00:55	UF – Black, A. 80 yd interception return (Henry, C kick)	37 – 24

O RIOR)		
TEAM STATISTICS	UF	PSU
First Downs:	17	17
Time Of Possession:	27:11	32:49
Total Net Yards: (Ru/Pa):	279 (178/101)	350 (139/211)
Sacks/Yards:	0-0	1-4
Punts/Average:	6/32.5	8/35.5
Penalties/Yards:	5-35	5-29
Fumbles/Lost:	2-1	0-0

### **INDIVIDUAL STATISTICS**

PASSING: UF: J. Reed 8-13-60, J. Brantley 6-13-41 (INT), T. Burton 0-1-0;
PSU: M. McGloin 17-41-211 (TD, 5 INT)

RUSHING: UF: J. Reed 24-68, C. Rainey 6-66, O. Hines 2-31 (TD), J. Demps 3-20, M. Gillislee 4-10 (TD), C. Henry 1-4, T. Burton 2-2, J. Brantley 1-(-4); PSU: E. Royster 20-98, D. Smith 2-18, S. Redd 8-13, M. Zordich 3-5 (TD), M. McGloin 2-3 (TD), J. Suhey 1-2

RECEIVING: UF: C. Rainey 3-18, O. Hines 2-27, T. Burton 2-22, D. Thompson 2-22, F. Hammond 2-6, J. Demps 2-5, R. Clark 1-1; PSU: D. Moye 5-79 (TD), E. Royster 4-51, B. Brackett 2-28, J. Brown 2-13, S. Redd, 1-16, G. Zug 1-15, M. Zordich 1-7, J. Suhey 1-2

INTERCEPTIONS: UF: 2-129 (TD), B. Hicks 1-14, C. Riggs 1-0, M. Jenkins 1-0; PSU: D. Lynn 1-0

SACKS: UF: None; PSU: D. Jones 1-4

**PUNTING: UF:** C. Henry 6-211 (35.2); **PSU:** A. Butterworth 4-168 (42.0), A. Fera 3-116 (38.7)

**PUNT RETURNS:** UF: C. Rainey 2-9 (4.5), S. Patton 1-14 (14.0), F. Hammond 1-0 (0.0); **PSU:** J. Brown 1-6 (6.0), D. Smith 1-3 (3.0)

KICKOFF RETURNS: UF: S. Patton 3-82 (27.3), A. Debose 2-23 (11.5);
PSU: S. Redd 4-74 (18.5), P. Zerbe 1-30 (30.0), D. Smith 1-23 (23.0), S. Kersey 1-11 (11.0), S. Green 1-0 (0.0)


MISSED FIELD GOALS: UF: None; PSU: None

## **Three Time National Champions**

### No. 2 Florida 24 No. 1 Oklahoma 14 BCS NATIONAL CHAMPIONSHIP GAME

January 8, 2009 Dolphin Stadium Miami, Florida

Winning their second national championship in three years, the No. 2 Gators defeated the No. 1 Oklahoma Sooners, 24-14, in front of a record football crowd of 78,468 at the FedEx BCS National Championship Thursday at Dolphin Stadium. Florida completes its national championship run with a 13-1 record on the season, tying a school record for wins (13), last achieved during UF's 2006 national championship run when it finished 13-1 as well. Oklahoma finished



Team	1	2	3	4	Final
FLORIDA	0	7	7	10	24
Oklahoma	0	7	0	7	14

### **Scoring Summary**

Qtr	Time	Scoring Play	V-H
2nd	14:02	UF – L. Murphy 20 yd pass from T. Tebow, (J. Phillips kick) 12-86/5:50	7-0
	11:49	OU – J. Gresham 6 yd pass from S. Bradford (J. Stevens kick) 6-65/2:13	7-7
3rd	04:21	UF – P. Harvin 2 yd run (J. Phillips kick) 13-75/5:22	14-7
4th	12:13	OU – J. Gresham 11 yd pass from S. Bradford (J. Stevens kick) 8-77/2:36	14-14
	10:45	UF – J. Phillips 27 yd field goal 6-68/1:28	17-14
	03:07	UF – D. Nelson 4 yd pass from T. Tebow (J. Phillips kick) 11-76/6:52	24-14



<b>Team Statistics</b>	UF	OU
FIRST DOWNS:	24	25
TIME OF POSSESSION:	34:57	25:03
TOTAL NET YARDS: (Ru/Pa):	480 (249/231)	363 (107/256)
SACKS/Yards:	2-18	0-0
PUNTS/Average:	3-155 (51.7)	3-116 (38.7)
PENALTIES/Yards:	8-81	4-31
FUMBLES/Lost:	0-0	0-0

### **Individual Statistics**

**PASSING: UF:** T. Tebow 18-32-231 (2 TD, 2 INT); **OU:** S. Bradford 26-41-256 (2 TD, 2 INT)

**RUSHING: UF:** P. Harvin 9-122 (TD), T. Tebow 22-109, J. Demps 9-23, E. Moody 1-0, C. Rainey 1-(-3); **OU:** C. Brown 22-110, M. Madu 4-12, R. Broyles 1-3, S. Bradford 2-(-18)

**RECEIVING: ÚF:** A. Hernandez 5-57, P. Harvin 5-49, L. Murphy 2-44 (TD), D. Nelson 2-33 (TD), R. Cooper 2-28, C. Rainey 1-11, B. James 1-9; **OU:** J. Gresham 8-62 (2 TD), J. Iglesias 5-58, M. Johnson 4-29, R. Broyles 4-26, Q. Chaney 2-37, C. Brown 2-37, M. Madu 1-7

INTERCEPTIONS: UF: A. Black 1-0, M. Wright; OU: G. McCoy 1-12, N. Harris 1-8

SACKS: UF: B. Hicks 1-14, D. Doe 0.5-4, C. Dunlap 0.5-4; **OU:** None **PUNTING:** UF: C. Henry 3-155 (51.7); **OU:** M. Knall 3-116 (38.7) **PUNT RETURNS:** UF: B. James 1-1 (1.0); **OU:** R. Broyles 1-15 (15.0) **KICKOFF RETURNS:** UF: B. James 3-51 (17.0); **OU:** J. Iglesias 5-118 (23.6)


MISSED FIELD GOALS: UF: None; OU: J. Stevens 49-Blocked

### No. 2 Florida 41 No. 1 Ohio State 14

## BCS NATIONAL CHAMPIONSHIP GAME

January 8, 2007 University of Phoenix Stadium Glendale, Arizona

Senior quarterback Chris Leak (Charlotte, N.C.) threw for a touchdown and senior running back DeShawn Wynn (Cincinnati, Ohio) ran for another score to lead the second-ranked University of Florida football team to a 41-14 victory over Ohio State in the Tostitos BCS National Championship Game, earning the Gators their second-ever national football championship. With the win, Florida became the first school in NCAA Division I history to win capture national



seven tackles, and Harvey contributed a career-high three sacks, resulting

Team	1	2	3	4	Final
Florida	14	20	0	7	41
Ohio State	7	7	0	0	14

in a loss of 31 total yards for Ohio State.

### **Scoring Summary**

Qtr	Time	Scoring Play	V-H
1st	14:44	OSU – T. Ginn, Jr., 93 yd kickoff return (A. Pettrey kick)	0-7
	10:31	UF – D. Baker 14 yd pass from C. Leak (C. Hetland kick) 7-46/4:13	7-7
	05:51	UF – P.Harvin 4 yd run (C. Hetland kick) 5-34/2:37	14-7
2nd	14:56	UF – D. Wynn 2 yd run (C. Hetland kick) 10-71/2:53	21-7
	13:32	OSU – A. Pittman 18 yd run (A. Pettrey kick) 4-64/1:24	21-14
	06:00	UF - C. Hetland 42 yd field goal 9-32/3:04	24-14



	01:53	UF – C. Hetland 40 yd field goal 4-6/1:44	27-14
	00:23	UF – A. Caldwell 1 yd pass from T. Tebow (C. Hetland kick) 3-5/1:05	34-14
4th	10:20	UF – T. Tebow 1 yd run (C. Hetland kick) 8-39/3:42	41-14

UF	OSU
21	8
40:48	19:12
370 (156/214)	82 (47/35)
5-51	1-7
4-177 (44.2)	6-227 (37.8)
6-50	5-50
0-0	1-1
	21 40:48 370 (156/214) 5-51 4-177 (44.2) 6-50

### **INDIVIDUAL STATISTICS**

**PASSING: UF:** C. Leak 25-36-213 (TD), T. Tebow 1-1-1 (TD); **OSU:** T. Smith 4-14-35 (INT)

**RUSHING: UF:** D. Wynn 19-69 (TD), T. Tebow 10-39 (TD), P. Harvin 5-22 (TD), A Caldwell 3-13, C. Leak 3-7, K. Moore 2-7; **OSU:** A. Pittman 10-62 (TD), C. Wells 2-9, B. Hartline 1-5, T. Smith 10-(-29) **RECEIVING: UF:** P. Harvin 9-60, J. Cornelius 5-50, C. Ingram 4-58,

D. Baker 4-23 (TD), B. Latsko 2-17, A. Caldwell 2-6 (TD); **OSU:** A. Gonzalez 2-11, B. Hartline 1-13, A. Pittman 1-11

INTERCEPTIONS: UF: R. Lewis 1-0; OSU: None

SACKS: UF: D. Harvey 3-31, J. Moss 2-20; OSU: V. Gholston 1-7
 PUNTING: UF: E. Wilbur 4-177 (44.2); OSU: A. Trapasso 6-227 (37.8)
 PUNT RETURNS: UF: B. James 4-28 (7.0); OSU: A. Gonzalez 1-13 (13.0)

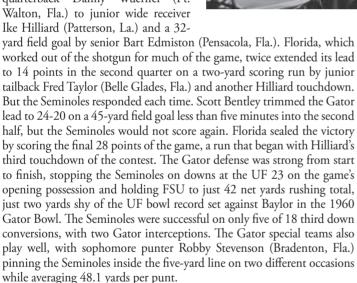
**KICKOFF RETURNS: UF:** B. James 1-33 (33.0); **OSU:** A. Gonzalez 2-43 (21.5), R. Hall 2-35 (17.5), T. Ginn Jr.1-93 (93.0 TD), M. Wells 1-22 (22.0)

MISSED FIELD GOALS: UF: None; OSU: None

### No. 3 Florida 52 No. 1 Florida State 20 SUGAR BOWL

January 2, 1997 Louisiana Superdome New Orleans, Louisiana

The third-ranked Gators lav claim to their first national championship as they stripped top-ranked Florida State's hopes for a perfect season with a 52-20 victory before a Superdome Sugar Bowl record crowd of 78, 344 and an ABC national television audience in the 1997 Nokia Sugar bowl. With Ohio State's 20-17 defeat of undefeated and second ranked Arizona State the day before in the Rose Bowl, Florida was voted national champions in both major polls for the first time in school history. Both teams opened the contest throwing the football combining for 238 passing yards and a 10-3 Gator lead at the end of the first quarter on a nine yard touchdown pass from senior quarterback Danny Wuerffel (Ft.



Team	1	2	3	4	Final
Florida	10	14	14	14	52
Florida State	3	14	3	0	20

### **Scoring Summary**

Qtr	Time	Scoring Play	V-H
1st	9:48	UF – Hilliard 9-yard pass from Wuerffel (Edmiston PAT) 9-77/2:55	7-0
	7:49	FSU - Bentley 43-yard field goal 8-55/1:59	7-3
	2:44	UF – Edmiston 32-yard field goal 5-11/0:43	10-3
2nd	11:28	UF – Taylor 2-yard run (Edmiston PAT) 4-73/0:26	17-3
	7:28	FSU – Green 29-yard pass from Busby (Bentley PAT) 7-63/1;52	17-10

	If is controlled to enter the plantes field before, during or of ter the system before, during and be corrected	

	5:18	UF – Hilliard 31-yard pass from Wuerffel (Edmiston PAT) 4-65/2:10	24-10
	0:40	FSU – Dunn 12-yard run (Bentley PAT) 5-66/1:17	24-17
3rd	10:24	FSU – Bentley 45-yard field goal 6-30/2:35	24-20
	5:43	UF – Hilliard 8-yard pass from Wuerffel (Edmiston PAT) 4-24/1:51	31-20
	0:13	UF – Wuerffel 16-yard run (Edmiston PAT) 9-68/3:56	38-20
4th	8:52	UF – Jackson 42-yard run (Edmiston PAT) 5-62/2:48	45-20
	2:12	UF – Jackson 1-yard run (Edmiston PAT) 10-70/5:15	52-20

Team Statistics	UF	FSU
FIRST DOWNS:	26	13
TIME OF POSSESSION:	36:27	23:33
TOTAL NET YARDS: (Ru/Pa):	474 (168/306)	313 (42/271)
PENALTIES/Yards:	15-102	14-115
FUMBLES/Lost:	0-0	0-0

### **INDIVIDUAL STATISTICS**

**PASSING: UF:** Wuerffel 18-34-306 (3 TD, INT), **FSU:** Busby17-41-271 (TD, INT), Kendra 0-1-0 (INT)

**RUSHING: UF:** Jackson 12-116 (2 TD), Taylor 18-60 (TD), Williams 4-2, Schottenheimer 1-0, McCaslin 2-(-2), Wuerffel 6-(-10) (TD); **FSU:** Dunn 9-28 (TD), Warrick 1-12, Williams 2-7, Feaster 2-1, Busby 7-(-6)

**RECEIVING: UF: Hilliard** 7-150 (3 TD), Green 5-79, Anthony 4-30, Mobley 1-16, Taylor 1-11; **FSU:** Messam 5-48, Cooper 4-82, Green 3-86 (TD), Pearsall 1-25, Dunn 1-12, Abdullah 1-10, Warrick 1-7, Williams 1-1

SACKS: UF: None; FSU: None

## **All-Time SEC Champions**

## Florida has won a conference-best seven SEC Championship Games and appeared in the game a league-high 10 times.

### **1991 SEC CHAMPIONS**

10-2 OVERALL,

7-0 SOUTHEASTERN CONFERENCE

Florida defeated Kentucky on Nov. 16, 1991, to clinch the school's first SEC Championship with an undefeated conference record. The Gators dominated the Conference, with an average margin of victory of 21.7 points in SEC contests. Running back Errict Rhett rushed for 1,109 yards and 10 touchdowns, and quarterback Shane Matthews threw for 3,130 yards and 28 touchdowns to lead a Florida offense that averaged 32.3 points in SEC games.

### FLORIDA 28 • ALABAMA 13

**DECEMBER 4, 1993** 

LEGION FIELD • BIRMINGHAM, ALA.

11-2 OVERALL, 7-1 SOUTHEASTERN CONFERENCE

Quarterback Terry Dean earned MVP honors, throwing for 256 yards and two touchdowns, as the Gators won their second SEC Championship. After three quarters, UF held a slim 14-13 lead. Punter Shayne Edge took off for a 20-yard gain on fourth-and-eight, and Dean hit wide receiver Jack Jackson with a 43-yard pass to give Florida an eight-point lead. The Gator defense held strong and secured the win.

### FLORIDA 24 • ALABAMA 23

**DECEMBER 3, 1994** 

Georgia Dome • Atlanta, Ga.

10-2-1 OVERALL, 7-1 SOUTHEASTERN CONFERENCE

Defensive tackle Ellis Johnson had an SEC Championship Game record three tackles-for-loss, including two sacks, as Florida won its second-straight conference title. Quarterback Danny Wuerffel helped the team overcome a 23-17 fourth-quarter deficit with a two-yard touch-down pass to wideout Chris Doering that capped an 80-yard scoring drive with 5:39 remaining. UF forced a turnover on Alabama's final drive and Johnson, the defensive star of the game, earned MVP honors.

### FLORIDA 34 · ARKANSAS 3

**DECEMBER 2, 1995** 

GEORGIA DOME • ATLANTA, GA.

12-1 OVERALL, 8-0 SOUTHEASTERN CONFERENCE

Quarterback Danny Wuerffel threw for two touchdowns as the No. 2-ranked Gators dominated the Razorbacks. Arkansas got on the board first, but the Florida defense forced four turnovers and shut down the Hogs for the rest of the game. Wuerffel connected with wide receiver Chris Doering on a 22-yard pass in the first quarter and threw a 29-yard strike to wideout Ike Hilliard in the third quarter, earning the game's MVP honor.

### FLORIDA 45 • ALABAMA 30

**DECEMBER 7, 1996** 

GEORGIA DOME • ATLANTA, GA.

12-1 OVERALL, 8-0 SOUTHEASTERN CONFERENCE

Quarterback Danny Wuerffel became the only player to repeat as SEC Championship Game MVP, leading the Gators to their fourth-straight conference title. Wuerffel threw for an SEC Championship Game record 401 yards and six touchdowns against the Tide's vaunted defense, ranked sixth in the nation entering the game. Wide receiver Reidel Anthony was Wuerffel's main target, setting three game records of his own with 11 catches for 171 yards and three touchdowns.

### FLORIDA 28 • AUBURN 6

**D**ECEMBER 2, 2000

GEORGIA DOME • ATLANTA, GA.

10-3 OVERALL, 7-1 SOUTHEASTERN CONFERENCE

MVP quarterback Rex Grossman threw for four touchdowns as the Gators won their fifth SEC Championship Game. Florida jumped out to a 21-0 lead in the first half and held on from there as UF's defense held SEC Player of the Year Rudi Johnson to just 47 yards rushing. Grossman's arm and the running of tailback Earnest Graham, who finished with 169 yards on 19 carries, helped UF win the school's sixth SEC Title.

### SEC CHAMPIONSHIP GAME WINS

FLORIDA 7	
Alabama	
LSU3	
Auburn	
Georgia	
Tennessee	

### FLORIDA 38 • ARKANSAS 28

**DECEMBER 2, 2006** 

GEORGIA DOME • ATLANTA, GA.

13-1 OVERALL, 7-1 SOUTHEASTERN CONFERENCE

Wide receiver Percy Harvin became just the second freshman to earn the SEC Championship Game MVP honor, totaling 167 yards and two touchdowns. UF was trailing 21-17 late in the third quarter when cornerback Wondy Pierre-Louis recovered a muffed punt in the end zone to put Florida ahead for good. Harvin had a 67-yard touchdown run that opened the game up in the fourth quarter and wide receiver Andre Caldwell threw a five-yard touchdown pass to tight end Tate Casey to cap the scoring and send the Gators to the BCS National Championship Game for the first time in school history.

### FLORIDA 31 • ALABAMA 20

**DECEMBER 6, 2008** 

GEORGIA DOME • ATLANTA, GA.

13-1 OVERALL, 7-1 SOUTHEASTERN CONFERENCE

In front of a record crowd at the Georgia Dome, the Gators claimed their eighth Southeastern Conference title. Florida dominated in the fourth quarter, gaining 130 total yards of offense and limiting the Crimson Tide to just one yard of offense. Florida scored 14 unanswered points in the fourth quarter to overcome a 20-17 deficit. MVP Tim Tebow hooked up with wide receiver Riley Cooper for a five-yard touchdown pass to seal the game with less than three minutes left as the Gators clinched a spot in the BCS National Championship Game for the second time in three years.

## SEC CHAMPIONSHIP GAME APPEARANCES

FLORIDA
Alabama
Tennessee
Auburn
LSU4
Arkansas
Georgia3
Ole Miss
South Carolina

## **SEC Game Recaps**

### 1993 SEC CHAMPIONSHIP GAME

DECEMBER 4, 1993 LEGION FIELD • BIRMINGHAM, AL • ATT: 76,345

### Game at a Glance

Using a solid defense, Florida defeats Alabama 28-13 at Legion Field in Birmingham, Ala. to capture its second official SEC title and earn a berth in the New Year's Day Sugar Bowl in New Orleans, La. The Gators run their record to 10-2 becoming just the second team in school history to win 10 games.

Alabama scores on the first possession of the game, using a Tarrant Lynch one-yard touchdown run and a Michael Proctor PAT to go up 7-0 just 4:47 into the contest. However, the Crimson Tide does not score another touchdown as the Gator defense limits the David Palmer-led Alabama offense to just a pair of field goals the rest of the way.

A Terry Dean to Harrison Houston pass and the ensuing PAT by Lou Groza Award winner Judd Davis knots the game at 7-7 with 1:02 left in the first quarter. Alabama's Proctor hits a 45-yard field goal with 12:02 remaining in the first half and the Crimson Tide leads 10-7. But with only 1:10 left in the second quarter, Florida's Dean lunges into the endzone from two yards out and the Gators are up 14-10, a lead they would not relinquish.

The Crimson Tide closes the Gator lead to one when Proctor hits his second field goal of the day, a 25-yarder with 2:14 left in the third quarter, making the score 14-13. On their next possession, Gator punter Shayne Edge, facing fourth-and-eight from his own 37, fakes the boot and rambles 20 yards to the Alabama 43-yard line. On the very next play, Dean hits Jack Jackson on a 43-yard touchdown pass and the Gators lead 21-13. An Errict Rhett three-yard run with 11:59 left in the game caps the scoring, giving the Gators the 1993 Southeastern Conference Championship with a 28-13 victory.

### **Scoring Summary & Statistics**

Team	1st	2nd	3rd	4th	Final
Florida	7	7	7	7	28
Alabama	7	3	3	0	13

1st: UA: 10:13 - Lynch 1-yard run (Proctor PAT) - 8 plays, 71 yards, 4:47

UF: 1:02 - Houston 13-yard pass from Dean (Davis PAT) - 4 plays, 44 yards, 1:43

**2nd:UA:** 12:02 – Proctor 45-yard field goal – 9 plays, 44 yards, 4:00

UF: 1:10 - Dean 2-yard run (Davis PAT) - 6 plays, 35 yards, 1:44

**3rd: UA:** 2:14 – Proctor 25-yard field goal – 11 plays, 45 yards, 4:19

UF: 0:28 – J. Jackson 43-yard pass from Dean (Davis PAT) – 7 plays, 80 yards, 1:46 4th: UF: 11:59 – Rhett 3-yard run (Davis kick) – 9 plays, 54 yards, 3:22

Team Statistics	Florida	Alabama	
First Downs	20	17	
Rushes-Net Yards	31-103	40-118	
Passing			
CompAttYds.	21-38-271	17-29-161	
Total Offense	374	279	
Penalties-Yards	13-95	6-70	
Turnovers			
(Fumbles Lost-Ints)	0-2	0-2	
Possession Time	27.43	32:17	

### **Individual Statistics**

 $RUSHING\ (Attempts-Yards-Touchdowns)$ 

Florida: Rhett 22-88-1; Edge 1-20-0; Dean 8-(-5)-1

Alabama: Palmer 16-93-0; Anderson 8-26-0; Burgdorf 6-7-0; Lynch 1-1-1; Steger 1-1-0; T. Turner 1-1-0; Williams 6-(-4)-0; Lee 1-(-7)-0

PASSING (Completions-Attempts-Yards-Touchdowns-Interceptions)

Florida: Dean 20-37-256-2-2; Doering 1-1-15-0-0

Alabama: Palmer 8-16-90-0-1; Burgdorf 9-12-71-0-0; Kitchens 0-1-0-0-1

 $RECEIVING\ (Receptions-Yards-Touchdowns)$ 

Florida: W. Jackson 9-114-0; J. Jackson 4-62-1; Houston 2-48-1; Rhett 2-17-0; T. Dean 1-15-0; Randolph 1-11-0; C. Dean 2-4-0

**Alabama:** Malone 3-37-0; Lee 2-23-0; Palmer 3-22-0; Burgdorf 1-20-0; Anderson 3-18-0; Key 1-17-0; Lynch 2-13-0; Williams 2-11-0

#### LEADING TACKLERS (Total Tackles-Sacks)

Florida: Kennedy 10-0; Hanks 7-0; Robinson 5-0; Grow 5-1 Alabama: Gaston 10-0; Donnelly 8-0; Johnson 5-0; Hall 5-1

### 1994 SEC CHAMPIONSHIP GAME

**DECEMBER 3, 1994** 

GEORGIA DOME • ATLANTA, GA • ATT: 74,751

#### Game at a Glance

Sixth-ranked Florida (10-1-1) captures its second consecutive Southeastern title and third league championship in the last four years with a 24-23 heart-pounding victory over No. 3 Alabama (11-1) in the SEC Championship Game.

With Florida clinging to a 17-16 fourth quarter lead, Gator quarterback Danny Wuerffel's pass is picked off by Alabama linebacker Dwayne Rudd who returns it 23 yards for a touchdown and a 23-17 Tide lead with 8:56 to play.

The Gators respond with one of the most memorable drives in school history.

On the second play of the drive, Wuerffel comes off the field with a fake limp in a pre-planned signal for strong-armed back-up quarterback Eric Kresser. With Alabama thinking run with Kresser in the contest, the back-up quarterback takes his first snap and lofts a 25-yard pass down the left sideline to Ike Hilliard to put UF on the UA 42.

After freshman Fred Taylor uses a second and third effort to gain two yards on a fourth-and-one play, Wuerffel throws a lateral pass to Reidel Anthony, who gains nine yards. On the next play, UF Head Coach Steve Spurrier calls for a double-pass, as Wuerffel lateral's it to Doering, who then delivers it to Aubrey Hill for a 20-yard gain to the two. Wuerffel then finds Doering in the back of the endzone for the winning touchdown with 5:29 to play.

Florida then turns the game over to its determined defense. With Alabama driving for the winning points and near midfield, Gator Fred Weary tips a Jay Barker pass and Eddie Lake gathers in the pass to seal the victory with less than a minute to play. All told, the Gator defense holds Alabama to 297 yards in total offense, while sacking Alabama quarterback Barker five times on the afternoon and recording six tackles for lost yardage.

### **Scoring Summary & Statistics**

Team	1st	2nd	3rd	4th	Final
Alabama	7	3	6	7	23
Florida	7	10	0	7	24

 $\textbf{1st: UA: } 11:05-Brown\ 70-yard\ pass\ from\ Barker\ (Proctor\ PAT)-3\ plays,\ 76\ yards,\ 1:37-Part = 11:05-Part = 11$ 

UF: 4:07 – Anthony 26-yard pass from Wuerffel (Davis PAT) – 6 plays, 72 yards, 1:39

**2nd:UA:** 14:45 – Proctor 22-yard field goal – 10 plays, 75 yards, 4:22

UF: 10:31 - Davis 42-yard field goal - 10 plays, 56 yards, 4:14

**UF:** 1:15 – Wuerffel 1-yard run (Davis PAT) – 8 plays, 43 yards, 3:03 **3rd: UA:** 7:35 – Proctor 42-yard field goal – 7 plays, 13 yards, 2:44

UA: 2:14 – Proctor 48-yard field goal – 9 plays, 27 yards, 4:51

**4th: UA:** 8:56 – Rudd 23-yard interception return (Proctor PAT)

UF: 5:29 - Doering 2-yard pass from Wuerffel (Davis PAT) - 10 plays, 80 yards, 3:27

Team Statistics	Florida	Alabama
First Downs	14	16
Rushes-Net Yards	24-44	48-116
Passing		
CompAttYds.	25-43-272	10-19-181
Total Offense	316	297
Penalties-Yards	2-10	6-30
Turnovers		
(Fumbles Lost-Ints)	0-2	0-2
Possession Time	25:45	34:15

### **Individual Statistics**

RUSHING (Attempts-Yards-Touchdowns)

Florida: Taylor 14-40-0; Anthony 1-5-0; Williams 3-0-0; Wuerffel 6-(-1)-1

Alabama: Williams 29-99-0; Lynch 8-48-0; Riddle 2-7-0; Malone 1-6-0; Barker 8-(-44)-0

PASSING (Completions-Attempts-Yards-Touchdowns-Interceptions)

**Florida:** Wuerffel 23-41-227-2-2; Kresser 1-1-25-0-0; Doering 1-1-20-0-0

**Alabama:** Barker 10-19-181-1-2

### RECEIVING (Receptions-Yards-Touchdowns)

Florida: Anthony 8-105-1; Taylor 7-62-0; Hilli 3-52-0; Hilliard 2-34-0; Doering 3-11-1; Jackson 1-5-0; Nunn 1-3-0

**Alabama:** Brown 3-119-1; Lynch 3-28-0; Hape 1-14-0; Malone 1-14-0; Williams 2-6-0

### LEADING TACKLERS (Total Tackles-Sacks)

Florida: Wright 10-0; Gilmore 10-0; Carter 9-1.5; Freeman 9-0; Daniels 9-0 Alabama: Townsend 6-0; Johnson 5-0; Blackburn 4-1; Samuel 4-0

### 1995 SEC CHAMPIONSHIP GAME

DECEMBER 2, 1995

GEORGIA DOME • ATLANTA, GA • ATT: 71,325

#### Game at a Glance

In front of a primetime national television audience and a sold-out crowd of 71,325, second-ranked Florida assures itself of a trip to the Fiesta Bowl to play for its first national championship with a 34-3 victory over Arkansas in the fourth edition of the SEC Championship Game, giving the Gators their third consecutive SEC title. Florida becomes just the second school to capture three consecutive outright SEC titles, a feat only accomplished by Alabama several times, the last being from 1977-79.

Arkansas opens the game in impressive fashion, driving inside the Florida 20-yard line and eating up more than seven minutes off the clock. But the Gator defense sets the tone for the entire game and allows the Razorbacks to come away with just a 36-yard Todd Latourette field goal.

The Gator offense answers back immediately as it drives 80 yards in seven plays, culminating with a 22-yard scoring toss from Danny Wuerffel to Chris Doering. Just over three minutes later, UF strikes again following a Teako Brown interception, this time on a one-yard keeper from Wuerffel. The Gators add a 31-yard field goal from Bart Edmiston midway through the second quarter to take a 17-3 lead into the locker room.

The Florida defense comes up with perhaps the biggest play of the entire night with just under five minutes left in the third quarter and UF holding a 24-3 edge. With Arkansas threatening on the doorstep, Ben Hanks recovers a fumble by Razorback quarterback Barry Lunney on a thwarted option play and rambles 95 yards untouched to give the Gators an insurmountable lead. It was UF's first defensive touchdown of the season and is one of four forced turnovers for the defense, three of which lead to 17 of UF's points. Arkansas is held to just 299 yards in total offense, including just 142 yards and only nine first downs in the second half.

Danny Wuerffel continues to shatter the record books as he sets a SEC and UF record for career touchdown passes with his 75th, a 29-yard pass to lke Hilliard midway through the third quarter. He also finishes the year with a pass efficiency rating of 178.4, the best single-season rating ever in NCAA history. Hilliard and Doering both eclipse the 1,000-yard receiving mark, becoming the first UF tandem to accomplish that feat.

### **Scoring Summary & Statistics**

90011119	•		~ ~ .	4610	
Team	1st	2nd	3rd	4th	Final
Florida	14	3	14	3	34
Arkansas	3	0	0	0	3

1st: UA: 7:26 - Latourette 36-yard field goal - 16 plays, 65 yards, 7:34

UF: 4:30 - Doering 22-yard pass from Wuerffel (Edmiston PAT) - 7 plays, 80 yards, 2:56

UF: 1:25 - Wuerffel 1-yard run (Edmiston PAT) - 5 plays, 47 yards, 1:52

2nd:UF: 5:03 - Edmiston 31-yard field goal - 9 plays, 31 yards, 4:13

3rd: UF: 8:26 - Hilliard 29-yard pass from Wuerffel (Edmiston PAT) - 3 plays, 66 yards, 1:20

UF: 4:25 - Hanks 95-yard fumble return (Edmiston PAT)

4th: UF: 12:48 Edmiston 20-yard field goal - 9 plays, 31 yards, 5:10

Team Statistics	Arkansas	Florida
First Downs	21	25
Rushes-Net Yards	43-129	35-114
Passing		
CompAttYds.	17-27-170	21-29-282
Total Offense	299	396
Penalties-Yards	9-59	8-55
Turnovers		
(Fumbles Lost-Ints)	2-2	0-0
Possession Time	29:45	30:15

### **Individual Statistics**

RUSHING (Attempts-Yards-Touchdowns)

Florida: T. Jackson 11-62-0; Williams 10-53-0; Dubose 7-12-0; Wuerffel 7-(-13)-1 Arkansas: M. Johnson 20-71-0; Lunney 10-6-0; Hill 7-21-0; Nichols 5-26-0; Hebert 2-5-0

PASSING (Completions-Attempts-Yards-Touchdowns-Interceptions)

Florida: Wuerffel 20-28-276-2-0; Kresser 1-1-6-0-0

Arkansas: Lunney 17-27-170-0-2

RECEIVING (Receptions-Yards-Touchdowns)

Florida: Hilliard 7-125-1; Doering 6-73-1; Anthony 5-47-0; Green 1-16-0; Allen 1-14-0; T. Jackson

Arkansas: Meadors 7-74-0; M. Johnson 4-51-0; Eubanks 4-37-0; Hill 2-8-0

LEADING TACKLERS (Total Tackles-Sacks) Florida: Hanks 10-1; D. Jackson 9-0; Wright 9-0 Arkansas: Delco 10-0; Conley 9-1; Nunnerley 7-0

### 1996 SEC CHAMPIONSHIP GAME

DECEMBER 7, 1996

GEORGIA DOME • ATLANTA, GA •ATT: 74,132

#### Game at a Glance

A week after having their national championship hopes seemingly vanish, fourth-ranked Florida defeats No. 11 Alabama 45-30 in the SEC Championship Game before 74,132 fans and an ABC national television audience. Florida's win, coupled with Texas' 37-27 upset over Nebraska earlier in the day in the Big 12 Championship Game, puts the Gators back in the national championship hunt with a rematch against Florida State in the Nokia Sugar Bowl on January 2nd.

The SEC title is Florida's fifth since 1991 (1991, 1993-96) and fourth consecutive crown, the second best achievement in league history (Alabama won five straight SEC crowns from 1971-75).

Senior quarterback Danny Wuerffel completes 20-of-35 passes for 401 yards and six touchdowns against the nation's No.1 rated pass defense. Wuerffel's six touchdown passes, which was one more than the Alabama pass defense had surrendered all year in 11 games, ties his SEC record for most touchdown passes in a league game.

Reidel Anthony catches 11 of Wuerffel's passes for 171 years and three touchdowns. Anthoyn, who finished with a nation's best and SEC-record setting 18 touchdown grabs on the year, hauls in touchdown passes in the second, third and fourth quarters.

Overall, the Gator offense tallies 470 yards in total offense against an Alabama defensive unit that ranked first in the SEC and sixth in the nation allowing just 236 yards per game coming into the game.

After the Gators fall behind seven-plus minutes into the game, Florida reels off 24 straight points to build a 17-point cushion nearing the end of the half. A Michael Vaughn touchdown pass from Fred Kitchens with 29 seconds left in the half, coupled with a five-yard run by Dennis Riddle after a blocked UF punt early in the third quarter, cuts the UF lead to three at 24-21.

The two teams score three touchdowns in the next 2:05, with UF stealing any Tide momentum with an 85-yard pass from Wuerffel to a streaking Jacquez Green to give the Gators a 38-28 lead. Anthony then adds his third touchdown catch of the day on the first play of the fourth quarter to give Florida an insurmountable 17-point lead.

### **Scoring Summary & Statistics**

Team	1st	2nd	3rd	4th	Final
Florida	6	18	14	7	45
Alabama	7	7	14	2	30

1st: UA: 8:52 - Riddle 36-yard pass from Kitchens (Brock PAT) - 6 plays, 51 yards, 2:44

UF: 3:11 – Hilliard 46-yard pass from Wuerffel (Cooper PAT blocked) – 5 plays, 79 yards, 1:48 2nd:UF: 14:37 – Anthony 21-yard pass from Wuerffel (Wuerffel to Anthony pass) – 6 plays, 61 yards, 1:01

UF: 11:35 – Williams 45-yard pass from Wuerffel (Cooper PAT) – 3 plays, 72 yards, 1:21

UF: 7:39 - Cooper 35-yard field goal - 6 plays, 23 yards, 1:46

UA: 0:29 – Vaughn 8-yard pass from Kitchens (Brock PAT) – 8 plays, 48 yards, 1:58

3rd: UA: 9:12 – Riddle 5-yard run (Brock PAT) – 1 play, 5 yards, 0:05

UF: 5:14 - Anthony 13-yard pass from Wuerffel (Cooper PAT) - 10 plays, 65 yards, 3:58

UA: 4:06 – Vaughn 94-yard pass from Kitchens (Brock PAT) – 3 plays, 94 yards, 1:08

UF: 3:09 – Green 85-yard pass from Wuerffel (Cooper PAT) – 2 plays, 81 yards, 0:57 4th: UF: 14:54 – Anthony 21-yard pass from Wuerffel (Cooper PAT) – 3 plays, 51 yards, 1:23

UA: 4:32 – Team safety

Team Statistics	Florida	Alabama
First Downs	22	13
Rushes-Net Yards	37-69	27-27
Passing		
CompAttYds.	20-35-401	20-46-269
Total Offense	470	296
Penalties-Yards	14-95	7-45
Turnovers		
(Fumbles Lost-Ints)	1-2	0-1
Possession Time	29:48	30:12

### **Individual Statistics**

 $RUSHING\ (Attempts-Yards-Touchdowns)$ 

Florida: Taylor 13-83-0; Williams 3-8-0; T. Jackson 6-8-0; Wuerffel 14-(-11)-0

Alabama: Riddle 17-42-1; Alexander 2-5-0; Kitchens 8-(-20)-0

PASSING (Completions-Attempts-Yards-Touchdowns-Interceptions)

Florida: Wuerffel 20-35-401-6-2

Alabama: Kitchens 19-45-264-3-1; Goss 1-1-5-0-0

RECEIVING (Receptions-Yards-Touchdowns)

Florida: Anthony 11-171-3; Green 3-106-1; Hilliard 3-74-1; Williams 1-45-1; Allen 1-4-0; Taylor

Alabama: Riddle 6-82-1; Vaughn 5-142-2; Su. Alexander 3-4-0; Buchanan 2-17-0; West 1-17-0; Foust 1-5-0; Goss 1-3-0; C. Alexander 1-(-1)-0

### LEADING TACKLERS (Total Tackles-Sacks)

Florida: Bates 10-0; Rutledge 9-1; Wright 5-0

Alabama: Sigler 7-17-1; Samuel 6-0; Four tied with five.

### 2000 SEC CHAMPIONSHIP GAME

**DECEMBER 2. 2000** 

GEORGIA DOME • ATLANTA, GA • ATT: 73,427

FLORIDA . . . . . . . . . . . . . . . . . 28 

### Game at a Glance

Florida won its sixth SEC title in the past 10 years as it took advantage of three Auburn turnovers and jumped out to a 21-0 second quarter lead en route to a 28-6 victory over the Tigers before a 73,427 SEC Championship Game crowd at the Georgia Dome. The victory gave Florida a berth in the Sugar Bowl, a school and SEC record eighth consecutive January bowl game appearance and a school record seventh straight win over Auburn. Florida also won at least 10 games for the eighth time in Steve Spurrier's coaching tenure.

Florida capitalized on Auburn's three turnovers to take command. On Auburn's first play from scrimmage, Florida's Mike Nattiel recovered a Tiger fumble following a 10-yard pass play. Five plays later, Florida quarterback Rex Grossman found Reche Caldwell in the end zone for a 10-yard touchdown pass and 7-0 lead. Two series later, Florida's Lito Sheppard prevented an Auburn touchdown as he intercepted a Ben Leard pass at the Gator seven yard line. The interception set up a Caldwell's second touchdown reception of the game as he caught a Grossman pass, beat a defender and rambled 66 yards for a 14-0 Gator lead. In the second quarter, Nattiel ended another Auburn scoring threat as he recovered his second fumble of the game at UF's 3 yard line. The turnovers set up an eight play, 97-yard scoring drive which ended in Florida's third score- a 27 yard pass from Grossman to Gaffney.

In all, Auburn turned the ball over four times (two interceptions, two fumbles) and had to settle for six points on two Damon Duval field goals. Auburn tailback Rudi Johnson, the SEC's leading rusher who entered the game with a 138.2 yards rushing per game average, was held to 47 yards on 17 carries and no TDs. Florida's Earnest Graham rushed for a career-high 169 yards (also a SEC championship game record) on 19 carries and quarterback Rex Grossman completed 17 of 26 passes for 238 yards and four touchdowns. Grossman threw for nine touchdowns against Auburn on the year.

Reche Caldwell finished with three receptions for 91 yards and two touchdowns and Jabar Gaffney led the Gators with five catches for 84 yards and a touchdown. Gaffney also set the NCAA Division IA freshman receiving yards record and completes the season with 71 receptions for 1,184 yards and 14 touchdown catches- both NCAA Division IA receiving records for a freshman. Lito Sheppard led the Gator defense with two interceptions while Nattiel finished with two fumble recoveries.

### Scoring Summary & Statistics

Team	1st	2nd	3rd	4th	Final
Florida	14	7	7	0	28
Auburn	0	3	3	0	6

1st: UF: 13:09 - Caldwell 10-yard pass from Grossman (Chandler PAT) - 5 plays, 69 yards, 1:31

UF: 2:42 - Caldwell 66-yard pass from Grossman (Chandler PAT) - 3 plays, 69 yards, 1:35 2nd:UF: 8:19 - Gaffney 27-yard pass from Grossman (Chandler PAT) - 8 plays, 97 yards, 2:47

AU: 0:00 - Duval 44-yard field goal - 5 plays, 38 yards, 0:35

**3rd: AU:** 9:43 – Duval 21-yard field goal – 7 plays, 18 yards, 3:35

UF: 5:17 - Haugabrook 12-yard pass from Grossman (Chandler PAT) - 11 plays, 80 yards, 4:26

Team Statistics	Florida	Auburn
First Downs	20	19
Rushes – Net Yards	35-191	28-120
Passing CompAtt-Yds.	17-26-238	23-43-208
Total Offense	429	328
Penalties-Yards	8-61	5-19
Turnovers		
(Fumbles Lost-Int.)	2-1	2-2
Possession Time	28:11	31.49

### **Individual Statistics**

RUSHING (Attempts-Yards-Touchdowns)

Florida: Graham 19-169-0; Gillespie 11-45-0; Grossman 5-(-23)-0

Auburn: H. Evans 8-69-0; R. Johnson 17-47-0; T. Carter 1-9-0; Leard 1-(-2); Klein 1-(-3)

PASSING (Completions-Attempts-Yards-Touchdowns-Interceptions)

Florida: Grossman 17-26-238-4-1

Auburn: Leard 17-30-158-0-1; Klein 6-13-50-0-1

RECEIVING (Receptions-Yards-Touchdowns)

Florida: Gaffney 5-84-1; Caldwell 3-91-2; Gillespie 3-19-0; Walker 2-27-0; Haugabrook 2-10-1; Frazier 1-9-0; Graham 1-(-2)-0

Auburn: H. Evans 4-45-0; Diamond 4-42-0; D. Green 3-25-0; C. Robinson 3-24-0; R. Daniels 3-22-0; R. Johnson 2-21-0; Worthy 1-10-0; Willis 1-10-0; T. Carter 1-6-0; McIntyre 1-3-0

LEADING TACKLERS (Total Tackles-Sacks)

Florida: T. Carroll 8-0; Nattiel 8-0; Hardmon 7-0; T. Johnson 6-0 Auburn: D. Thomas 9-0; S. Simmons 5-0; Hood 4-0; Casher 4-0

### 2006 SEC CHAMPIONSHIP GAME

**DECEMBER 2. 2006** 

GEORGIA DOME • ATLANTA, GA • ATT: 73.374

ARKANSAS . . . . . . . . . . . . . . . . . 28

#### Game at a Glance

The fourth-ranked University of Florida football team (12-1, 7-1 Southeastern Conference) got second-half touchdowns on a muffed punt, a 67-yard run and a pass from a wide receiver en route to defeating No. 8 Arkansas, 38-28, to win its seventh SEC title. The victory gave the Gators their 12th win of the campaign, matching the school record that was set in both 1995 and 1996.

With UF trailing 21-17 late in the third quarter, Arkansas sophomore Reggie Fish fumbled a punt

after trying to field it over his shoulder inside the Razorbacks' five-yard line, allowing freshman cornerback Wondy Pierre-Louis to pounce on the ball in the endzone for a touchdown that gave Florida a 24-21 lead. After the Gator defense forced an Arkansas punt, freshman wide receiver Percy Harvin took off on a career-long 67-yard touchdown run on Florida's first play of the fourth quarter, widening the lead to 31-21.

The Hogs quickly cut the margin back to three points, at 31-28, when senior wide receiver Cedric Washington hit sophomore running back Felix Jones for a 29-yard touchdown on a double pass with 12:29 left to play. Florida, however, would strike back on its next drive, marching down the field on a eight-play, 80-yard drive that culminated in a five-yard touchdown pass from junior wide receiver Andre Caldwell to junior tight end Tate Casey to reach the eventual winning score of 38-28.

Junior safety Reggie Nelson and junior cornerback Ryan Smith sealed Florida's win with fourth-quarter interceptions, with Smith's coming in his own endzone on Arkansas' final drive. The pair now has a nationleading 14 combined interceptions on the year, as well as six combined picks against top-25 opponents.

UF got on the scoreboard first via a 33-yard field goal by senior Chris Hetland and took a 3-0 lead into

the second period. Sophomore running back Kestahn Moore ripped off a 28-yard run, and Harvin chipped in with an 11-yard jaunt, on the drive that led to the games opening score.

Florida's lead was still 3-0 with just over nine minutes left to play in the first half when freshman wide receiver Jarred Fayson blocked an Arkansas punt, which senior cornerback Tremaine McCollum recovered at the Hogs' nine-yard line. The blocked punt was the Gators' eighth blocked kick of the year, breaking the school record of seven that was established in 1995. Senior quarterback Chris Leak plunged into the endzone for a nine-yard scoring run on the first play of the ensuing drive to give his team a 10-0

Just over four minutes later, Leak would cap UF's first-half scoring with a 37-yard strike to Harvin, pushing the advantage to 17-0. Leak became Florida's all-time leader in passing yards on the play, breaking Danny Wuerffel's career record of 10,875. The Gators headed into the locker room with a 17-7 lead after Arkansas sophomore quarterback Casey Dick hooked up with junior wideout Marcus Monk on a 48-yard touchdown pass to get the Razorbacks on the board.

Arkansas cut the lead to 17-14 on their first drive of the second half behind a two-yard touchdown pass from sophomore running back Darren McFadden to Jones. The Hogs took the lead less than four minutes later when sophomore defensive lineman Antwain Robinson intercepted Leak and returned the ball 40 yards for the score, giving Arkansas a 21-17 edge. UF would retake the lead on Pierre-Louis' special-teams touchdown on the very next series, and would not trail for the remainder of the contest.

Leak finished the game 16-of-30 for 189 yards and a touchdown through the air, while adding 19 yards and a score on 11 carries; he now has 11,000 career passing yards and 87 collegiate touchdown passes. Harvin led the team with a career-high 105 rushing yards and a touchdown on six carries, giving him an average of 17.5 yards per attempt for the game. Sophomore tight end Cornelius Ingram grabbed six passes for 71 yards – both career bests – to pace the Gators.

Junior linebacker Brandon Siler posted a season-high 12 tackles, including nine solo efforts, to lead a

defense that intercepted three passes in a game for the fourth time this season and recorded four tackles for loss that pushed Arkansas back eight yards. UF defenders also broke up five passes against the Hogs, running their total of passes defended to eight for the game.

The Gators limited McFadden, the SEC's leading rusher, to just 73 yards on 21 carries, and held Jones to 57 yards on 13 attempts. Dick was able to complete just 10-of-22 passes for 148 yards and a score

against the Florida secondary, while Monk caught a team-high three passes for 69 yards.

The win marks the seventh SEC title in UF history, and the sixth SEC Championship Game victory.

The Gators' have now won five games at the Georgia Dome in seven outings, and have taken five of their last seven games in the city of Atlanta.

### **Scoring Summary & Statistics**

Team	1st	2nd	3rd	4th Final	
Arkansas	0	7	14	7 28	
Florida	3	14	7	14 38	

1st: UF: 6:10 – Hetland 33-yard field goal – 6 plays, 47 yards, 2:25 2nd:UF: 8:54 – Leak 9-yard run (Hetland PAT) – 1 play, 9 yards, 0:29

UF: 4:02 - Harvin 37-yard pass from Leak (Hetland PAT) - 8 plays, 74 yards, 3:23 UA: 1:55 - Monk 48-yard pass from Dick (Davis PAT) - 3 plays, 66 yards, 2:07

3rd: UA: 12:06 – F. Jones 2-yard pass from McFadden (David PAT) – 7 plays, 32 yards, 2:18

UA: 8:33 - A. Robinson 40-yard interception return (Davis PAT) UF: 3:47 – Pierre-Louis 0-yard fumble recovery (Hetland PAT)

4th: UF: 14:22 – Harvin 67-yard run (Hetland PAT) – 1 play, 67 yards, 0:30
UA: 12:29 – F. Jones 29-yard pass from Washington (Davis PAT) – 4 plays, 63 yards, 1:53 UF: 9:04 - Casey 5-yard pass from Caldwell (Hetland PAT) - 8 plays, 80 yards, 3:25

Arkansas	Florida
18	17
35-132	30-202
12-26-179	17-31-19
311	396
5-25	8-67
1-3	0-2
31:58	28:02
	18 35-132 12-26-179 311 5-25

### **Individual Statistics (Cont.)**

RUSHING (Attempts-Yards-Touchdowns)

Florida: Harvin 6-105-1; Moore, K. 3-32-0; Tebow 8-31-0; Leak 11-19-1; Cornelius 1-17-0; Wynn

Arkansas: McFadden 21-73-0; F. Jones 13-57-0; Mustain 1-2-0

 $PASSING\ (Completions-Attempts-Yards-Touchdowns-Interceptions)$ 

Florida: Leak 16-30-189-1-2; Caldwell 1-1-5-1-0

Arkansas: Dick 10-22-148-1-2; McFadden 1-3-2-1-1; C. Washington 1-1-29-1-0

RECEIVING (Receptions-Yards-Touchdowns)

Florida: Ingram 6-71-0; Harvin 5-62-1; Caldwell 3-31-0, Baker 2-25-0; Casey 1-5-1

Arkansas: Monk 3-69-1; F. Jones 2-31-2; McFadden 2-27-0; D. Williams 2-14-0; Cleveland 1-18-0; Houston 1-12-0; C. Washington 1-8-0

LEADING TACKLERS (Total Tackles-Sacks)

Florida: Siler 12-0; Everett 6-0; Munroe 6-0 Arkansas: Kelly 12-1; J. Johnson 7-0; Olajubutu 6-0

### 2008 SEC CHAMPIONSHIP GAME

**DECEMBER 6, 2008** 

GEORGIA DOME • ATLANTA, GA • ATT: 75,892

### **Game at a Glance**

No. 2 Florida (12-1, 8-1) defeated No. 1 Alabama (12-1, 8-1) in front of a record crowd of 75,892 at the Georgia Dome on Saturday night to claim its eighth Southeastern Conference title in school history. Under head coach Urban Meyer, the Gators are 5-1 against opponents ranked inside the top five by the AP and 9-4 against top-10 ranked opponents.

The Gators tallied 358 yards of total offense compared to Alabama's 323. Florida rushed for 136 yards against an Alabama defense who allowed only 73.6 rushing yards per game, which ranked second in the nation. Alabama entered the game allowing opponents 11.5 points per game (third nationally).

UF was led by quarterback Tim Tebow, who was 14-of-22 for 216 yards and three touchdowns. The Maxwell Award finalist also led the team on the ground with 57 yards on 17 carries. Senior wide receiver Louis Murphy led the Orange and Blue with four receptions for 86 yards.

The Gators got out to an early lead after holding Alabama's offense to a quick three-and-out to start the game. The Florida offense drove down the field, capping a 59-yard, nine-play scoring drive with a three-yard touchdown reception by junior Carl Moore. The score, which came with 8:17 to play in the first quarter, was the first of Moore's career at Florida. A successful extra-point attempt by senior Jonathan Phillips gave Florida a 7-0 lead.

Alabama responded quickly, evening the score only 54 seconds later. Sparked by a 64-yard catch by wide receiver Julio Jones, running back Glen Coffee found the end zone on the ensuing play for an 18yard touchdown run. Leigh Tiffin's extra point tied the game, 7-7, with 7:23 remaining in the first

The Crimson Tide's Javier Arenas put Alabama in good field position following a 20-yard punt return. However, the Gator defense remained physical, forcing UA to settle for three points. A 30-yard field goal by Tiffin gave the Crimson Tide a 10-7 advantage with 3:28 in the first and marking the first time that the Gators have trailed in a game since the loss versus Ole Miss on Sept. 27.

After scoreless possessions by both sides, UF started its fourth drive of the game at its own 31-yard line following a fake field goal that was broken up by redshirt sophomore defensive tackle Terron Sanders. Junior wide receiver Riley Cooper came up big for the Gators with a 51-yard reception, his longest of the season, to put UF in scoring position. Phillips converted on a 19-yard field goal attempt to even the score, 10-10, with 8:59 left in the first half.

After forcing Alabama to a three-and-out on the ensuing possession, the Florida offense had excellent field position, starting at the 38-yard line, following a 15-yard horse collar penalty on the punt return. A 22-yard pass up the middle from Tebow to sophomore tight end Aaron Hernandez gave UF first down and 10 from the Alabama five-yard line. Two plays later, Tebow found junior wide receiver David Nelson in the end zone for a five-yard TD. Phillips' successful point-after gave the Gators a 17-10 advantage with less than three minutes to play in the first half. The PAT by Phillips set a new school and SEC record for most point-after attempts made in a season.

The Crimson Tide opened the second half with a 91-yard, 15-play scoring drive that ate up 6:53 on the clock. Running back Mark Ingram punched in his first touchdown of the night from two yards out to even the score at 17-17 with 6:20 remaining in the third quarter. Alabama took the lead for the second time in the game following a successful field goal by Tiffin to give the Crimson Tide a 20-17 lead in the closing seconds of the third stanza.

The Gators answered on the following drive on a one-yard touchdown run by freshman athlete Jeff Demps with 9:21 to play in the game to give the Gators a 24-20 lead. The drive, which spanned 63 yards in 11 plays, was highlighted by a 13-yard reception by Nelson and a six-yard grab by Hernandez on third

The aggressive Gator defense was too much for the Crimson Tide as they held Alabama to a three-andout spurred by a quarterback sack by junior defensive end Jermaine Cunningham on third down and eight. Following a 37-yard punt by P.J. Fitzgerald, the Orange and Blue took the reigns at their own 35yard line. The Florida offense drove the ball 65 yards in 4:37 to add their final score of the night and increase their lead 31-20 off a five-yard reception by Cooper.

An interception by sophomore cornerback Joe Haden with 1:39 remaining in the game sealed the Gators' SEC title

Alabama quarterback John Parker Wilson was 12-of-25 for 187 yards with one interception and zero passing touchdowns. Coffee rushed for 112 yards on 21 carries, while Jones led the Crimson Tide with five receptions for 124 yards.

### **Scoring Summary & Statistics**

Team	1st	2nd	3rd	4th	Final
Alabama	10	0	10	0	20
Florida	7	10	0	14	31

1st: UF: 8:17 - C. Moore 3-yard pass from Tebow (Phillips PAT) - 9 plays, 59 yards, 4:28

UA: 7:23 - Coffee 18-yard run (Tiffin PAT) - 2 plays, 82 yards, 0:54

UA: 3:28 – Tiffin 30-yard field goal – 5 plays, 12 yards, 2:15

2nd:UF: 8:59 - Phillips 19-yard field goal - 8 plays, 67 yards, 3:51 UF: 2:59 - Nelson 5-yard pass from Tebow (Phillips PAT) - 9 plays, 57 yards, 4:20

3rd: UA: 6:20 – Ingram 2-yard run (Tiffin PAT) – 15 plays, 91 yards, 6:53

UA: 0:08 - Tiffin 27-yard field goal - 10 plays, 65 yards, 3:40

4th: UF: 9:21 - Demps 1-yard run (Phillips PAT) - 11 plays, 62 yards, 5:47

UF: 2:50 - Cooper 5-yard pass from Tebow (Phillips PAT) - 8 plays, 65 yards, 4:37

Team Statistics	Alabama	Florida
First Downs	18	19
Rushes-Net Yards	33-136	42-142
Passing		
CompAttYds.	12-25-187	14-22-210
Total Offense	323	358
Penalties-Yards	2-31	6-45
Turnovers		
(Fumbles Lost-Ints)	0-1	0-0
Possession Time	27:56	32:04

### **Individual Statistics**

RUSHING (Attempts-Yards-Touchdowns)

Florida: Tebow 17-57-0; Demps 14-53-1; Moody 4-23-0; James 3-7-0; Murphy 1-4-0, Rainey 1-1-0

Alabama: Coffee 21-112-1; Ingram 8-21-1; J. Wilson 3-2-0; Fitzgerald 1-1-0

PASSING (Completions-Attempts-Yards-Touchdowns-Interceptions)

Florida: Tebow 14-22-216-3-0 Alabama: J. Wilson 12-25-187-0-1

### RECEIVING (Receptions-Yards-Touchdowns)

Florida: Murphy 4-86-0; Hernandez 3-43-0; Nelson 3-27-1; Cooper 2-56-1, C. Moore 1-3-1; K. Moore 1-1-0

Alabama: J. Jones 5-124-0; N. Walker 3-37-0; Hanks 3-19-0; Coffee 1-7-0

### LEADING TACKLERS (Total Tackles-Sacks)

Florida: Haden 8-0; Spikes 7-0; Black 7-0

Alabama: McClain 9-0; R. Johnson 9-0; Woodall 8-0

# The University of Florida Gator Nation



## THE UNIVERSITY OF FLORIDA IS IN GAINESVILLE... THE GATOR NATION IS EVERYWHERE

Our campus is easy to find. The boundaries are well defined, tangible and concrete. The Gator Nation, however, cannot be confined to a map. It's everywhere Gators live and work. Some of us form companies, Some of us write novels, others cure diseases, raise families or lend a helping hand. Yet we all share a common bond.

### CARLOS ALVAREZ (FOOTBALL, 1969-71)

Carlos Alvarez finished his career as the all-time leading receiver in UF history. He has spent the last 25 years as an attorney after graduating from Florida with High Honors in 1972. He got his law degree from Duke in 1975, graduating with Honors. Alvarez was a three-time Academic All-American and earned a NCAA Post-Graduate Scholarship Award in 1971. He was inducted into the Academic All-America Hall of Fame in 1989.



### ERIN ANDREWS (FLORIDA, 2000)

Erin Andrews, who earned her telecommunications degree from UF in 2000, has become a familiar face on ESPN broadcasts as a reporter since joining the network in 2004. Andrews, who provides coverage of everything from college football and basketball to Major League Baseball, was a member of the Dazzlers – a dance team of UF students that performs on the sidelines of Gator athletic events.

### **DR. J. ROBERT CADE**

The legendary University of Florida scientist who led the research team that gave the world Gatorade. Cade and his research fellows began experimenting with Gatorade in 1965 with the Florida football team and it has grown into a multibillion-dollar sports drink industry that has brought in more than \$150 million in royalties to UF.

## **HAZEL CLARK** (TRACK, 1996-99)

The three-time NCAA national 800-meter champion led the Clark family to an unprecedented 1-2-3 sweep

of the open spots in the half-mile on the 2000 U.S. Olympic Team. Clark is a three-time Olympian, representing the U.S.A. in the 2000, '04 and '08 Olympic Games.

### **CRIS COLLINSWORTH**

(FOOTBALL, 1977-80)

The All-Pro wide receiver with the Cincinnati Bengals, who was named the 1981 NFL Rookie of the Year, has emerged as a five-time Emmy Award-winning studio analyst for his broadcast work on FOX, NBC and HBO, where he was a co-host on the award-winning HBO show "Inside the NFL." He is currently NBC's game analyst on its weekly NFL Sunday Night Football broadcast.

### JACK KATZ

(FOOTBALL, 1962-64)

Jack Katz, a football letterman from 1962-64 and starting lineman, was one of the stars of the great upset victory over Alabama in Tuscaloosa in 1963. He founded Panama Jack following his graduation from UF. Katz was inducted into the UF Athletics Hall of Fame in 2008.



### DELISHA MILTON-JONES (BASKETBALL, 1993-97)

The second overall selection in the 1997 ABL draft and the fourth overall pick in the 1999 WNBA Draft, Milton-Jones guided the U.S. Olympic Team to gold in 2000. The two-time WNBA All-Star has won two WNBA titles playing with the Los Angeles Sparks, has played 12 seasons in the WNBA (Los Angeles, 1999-2004, 2008-present; Washington Mystics, 2005-07) and was named to the 2007-08 U.S. Senior National Team.

### **HEATHER MITTS** (SOCCER, 1996-99)

A 1999 first-team NSCAA All-American, Mitts was one of the most popular players for the now disbanded WUSA's Philadelphia Charge. Mitts helped the 2004 and 2008 U.S. Olympic Teams win back-to-back gold medals and trained with the 2006 U.S. National Team. An injury kept her off the 2007 U.S. World Cup Team, but Heather worked for ESPN and its coverage of the event. She was a member of the 2011 U.S. Women's World Cup team that competed in Germany over the summer.

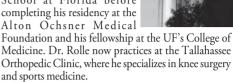


In 2007, Florida became the first school in history to have three players selected among the first 10 picks of the NBA Draft. Overall, five Gators were selected in the 2007 NBA Draft: (L-R) Chris Richard, Al Horford, Taurean Green, Corey Brewer and Joakim Noah.

### **GARY ROLLE**

(FOOTBALL 1982-84)

An Academic All-American and winner of the National Football Foundation Scholar-Athlete Award, Rolle attended Medical School at Florida before completing his residency at the Alton Ochsner Medical



### **EMMITT SMITH**

(FOOTBALL, 1987-89)

The first-round selection of the Dallas Cowboys, Smith was named the 1990 NFL Rookie of the Year, before earning NFL MVP honors in 1993 and being named MVP of Super Bowl XXVIII (1994). He became the all-time rushing leader in NFL history during the 2002 season. Upon retirement from the NFL, Emmitt showed his footwork remained intact by winning the 2006 "Dancing with the Stars" title. He was voted into the Pro Football Hall of Fame in 2010.

### **DARA TORRES**

(SWIMMING, 1985-89)

The 1988 overall SEC Female Athlete of the Year who was a 28-time All-American at UF made U.S. history in 2000 when she became the first woman to swim on four U.S. Olympic Teams. Torres topped that in 2008 when she became the first female swimmer over 40 to compete in the Olympic Games. At 41, she won three silver medals and has a total of 12 Olympic Medals.

### CHANCES ARE YOU'VE MET MANY GATORS IN YOUR LIFE...CHANCES ARE YOU REMEMBER THEM.

As Gators, a unique experience defines us. We lead and know how to follow. We speak and know when to listen. We run Fortune 500 companies and cure diseases. We influence every field of business and science with unique perspectives and inspired collaboration. We come together to form an unbreakable bond that produces some exceedingly memorable Gators.

### **DID YOU KNOW?**

- In 1985, Florida became a member of the Association of American Universities, or AAU, the prestigious higher-education organization comprising the top 63 public and private institutions in North America.
- UF ranked third in the AAU for degrees awarded to African-American students in a recent study.
- The University of Florida contributes nearly \$6 billion annually to Florida's economy and is responsible for nearly 75,000 jobs.
- UF promotes and practices sustainability, including efficient, campus use of energy and water and the reduction, re-use and recycling of waste.
- UF's retention rate of 92 percent is among the highest in the United States.
- Two UF graduates are currently involved in the astronaut program.
- In the past four decades, more presidents of the American Bar Association have come from the UF Levin College of Law than any U.S. law school.

## **Ring of Honor**

### **Emmitt Smith**

A unanimous first-team All-America selection, Smith finished seventh in the Heisman Trophy voting in 1989 and ninth in 1987...Three-time first-team All-Southeastern Conference pick...SEC Player of the Year in 1989...SEC Freshman of the Year in 1987...Was enshrined at the College Football Hall of Fame in South Bend, Ind., during ceremonies this summer...Broke 58 school records en route to rushing for 3,928 yards and 36 touchdowns in only three seasons as a Gator... Rushed for 1,599 yards and 16 scores as a junior... First-round draft pick by the Dallas Cowboys in 1990...Enjoyed 15 seasons in the NFL with the Cowboys and Arizona Cardinals...The NFL's alltime leading rusher with 18,355 career yards, 164 touchdowns and three Super Bowl rings...Led the NFL in rushing four times (1991-93, 1995) and rushing touchdowns three times (1992, 1994, 1995)...NFL's Most Valuable Player in 1993, the MVP of Super Bowl XXVIII and made eight Pro Bowls throughout his career...Holds the career Super Bowl record for rushing touchdowns with five, and his 175 total touchdowns rank him second to only Jerry Rice's 207 scores...Sum of his rushing yards, receiving yards (3,224) and fumble return yards (-15), gave him a total of 21,564 yards from the line of scrimmage, making him one of only four players in NFL history to eclipse the 21,000-combined yards mark...Inducted into the College Football Hall of Fame in 2006 and the Pro Football Hall of Fame in 2010...Inducted into Florida's Ring of Honor in September 2006.

### **Steve Spurrier**

The 1966 Heisman Trophy winner, Spurrier earned All-America status in 1965 and 1966 (unanimous)...Shattered every school record at the time for game, season and career in passing and total offense on his way to establishing numerous SEC marks...Completed 392 passes for 4,848 yards and 36 touchdowns in his UF career...Compiled a 122-27-1 record from 1990-2001, the most wins for a Gator coach in school history and a winning percentage (.817) that ranked among the top three in SEC history...The 1996 season saw the team capture its first-ever National Championship with a 52-20 win over rival Florida State in the Sugar Bowl...Led the Gators to six SEC titles (1991, 1993-96, 2000), second only to Paul "Bear Bryant," and was a three-time SEC Coach of the Year recipient...Only coach in SEC history, and one of only two coaches in major college history, to lead a squad to six-straight seasons of 10 or more wins (1993-98)...Achieved 100 career victories at Florida in a faster time period (10th season, eighth game) than any major college coach at a school in the 20th century...One of only five major college coaches in history and only the second in SEC annals, to lead a school to 100 wins during a decade (102-22-1 at UF from 1990-99)...Coached UF to back-to-back National Championship Game appearances (1995 and 1996)...Became the first person to have both won a Heisman Trophy and to have coached a Heisman Trophy winner (Wuerffel in 1996)...Inducted into Florida's Ring of Honor in September 2006.

### **Danny Wuerffel**

Perhaps the most decorated player in Florida's football history, Wuerffel won the 1996 Heisman Trophy while quarterbacking the Gators to the consensus national championship...Led the Orange and Blue to four SEC titles and a pair of national championship games...Only Heisman Trophy recipient to receive the Draddy Scholarship Trophy, which is presented by the National Football Foundation and the College Football Hall of Fame to the nation's top football scholar-athlete...Firstteam All-America selection in 1995 and 1996 and two-time recipient of the O'Brien National Ouarterback of the Year Award in those same campaigns...Completed his Gator career completing 708 of 1,170 passes for 10,875 yards with 114 TD passes, best in SEC history and second-most in major college history...Career pass efficiency rating of 163.56 was the best in major college history and his percentage of passes which went for a TD (9.74) ranked first in collegiate history...In 1995, his efficiency rating of 178.4 set a singleseason collegiate record...During his Heismanwinning season of 1996, he completed 207 of 360 passes for 3,625 yards (an SEC record at the time) for 39 TDs (leading the nation and tops in SEC history) and his efficiency rating of 170.6 made him the first QB to ever post a rating of 170 or better in back-to-back years...Named to the Gainesville Sun's UF Team of the Century in 1999 and was chosen the century's top Gator offensive player by that publication...Inducted into Florida's Ring of Honor in September 2006.

### **Jack Youngblood**

Regarded as best defensive end in Gator history... Named to All-SEC team for decade of the 1970's, and went on to become an All-Pro star with the Los Angeles Rams after being a first-round draft selection in 1971...Was the Most Outstanding Player in the 1971 Senior Bowl...Was enshrined into the College Football Hall of Fame in 1992 and became the first player from Florida to be inducted into the NFL Hall of Fame in 2001... After leading the team with 66 tackles in 1969, he made All-America the following season...The Rams' defensive captain, he was a three-time winner of the Dan Reeves Award given to that team's Most Valuable Player each season...Was All-Pro in 1974, 1975, 1976, 1978, and 1979 and All-NFC seven times... Played in seven-straight Pro Bowls following each season from 1973 to 1979...Rams played in five NFC championship games and advanced to Super Bowl XIV following the 1979 season...Played in a Rams' record 201 consecutive games and only missed one game in 14 seasons, that one miss coming in his final year in 1984...Inducted into Florida's Ring of Honor in September 2006.

### Wilher Marshall

A two-time consensus first-team All-American and the 1983 National Defensive Player of the Year, Marshall played linebacker for the Gators from 1980-83...ABC Television selected him as the National Defensive Player of the Year in 1983...Finalist for the Lombardi Award in both his junior and senior seasons...Finished his career with 343 tackles (210 solo), including a school-record 23 quarterback sacks... Was selected in 1999 as The Gainesville Sun's Defensive Player of the Century... First-round draft pick by the Chicago Bears in 1984 and enjoyed a 12-year career in the NFL... Was a three-time All-Pro selection (1986, '87 and '92) and also earned a pair of Super Bowl rings with Chicago and Washington...In the 1985 season, he was part of a Bears' defensive unit which allowed the fewest yards, rushing yards and points per game in the NFL....Won another championship ring with the Redskins in the 1991 season...During his dozen NFL seasons, Marshall recorded 45 sacks and intercepted 23 passes, which he returned for 304 yards and three touchdowns...Recovered 16 fumbles, returning them for 70 yards and one touchdown... Among the few players who have recorded 20 sacks and 20 interceptions in their career...Has been nominated for the Pro Football Hall of Fame in Canton, Ohio, and was inducted into the College Football Hall of Fame in 2008...Inducted into Florida's Ring of Honor in September 2008.

For a player or coach to merit consideration for induction into the Gator Football Ring of Honor, at least one of the following criteria must be met. In addition, the individual must have been departed from UF for at least five seasons, and he must be in good standing with the institution.

### **Criteria to Merit Consideration**

- Heisman Trophy Winners
- Former UF All-Americans Inducted into Pro Football Hall of Fame for Accomplishments as Players
- Former UF All-Americans Who Are NFL Career Category Leaders
- Collegiate Career Category Leaders
- Coaches with UF National Championships
- Coaches with at least three UF SEC Championships
- Players with three or more consensus All-America honors (AP, Walter Camp, Sporting News, AFCA, FWAA, UPI)
- Two-Time National Offensive/Defensive Players of Year (AP, Walter Camp, Sporting News, AFCA, FWAA, UPI)

## **Community Involvement**

## **Goodwill Gators Mission**

### **Mission Statement**

The mission of the University Athletic Association's Goodwill Gators Community Outreach Program is to foster citizenship between administration, coaches, student-athletes and the greater Gainesville community. Through volunteerism, Goodwill Gators will:

- strengthen our commitment to greater Gainesville and the surrounding communities.
- encourage citizenship, civic virtues and how one should behave as part of a community.
- enhance the personal development of studentathletes.

### **History**

With the accolades and benefits received by student-athletes come responsibilities. Student-athletes have a responsibility to serve the community that supports them as they grow physically, mentally and emotionally. The Goodwill Gators program understands and meets the need to be involved within the community by participating in weekly and annual service projects.

The Goodwill Gators program provides studentathletes with quality volunteer opportunities that allow them to give back to the community. In turn, the community may utilize the Goodwill Gator student-athletes as positive role models, eager volunteers and motivational speakers.

The Goodwill Gators program has been recognized nationally by the National Consortium of Academics and Sports (1998, 2000-07) for its outreach and service commitment to the community. Student-athletes have demonstrated a high commitment to the Goodwill Gators program making consistent appearances with several organizations.

UF football players perform more than 400 hours of community service annually.

### **Community Partners**

### The following is a brief list of community contributions in 2008-2009:

Harvest Food Drive
LifeSouth Blood Centers
Habitat for Humanity
Terwilliger Elementary
Hospice Attic
America Reads Tutorial Program
J.J. Finley Elementary
M.K. Rawlings Elementary
Family Literacy Festival
American Cancer Society
American Heart Association
Ronald McDonald House
UF College of Education
Dean of Students Office
SBAC Partners in Education

Dance Marathon
Million Minutes of Reading
FCAT Pep Rally
Children's Miracle Network
Shand's Pediatric Hospital Visits
City of Gainesville
Alcohol Policy Reform
Student-Athlete Field Day
Talbot Elementary
Sidney Lanier Anchor School
Gainesville Soccer Alliance
Littlewood Elementary
UF College of Nursing
Forest Pines Community Center
P.K. Yonge Developmental School

Shands Medical Plaza Special Olympics Jump Rope for Heart YMCA Adopt-A-Family Sportsmanship Day March of Dimes Wiles Elementary Norton Elementary St. Francis House Lincoln Middle School ALS Association GSOC Girls Club Baby Gator

### **Community Programs**

### **Gator Literacy**

Designed to promote reading and literacy in Alachua County. Once a week, student-athletes read stories with children during their lunch time.

### **Gator Club**

The Gator Club program is a partnership with the Shands Medical Plaza. On Tuesdays and Thursdays, the UF football team visits with the pediatric patients at the Medical Plaza.

### **Stephen Foster Intramurals**

The children of Stephen Foster Elementary look forward to Tuesdays and Thursdays, when the Gators come to play intramural activities with them.

### **Gator Tracks**

Gator Tracks is an "angel tree"-type program that takes place during the holiday season. Local elementary school teachers provide the Gators with children's first names and shoe sizes, after recognizing that they are in need of new sneakers.

### **BLAQUE**

In the spring of 2008, Florida Coach Urban Meyer initiated a mentor program for young atrisk males. Working with the African-American Accountability Alliance of Alachua County task force, the program BLAQUE (Bold Leaders, Achieving Quality, Unity and Excellence) was developed. The program partnered 15 area middle school children with a Gator football player and a community leader. The goal is to affect change in the lives of at-risk black youth.

### **Gator Charity Challenge**

The UF football team holds an annual Gator Charity Challenge strong-man competition at Ben Hill Griffin Stadium to close its offseason workouts. The event, which was started in 2008, is free and open to the public and partners with several charities affiliated with Shands Hospital in an effort to raise awareness within the community for the various causes. Fans in attendance have the opportunity to make a pledge to the charities associated with the Gator Charity Challenge.

### **Swamp Field Trip**

A program that started in the spring of 2009, the "Swamp Field Trip" is available to local middle schools as a reward for their students who achieve good grades, are involved in community service, have had major improvements, etc. The students have the opportunity to speak with a group of players and have a special tour of the football facility given by the players.

## **Two-Sport Athletes / Walk-ons**

### **Two-Sport Athletes**

### Two-Sport Gators Who Have Been Drafted by the National Football League or Major League Baseball Since 1980

Reidel Anthony (WR) . . . . . Football, Track A 1997 first-round NFL Draft pick by Tampa Bay

Rodney Brewer (QB) . . . . . Football, Baseball

A 1987 fifth-round selection by the St. Louis Cardinals as a first baseman

Andre Caldwell (WR)...... Football, Track A 2008 third-round NFL Draft pick by Cincinnati
Reche Caldwell (WR)..... Football, Baseball A 2002 second-round NFL Draft Pick by San Diego
John Capel (WR).... Football, Track

A 2001 seventh-round NFL Draft pick by Chicago

Tate Casey (TE) . . . . . Football, Baseball

A 19th-round selection by the Minnesota Twins in the 2004

MLB Draft as a pitcher

Riley Cooper (WR) . . . . . Football, Baseball A 15th-round selection by the Philadelphia Phillies in the 2006 MLB Draft and a 25th-round draft pick in 2009 by the Texas Rangers as an outfielder, also a fifth-round 2010 NFL Draft pick by the Philadelphia Eagles

Gavin Dickey (QB/WR) . . . . Football, Baseball A 12th-round selection by the Seattle Mariners in the 2006 MLB Draft

Jacquez Green (WR)...... Football, Track A second-round selection in 1998 NFL Draft by Tampa Bay Bucs

Ike Hilliard (WR)..... Football, Track A 1997 first-round NFL Draft pick by the New York

Cornelius Ingram (TE) . . . . . Football, Basketball A fifth-round 2009 NFL Draft pick by the Philadelphia Eagles

Willie Jackson (WR)...... Football, Basketball A 1994 third-round NFL Draft pick by the Dallas Cowboys. Played with the Jacksonville Jaguars in 1995-97 and Cincinnati in 1998

Taylor Jacobs (WR) . . . . . . Football, Track A 2003 second-round NFL Draft pick by Washington

Doug Johnson (QB)..... Football, Baseball A second-round selection in 1996 by Tampa Bay Devil Rays as an infielder. Became a starting QB for the Atlanta Falcons in 2000

Erron Kinney (TE)..... Football, Basketball A third-round 2000 NFL Draft pick by the Tennessee Titans

Marquand Manuel (DB) . . . . . Football, Track A 2002 seventh-round NFL Draft pick by Cincinnati

Jamie McAndrew (Punter).... Football, Baseball A 1989 first-round pick by the Los Angeles Dodgers as a pitcher

Louis Murphy (WR) . . . . . Football, Track A fourth-round 2009 NFL Draft pick by the Oakland Raiders.

Louis Oliver (DB) . . . . Football, Track A 1989 first-round NFL Draft pick by the Miami Dolphins. Has played with Miami and Cincinnati. Herbert Perry (LB).... Football, Baseball A 1991 third-round pick by the Cleveland Indians as a third baseman

Stacey Simmons (WR) . . . . . Football, Track A 1990 NFL fourth-round draft pick by the Indianapolis Colts

Aaron Walker (TE)..... Football, Baseball A 2003 fifth-round NFL Draft pick by the San Francisco 49ers

### Recent Florida Football Squad Members Who Have Participated in a Second Sport

DB	Bennie Alexander Football, Track
WR	Reidel AnthonyFootball, Track
WR	Andre Caldwell Football, Track
WR	Reche Caldwell Football, Baseball
WR	John Capel Football, Track
RB	Bo Carroll Football, Track
TE	Tate CaseyFootball, Baseball
WR	Riley Cooper Football, Baseball
RB	Jeff Demps Football, Track
QB	Gavin Dickey Football, Baseball
DB	Vannez Gooch Football, Track
WR	Jacquez Green Football, Track
DT	Buck Gurley Football, Track
WR	Frankie Hammond, Jr Football, Track
WR	Brian Haugabrook Football, Track
WR	Ike Hilliard Football, Track
TE	Cornelius Ingram Football, Basketball
WR	Willie Jackson Football, Basketball
WR	Taylor Jacobs Football, Track
RB	Brandon James Football, Track
QB	Doug JohnsonFootball, Baseball
TE	Erron Kinney Football, Basketball
DB	Marquand Manuel Football, Track
WR	Louis Murphy Football, Track
DE	Major Parker Football, Basketball
CB	Wondy Pierre-Louis Football, Track
RB	Chris Rainey Football, Track
DT	Arpedge Rolle Football, Track
WR	Deonte Thompson Football, Track
TE	Aaron Walker Football, Baseball
RB	Chevon Walker Football, Track

### **Walk-ons**

Dee Webb.....Football, Track

For years, the University of Florida football program has encouraged and fostered a walk-on program that gives many young men every year the opportunity to live their dream of playing major college football.

Many former walk-ons have eventually earned scholarships (45 alone since 1990), earned starting positions, gained All-SEC and All-America honors and even eventually played pro football. None of those players would have lived their dream and reached their potential if the University of Florida hadn't extended the opportunity they were seeking. Their eventual

success has become a cherished part of the Gator football tradition and heritage.

- Fourteen former Gator walk-ons have gone on to play pro football: LS James Smith, DB Hagood Clarke, DB Allen Trammell, DB Bruce Vaughan, LB James Harrell, WR Lee McGriff, PK John James, PK David Posey, QB Kerwin Bell, DB Louis Oliver, WR Chris Doering, TE Tremayne Allen, PK Jeff Chandler and FB Billy Latsko.
- Former walk-on Louis Oliver was selected in the first round of the 1989 NFL Draft by Miami.
- Former walk-on John James went on to earn All-Pro honors as a punter in the NFL.
- Former walk-on Kerwin Bell earned SEC Player of the Year honors in 1984 and completed his career in 1987 as the greatest statistical passer in SEC history.
- Former walk-on DB Louis Oliver earned first-team All-America honors in 1987 and 1988.
- When Bobby Raymond completed his career in 1984, the former walk-on's name appeared in the NCAA place-kicking records in five separate categories.
- Walk-on WR Gary Rolle was named Academic All-America and winner of the National Football Foundation Scholar-Athlete Award in 1984.
- Twenty-six members of the 1991 Southeastern Conference championship team, the first official SEC title in school history, were walk-ons.
- One hundred and twenty-eight (128) Gator walk-ons have earned Academic All-SEC honors.
- Former walk-on Kerwin Bell became a prominent Heisman Trophy candidate in 1987.
- Former walk-on Louis Oliver was one of three finalists for the Jim Thorpe Defensive Back of the Year Award in 1988.
- Former walk-on Judd Davis was named the 1993
  recipient of the Lou Groza National Place-Kicker of
  the Year. He was also named a first-team All-American
  that season and completed his UF career in 1994 with
  225 points, the top total in school history.
- Former walk-on Chris Doering completed his Gator career in 1995 with 31 career TD catches, the top total in SEC and UF history. Doering was named second-team All-America, as well as first-team All-SEC in 1995, after grabbing 17 TD receptions, the best seasonal mark in SEC and UF history.
- Jeff Chandler joined the Gator program as a walk-on in 1998 and by the time he departed after the 2001 season, he had become UF's all-time leading scorer (368 points) and field-goal maker (67). He was a twotime semifinalist for the Groza Award, a two-time first-team All-SEC choice and a second-team All-American in 2001.
- The 1985 Gator team that finished 9-1-1 and fifth in the final national rankings had 18 prominent players that originally joined the program as walk-ons.
- Seven former Gator walk-ons WR Lee McGriff, WR Chris Doering, DE Preston Kendrick, PK David Posey, QB Kerwin Bell, DB Louis Oliver and PK Jeff Chandler – have gone on to earn first-team All-SEC honors.
- The 2006 BCS National Championship squad featured 36 walk-ons, including five student-athletes that earned scholarships.

On March 13, 2010, junior running back Jeff Demps became the first student- athlete at the University of Florida to be a part of a national championship team in two different sports. Demps won the BCS National Championship in 2008 with the football team and the NCAA Championship in 2010 as a member of the indoor men's track team.

## **Heisman Trophy**

- Florida is one of two schools in the SEC to have three Heisman winners
- Florida is one of nine schools nationally to have three or more winners of the prestigious award
- Florida is one of only two schools in the nation with three quarterbacks to win the Heisman.
- Florida is one of three schools nationally to have multiple Heisman winners since 1996.
- Steve Spurrier became the first Heisman winner (1966) to coach a Heisman recipient (Danny Wuerffel in 1996).
- Danny Wuerffel is just one of 12 Heisman winners to lead his team to a national championship, pulling off the feat in 1996.
- Tim Tebow became the first sophomore to win the Heisman Trophy, claiming the award in 2007.

## Heisman Winners in the SEC (By School)

FLORIDA	3
Auburn	3
Georgia	2
Alabama	1
LSU	1
South Carolina	1

### Florida's Heisman History

1965	Steve Spurrier (Jr.)	QB	Ninth
1966	Steve Spurrier (Sr.)	QB	Winner
1975	Jimmy Dubose (Sr.)	RB	Sixth
1977	Wes Chandler (Sr.)	WR	Tenth
1987	Emmitt Smith (Fr.)	RB	Ninth
1989	Emmitt Smith (Jr.)	RB	Seventh
1991	Shane Matthews (Jr.)	QB	Fifth
1995	Danny Wuerffel (Jr.)	QB	Third
1996	Danny Wuerffel (Sr.)	QB	Winner
2001	Rex Grossman (So.)	QB	Second
2007	Tim Tebow (So.)	QB	Winner
2008	Tim Tebow (Jr.)	QB	Third
2009	Tim Tebow (Sr.)	QB	Fifth

ESPN's telecast of the 2007 Heisman Trophy presentation was the cable network's most-viewed ever in households and total viewers, and tied for the highest-rated as Tim Tebow won the coveted award.

### Heisman Winners in the State of Florida (By School)

FLORIDA	3
Miami	2
Florida State	2

### Did you know?

In the 2008 Heisman Trophy race, Tim Tebow finished third overall, but tallied 309 first-place votes, the most first-place points for a non-winner since 1953 when Paul Giel from Minnesota had 366 first-place votes, but finished second overall in the Heisman race to John Lattner (Notre Dame) that year.

Heisman Trophy Balloting					
1966			_		
Name, School	1st	2nd	3rd	Total	
STEVE SPURRIER, FLORIDA	433	150	80	1,659	
Bob Griese, Purdue	184	95	74	816	
Nick Eddy, Notre Dame	39	120	99	456	
1996					
Name, School	1st	2nd	3rd	Total	
DANNY WUERFFEL, FLORIDA	300	158	147	1,363	
Troy Davis, Iowa St.	209	206	135	1,174	
Jake Plummer, Arizona St.	116	113	111	685	
2007					
Name, School	1st	2nd	3rd	Total	
TIM TEBOW, FLORIDA	462	229	113	1,957	
Darren McFadden, Arkansas	291	355	120	1,703	
Colt Brennan, Hawaii	54	114	242	632	



## **All-Americans**

YEAR	NAME	POSITION	TEAM
1928	Dale Van Sickel	End	1st Team Associated Press (AP); 1st Team Newspaper Enterprises Association (NEA); 1st Team Grantland Rice (Rice)
1941	Fergie Ferguson	End	1st Team Newspaper Enterprises Association (NEA); 1st Team Grantland Rice (Rice)
1952	Charles LaPradd	Tackle	1st Team Associated Press (AP); 1st Team New York News
1956	John Barrow	Guard	1st Team Football Writers Association of America (FWAA)
1958	Vel Heckman	Tackle	1st Team Football Writers Association of America (FWAA); 3rd Team Associated Press (AP)
1960	Vic Miranda	Guard	Honorable Mention Associated Press (AP)
1964	Larry Dupree	Fullback	1st Team American Football Coaches Association (Coaches)
	Dennis Murphy	Tackle	1st Team Football News
1965	Bruce Bennett	Defensive Back	1st Team United Press-International (UPI)
	Charles Casey	Wide Receiver	1st Team Associated Press (AP); 1st Team American Football Coaches Association (Coaches)
	Larry Gagner	Guard	1st Team National Broadcasting (NBC): 1st Team Football News
	Lynn Matthews Steve Spurrier	Defensive End Quarterback	1st Team Newspaper Enterprises Association (NEA) 1st Team Football Writers Association of America (FWAA)
1966	Bill Carr	Center	1st Team Tootball Writers Association of America (F wAA)  1st Team Time; 1st Team Football News
	Steve Spurrier	Quarterback	1st Team Associated Press (AP); 1st Team United Press-International (UPI); 1st Team Football Writers of America Association (FWAA); 1st Team American Football Coaches Association (Coaches); 1st Team Newspaper Enterprises Association (NEA); 1st Team Sporting News; 1st Team Football News; 1st Team Time; 1st Team Central Press (CP); 1st Team National Broadcasting (NBC); 1st Team New York News
1968	Guy Dennis	Guard	1st Team United Press-International (UPI); 1st Team New York News; 1st Team Walter Camp
	Larry Smith	Fullback	1st Team Sporting News; 1st Team Football News
1969	Carlos Alvarez  Steve Tannen Tommy Durrance	Wide Receiver Defensive Back Running Back	1st Team United Press-International (UPI); 1st Team Newspaper Enterprises Association (NEA); 1st Team American Football Coaches Association (Coaches); 1st Team Football News; 1st Team New York News; 1st Team Walter Camp; 3rd Team Associated Press (AP) 1st Team Football News; 1st Team Time; Honorable Mention Associated Press (AP) Honorable Mention Associated Press (AP)
	David Ghesquiere	Defensive End	Honorable Mention Associated Press (AP)
	John Reaves	Quarterback	Honorable Mention Associated Press (AP)
	Mac Steen	Guard	Honorable Mention Associated Press (AP)
1970	Jack Youngblood Jim Yancey	Defensive End Tight End	1st Team Central Press (CP); 1st Team Football Writers Association of America (FWAA); 1st Team Sporting News; 1st Team Football News; 1st Team Time; 2nd Team Associated Press (AP) Honorable Mention Associated Press (AP)
1971	John Reaves	Quarterback	1st Team Time
1972	Fred Abbott	Linebacker	Honorable Mention Associated Press (AP)
	Nat Moore	Running Back	Honorable Mention Associated Press (AP)
1973	Ricky Browne	Defensive End	Honorable Mention Associated Press (AP)
	Ralph Ortega	Linebacker	Honorable Mention Associated Press (AP)
	Jim Revels	Defensive Back	Honorable Mention Associated Press (AP)
1974	Burton Lawless	Guard	1st Team Newspaper Enterprises Association (NEA)
	Ralph Ortega	Linebacker Linebacker	1st Team Time; 1st Team Sporting News
	Glenn Cameron Lee McGriff	Wide Receiver	3rd Team Associated Press (AP) Honorable Mention Associated Press (AP)
1075		Linebacker	
1975	Sammy Green Jimmy DuBose	Running Back	1st Team Associated Press (AP); 1st Team Newspaper Enterprises Association (NEA); 1st Team Football Writers Association of America (FWAA) 2nd Team Associated Press (AP)
	Mike Williams	Offensive Tackle	2nd Team Associated Tress (AF) Honorable Mention Associated Press (AP)
1976	Wes Chandler	Wide Receiver	1st Team Newspaper Enterprises Association (NEA); 1st Team Football News; 3rd Team Associated Press (AP)
1977	Wes Chandler	Wide Receiver	1st Team United Press-International (UPI); 1st Team Newspaper Enterprises Association (NEA);
19//	Scot Brantley	Linebacker	1st Team Sporting News; 1st Team Football News; 2nd Team Associated Press (AP) Honorable Mention Associated Press (AP)
	Scott Hutchinson	Guard	Honorable Mention Associated Press (AP)
1978	Cris Collinsworth	Wide Receiver	2nd Team Associated Press (AP)
	Scot Brantley	Linebacker	Honorable Mention Associated Press (AP)
1979	Cris Collinsworth	Wide Receiver	Honorable Mention Associated Press (AP)
	David Little	Linebacker	Honorable Mention Associated Press (AP)
1980	David Little	Linebacker	1st Team Associated Press (AP); 1st Team Football Writers Association of America (FWAA); 1st Team Football News
	Cris Collinsworth Chris Faulkner	Wide Receiver Tight End	1st Team Newspaper Enterprises Association (NEA); 2nd Team Associated Press (AP) Honorable Mention Associated Press (AP)
	David Galloway	Defensive Tackle	riologade weinton Associated Fress (AP) Honorable Mention Associated Fress (AP)
	Tim Golden	Defensive End	Honorable Mention Associated Press (AP)
	Tim Groves	Defensive Back	Honorable Mention Associated Press (AP)
1981	David Galloway	Defensive Tackle	3rd Team Associated Press (AP)
	Brian Clark	Place Kicker	Honorable Mention Associated Press (AP)
	Fernando Jackson	Linebacker	Honorable Mention Associated Press (AP)
	James Jones	Fullback	Honorable Mention Associated Press (AP)
	Tony Lilly	Defensive Back	Honorable Mention Associated Press (AP)
1002	Wilber Marshall	Linebacker	Honorable Mention Associated Press (AP)
1982	Wilber Marshall	Linebacker	1st Team Associated Press (AP); 1st Team Football Writers Association of America (FWAA); 3rd Team Football News
1002	James Jones	Fullback	3rd Team Football News; Honorable Mention Associated Press (AP); Honorable Mention United-Press International (UPI)
1983	Wilber Marshall	Linebacker	1st Team Associated Press (AP); 1st Team Walter Camp (Camp); 1st Team United Press-International (UPI);
	Tony Lilly	Defensive Back	1st Team American Football Coaches Association (Coaches); 1st Team Football News 2nd Team Football News: Honorable Mention Associated Press (AP)
	Phil Bromley	Center	2nd feath 7000bil (New Finding and Mention Associated Fiess (AT) Honorable Mention Associated Press (AP)
	Dwayne Dixon	Wide Receiver	Honorable Mention Associated Press (AP)
	Wayne Peace	Quarterback	Honorable Mention Associated Press (AP)
1984	Lomas Brown	Offensive Tackle Linebacker	1st Team Associated Press (AP); 1st Team American Football Coaches Association (Coaches); 1st Team Football Writers Association of America (FWAA); 1st Team Walter Camp; 1st Team Sporting News; 2nd Team United-Press International (UPI); 3rd Team Football News 1st Team Sporting News; 2nd Team Football News; 2nd Team United-Press International (UPI); 3rd Team Associated Press (AP)
	Alonzo Johnson Phil Bromley	Center	1st Team Sporting News; 2nd Team Pootball News; 2nd Team United-Press International (UP1); 3rd Team Associated Press (AP) 2nd Team Associated Press (AP); 2nd Team Football News
	Tim Newton	Defensive Guard	2nd Team Associated Press (AF); 2nd Team Pootball News 2nd Team Associated Press (AF)
	Neal Anderson	Running Back	Honorable Mention Associated Press (AP)
	Crawford Ker	Offensive Tackle	Honorable Mention Associated Press (AP)
	Jeff Zimmerman	Guard	Honorable Mention Associated Press (AP)
1985	Alonzo Johnson	Linebacker	1st Team Football News; 1st Team Scripps Howard; 1st Team College & Pro Weekly; 1st Team Sporting News;
	. ,		2nd Team United-Press International (UPI); 3rd Team Associated Press (AP)
	Jeff Zimmerman	Guard	1st Team Football News; 1st Team Walter Camp; 1st Team Sporting News; 2nd Team United-Press International (UPI);
	*		3rd Team Associated Press (AP)
	Neal Anderson	Running Back	Honorable Mention Associated Press (AP)
	Kerwin Bell	Quarterback	Honorable Mention Associated Press (AP)
	Jarvis Williams	Defensive Back	Honorable Mention Associated Press (AP)
	John L. Williams	Fullback	Honorable Mention Associated Press (AP)
	Keith Williams	Defensive Tackle	Honorable Mention Associated Press (AP)

YEAR 1986	NAME	POSITION	TEAM
	Jarvis Williams	Defensive Back	1st Team Football News; 2nd Team Sporting News; Honorable Mention Associated Press (AP)
	Jeff Zimmerman	Guard	1st Team Walter Camp; 2nd Team Football News; Honorable Mention Associated Press (AP)
	Ricky Nattiel	Wide Receiver	2nd Team Sporting News; Honorable Mention Associated Press (AP)
	Adrian White	Defensive Back	2nd Team United-Press International (UPI); Honorable Mention Associated Press (AP)
	Kerwin Bell	Quarterback	Honorable Mention Associated Press (AP)
	Clifford Charlton	Linebacker	Honorable Mention Associated Press (AP)
1007	Keith Williams	Defensive Tackle	Honorable Mention Associated Press (AP)
987	Louis Oliver	Defensive Back	1st Team Sporting News; 2nd Team United-Press International (UPI); 3rd Team Football News; 3rd Team Associated Press (AP)
	Clifford Charlton Jarvis Williams	Linebacker Defensive Back	1st Team Sporting News; Honorable Mention Associated Press (AP) 1st Team Walter Camp; 1st Team College & Pro Weekly; Honorable Mention Associated Press (AP)
	David Williams	Offensive Tackle	2nd Team Football News; Honorable Mention Associated Press (AP)
	Emmitt Smith	Running Back	Zita Tealii Potobani News, Holinalori Mentioni Associated Hess (AL) Honorable Mention Associated Press (AP)
	Rhondy Weston	Defensive Tackle	Honorable Mention Associated Press (AP)
988	Louis Oliver	Free Safety	1st Team Associated Press (AP); 1st Team American Football Coaches Association (Coaches); 1st Team Walter Camp; 1st Team College & Pro Weekly;
700	Louis Olivei	1 rec sarety	1st Team Scripps Howard; 2nd Team Sporting News; 2nd Team Football News
	Trace Armstrong	Defensive Tackle	1st Team Sporting News; 2nd Team Football News; Honorable Mention Associated Press (AP)
	Jeff Roth	Guard	2nd Team Sporting News
	David Williams	Offensive Tackle	2nd Team Football News; Honorable Mention Associated Press (AP); Honorable Mention Sporting News
	John David Francis	Place Kicker	Honorable Mention Associated Press (AP)
	Huey Richardson	Linebacker	Honorable Mention Sporting News
	Emmitt Smith	Running Back	Honorable Mention Associated Press (AP); Honorable Mention Sporting News
200	Rhondy Weston	Defensive Tackle	Honorable Mention Associated Press (AP); Honorable Mention Sporting News
989	Emmitt Smith	Running Back	1st Team Associated Press (AP); 1st Team United Press-International (UPI); 1st Team American Football Coaches Association (Coaches);
			1st Team Walter Camp; 1st Team Scripps Howard; 1st Team Football Writers Association of America (FWAA); 1st Team Football News;
	Richard Fain	Cornerback	1st Team Sporting News 2nd Team United Press-International (UPI); Honorable Mention Sporting News
	John Durden	Offensive Tackle	Zila reali officer resementation (01), Tonorane Mention Sporting News Honorable Mention Sporting News
	Godfrey Myles	Linebacker	Honorable Mention Sporting News
	Huey Richardson	Linebacker	Honorable Mention Sporting News; Honorable Mention United Press-International (UPI)
990	Huey Richardson	Linebacker	1st Team Associated Press (AP); 1st Team Football News; 2nd Team United-Press International (UPI); 2nd Team Sporting News
	Will White	Free Safety	1st Team Football Writers Association of America (FWAA); 2nd Team United-Press International (UPI); 2nd Team Sporting News;
		,	3rd Team Associated Press (AP)
	Kirk Kirkpatrick	Tight End	2nd Team Associated Press (AP); 2nd Team United-Press International (UPI); 2nd Team Sporting News; 2nd Team Football News
	Richard Fain	Cornerback	2nd Team United-Press Inernational (UPI)
	Shane Matthews	Quarterback	Honorable Mention United-Press International (UPI)
991	Brad Culpepper	Defensive Tackle	1st Team Associated Press (AP); 1st Team Football News; 1st Team American Football Coaches Association (Coaches); 1st Team Scripps Howard;
	G I Di		1st Team Sporting News
	Cal Dixon	Center	2nd Team Associated Press (AP); 2nd Team Football News; 2nd Team Sporting News
	Shane Matthews Shayne Edge	Quarterback Punter	2nd Team Football News; 3rd Team Associated Press (AP) 2nd Team Sporting News; Honorable Mention Football News
	Hesham Ismail	Guard	3rd Team Associated Press (AP); Honorable Mention Football News
	Arden Czyzewski	Place Kicker	Honorable Mention Football News
	Willie Jackson	Wide Receiver	Honorable Mention Football News
	Tony McCoy	Defensive Tackle	Honorable Mention Football News
	Tim Paulk	Linebacker	Honorable Mention Football News
	Errict Rhett	Running Back	Honorable Mention Football News
	Will White	Free Safety	Honorable Mention Football News
992	Shane Matthews	Quarterback	2nd Team United Press International (UPI); Honorable Mention Football News
	Shayne Edge	Punter	Honorable Mention Football News
	Harrison Houston	Wide Receiver	Honorable Mention Football News
	Willie Jackson	Wide Receiver	Honorable Mention Football News
	Carlton Miles Errict Rhett	Linebacker Running Back	Honorable Mention Football News; Honorable Mention United-Press International (UPI) Honorable Mention Football News
	Jim Watson	Guard	Honorable Mention Football News
	Will White	Free Safety	Honorable Mention Football News
002	Judd Davis	Place Kicker	1st Team United Press-International (UPI); 3rd Team Associated Press (AP); Honorable Mention Football News
993	Shayne Edge		
993	Shayne Edge	Punter	Honorable Mention Football News
993	William Gaines		Honorable Mention Football News  3rd Team Associated Press (AP); Honorable Mention United-Press International (UPI); Honorable Mention Football News
993	William Gaines Reggie Green	Punter Defensive Tackle Offensive Tackle	3rd Team Associated Press (AP); Honorable Mention United-Press International (UPI); Honorable Mention Football News Honorable Mention Football News; Honorable Mention United-Press International (UPI)
993	William Gaines Reggie Green Jack Jackson	Punter Defensive Tackle Offensive Tackle Wide Receiver	3rd Team Associated Press (AP); Honorable Mention United-Press International (UPI); Honorable Mention Football News Honorable Mention Football News; Honorable Mention United-Press International (UPI) Honorable Mention Football News
993	William Gaines Reggie Green Jack Jackson Willie Jackson	Punter Defensive Tackle Offensive Tackle Wide Receiver Wide Receiver	3rd Team Associated Press (AP); Honorable Mention United-Press International (UPI); Honorable Mention Football News Honorable Mention Football News; Honorable Mention United-Press International (UPI) Honorable Mention Football News Honorable Mention Football News
993	William Gaines Reggie Green Jack Jackson Willie Jackson Larry Kennedy	Punter Defensive Tackle Offensive Tackle Wide Receiver Wide Receiver Cornerback	3rd Team Associated Press (AP); Honorable Mention United-Press International (UPI); Honorable Mention Football News Honorable Mention Football News; Honorable Mention United-Press International (UPI) Honorable Mention Football News Honorable Mention Football News Honorable Mention Football News
993	William Gaines Reggie Green Jack Jackson Willie Jackson Larry Kennedy Jason Odom	Punter Defensive Tackle Offensive Tackle Wide Receiver Wide Receiver Cornerback Offensive Tackle	3rd Team Associated Press (AP); Honorable Mention United-Press International (UPI); Honorable Mention Football News Honorable Mention Football News; Honorable Mention United-Press International (UPI) Honorable Mention Football News
993	William Gaines Reggie Green Jack Jackson Willie Jackson Larry Kennedy Jason Odom Errict Rhett	Punter Defensive Tackle Offensive Tackle Wide Receiver Wide Receiver Cornerback Offensive Tackle Running Back	3rd Team Associated Press (AP); Honorable Mention United-Press International (UPI); Honorable Mention Football News Honorable Mention Football News; Honorable Mention United-Press International (UPI) Honorable Mention Football News Honorable Mention Football News Honorable Mention Football News Honorable Mention Football News Ist Team Football News; Honorable Mention Football News
993	William Gaines Reggie Green Jack Jackson Willie Jackson Larry Kennedy Jason Odom Errict Rhett Ed Robinson	Punter Defensive Tackle Offensive Tackle Wide Receiver Wide Receiver Cornerback Offensive Tackle Running Back Linebacker	3rd Team Associated Press (AP); Honorable Mention United-Press International (UPI); Honorable Mention Football News Honorable Mention Football News; Honorable Mention United-Press International (UPI) Honorable Mention Football News Honorable Mention Football News Honorable Mention Football News Honorable Mention Football News Ist Team Football News; Honorable Mention United-Press International (UPI) Honorable Mention Football News
993	William Gaines Reggie Green Jack Jackson Willie Jackson Larry Kennedy Jason Odom Errict Rhett Ed Robinson Jim Watson	Punter Defensive Tackle Offensive Tackle Wide Receiver Wide Receiver Cornerback Offensive Tackle Running Back Linebacker Guard	3rd Team Associated Press (AP); Honorable Mention United-Press International (UPI); Honorable Mention Football News Honorable Mention Football News; Honorable Mention United-Press International (UPI) Honorable Mention Football News Honorable Mention Football News Honorable Mention Football News Honorable Mention Football News 1st Team Football News; Honorable Mention United-Press International (UPI) Honorable Mention Football News Honorable Mention Football News
	William Gaines Reggie Green Jack Jackson Willie Jackson Larry Kennedy Jason Odom Erricr Rhett Ed Robinson Jim Watson Danny Wuerffel	Punter Defensive Tackle Offensive Tackle Wide Receiver Wide Receiver Cornerback Offensive Tackle Running Back Linebacker Guard Quarterback	3rd Team Associated Press (AP); Honorable Mention United-Press International (UPI); Honorable Mention Football News Honorable Mention Football News; Honorable Mention United-Press International (UPI) Honorable Mention Football News Honorable Mention Football News Honorable Mention Football News Honorable Mention Football News Ist Team Football News; Honorable Mention United-Press International (UPI) Honorable Mention Football News
	William Gaines Reggie Green Jack Jackson Willie Jackson Larry Kennedy Jason Odom Errict Rhett Ed Robinson Jim Watson	Punter Defensive Tackle Offensive Tackle Wide Receiver Wide Receiver Cornerback Offensive Tackle Running Back Linebacker Guard	3rd Team Associated Press (AP); Honorable Mention United-Press International (UPI); Honorable Mention Football News Honorable Mention Football News; Honorable Mention United-Press International (UPI) Honorable Mention Football News Ist Team Associated Press (AP); 1st Team American Football Coaches Association (Coaches); 1st Team College Sports; 1st Team Football News;
	William Gaines Reggie Green Jack Jackson Willie Jackson Larry Kennedy Jason Odom Erricr Rhett Ed Robinson Jim Watson Danny Wuerffel	Punter Defensive Tackle Offensive Tackle Wide Receiver Wide Receiver Cornerback Offensive Tackle Running Back Linebacker Guard Quarterback	3rd Team Associated Press (AP); Honorable Mention United-Press International (UPI); Honorable Mention Football News Honorable Mention Football News; Honorable Mention United-Press International (UPI) Honorable Mention Football News Honorable Mention Football News Honorable Mention Football News Honorable Mention Football News Ist Team Football News; Honorable Mention United-Press International (UPI) Honorable Mention Football News
	William Gaines Reggie Green Jack Jackson Willie Jackson Larry Kennedy Jason Odom Errict Rhett Ed Robinson Jim Watson Danny Wuerffel Jack Jackson	Punter Defensive Tackle Offensive Tackle Wide Receiver Wide Receiver Cornerback Offensive Tackle Running Back Linebacker Guard Quarterback Wide Receiver	3rd Team Associated Press (AP); Honorable Mention United-Press International (UPI); Honorable Mention Football News Honorable
	William Gaines Reggie Green Jack Jackson Willie Jackson Larry Kennedy Jason Odom Errict Rhett Ed Robinson Jim Watson Danny Wuerffel Jack Jackson Kevin Carter Jason Odom	Punter Defensive Tackle Offensive Tackle Wide Receiver Wide Receiver Cornerback Offensive Tackle Running Back Linebacker Guard Quarterback Wide Receiver Defensive End	3rd Team Associated Press (AP); Honorable Mention United-Press International (UPI); Honorable Mention Football News Ist Team Associated Press (AP); Ist Team American Football Coaches Association (Coaches); 1st Team College Sports; 1st Team Football News; 1st Team Football Writers Association of America (FWAA); 1st Team Scripps Howard; 1st Team Sporting News; 1st Team United Press-International (UPI) 1st Team College Sports; 1st Team Football News; 1st Team Sporting News; 1st Team United Press-International (UPI); 1st Team Walter Camp; 2nd Team Associated Press (AP); Honorable Mention United-Press International (UPI)
	William Gaines Reggie Green Jack Jackson Willie Jackson Larry Kennedy Jason Odom Errict Rhett Ed Robinson Jim Watson Danny Wuerffel Jack Jackson Kevin Carter Jason Odom Judd Davis	Punter Defensive Tackle Offensive Tackle Wide Receiver Wide Receiver Cornerback Offensive Tackle Running Back Linebacker Guard Quarterback Wide Receiver	3rd Team Associated Press (AP); Honorable Mention United-Press International (UPI); Honorable Mention Football News Ist Team Associated Press (AP); 1st Team American Football Coaches Association (Coaches); 1st Team College Sports; 1st Team Football News; 1st Team Sporting News; 1st Team Sporting News; 1st Team United Press-International (UPI) 1st Team College Sports; 1st Team Football News; 1st Team Sporting News; 1st Team United Press-International (UPI) 1st Team Football News; 3rd Team Associated Press (AP) 2nd Team Football News; 3rd Team Associated Press (AP); Honorable Mention United-Press International (UPI); Honorable Mention Football News
	William Gaines Reggie Green Jack Jackson Willie Jackson Larry Kennedy Jason Odom Erricr Rhett Ed Robinson Jim Watson Danny Wuerffel Jack Jackson Kevin Carter Jason Odom Judd Davis Shayne Edge	Punter Defensive Tackle Offensive Tackle Wide Receiver Wide Receiver Cornerback Offensive Tackle Running Back Linebacker Guard Quarterback Wide Receiver  Defensive End Offensive Tackle Place Kicker Punter	3rd Team Associated Press (AP); Honorable Mention United-Press International (UPI); Honorable Mention Football News Ist Team Football News; Honorable Mention United-Press International (UPI) Honorable Mention Football News Ist Team Associated Press (AP); 1st Team American Football Coaches Association (Coaches); 1st Team College Sports; 1st Team Football News; 1st Team Football News; 1st Team Sporting News; 1st Team United Press-International (UPI) 1st Team College Sports; 1st Team Football News; 1st Team Sporting News; 1st Team United Press-International (UPI) 1st Team Walter Camp; 2nd Team Associated Press (AP) 2nd Team Football News; 3rd Team Associated Press (AP); Honorable Mention United-Press International (UPI) Honorable Mention United-Press International (UPI)
993	William Gaines Reggie Green Jack Jackson Willie Jackson Larry Kennedy Jason Odom Errict Rhett Ed Robinson Jim Watson Danny Wuerffel Jack Jackson Kevin Carter  Jason Odom Judd Davis Shayne Edge Ellis Johnson	Punter Defensive Tackle Offensive Tackle Wide Receiver Wide Receiver Cornerback Offensive Tackle Running Back Linebacker Guard Quarterback Wide Receiver  Defensive End  Offensive Tackle Place Kicker Punter Defensive Tackle	3rd Team Associated Press (AP); Honorable Mention United-Press International (UPI); Honorable Mention Football News; Honorable Mention Football News Ist Team Associated Press (AP); Ist Team Association (Coaches); Ist Team College Sports; Ist Team Football News; Ist Team Football Writers Association of America (FWAA); Ist Team Scripps Howard; Ist Team Sporting News; Ist Team United Press-International (UPI) Ist Team College Sports; Ist Team Football News; Ist Team Sporting News; Ist Team United Press-International (UPI) Ist Team Walter Camp; 2nd Team Associated Press (AP) 2nd Team Football News; 3rd Team Associated Press (AP); Honorable Mention United-Press International (UPI) Honorable Mention United-Press International (UPI); Honorable Mention Football News Honorable Mention United-Press International (UPI); Honorable Mention United-Press International (UPI)
994	William Gaines Reggie Green Jack Jackson Willie Jackson Larry Kennedy Jason Odom Erricr Rhett Ed Robinson Jim Watson Danny Wuerffel Jack Jackson Kevin Carter Jason Odom Judd Davis Shayne Edge	Punter Defensive Tackle Offensive Tackle Wide Receiver Wide Receiver Cornerback Offensive Tackle Running Back Linebacker Guard Quarterback Wide Receiver  Defensive End Offensive Tackle Place Kicker Punter	3rd Team Associated Press (AP); Honorable Mention United-Press International (UPI); Honorable Mention Football News Ist Team Associated Press (AP); Ist Team American Football Coaches Association (Coaches); Ist Team College Sports; Ist Team Football News; Ist Team Sporting News; Ist Team United Press-International (UPI) Ist Team College Sports; Ist Team Football News; Ist Team Sporting News; Ist Team United Press-International (UPI) Ist Team Walter Camp; 2nd Team Associated Press (AP); Honorable Mention United-Press International (UPI) Honorable Mention United-Press International (UPI); Honorable Mention Football News Honorable Mention United-Press International (UPI); Honorable Mention Football News  Ist Team Associated Press (AP); Ist Team American Football News  Ist Team Associated Press (AP); Ist Team American Football News
994	William Gaines Reggie Green Jack Jackson Willie Jackson Larry Kennedy Jason Odom Errict Rhett Ed Robinson Jim Watson Danny Wuerffel Jack Jackson Kevin Carter  Jason Odom Judd Davis Shayne Edge Ellis Johnson	Punter Defensive Tackle Offensive Tackle Wide Receiver Wide Receiver Cornerback Offensive Tackle Running Back Linebacker Guard Quarterback Wide Receiver  Defensive End  Offensive Tackle Place Kicker Punter Defensive Tackle	3rd Team Associated Press (AP); Honorable Mention United-Press International (UPI); Honorable Mention Football News Ist Team Football News; Honorable Mention United-Press International (UPI) Honorable Mention Football News Ist Team Associated Press (AP); 1st Team American Football Coaches Association (Coaches); 1st Team College Sports; 1st Team Football News; 1st Team Sporting News; 1st Team Sporting News; 1st Team United Press-International (UPI) Ist Team College Sports; 1st Team Football News; 1st Team Sporting News; 1st Team United Press-International (UPI) Ist Team Walter Camp; 2nd Team Associated Press (AP) 2nd Team Football News; 3rd Team Associated Press (AP); Honorable Mention United-Press International (UPI); Honorable Mention United-Press International (UPI); Honorable Mention United-Press International (UPI); Honorable Mention Football News  Ist Team Associated Press (AP); 1st Team American Football Coaches Association (Coaches); 1st Team Football News; 1st Team Fo
994	William Gaines Reggie Green Jack Jackson Willie Jackson Larry Kennedy Jason Odom Erricr Rhett Ed Robinson Jim Watson Danny Wuerffel Jack Jackson Kevin Carter Jason Odom Judd Davis Shayne Edge Ellis Johnson Jason Odom	Punter Defensive Tackle Offensive Tackle Wide Receiver Wide Receiver Cornerback Offensive Tackle Running Back Linebacker Guard Quarterback Wide Receiver  Defensive End Offensive Tackle Place Kicker Punter Defensive Tackle Offensive Tackle	3rd Team Associated Press (AP); Honorable Mention United-Press International (UPI); Honorable Mention Football News Ist Team Associated Press (AP); 1st Team American Football Coaches Association (Coaches); 1st Team College Sports; 1st Team Football News; 1st Team United Press-International (UPI) 1st Team Walter Camp; 2nd Team Associated Press (AP) 2nd Team Football News; 3rd Team Associated Press (AP); Honorable Mention United-Press International (UPI) Honorable Mention United-Press International (UPI); Honorable Mention Football News Ist Team Associated Press (AP); 1st Team American Football Coaches Association (Coaches); 1st Team Football News;
994	William Gaines Reggie Green Jack Jackson Willie Jackson Larry Kennedy Jason Odom Errict Rhett Ed Robinson Jim Watson Danny Wuerffel Jack Jackson Kevin Carter  Jason Odom Judd Davis Shayne Edge Ellis Johnson Jason Odom	Punter Defensive Tackle Offensive Tackle Wide Receiver Wide Receiver Cornerback Offensive Tackle Running Back Linebacker Guard Quarterback Wide Receiver Defensive End Offensive Tackle Place Kicker Punter Defensive Tackle Offensive Tackle Offensive Tackle	3rd Team Associated Press (AP); Honorable Mention United-Press International (UPI); Honorable Mention Football News; Honorable Mention Football News Ist Team Associated Press (AP); 1st Team Association (Coaches Association (Coaches); 1st Team College Sports; 1st Team Football News; 1st Team Sporting News; 1st Team Sporting News; 1st Team United Press-International (UPI) 1st Team College Sports; 1st Team Football News; 1st Team Sporting News; 1st Team United Press-International (UPI); 1st Team Walter Camp; 2nd Team Associated Press (AP) 2nd Team Football News; 3rd Team Associated Press (AP); Honorable Mention United-Press International (UPI); Honorable Mention United-Press I
994	William Gaines Reggie Green Jack Jackson Willie Jackson Larry Kennedy Jason Odom Errict Rhett Ed Robinson Jim Watson Danny Wuerffel Jack Jackson Kevin Carter Jason Odom Judd Davis Shayne Edge Ellis Johnson Jason Odom  Danny Wuerffel Chris Doering	Punter Defensive Tackle Offensive Tackle Wide Receiver Wide Receiver Cornerback Offensive Tackle Running Back Linebacker Guard Quarterback Wide Receiver  Defensive End Offensive Tackle Place Kicker Punter Defensive Tackle Offensive Tackle Offensive Tackle Offensive Tackle Offensive Tackle	3rd Team Associated Press (AP); Honorable Mention United-Press International (UPI); Honorable Mention Football News Ist Team Associated Press (AP); 1st Team American Football Coaches Association (Coaches); 1st Team Sporting News; 1st Team Football News; 1st Team Football Writers Association of America (FWAA); 1st Team Scripps Howard; 1st Team Sporting News; 1st Team United Press-International (UPI) 1st Team College Sports; 1st Team Football News; 1st Team Sporting News; 1st Team United Press-International (UPI) 1st Team College Sports; 1st Team Football News Honorable Mention United-Press International (UPI); Honorable Mention Football News Honorable Mention United-Press International (UPI); Honorable Mention Football News  1st Team Football Writers Association of America (FWAA); 1st Team Sporting News; 1st Team United Press-International (UPI); 1st Team Football News; 1st Team Football News; 1st Team Football News; 2nd Team Associated Press (AP); 3rd Team Football News
994	William Gaines Reggie Green Jack Jackson Willie Jackson Larry Kennedy Jason Odom Erricr Rhett Ed Robinson Jim Watson Danny Wuerffel Jack Jackson Kevin Carter Jason Odom Judd Davis Shayne Edge Ellis Johnson Jason Odom  Danny Wuerffel Chris Doering Lawrence Wright	Punter Defensive Tackle Offensive Tackle Wide Receiver Wide Receiver Cornerback Offensive Tackle Running Back Linebacker Guard Quarterback Wide Receiver  Defensive End Offensive Tackle Place Kicker Punter Defensive Tackle Offensive Tackle Offensive Tackle Offensive Tackle	3rd Team Associated Press (AP); Honorable Mention United-Press International (UPI); Honorable Mention Football News Ist Team Associated Press (AP); 1st Team American Football Coaches Association (Coaches); 1st Team College Sports; 1st Team Football News; 1st Team Football News; 1st Team Football News; 1st Team Sporting News; 1st Team United Press-International (UPI) 1st Team College Sports; 1st Team Associated Press (AP); Honorable Mention United Press-International (UPI); 1st Team Walter Camp; 2nd Team Associated Press (AP); Honorable Mention United-Press International (UPI); Honorable Mention Football News  1st Team Associated Press (AP); 1st Team American Football Mention Football News  1st Team Football Writers Association of America (FWAA); 1st Team Sporting News; 1st Team United Press-International (UPI); 1st Team Football News; 2nd Team Associated Press (AP); 3rd Team Football News  3rd Team Football News; 2nd Team Associated Press (AP) 2nd Team Football News
994	William Gaines Reggie Green Jack Jackson Willie Jackson Larry Kennedy Jason Odom Errict Rhett Ed Robinson Jim Watson Danny Wuerffel Jack Jackson Kevin Carter Jason Odom Judd Davis Shayne Edge Ellis Johnson Jason Odom  Danny Wuerffel Chris Doering	Punter Defensive Tackle Offensive Tackle Wide Receiver Wide Receiver Cornerback Offensive Tackle Running Back Linebacker Guard Quarterback Wide Receiver  Defensive End Offensive Tackle Place Kicker Punter Defensive Tackle Offensive Tackle Offensive Tackle Offensive Tackle Offensive Tackle	3rd Team Associated Press (AP); Honorable Mention United-Press International (UPI); Honorable Mention Football News Ist Team Associated Press (AP); 1st Team American Football Coaches Association (Coaches); 1st Team Sporting News; 1st Team Football News; 1st Team Football Writers Association of America (FWAA); 1st Team Scripps Howard; 1st Team Sporting News; 1st Team United Press-International (UPI) 1st Team College Sports; 1st Team Football News; 1st Team Sporting News; 1st Team United Press-International (UPI) 1st Team College Sports; 1st Team Football News Honorable Mention United-Press International (UPI); Honorable Mention Football News Honorable Mention United-Press International (UPI); Honorable Mention Football News  1st Team Football Writers Association of America (FWAA); 1st Team Sporting News; 1st Team United Press-International (UPI); 1st Team Football News; 1st Team Football News; 1st Team Football News; 2nd Team Associated Press (AP); 3rd Team Football News
9994	William Gaines Reggie Green Jack Jackson Willie Jackson Larry Kennedy Jason Odom Erricr Rhett Ed Robinson Jim Watson Danny Wuerffel Jack Jackson Kevin Carter  Jason Odom Judd Davis Shayne Edge Ellis Johnson Jason Odom  Danny Wuerffel Chris Doering Lawrence Wright Mark Campbell	Punter Defensive Tackle Offensive Tackle Wide Receiver Wide Receiver Cornerback Offensive Tackle Running Back Linebacker Guard Quarterback Wide Receiver Defensive Tackle Place Kicker Punter Defensive Tackle Offensive Tackle Offensive Tackle Offensive Tackle Offensive Tackle Offensive Tackle Offensive Tackle	3rd Team Associated Press (AP); Honorable Mention United-Press International (UPI); Honorable Mention Football News; Honorable Mention Football News Ist Team Associated Press (AP); Ist Team American Football Coaches Association (Coaches); Ist Team College Sports; Ist Team Football News; Ist Team Sporting News; Ist Team Sporting News; Ist Team United Press-International (UPI) Ist Team College Sports; Ist Team Football News; Ist Team Sporting News; Ist Team United Press-International (UPI); Ist Team Football News; 3rd Team Associated Press (AP); Honorable Mention United-Press International (UPI) Honorable Mention United-Press International (UPI); Honorable Mention United-Press (API); 3rd Team Fo
9994	William Gaines Reggie Green Jack Jackson Willie Jackson Larry Kennedy Jason Odom Errict Rhett Ed Robinson Jim Watson Danny Wuerffel Jack Jackson Kevin Carter  Jason Odom Judd Davis Shayne Edge Ellis Johnson Jason Odom  Danny Wuerffel Chris Doering Lawrence Wright Mark Campbell Ben Hanks	Punter Defensive Tackle Offensive Tackle Wide Receiver Wide Receiver Cornerback Offensive Tackle Running Back Linebacker Guard Quarterback Wide Receiver  Defensive End Offensive Tackle Place Kicker Punter Defensive Tackle Offensive Tackle Offensive Tackle Offensive Tackle Offensive Tackle Offensive Tackle	3rd Team Associated Press (AP); Honorable Mention United-Press International (UPI); Honorable Mention Football News; Honorable Mention Football News Ist Team Associated Press (AP); 1st Team American Football Coaches Association (Coaches); 1st Team College Sports; 1st Team Football News; 1st Team Football Writers Association of America (FWAA); 1st Team Sporting News; 1st Team United Press-International (UPI) 1st Team Walter Camp; 2nd Team Associated Press (AP) 2nd Team Football News; 3rd Team Associated Press (AP); Honorable Mention United-Press International (UPI) Honorable Mention United-Press International (UPI); Honorable Mention Pootball News;  1st Team Associated Press (AP); 1st Team American Football Coaches Association (Coaches); 1st Team Football News;  1st Team Football Writers Associated Press (AP) 2nd Team Football Writers Associated Press (AP); 3rd Team Football News Honorable Mention Football News Honorable Mention Football News Honorable Mention Football News Honorable Mention Football News
9994	William Gaines Reggie Green Jack Jackson Willie Jackson Larry Kennedy Jason Odom Erricr Rhett Ed Robinson Jim Watson Danny Wuerffel Jack Jackson Kevin Carter Jason Odom Judd Davis Shayne Edge Ellis Johnson Jason Odom  Danny Wuerffel Chris Doering Lawrence Wright Mark Campbell Ben Hanks Reidel Anthony	Punter Defensive Tackle Offensive Tackle Wide Receiver Wide Receiver Cornerback Offensive Tackle Running Back Linebacker Guard Quarterback Wide Receiver  Defensive Tackle Place Kicker Punter Defensive Tackle Offensive Tackle Offensive Tackle Offensive Tackle Offensive Tackle Unter Defensive Tackle Offensive Tackle Offensive Tackle Offensive Tackle	3rd Team Associated Press (AP); Honorable Mention United-Press International (UPI); Honorable Mention Football News Ist Team Football News; Honorable Mention United-Press International (UPI) Honorable Mention Football News Ist Team Associated Press (AP); 1st Team American Football Coaches Association (Coaches); 1st Team College Sports; 1st Team Football News; 1st Team Sporting News; 1st Team Sporting News; 1st Team United Press-International (UPI) Ist Team College Sports; 1st Team Football News; 1st Team Sporting News; 1st Team United Press-International (UPI) Ist Team Walter Camp; 2nd Team Associated Press (AP); Honorable Mention United-Press International (UPI) Honorable Mention United-Press International (UPI); Honorable Mention Football News Honorable Mention United-Press International (UPI) Honorable Mention Football News; 2nd Team Associated Press (AP); 3rd Team Football News Ist Team Football Writers Association of America (FWAA); 1st Team Sporting News; 1st Team United Press-International (UPI); Ist Team Football News; 2nd Team Associated Press (AP) 2nd Team Football News Honorable Mention Football News
9994	William Gaines Reggie Green Jack Jackson Willie Jackson Larry Kennedy Jason Odom Erricr Rhett Ed Robinson Jim Watson Danny Wuerffel Jack Jackson Kevin Carter Jason Odom Judd Davis Shayne Edge Ellis Johnson Jason Odom  Danny Wuerffel Chris Doering Lawrence Wright Mark Campbell Ben Hanks Reidel Anthony Danny Wuerffel	Punter Defensive Tackle Offensive Tackle Wide Receiver Wide Receiver Cornerback Offensive Tackle Running Back Linebacker Guard Quarterback Wide Receiver  Defensive End Offensive Tackle Place Kicker Punter Defensive Tackle Offensive Tackle Offensive Tackle Offensive Tackle Offensive Tackle Offensive Tackle Offensive Tackle Uide Receiver Strong Safety Defensive End Linebacker Wide Receiver Quarterback	3rd Team Associated Press (AP); Honorable Mention United-Press International (UPI); Honorable Mention Football News Ist Team Associated Press (AP); 1st Team American Football Coaches Association (Coaches); 1st Team College Sports; 1st Team Football News; 1st Team Football News; 1st Team Sporting News; 1st Team United Press-International (UPI) 1st Team College Sports; 1st Team Football News; 1st Team Sporting News; 1st Team United Press-International (UPI) 1st Team Walter Camp; 2nd Team Associated Press (AP) 2nd Team Football News; 3rd Team Associated Press (AP); Honorable Mention United-Press International (UPI) Honorable Mention United-Press International (UPI); Honorable Mention Football News Honorable Mention United-Press International (UPI); Honorable Mention Football News 1st Team Associated Press (AP); 1st Team American Football Coaches Association (Coaches); 1st Team Football News 1st Team Football News; 2nd Team Associated Press (AP) 2nd Team Football News Honorable Mention Football News Honorable M
994	William Gaines Reggie Green Jack Jackson Willie Jackson Larry Kennedy Jason Odom Erricr Rhett Ed Robinson Jim Watson Danny Wuerffel Jack Jackson Kevin Carter Jason Odom Judd Davis Shayne Edge Ellis Johnson Jason Odom  Danny Wuerffel Chris Doering Lawrence Wright Mark Campbell Ben Hanks Reidel Anthony Danny Wuerffel Ike Hilliard Donnie Young Jeff Mitchell	Punter Defensive Tackle Offensive Tackle Wide Receiver Wide Receiver Cornerback Offensive Tackle Running Back Linebacker Guard Quarterback Wide Receiver  Defensive End Offensive Tackle Place Kicker Punter Defensive Tackle Offensive Tackle Offensive Tackle Offensive Tackle Uniter Defensive Tackle Offensive Tackle	3rd Team Associated Press (AP); Honorable Mention United-Press International (UPI); Honorable Mention Football News; Honorable Mention Football News; Honorable Mention Football News Ist Team Football News; Honorable Mention United-Press International (UPI) Honorable Mention Football News Ist Team Associated Press (AP); Ist Team American Football Coaches Association (Coaches); 1st Team College Sports; 1st Team Football News; 1st Team Sporting News; 1st Team United Press-International (UPI) 1st Team College Sports; 1st Team Football News; 1st Team Sporting News; 1st Team United Press-International (UPI) 1st Team Gootball News; 3rd Team Associated Press (AP); 1st Team Football News; 3rd Team Associated Press (AP); 1st Team Football News; 3rd Team Associated Press (AP); Honorable Mention United-Press International (UPI); Honorable Mention United-Press International (UPI); Honorable Mention United-Press International (UPI); Honorable Mention Football News Honorable Mention United-Press International (UPI); Honorable Mention United-Press International (UPI); 1st Team Associated Press (AP); 1st Team American Football Coaches Association (Coaches); 1st Team Football News; 1st Team Football News; 2nd Team Associated Press (AP) 2nd Team Football News; 2nd Team Associated Press (AP) 3rd Team Football News; 1st Team Football News Honorable Mention Football News Honorable Mention Football News Honorable Mention Football News 1st Team Football News; 1st Team Football News; 1st Team Football News Honorable Mention Football News 1st Team Football News 1st Team Football News; 1st Team Football News 1st Team
994	William Gaines Reggie Green Jack Jackson Willie Jackson Larry Kennedy Jason Odom Erricr Rhett Ed Robinson Jim Watson Danny Wuerffel Jack Jackson Kevin Carter  Jason Odom Judd Davis Shayne Edge Ellis Johnson Jason Odom  Danny Wuerffel Chris Doering Lawrence Wright Mark Campbell Ben Hanks Reidel Anthony Danny Wuerffel Ike Hilliard Donnie Young Jeff Mitchell Anthone Lott	Punter Defensive Tackle Offensive Tackle Offensive Tackle Wide Receiver Wide Receiver Cornerback Offensive Tackle Running Back Linebacker Guard Quarterback Wide Receiver  Defensive Tackle Place Kicker Punter Defensive Tackle Place Kicker Punter Offensive Tackle Offensive Tackle Coffensive Tackle Quarterback Wide Receiver Strong Safety Defensive End Linebacker Wide Receiver Guard Center Cuarterback Wide Receiver Guard Center Cornerback	3rd Team Associated Press (AP); Honorable Mention United-Press International (UPI); Honorable Mention Football News Ist Team Football News; Honorable Mention United-Press International (UPI) Honorable Mention Football News Ist Team Football News Honorable Mention Football News Honorable Mention Football News Honorable Mention Football News Honorable Mention Football News Ist Team Associated Press (AP); Ist Team American Football Coaches Association (Coaches); 1st Team College Sports; 1st Team Football News; 1st Team Football Writers Association of America (FWAA); 1st Team Scripps Howard; 1st Team Sporting News; 1st Team United Press-International (UPI) 1st Team Walter Camp; 2nd Team Associated Press (AP) 2nd Team Football News; 3rd Team Associated Press (AP) 2nd Team Football News; 3rd Team Associated Press (AP) 2nd Team Football News; 3rd Team Associated Press (AP) Honorable Mention United-Press International (UPI) Honorable Mention Football News Honorable Mention
9994	William Gaines Reggie Green Jack Jackson Willie Jackson Larry Kennedy Jason Odom Erricr Rhett Ed Robinson Jim Watson Danny Wuerffel Jack Jackson Kevin Carter  Jason Odom Judd Davis Shayne Edge Ellis Johnson Jason Odom  Danny Wuerffel Chris Doering Lawrence Wright Mark Campbell Ben Hanks Reidel Anthony Danny Wuerffel Ike Hilliard Donnie Young Jeff Mitchell Anthone Lott Fred Weary	Punter Defensive Tackle Offensive Tackle Wide Receiver Wide Receiver Cornerback Offensive Tackle Running Back Linebacker Guard Quarterback Wide Receiver  Defensive End Offensive Tackle Place Kicker Punter Defensive Tackle Offensive Tackle Offensive Tackle Offensive Tackle Uniter Defensive Tackle Offensive Tackle	3rd Team Associated Press (AP); Honorable Mention United-Press International (UPI); Honorable Mention Football News; Honorable Mention Football News; Honorable Mention Football News Ist Team Football News; Honorable Mention United-Press International (UPI) Honorable Mention Football News Ist Team Associated Press (AP); Ist Team American Football Coaches Association (Coaches); 1st Team College Sports; 1st Team Football News; 1st Team Sporting News; 1st Team United Press-International (UPI) 1st Team College Sports; 1st Team Football News; 1st Team Sporting News; 1st Team United Press-International (UPI) 1st Team Gootball News; 3rd Team Associated Press (AP); 1st Team Football News; 3rd Team Associated Press (AP); 1st Team Football News; 3rd Team Associated Press (AP); Honorable Mention United-Press International (UPI); Honorable Mention United-Press International (UPI); Honorable Mention United-Press International (UPI); Honorable Mention Football News Honorable Mention United-Press International (UPI); Honorable Mention United-Press International (UPI); 1st Team Associated Press (AP); 1st Team American Football Coaches Association (Coaches); 1st Team Football News; 1st Team Football News; 2nd Team Associated Press (AP) 2nd Team Football News; 2nd Team Associated Press (AP) 3rd Team Football News; 1st Team Football News Honorable Mention Football News Honorable Mention Football News Honorable Mention Football News 1st Team Football News; 1st Team Football News; 1st Team Football News Honorable Mention Football News 1st Team Football News 1st Team Football News; 1st Team Football News 1st Team
9994	William Gaines Reggie Green Jack Jackson Willie Jackson Larry Kennedy Jason Odom Erricr Rhett Ed Robinson Jim Watson Danny Wuerffel Jack Jackson Kevin Carter  Jason Odom Judd Davis Shayne Edge Ellis Johnson Jason Odom  Danny Wuerffel Chris Doering Lawrence Wright Mark Campbell Ben Hanks Reidel Anthony Danny Wuerffel Ike Hilliard Donnie Young Jeff Mitchell Anthone Lott	Punter Defensive Tackle Offensive Tackle Offensive Tackle Wide Receiver Wide Receiver Cornerback Offensive Tackle Running Back Linebacker Guard Quarterback Wide Receiver  Defensive Tackle Place Kicker Punter Defensive Tackle Place Kicker Punter Offensive Tackle Offensive Tackle Coffensive Tackle Quarterback Wide Receiver Strong Safety Defensive End Linebacker Wide Receiver Guard Center Cuarterback Wide Receiver Guard Center Cornerback	3rd Team Associated Press (AP); Honorable Mention United-Press International (UPI) Honorable Mention Football News Is Team Football News; Honorable Mention United-Press International (UPI) Honorable Mention Football News Is Team Football News, Honorable Mention United-Press International (UPI) Honorable Mention Football News Is Team Associated Press (AP); Is Team American Football Coaches Association (Coaches); Ist Team College Sports; Ist Team Football News Ist Team Football Writers Association of America (FWAA); Ist Team Scripps Howard; Ist Team Sporting News; Ist Team United Press-International (UPI) Ist Team Walter Camp; Ind Team Associated Press (AP) 2nd Team Football News; 3rd Team Associated Press (AP) 2nd Team Football News; 3rd Team Associated Press (AP) Honorable Mention United-Press International (UPI); Honorable Mention United-Press International (UPI) Honorable Mention United-Press International (UPI); Honorable Mention Football News Honorable Mention United-Press International (UPI); Honorable Mention (Coaches); Ist Team Football News; Ist Team Associated Press (AP); Ist Team Associated Press (AP) 2nd Team Football News; 2nd Team Associated Press (AP) 2nd Team Football News; 2nd Team Associated Press (AP) 2nd Team Football News Honorable Mention Football News Honorable Mention Football News Honorable Mention Football News Honorable Mention Football News Ist Team Associated Press (AP); Ist Team Football News Ist Team Associated Press (AP); Ist Team Football News Honorable Mention Football News Ist Team Football News; Ist Team Associated Press (AP); Ist Team Football News Ist Team Associated Press (AP); Ist Team Football News Ist Team Associated Press (AP); Ist Team Football News Ist Team Associated Press (AP); Ist T
9994	William Gaines Reggie Green Jack Jackson Willie Jackson Larry Kennedy Jason Odom Erricr Rhett Ed Robinson Jim Watson Danny Wuerffel Jack Jackson Kevin Carter Jason Odom Judd Davis Shayne Edge Ellis Johnson Jason Odom  Danny Wuerffel Chris Doering Lawrence Wright Mark Campbell Ben Hanks Reidel Anthony Danny Wuerffel Ike Hilliard Donnie Young Jeff Mitchell Anthone Lott Fred Weary Jacquez Green	Punter Defensive Tackle Offensive Tackle Wide Receiver Wide Receiver Cornerback Offensive Tackle Running Back Linebacker Guard Quarterback Wide Receiver  Defensive End Offensive Tackle Place Kicker Punter Defensive Tackle Offensive Tackle Offensive Tackle Offensive Tackle Uniter Defensive Tackle Offensive Tackle Offensive Tackle Offensive Tackle Coffensive Tackle  Quarterback Wide Receiver Strong Safety Defensive End Linebacker Wide Receiver Guard Center Cornerback Cornerback Wide Receiver	3rd Team Associated Press (AP): Honorable Mention United-Press International (UPI) Honorable Mention Football News; Honorable Mention United-Press International (UPI) Honorable Mention Football News Honorable Mention Football News Honorable Mention Football News Honorable Mention Football News Ist Team Football News, Honorable Mention United-Press International (UPI) Honorable Mention Football News Ist Team Associated Press (AP); 1st Team American Football Coaches Association (Coaches); 1st Team College Sports; 1st Team Football News; 1st Team Football Writers Association of America (FWAA); 1st Team Serips Howard; 1st Team Sporting News; 1st Team United Press-International (UPI) Ist Team College Sports; 1st Team Football News; 1st Team Sporting News; 1st Team United Press-International (UPI); 1st Team Walter Camp; 2nd Team Associated Press (AP) 2nd Team Football News; 3rd Team Associated Press (AP) 2nd Team Football News; 3rd Team Associated Press (AP); Honorable Mention United-Press International (UPI) Honorable Mention United-Press International (UPI); Honorable Mention United-Press International (UPI) Honorable Mention United-Press International (UPI); Honorable Mention United-Press (AP); 1st Team Associated Press (AP); 1st Team Associated Press (AP); 1st Team Associated Press (AP); 1st Team Football News Ist Team Football Writers Association of America (FWAA); 1st Team Sporting News; 1st Team United Press-International (UPI); 1st Team Football News Honorable Mention Footbal
9994	William Gaines Reggie Green Jack Jackson Willie Jackson Larry Kennedy Jason Odom Erricr Rhett Ed Robinson Jim Watson Danny Wuerffel Jack Jackson Kevin Carter  Jason Odom Judd Davis Shayne Edge Ellis Johnson Jason Odom  Danny Wuerffel Chris Doering Lawrence Wright Mark Campbell Ben Hanks Reidel Anthony Danny Wuerffel Ike Hilliard Donnie Young Jeff Mitchell Anthone Lott Fred Weary	Punter Defensive Tackle Offensive Tackle Wide Receiver Wide Receiver Cornerback Offensive Tackle Running Back Linebacker Guard Quarterback Wide Receiver Defensive Tackle Place Kicker Punter Defensive Tackle Place Kicker Punter Defensive Tackle Offensive Tackle Vide Receiver Strong Safety Defensive End Linebacker Wide Receiver Strong Safety Defensive End Linebacker Wide Receiver Guarterback Wide Receiver Guarterback Wide Receiver Cornerback Cornerback	3rd Team Associated Press (AP); Honorable Mention United-Press International (UPI) Honorable Mention Football News Ist Team Associated Press (AP); 1st Team American Football Coaches Association (Coaches); 1st Team College Sports; 1st Team Football News; 1st Team Football Writers Association of America (FWAA); 1st Team Scripps Howard; 1st Team Sporting News; 1st Team United Press-International (UPI) 1st Team College Sports; 1st Team Football News; 3rd Team Associated Press (AP); Honorable Mention United-Press International (UPI); Honorable Mention United-Press International (UPI); Honorable Mention Football News Honorable Mention United-Press International (UPI); Honorable Mention Football News 1st Team Associated Press (AP); 1st Team American Football Coaches Association (Coaches); 1st Team Football News; 1st T
	William Gaines Reggie Green Jack Jackson Willie Jackson Larry Kennedy Jason Odom Erricr Rhett Ed Robinson Jim Watson Danny Wuerffel Jack Jackson Kevin Carter Jason Odom Judd Davis Shayne Edge Ellis Johnson Jason Odom  Danny Wuerffel Chris Doering Lawrence Wright Mark Campbell Ben Hanks Reidel Anthony Danny Wuerffel Ike Hilliard Donnie Young Jeff Mitchell Anthone Lott Fred Weary Jacquez Green	Punter Defensive Tackle Offensive Tackle Wide Receiver Wide Receiver Cornerback Offensive Tackle Running Back Linebacker Guard Quarterback Wide Receiver  Defensive End Offensive Tackle Place Kicker Punter Defensive Tackle Offensive Tackle Offensive Tackle Offensive Tackle Uniter Defensive Tackle Offensive Tackle Offensive Tackle Offensive Tackle Coffensive Tackle  Quarterback Wide Receiver Strong Safety Defensive End Linebacker Wide Receiver Guard Center Cornerback Cornerback Wide Receiver	3rd Team Associated Press (AP): Honorable Mention United-Press International (UPI) Honorable Mention Football News; Honorable Mention United-Press International (UPI) Honorable Mention Football News Honorable Mention Football News Honorable Mention Football News Honorable Mention Football News Ist Team Football News, Honorable Mention United-Press International (UPI) Honorable Mention Football News Ist Team Associated Press (AP); 1st Team American Football Coaches Association (Coaches); 1st Team College Sports; 1st Team Football News; 1st Team Football Writers Association of America (FWAA); 1st Team Serips Howard; 1st Team Sporting News; 1st Team United Press-International (UPI) Ist Team College Sports; 1st Team Football News; 1st Team Sporting News; 1st Team United Press-International (UPI); 1st Team Walter Camp; 2nd Team Associated Press (AP) 2nd Team Football News; 3rd Team Associated Press (AP) 2nd Team Football News; 3rd Team Associated Press (AP); Honorable Mention United-Press International (UPI) Honorable Mention United-Press International (UPI); Honorable Mention United-Press International (UPI) Honorable Mention United-Press International (UPI); Honorable Mention United-Press (AP); 1st Team Associated Press (AP); 1st Team Associated Press (AP); 1st Team Associated Press (AP); 1st Team Football News Ist Team Football Writers Association of America (FWAA); 1st Team Sporting News; 1st Team United Press-International (UPI); 1st Team Football News Honorable Mention Footbal

YEAR	NAME	POSITION	TEAM
1998	Jevon Kearse	Linebacker	1st Team Walter Camp; 1st Team Football News; 2nd Team Associated Press (AP); 2nd Team Sporting News
	Mike Peterson	Linebacker	1st Team Sporting News; 2nd Team Associated Press (AP); Honorable Mention Football News
	Ed Chester	Defensive Tackle	2nd Team Associated Press (AP)
	Travis McGriff	Wide Receiver	3rd Team Associated Press (AP); 3rd Team Football News; 3rd Team Sporting News
1000	Tony George	Strong Safety	Honorable Mention Football News
1999	Alex Brown	Defensive End	1st Team Walter Camp; 1st Team Football News; 2nd Team Associated Press (AP); 3rd Team Sporting News
	Jeff Chandler	Place Kicker Wide Receiver	2nd Team Associated Press (AP); 2nd Team Sporting News; Honorable Mention Football News 3rd Team Football News
2000	Darrell Jackson		
2000	Lito Sheppard	Defensive Back	1st Team Associated Press (AP); 1st Team American Foorball Coaches Association (Coaches); 1st Team CNN/Sports Illustrated (CNN/SI);
			1st Team Football Writers Associaion (FWAA); 1st Team Sporting News; 2nd Team ABC Sports BCS Football.com; 2nd Team College Football News; 2nd Team Sporting News
	Jabar Gaffney	Wide Receiver	2nd ream Conlege rootsal news, 2nd Team ABC Sports BCS Football.com; 3rd Team Associated Press (AP); Honorable Mention Football News 1st Team College Football News; 2nd Team ABC Sports BCS Football.com; 3rd Team Associated Press (AP); Honorable Mention Football News
	Kenyatta Walker	Offensive Tackle	2nd Team Associated Press (AP); 2nd Team Walter Camp; 3rd Team Football News
	Alex Brown	Defensive End	2nd Team ABC Sports BCS Football.com; 2nd Team Walter Camp; 3rd Team Associated Press (AP); Honorable Mention College Football News
	Mike Pearson	Offensive Tackle	2nd Team ABC Sports BCS Football.com
	Jeff Chandler	Place Kicker	Honorable Mention Football News
2001	Alex Brown	Defensive End	1st Team Associated Press (AP); 1st Team Walter Camp; 1st Team Football Writers Association of America (FWAA); 2nd Team Sporting News;
			2nd Team Football News
	Jabar Gaffney	Wide Receiver	1st Team Associated Press (AP); 1st Team American Football Coaches Association (AFCA); 1st Team Walter Camp;
			1st Team Football Writers Association of America (FWAA); 1st Team Football News; 1st Team Sporting News
	Rex Grossman	Quarterback	1st Team Associated Press (AP); 1st Team Walter Camp; 1st Team Football News; 3rd Team Sporting News
	Mike Pearson	Offensive Line	1st Team Associated Press (AP); 1st Team Football Writers Association of America (FWAA); 1st Team Sporting News; 2nd Team Football News
	Lito Sheppard	Cornerback	2nd Team Associated Press (AP); 2nd Team Sporting News
	Andra Davis	Linebacker	2nd Team Sporting News; 3rd Team Associated Press (AP)
	Zac Zedalis	Center	4th Team Sporting News
	Reche Caldwell	Wide Receiver	Honorable Mention Football News
2002	Mike Degory	Center	The Sporting News All-Freshman; Scripps/Football Writers Association of America All-Freshman
2003	Channing Crowder	Linebacker	Scripps/FWAA Freshman All-America Team; Rivals.com Freshman All-America Team
	Chris Leak	Quarterback	Scripps/FWAA Freshman All-America Team; Rivals.com Freshman All-America Team
	Ray McDonald	Defensive Tackle	Scripps/FWAA Freshman All-America Team
	Keiwan Ratliff	Cornerback	1st Team Associated Press (AP); 1st Team Walter Camp; 1st Team Football Writers; Association of America (FWAA); 1st Team Sporting News;
	Ch C . 11	C1	1st Team Rivials.com; 1st Team Sports Illustrated.com; 1st Team CSTV
	Shannon Snell	Guard	1st Team Sporting News
	Ben Troupe Eric Wilbur	Tight End Punter	1st Team Rivals.com; 1st Team Sports Illustrated.com; 1st Team CSTV; 2nd Team Associated Press (AP); 2nd Team Sporting News Rivals.com Freshman All-America Team
2004	Channing Crowder	Linebacker	ESPN All-America Team
2004	Ciatrick Fason		Honorable Mention Sports Illustrated.com
	Brandon Siler	Running Back Linebacker	roitotatore xventori spoins iniustatete.com Scripps/FWAA Freshman All-America Team; Rivals.com Freshman All-America Team
2005	Chad Jackson	Wide Receiver	
2005			Honorable Mention Pro Football Weekly
2006	Percy Harvin	Wide Receiver	Scripps/FWAA Freshman All-America Team; Rivals.com Freshman All-America Team; 2nd Team Sporting News Freshman All-America Team Birdy and Freshman All-America Team; Resolution Sensing News Freshman All-America Team Birdy and Team Sporting News Freshman All-America Team Sporting News Freshman All-America Team Birdy and Team Sporting News Freshman All-America Team Sporting News Freshman All-Ameri
	Brandon James	Kick Returner	Rivals.com Freshman All-America Team; Honorable Mention Sporting News Freshman All-America Team  1. The Webs Comment of The America Department of the Comment of the Commen
	Reggie Nelson	Safety	1st Team Walter Camp; 1st Team Associated Press (AP); 1st Team Football Writers Association of America (FWAA); 1st Team All-American Football Foundation; 1st Team Rivals.com
	Brandon Siler	Linebacker	ist reality-frienden Football outstation, 1st reality-friends
	Ryan Smith	Cornerback	2nd Team Associated Press (AP); 3rd Team Rivals.com
	Tim Tebow	Quarterback	Honorable Mention Sporting News Freshman All-America Team
2007	Joe Haden	Cornerback	1st Team CollegeFootballNews.com Freshman All-America; Honorable Mention Sporting News Freshman All-America Team
2007	Percy Harvin	Wide Receiver	1st Team Sporting News; 2nd Team Phil Steele; 2nd Team Rivals.com
	Aaron Hernandez	Tight End	Honorable Mention CollegeFootballNews.com Freshman All-America
	Brandon James	Kick Returner	1st Team Phil Steele; 2nd Team Sporting News; 2nd Team Rivals.com; Honorable Mention CollegeFootballNews.com
	Maurkice Pouncey	Guard	1st Team Freshman All-America CollegeFootballNews.com; 1st Team Freshman All-America Rivals.com;
			2nd Team Sporting News Freshman All-America
	Brandon Spikes	Linebacker	Honorable Mention CollegeFootballNews.com
	Tim Tebow	Quarterback	1st Team Associated Press (AP); 1st Team Football Writers Association of America (FWAA 1st Team); 1st Team Walter Camp; 1st Team ESPN.com;
			1st Team CBS Sportsline.com; 1st Team S1.com; 1st Team Sporting News; 1st Team CollegeFootballNews.com; 1st Team Phil Steele; 1st Team Rivals.com
	Major Wright	Safety	1st Team CollegeFootballNews.com Freshman All-America; 2nd Team Rivals.com Freshman All-America;
			Honorable Mention Sporting News Freshman All-America
2008	Ahmad Black	Safety	CollegeFootballNews.com 2nd Team All-Sophomore Selection
	Jeff Demps	Running Back	CBSSports.com Midseason Freshman All-American; CollegeFootballNews.com All-Freshman Honorable Mention
	Carlos Dunlap	Defensive End	CollegeFootballNews.com 2nd Team All-Sophomore Selection
	Joe Haden	Cornerback	College Football News.com All-Sophomore Selection AUCO Carlot New York Control of Transport C
	Percy Harvin Aaron Hernandez	All-Purpose	AFCA Coaches'; Walter Camp 2nd Team; AP 2nd Team; Sports Illustrated 2nd Team; Phil Steele 2nd Team; Rivals.com 1st Team
	Will Hill	Tight End Safety	CollegeFootballNews.com All-Sophomore Honorable Mention CollegeFootballNews.com 2nd Team All-Freshman
	Brandon James	Punt Returner	Conegerousulanews.com 2nd team Ant-resuman Sporting News 1st Team; Rivals.com 1st Team; Phil Steele 1st Team
	Diamaon james	Special Teams	Sporting (seem see feath), kivals,com 1st feath, f inf steele ist feath FWAA 1st Feath
		Kick Returner	Sports Illustrated Honorable Mention
		Return Specialist	Pro Football Weekly Honorable Mention
	Janoris Jenkins	Cornerback	FWAA Freshman All-American; Sporting News' Freshman All-American; CollegeFootballNews.com All-Freshman Selection
	Maurkice Pouncey	Center	CollegeFootballNews.com All-Sophomore Selection
	Mike Pouncey	Guard	CollegeFootballNews.com All-Sophomore Selection
	Chris Rainey	Running Back	CollegeFootballNews.com All-Freshman Honorable Mention
	Brandon Spikes	Linebacker	AFCA Coaches'; Walter Camp 1st Team; Sports Illustrated 1st Team; FWAA 1st Team; Sporting News 1st Team; AP 1st Team;
	•		Pro Football Weekly Honorable Mention; Phil Steele 1st Team; Rivals.com 1st Team
	Tim Tebow	Quarterback	AP 3rd Team; Sport's Illustrated Honorable Mention; Pro Football Weekly Honorable Mention; Phil Steele 2nd Team; Sporting News 2nd Team
	Phil Trautwein	Offensive Line	Sports Illustrated 2nd Team; Rivals.com 3rd Team
_	Major Wright	Defensive Back	CollegeFootballNews.com All-Sophomore Honorable Mention
2009	Joe Haden	Cornerback	1st Team American Football Coaches Association (AFCA); 1st Team Associated Press (AP); 1st Team Football Writers Association of America (FWAA); 1st Team
	Ť		Sporting News; 1st Team Walter Camp; 1st Team CBSSports.com; 1st Team CollegeFootballNews.com; 1st Team DB Phil Steele; 1st Team Pro Football Weekly
	Aaron Hernandez	Tight End	1st Team Associated Press (AP); 1st Team Sporting News; 1st Team CollegeFootballNews.com; 2nd Team Phil Steele;
			Honorable Mention Pro Football Weekly
	Omar Hunter	Defensive Tackle	2nd Team DL CollegeFootballNews.com
	Xavier Nixon	Offensive Line	All-Freshman Honorable Mention OL CollegeFootballNews.com
	Maurkice Pouncey	Center	1st Team Football Writers Association of America (FWAA); 1st Team Sporting News; 1st Team Walter Camp; 2nd Team Associated Press (AP); 1st Team
			CBSSports.com; 1st Team CB CollegeFootballNews.com; 1st Team Phil Steele; 1st Team Pro Football Weekly
	Mike Pouncey	Offensive Line	2nd Team Associated Press (AP); 1st Team Pro Football Weekly
	Brandon Spikes	Linebacker	1st Team Associated Press (AP); 1st Team Sporting News; 1st Team Walter Camp; 2nd Team CBSSports.com; 2nd Team Phil Steele;
	m. m.i		Honorable Mention Pro Football Weekly
	Tim Tebow	Quarterback	2nd Team Associated Press (AP); 2nd Team Sporting News; 2nd Team Walter Camp; 3rd Team Phil Steele; Honorable Mention CollegeFootballNews.com
2010	Ahmad Black	Safety	1st Team Rivals.com; 2nd Team Associated Press (AP)
	Andre Debose	Kick Returner	Sporting News All-American All-Freshman Team
	Jon Halapio	Offensive Line	Sporting News All-American All-Freshman Team
	Chas Henry	Punter	1st Team Walter Camp; 1st Team Associated Press (AP); 1st Team Scout.com; 1st Team Rivals.com; 1st Team Sporting News
	Janoris Jenkins	Cornerback	3rd Team Rivals.com

## **First-Team All-America Honorees**



**Dale Van Sickel** END 1928

Florida's first All-American. A two-way offensive and defensive standout. Noted as one of college football's premier pass receivers. Played on the nation's highest-scoring team (336 points in nine games). The late Van Sickel went on to become one of Hollywood's top stunt men for nearly five decades and was twice president of the Motion Picture Stunt Men's Association. Died as a result of complications from injuries in the 1960s.




Forrest "Fergie" Ferguson END 1941

Great two-way end who made as many big plays on defense as he did on offense. Star receiver during days of limited passing attacks, he set records which would stand from the early 1940s until the pro-style passing game of the 1960s, including most receptions (43), receiving yards (668), TD passes in a season (five in 1941), longest scoring reception (74 yards from Tommy Harrison vs. Miami in 1941). Injured in Normandy invasion in 1944, awarded DSC for Gallantry in Action, and died of his war wounds in 1954.



**Charlie LaPradd** TACKLE 1952

Rugged lineman who was an Army paratrooper prior to resuming his collegiate career. One of the most outstanding linemen in Florida history, he played offense and defense on the Gators' first bowl team, which won the 1953 Gator Bowl. Later went into coaching at FSU then began a career in athletic administration. Was president of St. John's River Community College from 1966-72. LaPradd passed away on Feb. 1, 2006.



**John Barrow** GUARD 1956

Consensus All-American and SEC Lineman of the Year in 1956. Played in 1957 Senior Bowl game, plus North-South game. Went on to become an All-CFL lineman with Hamilton, playing 15 seasons. Retired and became general manager at Toronto and other CFL teams prior to going into business in Canada. His son, Greg, was a letterman Gator tackle in 1980.




**Vel Heckman** TACKLE 1958

Came out of Pennsylvania to become one of the finest defensive tackles in Gator history. Not unusually big, he made up for it with great quickness and nose for the football. Played in 1959 Senior Bowl game. Following graduation, he went into coaching and finished his career in that area as head football coach at Lakeview of Winter Garden. Still resides in Winter Garden, where he is in private business.



**Larry Dupree** FULLBACK 1964

In 1964, became only the third back in league history to earn first-team All-SEC for the third time. Captain and All-American that season. An explosive, quick and durable runner who was second on the all-time Florida rushing list with 1,725 yards in three seasons. Played in 1965 Coaches' All-American game. Currently in private business in his hometown of MacClenny, Fla.




**Lynn Matthews**DEFENSIVE END
1965

Quick, tough and competitive end generally regarded as the finest at his position during the Ray Graves decade at Florida. Three-year starter who capped his career by helping lead Gators to Sugar Bowl berth. Was noted as a "big play" man for his ability to force and recover fumbles and make tackles in enemy backfield. Former president of New York Times Regional Newspapers in Tampa.



Bruce Bennett DEFENSIVE BACK 1965

Two-year All-SEC choice named top safety in the league in 1965 and first-team All-American the same season. Set school career record for interceptions with 13, tied for singlegame mark with three. Defensive captain of 1966 Sugar Bowl team. Went on to All-CFL stardom with Regina, and after nearly a decade in that league he returned to coach high school football in Georgia. In 1999, named to Gainesville Sun's UF Team of the Century.



**Larry Gagner** GUARD 1965

High school fullback converted to offensive guard. He started two seasons and helped lead the 1965 team into Sugar Bowl. Played in 1966 Senior Bowl and College All-Star game. Started on offensive line for Pittsburgh and Kansas City. Majored in art at Florida and is currently an artist in Tampa.



**Charley Casey** END 1965

Two-time All-SEC and leading receiver in league history at the end of his career. Caught 58 passes to top SEC in 1965 and was second-leading career receiver for Florida with 123 catches from 1963-65. Academic All-SEC in 1965. In 1966, he played in Senior Bowl and Coaches' All-America Game. A stockbroker in Ft. Myers.



**Steve Spurrier** QUARTERBACK 1965-66

### 1966 Heisman Trophy Recipient

Two-year All-American, 1966 Heisman Trophy winner and SEC Player of the Year. Broke every school record for game, season and career in passing and total offense, and all league records for passing. Was first player in history of Sugar Bowl to win MVP trophy for losing team following 20-18 loss to Missouri in which he broke six game records. Went on to play 10 years of professional football with San Francisco and Tampa, setting a 49ers' game mark by throwing five TD passes versus the Chicago Bears. Named to College Football Hall of Fame in 1986. Was inducted into Florida's Ring of Honor in September 2006. Currently the head coach at South Carolina.

	PA	PC	INT	YDS	PCT	TD	
1964	114	65	10	943	.570	6	
1965	287	148	13	1,893	.516	14	
1966	291	179	8	2,012	.615	16	
Career	692	392	31	4,848	.566	36	



**Bill Carr** CENTER 1966

Offensive captain of 1967 Orange Bowl team. Started 32 consecutive games at center, earning All-America honors his senior season. Played in 1967 Senior Bowl. Drafted by New Orleans Saints, but ROTC commitment resulted in his entering U.S. Army, where he served in Korea. UF Athletics Director (1980-86). Currently a management consultant in Gainesville.



**Larry Smith** TAILBACK 1968

In 1968, he became only the fifth offensive back in SEC history to earn All-SEC honors three-straight years. Top career rusher in Gator history with 2,186 yards from 1966-68. Topped career chart in rushing attempts with 520, TD's scored with 26 and in points scored with 156. TD run of 94 yards vs. Georgia Tech (1967) set Orange Bowl record. Played in NFL for Los Angeles Rams (first-round selection) and Washington Redskins. Currently a lawyer in his hometown of Tampa.



**GUARD** 1968

Offensive captain of 1968 team. Two-year All-SEC offensive guard. Came out of rural Walnut Hill in the Panhandle to become one of the finest linemen in Gator history. Played in 1969 North-South Senior Bowl. Played 10 years in the NFL, first with Cincinnati and then Detroit. Currently an executive in Gainesville.



**Carlos Alvarez** FLANKER 1969

Consensus All-American in 1969 following a recordbreaking season in which he caught 88 passes for 1,329 yards and 12 TDs, all still Gator records. Finished career with Gator career marks for receptions (172), yards (2,563) and single-game records for reception yards (238 vs. Miami) and receptions (15 vs. Miami). Winner of NCAA Post-Graduate Scholarship. Currently a lawyer in Tallahassee. Named to GTE Academic All-America Hall of Fame in 1989. In 1999, named to Gainesville Sun's UF Team of the Century. A 2011 nominee for the College Football Hall of Fame.



**Steve Tannen** DEFENSIVE BACK 1969

Two-year All-SEC choice, voted top defensive back in league in 1969. Tied for second in career interceptions for Gators with 11 when he completed career. Returned four punts for touchdowns during his career. Noted as kick blocker on special teams (blocked three in 1969, blocked a punt which was returned for TD in 14-13 win over Tennessee in Gator Bowl game). Played for New York Jets in the NFL. Currently a business executive in Hollywood, Calif. In 1999, named to Gainesville Sun's UF Team of the Century.




Jack Youngblood DEFENSIVE END 1970

Regarded as best defensive end in Gator history. Named to All-SEC team for decade 1970's. Rugged competitor who went on to become All-Pro star with the Los Angeles Rams after being a first-round draft selection in 1971. Following final college season he played in 1971 Senior Bowl game and was named the Most Outstanding Player in the contest. Named to College Football Hall of Fame in 1992 and Pro Football Hall of Fame in 2001. Was inducted into Florida's Ring of Honor in September 2006. Currently in private business in Orlando. In 1999, named to Gainesville Sun's UF Team of the Century.



**John Reaves** QUARTERBACK 1971

A first-team All-America selection in 1971 who completed his career (1969-71) as Florida's, the SEC's, and the NCAA's all-time leading passer with 7,581 yards. Also established SEC standard for TD passes with 56. A first-round selection in the 1972 NFL Draft by Philadelphia. Played for the Eagles (1972-75), Cincinnati (1975-78), Minnesota (1979) and Houston (1981) in the NFL. Was QB for Steve Spurrier with Tampa Bay of USFL from 1983-85. Served as coach at Florida from 1990-94. Currently in real estate business in Tampa.



**Burton Lawless** GUARD 1974

Noted as a pulling guard at Florida. Strong and agile, he started for three seasons on offensive line. Played in 1975 College All-Star game and Senior Bowl. Drafted by Dallas Cowboys and was the only rookie to start in Super Bowl game following year. Pro career ended by serious farming accident. In 1999, named to the Gainesville Sun's UF Team of the Century. Currently in business in Waco, Texas.



**Raiph Ortega** LINEBACKER 1974

All-SEC two years and All-American in 1974 as he helped lead Gators to Sugar Bowl. Starter for three seasons, during which he made 357 tackles, forced 12 fumbles, recovered eight and intercepted five passes. Played in 1975 College All-Star game. Academic All-American. Went on to play for Atlanta Falcons and Miami Dolphins. Currently a stockbroker in hometown of Miami.



**Sammy Green** LINEBACKER 1975

Alternated between nose guard and linebacker during career in which he started for three seasons. Finished 1975 season with a remarkable 202 total tackles. Averaged eight tackles per game during his career, and 13 per game in his All-America season of 1975. Played in 1976 Senior Bowl. Played in NFL with Houston Oilers and Seattle Seahawks. Currently a school official in Iowa.



**Wes Chandler** SPLIT END 1976-77

Despite playing in run-oriented Wishbone, he was one of the best pass receivers in Gator history, earning first-team All-America in both 1976 and 1977. Caught 92 passes in his career, good for 1,963 yards and a school-record 22 touchdowns. He scored a then school-record 28 TDs during career and was the highest scoring non-kicker in Florida history with 172 points. Played in 1978 Senior Bowl and East-West game. An All-Pro wide receiver with the San Diego Chargers before retiring in 1988. He was named the NFL Wide Receiver of the Year in 1982 by the NFL Alumni Association, as well as the NFL Player of the Year. During his NFL career, tallied 559 receptions for 8,966 yards, both all-time highs among former Florida Gators, along with 56 receiving touchdowns. In 1999, named to the Gainesville Sun's UF Team of the Century.



Cris Collinsworth WIDE RECEIVER 1980

Brilliant all-around player. Ranked fourth in school pass receiving charts and is even tied for NCAA record for longest TD pass, 99 yards against Rice as a freshman QB in 1977. During Gator career he caught 120 passes for 1,937 yards and 14 TDs. He ran for two other TDs and returned a kickoff for another. Academic All-American. In his first three seasons in this NFL, he was an All-Pro wide receiver with Cincinnati Bengals. Now the color analyst for the NFL's Sunday Night Football. In 2001, he was inducted into the Verizon Academic All-America Hall of Fame.



**David Little** LINEBACKER 1980

Came out of the shadow of his older brother Larry Little, All-Pro guard for years with the Miami Dolphins, to become one of the most outstanding linebackers in a long history of good ones at Florida. Started three years. Intercepted nine passes. Played in 1981 Japan Bowl and East-West game. Had 375 tackles during Gator career. A starter at LB for the Steelers for several years. In 1999 named to the Gainesville Sun's UF Team of the Century. Little passed away in 2005.




David Galloway DEFENSIVE TACKLE 1981

Despite injuries, his career included starting at either defensive end or tackle for the majority of three seasons and he achieved full potential in 1981. Started all 11 games and named All-American. Named Most Outstanding Defensive Player in 1980 Tangerine Bowl. Played in 1982 Olympia Gold Bowl and Hula Bowl. Drafted in the second round in 1982 by the Cardinals, where he started for several seasons. Currently a business executive in West Palm Beach.



Wilber Marshall OUTSIDE LINEBACKER 1982-83

One of the finest defensive players in Gator history. Two-time consensus All-America at linebacker. Selected ABC-TV (Chevrolet) "Defensive Player of the Year" in 1983. A finalist for the Lombardi Award in his last two seasons. Finished outstanding career with 343 tackles (210 solo), including a school-record 23 QB sacks. Was first-round choice by the Chicago Bears in 1984. All-Pro in 1986, 1987 and 1992. In 1999, named to the Gainesville Sun's UF Team of the Century. Also chosen UF's Defensive Player of the Century by that publication. Marshall was inducted into the College Football Hall of Fame in July 2008. Was inducted into Florida's Ring of Honor in September 2008.




**Lomas Brown**OFFENSIVE
TACKLE
1984

A consensus All-America and SEC choice his senior season in 1984. Received the Jacobs Blocking Trophy (SEC's top blocker) in 1984; a first for UF. He was a starter throughout most of his four years at UF. He started 31 of his last 33 games and had 34 career starts, all at tackle. Participated in both the Hula Bowl and the Senior Bowl. Drafted in first round of NFL Draft by Detroit Lions in 1985. Selected to the Pro Bowl in 1990, 1991, 1992, 1994 and 1995. In 1999, named to the Gainesville Sun's UF Team of the Century. Played for the Detroit Lions, Arizona Cardinals, Cleveland Browns and New York Giants, appearing in more NFL games (263) than any other former Gator.



**Alonzo Johnson** OUTSIDE LINEBACKER 1984-85

Was named a first-team All-American by The Sporting News in 1984 and 1985. He was a consensus All-SEC choice in each of those respective seasons. He completed his career with a school-record 27 QB sacks and 55 total tackles for loss. His 12 QB sacks and 19 TFL in 1985 set single-season UF records. He completed his Gator career with 335 total tackles, ninth-best in school history. In 1985, he was one of five finalists for the Butkus Linebacker of the Year Award. Second-round choice in 1986 NFL Draft by Philadelphia and played two seasons with the Eagles. In private business in Panama City.




**Jeff Zimmerman** OFFENSIVE LINE 1985-86

Selected first-team All-America by the Walter Camp Football Foundation and The Sporting News in 1985. He became the first non-senior offensive lineman in school history to garner first-team All-America honors. First-team All-America selection by Walter Camp Foundation in 1986. The first offensive lineman in school history to be named first-team All-America in two seasons. Selected in the third round of the 1987 NFL Draft by the Dallas Cowboys and played four seasons.



**Clifford Charlton**OUTSIDE
LINEBACKER
1987

A two-time first-team All-SEC choice who was named first-team All-America by The Sporting News in 1987. Completed his career with 49 tackles for loss, the third-best total in school history. His 25 QB sacks ranked as the second-best total in school history. First-round selection in the 1988 NFL Draft by Cleveland and played two seasons.



Jarvis Williams DEFENSIVE BACK 1987

A two-time first-team All-SEC choice who was named first-team All-America by the Walter Camp Football Foundation in 1987. Started every game for four-straight seasons (45 consecutive starts). His 10 career interceptions ranked third on the all-time school chart when he completed his career in 1987. Selected in the second round of 1988 NFL Draft by Miami. He played seven seasons with the Miami Dolphins and New York Giants. In 1999, named to the Gainesville Sun's UF Team of the Century. In business in Palatka.



**Louis Oliver** DEFENSIVE BACK 1987-88

One of the fine success stories in Gator history. Originally joined the UF program as a walk-on in 1984. By the time he graduated in 1988, he had become the first two-time first-team All-America selection as a defensive back in school history. Also, a two-time consensus first-team All-SEC choice. One of three finalists for the Thorpe Defensive Back of the Year Award in 1988. Selected in the first round of the 1989 NFL Draft by Miami and played eight seasons. Set an NFL record in 1992 with a 103-yard interception return, which now ranks as the third-longest in NFL history. In 1999, named to the Gainesville Sun's UF Team of the Century. Currently a business executive in Miami.




Trace Armstrong DEFENSIVE TACKLE 1988

Played just one year at Florida (1988) after transferring from Arizona State. Had a superb season in 1988, as he registered 19 tackles for lost yardage, the top figure for a defensive lineman in that category in school history. Was a consensus first-team All-SEC choice and was named first-team All-America by *Sporting News*. Selected in the first round of the 1989 NFL Draft by Chicago. He played 15 years in the NFL with Chicago, Miami and Oakland and was selected for the Pro Bowl in 2000. He served as President of the NFL Players Association for eight years during his NFL playing career. His 106 career sacks in the NFL are most by a former Gator.



**Emmitt Smith** RUNNING BACK 1989

A consensus first-team All-America selection in 1989. Named SEC "Player of the Year" by league coaches in 1989. Finished seventh in 1989 Heisman Trophy balloting. Completed his junior year with 58 UF records and 3,928 rushing yards, which at the time marked the top total in school history and fifth-best in SEC history. A first-team All-SEC selection 1987-89. National Freshman of the Year in 1987 and ninth in Heisman balloting in 1987. Selected in first round of 1990 NFL Draft by the Dallas Cowboys. 1990 NFL Rookie of the Year. In 1991-93 and 1995, led NFL in rushing, and was the NFL Most Valuable Player in 1993. Holds NFL records for rushing yards (18,355) and rushing TDs (164). In 1999, named to the Gainesville Sun's UF Team of the Century. Was inducted into Florida's Ring of Honor in September 2006. Smith earned induction into the College Football Hall of Fame in 2006 and the Pro Football Hall of Fame in 2010. He played 15 seasons for Dallas and Arizona and is a three-time Super Bowl champion and seven-time Pro Bowler.



**Huey Richardson** DEFENSIVE END 1990

A first-team All-America selection in 1990. Also one of 12 final nominees for the Lombardi Trophy in 1990. A two-time first-team All-SEC choice. Completed career with 26.5 QB sacks, second best in school history, and 50.5 total tackles for loss, third best in UF history. Recipient of NCAA Post-Graduate Award. A four-time SEC Academic Honor Roll selection, the first player in school history to achieve that status for four consecutive years. First-round selection in the 1991 NFL draft by the Pittsburgh Steelers. Currently a business executive in Atlanta.



**Will White** FREE SAFETY 1990


A first-team All-America selection by Football News in 1990 as a sophomore. Followed Carlos Alvarez as the second player in school history to achieve first-team All-America distinction as a sophomore. Had seven interceptions in 1990 to tie UF single-season record and ranked second in

the nation in that category as well. One of 15 semifinalists for the Thorpe Award in 1990. A three-time first-team All-SEC choice who completed his career in 1992 with a school-record 14 interceptions. He was drafted in the seventh round of the 1993 NFL draft.



**Brad Culpepper**DEFENSIVE
TACKLE
1991

Named to several first-team All-America squads in 1991 (AP, The Sporting News, Football News, Kodak). The most honored scholar-athlete in the nation in 1991 (First-team Academic All-America, National Football Foundation Scholar-Athlete, Draddy Trophy as nation's top Scholar-Athlete, Toyota National Leadership Award). Set a school record in 1991 for most tackles for losses (21.5) by an interior defensive lineman and also most tackles for loss in a career by an interior lineman with 47.5. In 1999, named to the Gainesville Sun's UF Team of the Century. Played in the NFL for nine seasons with Minnesota, Tampa Bay and Chicago. Currently an attorney in Tampa.



**Errict Rhett** RUNNING BACK 1993

Completed his career in 1993 with 4,163 rushing yards, the top total in school history and fourth-best all-time in SEC history. Also caught 153 career passes, the top total in school history for a RB and third-best all-time in UF history. He became the first player in NCAA Division I-A history to rush for over 4,100 yards and catch 140 or more passes. Football News first-team All-America selection in 1993 and a first-team All-SEC choice in 1991 and '93. Led the SEC in rushing yards in 1991 (1109) and 1993 (1289). Joined Emmitt Smith as the only UF players to gain 1,000 rushing yards in a season twice. NFL second-round draft choice by Tampa Bay in 1994. 1994 NFC Offensive Rookie of the Year. He played seven seasons in the NFL for Cleveland, Baltimore and Tampa Bay.



**Judd Davis** PLACE KICKER 1993

A first-team UPI All-America selection in '93, as a junior. Recipient of 1993 Lou Groza National Place Kicker of the Year Award. First place kicker in UF history to receive first-team All-America honors. The former walk-on completed his career with 225 points, the top total in UF history. Hit 33 of 38 field goals (86.8%) inside 50 yards during his career. Set an SEC record with 65 PATs in 1994 and completed his career with 81 consecutive PATs, also a school record. In 1999 named to the Gainesville Sun's UF Team of the Century.



**Kevin Carter**DEFENSIVE END
1994

Named to several 1994 first-team All-America units (Walter Camp Football Foundation, Football News, UPI). Football

News named him one of five finalists for its '94 National Defensive Player of the Year Award, 1994 semifinalists for the Lombardi Award (nation's top lineman). 42.3 career TFLs and 21.8 QB sacks ranked seventh and fifth, respectively, in UF history when he completed career in 1994. His 11.8 QB sacks in '94 was then the third-best seasonal total in school history. Started 38 of his last 39 games at DE. A 1995 NFL first-round selection by the St. Louis Rams. In 1999, named to the Gainesville Sun's UF Team of the Century. 1999 All-Pro Defensive End after leading the NFL and Super Bowl champion St. Louis Rams in QB sacks. The two-time Pro Bowler finished his career after 14 years in the NFL. He played in 224 consecutive games and never missed a game in his NFL career, tallying 104.5 sacks. Played for the St. Louis Rams, Tennessee Titans, Tampa Bay Buccaneers and Miami Dolphins.



**Jack Jackson**WIDE RECEIVER
1994

Named to numerous first-team All-America squads as a junior in 1994 (AP, Football News, America Football Coaches Association, UPI). One of three national finalists for the Biletnikoff Award (nation's top WR). Football News named him the SEC's '94 Offensive Player of the Year after catching 57 passes for 855 yards and 15 TDs, then the top seasonal total in SEC history. Completed his career after his junior season in '94 with 29 career TD receptions, the top total in UF history and a tie for the best in SEC history. 143 career catches (fourth best) for 2,266 yards (second best) during Gator career. A fourth-round selection by Chicago in the 1995 NFL Draft. Played two seasons in the NFL and additionally competed for two years in the AFL.



Jason Odom OFFENSIVE TACKLE 1995

Named to virtually every first-team All-America team, including Associated Press, the Football Writers Association of America, the American Football Coaches Association and the Walter Camp Football Foundation. Named the recipient of the Jacobs Blocking Trophy as the SEC's premier blocker for second-straight year in 1995, the first player since 1982 to capture the award in back-to-back years. One of three finalists for the Outland Trophy, as well as one of 12 semifinalists for the Lombardi Award. A four-year starter who played in 49 games with 46 starts. Drafted in the fourth round of the 1996 NFL Draft by the Tampa Bay Buccaneers, he played for five seasons (1996-2000).



**Danny Wuerffel** QUARTERBACK 1995-96

### 1996 Heisman Trophy Recipient

A first-team All-America selection in 1995 and 1996 and the Heisman Trophy recipient in 1996. A two-time recipient of the O'Brien National QB of the Year Award (1995-96). Finished his career completing 708 of 1,170 passes for 10,875 yards (fifth-best in major college history) with 114 TD passes, best in SEC history and second best in major college history. Career pass efficiency rating of 163.56 was best in major college history and his percentage of passes which went for a TD (9.74) ranked first in collegiate history. In 1995, his efficiency rating of 178.4 set a single-season collegiate record.

In his Heisman-winning season of 1996, he completed 207 of 360 passes for 3,625 yards (SEC record) for 39 TDs (led the nation and tops in SEC history) and his efficiency rating of 170.6 made him the first OB to ever post a rating of 170 or better in back-to-back years. A two-time recipient of the GTE Academic All-America of the Year Award for football and the 1996 recipient of the Draddy Trophy (presented annually to the nation's premier scholar-athlete). Selected in fourth round of 1997 NFL Draft by New Orleans. Played with the Saints 1997-99, with Green Bay Packers in 2000, Chicago in 2001 and Washington in 2002. In 1999, named to the Gainesville Sun's UF Team of the Century. Also chosen the century's top Gator offensive player by that publication. Was inducted into Florida's Ring of Honor in September 2006. Currently serves as the Executive Director of Desire Street Ministries, which works to revitalize impoverished neighborhoods through spiritual and community development.

	PA	PC	INT	YDS	PCT	TD	
1993	273	159	10	2230	.582	22	
1994	212	132	9	1754	.622	18	
1995	325	210	10	3266	.646	35	
1996	360	207	13	3625	.575	39	
Career	1.170	708	42	10.875	.605	114	



**Reidel Anthony** WIDE RECEIVER 1996

Gained All-America honors after a superb year in 1996 in which he caught 72 passes (second-best in UF history) for 1,293 yards (second-best in UF history and third-best in SEC history) for 18 TDs. 18 TD catches led the nation in 1996 and set a SEC single-season record. One of three finalists for the Biletnikoff Award as the nation's top wide receiver. Completed his career with 126 catches (seventh-best in UF history) for 2,274 yards (second-best in Gator history) and 26 TD catches (third-top total in school history). Selected in first round of 1997 NFL Draft by Tampa Bay. He went on to play five seasons with the Buccaneers. Currently a high school football coach in Ocala.



**Ike Hilliard**WIDE RECEIVER
1996

Gained first-team All-America honors from the American Football Coaches Association, Walter Camp Foundation and Football News. 47 catches for 900 yards in 1996 with 10 touchdowns, second-best total in the SEC in 1996. Finished career with 126 catches (seventh-best in UF history) for 2,214 yards (fourth-best in school history) and 29 TDs (second-best total in SEC history). TD/catch ratio of 4.34 (29 TDs/126 catches) ranked second-best in UF history. Selected in first round of 1997 NFL Draft by New York Giants. He played 12 seasons in the NFL, recording 546 career receptions for 6,397 yards and 35 TDs.



Fred Weary DEFENSIVE BACK 1997

First-team All-America honors in 1997 from The Sporting News, Football News, American Football Coaches Association and Walter Camp Foundation. One of three finalists in 1997 for the Thorpe Award as the nation's top defensive back. Completed his career with 15 interceptions, tops in school history, and his six interceptions in 1997 were the second-best seasonal total in UF history. A two-time

(1996, 1997) first-team All-SEC choice. He was a fourthround draft pick by the Saints in 1998 and played six NFL seasons for New Orleans, Atlanta and St. Louis.



**Jacquez Green** WIDE RECEIVER 1997

A first-team All-America selection in 1997 by AP and the Walter Camp Football Foundation. One of three finalists in 1997 for the Biletnikoff Award as the nation's top wide receiver. In 1997, he caught 61 passes for 1,024 yards (fourth-highest seasonal total in UF history) with nine TD catches. A consensus first-team All-SEC choice in 1997. Completed his junior year in 1997 with 113 career catches for 2,181 yards (fifth-best seasonal total in Gator history) and 23 career TD catches. A 1998 second-round draft selection by Tampa Bay, he went on to play five years with Tampa Bay, Washington and Detroit. In 1999, named to the Gainesville Sun's UF Team of the Century.



Fred Taylor TAILBACK 1997

A first-team All-American selection in 1997 by the Walter Camp Foundation. In 1997, he was UF's leading rusher with 1,292 yards on 214 carries (6.0 avg.) and 13TDs (led team). He had eight 100-yard rushing performances during the season. Was a third-team All-America pick by the Associated Press and was a first-team All-SEC selection. Was a first-round selection in the 1998 NFL Draft by the Jacksonville Jaguars and spent 11 years with the team, rushing for over 1,000 yards in a season seven times. He is currently with the Patriots, joining New England prior to the 2009 season. He ranks No. 15 on the NFL's all-time rushing yards list with 11,695 after 2010.



**Jevon Kearse** LINEBACKER 1998

A first-team All-America selection in 1998 by Walter Camp Football Foundation and Football News. A consensus first-team All-SEC choice who was chosen the AP SEC Defensive Player of the Year. One of three finalists that year for the Butkus Award and also one of three finalists for the Bednarik National Defensive Player of the Year Award. Was also one of 12 semifinalists for the Lombardi Award in '98. Entered the NFL Draft after his junior year and was a first-round selection in 1999 NFL Draft by Tennessee. 1999 NFL Defensive Rookie of the Year selection. He has played 11 seasons in the NFL with Tennessee and Philadelphia and is a three-time Pro Bowler.



**Mike Peterson** LINEBACKER 1998

A first-team All-America selection in 1998 by The Sporting News. A first-team All-SEC choice. Led nationally-ranked Gator defense in tackles with 127, a total that also ranked second in the SEC in 1998. A second-round selection in

1999 NFL Draft by Indianapolis. NFL's leading tackler in 2000. Has played 11 seasons for the Atlanta Falcons, Jacksonville Jaguars and Indianapolis Colts after being a second-round selection by the Colts in 1999.



**Alex Brown** DEFENSIVE END 1999, 2001

First defensive lineman in school history to earn first-team All-America honors twice (1999, 2001). In 1999, he set a school single-season QB sack record (13) and became just the third sophomore in Gator history to earn first-team All-America honors and the first ever on the defensive side of the ball. Also gained first-team All-America honors in 2001 and was a finalist for the Lombardi Award that year. Completed his career with a school-record 33 career QB sacks. He was a fourth-round draft pick by Chicago and played eight years for the Bears before signing with New Orleans prior to the 2010 season.



**Lito Sheppard**DEFENSIVE
BACK
2000

Became just the fourth sophomore, and second on defense, in UF history to earn first-team All-America recognition when chosen for that honor in 2000 by the Football Writers Association of America. Just the second sophomore defensive back in school history to earn first-team All-America recognition. A consensus first-team All-SEC selection in 2000-01. A first-round selection in 2002 NFL Draft by Philadelphia. He joined the Jets prior to the 2009 season and is a two-time Pro Bowler.



**Jabar Gaffney**WIDE RECEIVER
2001

A consensus first-team All-America selection as a redshirt sophomore in 2001, only the second sophomore wide receiver in school history to achieve that distinction. A finalist for the Biletnikoff Award that season as the nation's premier wide receiver. His 27 TD catches over the course of the 2000-01 seasons ranked as the most for a player over the course of their combined freshman and sophomore seasons in major college history. National Freshman Player of the Year in 2000. A second-round selection in 2002 NFL Draft by the Houston Texans, has played nine seasons for Houston, New England and Denver.



**Rex Grossman** QUARTERBACK 2001

Became the first sophomore QB in school history to garner first-team All-America honors in 2001. The runner up for the Heisman Trophy that year (only the fifth sophomore ever to rank in the top two of that balloting), and was named the National Player of the Year by Associated Press. His 55 combined TD passes in 2000-01 ranked as the most for a player over the course of their combined freshman and

sophomore seasons in major college history. Chosen in the first round by the Chicago Bears in the 2003 NFL Draft. He has played eight NFL seasons with Chicago, Houston and Washington. Started Super Bowl XLI for the Bears.



Mike Pearson OFFENSIVE TACKLE 2001

A two-time first-team All-SEC choice who garnered first-team All-America honors in 2001 from Associated Press, Football Writers Association of America and The Sporting News. A second-round selection in the 2002 NFL Draft by Jacksonville. He played five seasons in the NFL for the Jaguars and Texans.



**Keiwan Ratliff**CORNERBACK
2003

Named to nearly every All-American team, including AP, Walter Camp, FWAA and The Sporting News. One of three Jim Thorpe Award finalists. Established the Florida single-season interception record with nine. Was the third Gator in history to be honored and the first DB to claim the title of SEC Defensive Player of the Year. Led the defense with a career-high three interceptions vs. Arkansas, tying a school-record, one he returned for a 44-yard touchdown. Played on the special teams as well and holds the UF career punt return yard record with 860. In his seven seasons in the NFL, has played for Cincinnati, Indianapolis, Tampa Bay and Pittsburgh.



**Shannon Snell**OFFENSIVE
GUARD
2003

A first-team All-American selection by The Sporting News. One of only two Gators on the offensive line to start every game at the same position, lining up at left guard in every contest in 2003. Saw time in 46 games with 36 starts during his career.



**Reggie Nelson** SAFETY 2006

A consensus first-team All-America honoree, who was a finalist for the Jim Thorpe and Bronko Nagurski Awards. Selected to the Walter Camp All-America Defense, as well as the Football Writers Association of America All-America Defense. Earned first-team All-America accolades from the Associated Press. Tabbed for the All-American Football Foundation's All-America squad. Named a first-team All-American by Rivals. com. Collected 2006 first-team All-SEC honors from both the league's coaches and the Associated Press. Honored with the 2006 Jack Tatum Award by the Touchdown Club of Columbus and the 2006 Vince Dooley Award as the nation's top defensive back. A first-round selection in the 2007 NFL Draft by Jacksonville.



**Percy Harvin**WIDE RECEIVER
2007-08

A dual threat wide receiver and running back that was a first-team All-American selection by *The Sporting News* as a sophomore and by the AFCA Coaches' as a junior. Also selected as an All-American by Rivals.com in 2008. A semifinalist for the 2007 Biletnikoff Award, which honors the nation's top wide receiver. Became the first player in school history to have 100 yards rushing and receiving in a single game. Holds school records for most career yards rushing by a wide receiver (1,852) and most rushing yards in a single season by a wide receiver (764, 2007). Finished his career with 32 touchdowns, the most ever by a Gator wide receiver (19 rushing, 13 receiving). Averaged 11.6 yards every time he touched the ball in his career. Was named MVP of 2006 SEC Championship Game. Was a first-round selection in the 2009 draft by the Minnesota Vikings and went on to be named to the AP Offensive Rookie of the Year. In just his second year, Harvin accumulated 868 receiving yards on 71 catches, leading the Vikings receivers.




**Tim Tebow** QUARTERBACK 2007

#### 2007 Heisman Trophy Recipient

Widely regarded as one of the greatest college football players ever, he was the first sophomore ever to win the Heisman Trophy, Davey O'Brien Trophy and Maxwell Award. A consensus All-American who was a first-team member of the following teams: AP, Walter Camp, The Sporting News, Football Writers Association, CollegeFootballNews.com, ESPN.com, CBSSportsline.com, Phil Steele. Was named the Player of the Year by the AP and CBSSportsline.com. Was a first-team Academic All-American. The recipient of the Walter V. Campbell Trophy in 2009. The only player in NCAA history to pass and run for 20-or-more touchdowns in a single season. His 23 rushing touchdowns were an SEC record among all players and an NCAA single-season record for quarterbacks. Passed for 32 touchdowns and his 55 touchdowns in 2007 combined established an SEC record. The only player in SEC Division IA history to have rushed and passed for at least one touchdown in 14 straight games. Set a new single season record for Florida in total offense with 4,181 yards in his sophomore campaign. At the conclusion of his collegiate career, he also held the NCAA record for highest passing efficiency rating (170.79) and SEC career records for most touchdowns responsible for (145), most rushing touchdowns (57), most total offense (12, 232 yards) and lowest pass attempt to interception ratio (1:62.2 passes). Was a member of the winningest class in SEC history, finishing their career at 48-7. Selected in the first round of the 2010 NFL Draft by the Denver Broncos. As a rookie he started the Broncos last three games of the 2010 season.

	PA	PC	INT	YDS	PCT	TD
2006	33	22	1	358	66.7	5
2007	350	234	6	3,286	66.9	32
2008	298	192	4	2,746	64.4	30
2009	314	213	5	2,895	67.8	21
Career	995	661	16	9,285	66.4	88
	Runs	Yards	Avg.	TD		
2006	Runs 89	Yards 469	Avg. 5.3	TD 8		
2006 2007						
	89	469	5.3	8		
2007	89 210	469 895	5.3 4.3	8 23		



**Brandon James**SPECIAL TEAMS
2008

A premier return specialist in Southeastern Conference history shattered numerous records en route to earning All-American honors from Sporting News and Football Writers Association of America. A player who possessed the ability to shift a game's momentum with one touch of the ball was also honored as an All-American by Phil Steele and Rivals.com. The first-team All-SEC selection was the 2008 SEC Special Teams Player of the Year, in addition to being proclaimed one of Sporting News' 20 most indispensible players in 2008. The only player in conference history to amass more than 4,000 vards as a kick returner. Holds SEC career records for kick returns (229), kick return yards (4,089), yards gained per return (21.35), kickoff returns (112), kickoff return yards (2,718). Set new standards for Florida for kickoff return yards in a season (841), as well as punt return marks for returns in a career (117), yards (1,371), yards in a season (510) and in a game (155) and is tied for most punt returns for touchdown in a career (4) and in a season (2). Finished his career as a member of the winningest class in SEC history, with 48-7 record over four years.



**Brandon Spikes** LINEBACKER 2008-09

A consensus All-American, who was selected as the Chevrolet Defensive Player of the Year in 2008. Also collected All-American honors from Phil Steele, Rivals.com, and Sports Illustrated. A finalist for the Bronko Nagurski, Chuck Benarik and Dick Butkus Awards, as well as a two-time semifinalist for the Lombardi Award and quarterfinalist for the Lott Trophy. A two-year captain of the winningest class in SEC history, going 48-7 record over four years, finishing his career with 307 total tackles, 31.5 tackles-for-loss, 14 pass breakups and 6.5 sacks. The only player in Florida's history to return four interceptions for touchdowns. Garnered first team All-SEC honors from the AP, Coaches' and Sporting News polls. During the 2008 BCS Championship run, the lone upperclassman led the team in tackles (93) and was a driving force on a defense which led the SEC in many defensive categories; points per game (12.9), red zone defense (69.2%), fourth down conversions allowed (33.3%), and turnover margin (1.57). Named the 2008 SEC Defensive MVP by *The* Sporting News. Was a second-round selection in 2010 NFL Draft by the New England Patriots. As a rookie he had 61 combined tackles and an interception.



**Joe Haden** CORNERBACK 2009

The consensus All-American was named the 2009 Defensive MVP of the Year by *The Sporting News*. A first-team selection by the Associated Press, AFCA, FWAA, The Sporting News, Walter Camp, CBSSports.com, Phil Steele, CollegeFootballNews.com and Pro Football Weekly. Named to the first-team All-SEC by the Coaches, AP, *The Sporting News* and Phil Steele. Was the first true freshman to start at cornerback for Florida on opening day in 2007, starting in all 40 games he played in for the Gators. Anchored a defense which led the conference in pass defense (152.8 yards/game) during his junior season. Finished his career with 218 total

tackles, 34 pass breakups, eight interceptions and 3.5 sacks. Entered the 2010 NFL draft as a junior and was selected by the Cleveland Browns with the seventh overall pick. As a rookie for the Browns, he had 57 solo tackles and six interceptions and was named NFL Defensive Rookie of the Month in November.



**Aaron Hernandez** TIGHT END 2009

The first tight end in school history to be named an All-American, collecting honors from the AP and *Sporting News*. The first player from the SEC to be given the John Mackey Award, bestowed annually to the best collegiate tight end. Led the nation with 850 receiving yards and 68 catches by a tight end during the 2009 season, the most for his position in the SEC in over a decade. Established UF records for receptions by a tight end in a single season and in a career (111). Caught for 50-or-more yards in 14 games, accumulating 1,382 yards in three seasons as a Gator. Selected to the first-team All-SEC by the AP, Coaches' and *Sporting News* polls, as well as Phil Steele in 2009. Was a fourth-round selection in the 2010 NFL Draft by the New England Patriots. As a rookie he accumulated 563 yards receiving on 45 catches, including six touchdowns.



Maurkice Pouncey CENTER 2009

A first-team All-American selection by the Walter Camp Football Foundation, Football Writers of America Association and *The Sporting News*. Awarded the Rimington Trophy, given to the nation's best center, after the 2009 season. In 2009, collected 30 knock downs and earned a first-team All-SEC selection by the Associated Press, Coaches' and *The Sporting News*. Started at right guard as a true freshman, making 40 starts in 41 career games as a Gator. Entered the 2010 NFL Draft after his junior season and was selected 18th overall by the Pittsburgh Steelers. As a rookie he started every regular reason game and was selected to represent the AFC as a center in the pro bowl.



**Chas Henry** PUNTER 2010

A first-team All-American selected by the Associated Press (AP), Scout.com, Rivals.com, and *The Sporting News*. Awarded the Ray Guy Trophy, given to the nation's best punter, after the 2010 season. In 2010, he set a Florida single-season record with a punting average of 45.1 yards, and 16 of his 50 punts were 50 yards or more. He earned a first-team All-SEC selection by the Associated Press, Coaches and Phil Streele

## **AII-SEC**

YR	NAME	TEAM	HONORED BY	YR	NAME	TEAM	HONORED BY	YR	NAME	TEAM	HONORED BY
1933	Hal Starbuck	Second	AP	1965	Charles Casey	First	AP, UPI	1980	Cris Collinsworth	First	AP, UPI
	Welcome Shearer	Third	AP		Larry Beckman	First	AP, UPI		Chris Faulkner	First	AP, UPI
1934	Julius Brown	Second	AP		Steve Spurrier	First	AP, UPI		David Little	First	AP, UPI
	William Stark	Third	AP		Bruce Bennett	First	AP, UPI		Tim Golden	Second	AP
1935	Billy Chase	Third	AP		Larry Gagner	First	UPI		David Galloway	Second	AP
1936	Walter Mayberry	Second	AP		Barry Brown	Second	AP		Tim Groves	Second	AP
1937	Walter Mayberry	First	AP		Lynn Matthews	Second	AP		Mark Dickert	Second	AP
1938	Frank Kocsis	Third	AP	1966	Bill Carr	First	AP, UPI	1981	James Jones	First	AP, UPI
1939	Clark Goff	Third	AP		Steve Spurrier	First	AP, UPI		Brian Clark	First	AP
1940	Forrest Ferguson	Third	AP		Larry Smith	First	AP, UPI		David Galloway	First	AP, UPI
	Julius Battista	Third	AP		Richard Trapp	First	AP, UPI		Wilber Marshall	First	AP
1941	Forrest Ferguson	Second	AP		Jim Benson	First Second	UPI AP		Fernando Jackson	Second	AP
	Milton Hull	Third	AP	1967	Guy Dennis	First	AP, UPI	1000	Tony Lilly	Second	AP
1044	Tom Harrison Bobby Forbes	Third	AP AP	170/	Larry Smith	First	AP, UPI	1982	James Jones Wilber Marshall	First	AP AP, UPI
1944 1945	Jack White	Third Third	AP AP		Richard Trapp	First	AP, UPI		Dan Fike	First Second	AP, UPI AP
1945	Broughton Williams	Third	AP AP		Wayne Barfield	First	AP		Tony Lilly	Second	AP AP
1947	Bobby Forbes	Second	AP		Don Glordano	Second	AP	1983	Dwayne Dixon	First	AP, UPI
1948	Charles Hunsinger	First	AP	1968	Guy Dennis	First	UPI	1703	Phil Bromley	First	AP
1949	Charles Hunsinger	First	AP		Larry Smith	First	UPI		Wilber Marshall	First	AP, UPI
-, -,	Jimmy Kynes	Third	AP		Steve Tannen	First	UPI		Tony Lilly	First	AP
1950	Haywood Sullivan	Second	AP, UPI			Second	AP		Lomas Brown	Second	AP
	Charles LaPradd	Third	AP		Guy Dennis	Second	AP		John Hunt	Second	AP
1951	Carroll McDonald	Second	AP		Larry Smith	Second	AP		Wayne Peace	Second	AP
	Bobby Flowers	Second	AP	1969	Carlos Alvarez	First	AP, UPI		Neal Anderson	Second	AP
	Charles LaPradd	Second	AP, UPI		John Reaves	First	AP		Tim Newton	Second	AP
	Joe D'Agostino	Second	AP		David Ghesquiere Mac Steen	First First	AP UPI		Ray Criswell	Second	AP
	Haywood Sullivan	Third	AP, UPI		IVIAC SICCII	Second	AP	1984	Lomas Brown	First	AP, UPI,
1952	Charlie LaPradd	First	AP, UPI		Don Williams	Second	AP		DI-ID I	E.	Coaches
	Joe D'Agostino	First	AP, UPI		Tommy Durrance	First	UPI		Phil Bromley	First	AP, UPI,
	Rick Casares	Second	AP, UPI		,	Second	AP		Tim No	E:	Coaches
	Charles Ware Dewayne Douglas	Second Third	AP AP		Steve Tannen	Second	AP		Tim Newton	First	AP, UPI, Coaches
	Buford Long	Third	AP, UPI	1970	Jim Yancey	First	AP		Alonzo Johnson	First	AP, UPI,
	Arlen Jumper	Third	AP		Jack Youngblood	First	AP, UPI		7 HOHZO JOHNSON	11130	Coaches
1953	Joe D'Agostino	First	UPI	1971	Carlos Alvarez	Second	AP		Crawford Ker	Second	AP
	,	Second	AP		Fred Abbott	Second	AP		Jeff Zimmerman	Second	AP
	Dan Hunter	Third	AP	1072	John Reaves	Second	APLIBI		Kerwin Bell	Second	AP
1954	Mal Hammack	Second	AP	1972	Nat Moore Fred Abbott	First First	AP, UPI AP, UPI		Neal Anderson	Second	AP
	Steve DeLaTorre	Third	AP, UPI		Paul Parker	Second	AP		John L. Williams	Second	AP
	Ray Brown	Third	AP		Ricky Browne	Second	AP	1985	Jeff Zimmerman	First	AP, UPI,
1055	Jackie Simpson	Third	UPI		Jim Revels	Second	AP		77 · D II	E.	Coaches
1955	Steve DeLaTorre	First Third	AP, UPI AP, UPI	1973	Ricky Browne	First	AP		Kerwin Bell Neal Anderson	First First	AP, UPI AP, UPI
1956	Jackie Simpson John Barrow	First	AP, UPI		Ralph Ortega	First	AP, UPI		Alonzo Johnson	First	AP, UPI,
1//0	Jackie Simpson	Second	UPI		Jim Revels	First	AP		7 HOHZO JOHNSON	11130	Coaches
	Jimmy Rountree	Third	AP		Lee McGriff	Second	AP		John L. Williams	Second	AP
1957	Jimmy Rountree	First	AP		Burton Lawless	Second	AP AP		Keith Williams	Second	AP
	* *	Second	UPI		Jimmy Ray Stephens David Hitchcock	Second Second	AP		Jarvis Williams	Second	AP
	Charlie Mitchell	Second	AP, UPI	1974		First	AP, UPI	1986	Ricky Nattiel	First	AP, UPI,
	Dan Pelham	Second	UPI	17/1	Glenn Cameron	First	AP			_	Coaches
1050	Don Fleming	Third	AP		Preston Kendrick	First	UPI		Keith Williams	First	AP, UPI
1958	Don Fleming	First	AP, UPI		Ralph Ortega	First	UPI		Clifford Charlton	First	AP Carabas
	Val Heckman Dave Hudson	First Third	AP, UPI AP			Second	AP		Adrian White Jarvis Williams	First First	AP, Coaches UPI, Coaches
1959	Dave Hudson	First	UPI		Randy Talbot	First	UPI		Jaivis Williams	Second	AP
1///	Dave Hudson	Third	AP		Burton Lawless Paul Parker	Second Second	AP AP		Jeff Zimmerman	First	UPI, Coaches
	Danny Royal	Third	AP		Wayne Fields		AP AP		,	Second	AP
1960	Vic Miranda	First	AP, UPI	1975	Mike Williams	Second First	AP, UPI		Kerwin Bell	Second	AP
	Pat Patchen	First	UPI	1//3	Jimmy DuBose	First	AP, UPI	1987	Emmitt Smith	First	AP, UPI,
		Second	AP		David Posey	First	AP				Coaches
	Larry Libertore	Second	AP, UPI		Sammy Green	First	AP, UPI		Rhondy Weston	First	AP
	Jim Beaver	Third	AP		Gerald Loper	Second	AP		Clifford Charlton	First	AP, UPI
1071	Don Goodman	Third	AP, UPI		Robbie Moore	Second	AP		Louis Oliver	First	AP, UPI
1961	Jim Beaver	Second	UPI		Don Gaffney	Second	AP		Jeff Roth	First	UPI
	Don Goodman	Third Third	AP AP, UPI		Darrell Carpenter	Second	AP		David Williams Jarvis Williams	Second Second	AP AP
1962	Larry Dupree	First	AP, UPI	1076	Henry Davis	Second	AP AD	1988	David Williams	First	AP, UPI,
1702	Frank Lasky	Second	AP AP	1976	Wes Chandler Alvin Cowans	First First	AP UPI	1,00	Zaria wimanis	1 1131	Coaches
	Anton Peters	Second	UPI		7 HVIII COWAIIS	Second	AP		Emmitt Smith	First	AP, UPI,
	Sam Holland	Third	AP		Jimmy Stephens	Second	AP				Coaches
1962	Larry Travis	Third	AP, UPI		David Forrester	Second	AP		Trace Armstrong	First	AP, UPI,
	Lindy Infante	Third	AP		Robbie Moore	Second	AP		Ü		Coaches
1963	Larry Dupree	First	AP, UPI		Darrell Carpenter	Second	AP		Louis Oliver	First	AP, UPI,
	Dennis Murphy	Second	AP	1977	Wes Chandler	First	AP, UPI			-	Coaches
	7 1 77	Third	UPI		Scott Hutchinson	First	AP, UPI		Jeff Roth	First	Coaches
1064	Jack Katz	Third	UPI		Scot Brantley	First	AP, UPI		John David Francis	Second	AP
1964	Charley Casey	First	AP		Tony Green	First	UPI	1000	Rhondy Weston	Second	AP
	Larry Gagner	Second First	UPI AP		Berj Yepremian	Second Second	AP AP	1989	Emmitt Smith	First	AP, UPI, Coaches
	Bill Richbourg	First	AP AP		Charlie Williams	Second	AP AP		Richard Fain	First	AP, Coaches
	Bruce Bennett	First	AP	1978	Cris Collinsworth	First	AP, UPI		Huey Richardson	First	UPI,
	Larry Dupree	First	UPI	_,, 3	Berj Yepremian	First	AP		,	- 1100	Coaches
		Second	AP		Scot Brantley	First	AP, UPI			Second	AP
	Lynn Matthews	Second	AP		Don Swafford	Second	AP		John Durden	First	Coaches
	Állen Trammell	Second	AP		Michael Dupree	Second	AP			Second	AP
	Dennis Murphy	Third	UPI		David Little	Second	AP				
	Bill Richbourg	Third	UPI	1979	Cris Collinsworth	First	AP, UPI				
	Steve Spurrier	Third	UPI		David Little	Second	AP				

YR	NAME	TEAM	HONORED BY	YR	NAME	TEAM	HONORED BY	YR	NAME	TEAM	HONORED BY
1990	Kirk Kirkpatrick	First	AP, Coaches	1997	Ed Chester	Second	AP	2004	Matt Leach	Honorable	AD
	Shane Matthews	First	AP, UPI, Coaches	con't 1998	Johnny Rutledge Travis McGriff	Second First	AP AP, Coaches	con't	Chris Leak	Mention Second	AP AP
	Huey Richardson	First	AP, UPI,		Reggie McGrew	First	AP, Coaches		Mo Mitchell	First	Coaches AP
	Will White	First	Coaches AP, UPI,		Jevon Kearse Zach Piller	First First	AP, Coaches Coaches		O.J. Small	Second Second	AP, Coaches
	Richard Fain	First	Coaches AP, Coaches		Johnny Rutledge Teako Brown	First First	Coaches Coaches		Eric Wilbur	Honorable Mention	AP
	Tim Paulk	First	UPI		reako biowii	Second	AP	2005	Chad Jackson	First	AP
	Cal Dixon Godfrey Myles	First First	UPI Coaches		Tony George Zach Piller	First Second	Coaches AP		Mike Degory	Second First	Coaches AP, Coaches
	, ,	Second	AP		Ed Chester	Second	AP, Coaches		Dee Webb	First	AP
	Ernie Mills	First Second	UPI AP		Willie Cohens Mike Peterson	Second Second	AP AP, Coaches		Randy Hand	Second Second	Coaches AP, Coaches
	Chris Bromley	Second	AP	1000	Johnny Rutledge	Second	AP		Chris Leak	Second	AP
	Mark Murray Brad Culpepper	Second Second	AP AP	1999	Darrell Jackson Jeff Chandler	First First	AP, Coaches AP, Coaches		Chris Hetland Jeremy Mincey	Second Second	AP, Coaches AP
1001	Tim Paulk Hesham Ismail	Second	AP AP, Coaches		Bo Carroll Alex Brown	First First	AP			Second	Coaches AP
1991	Cal Dixon	First First	AP, Coaches AP, Coaches		Cooper Carlisle	First	AP, Coaches Coaches		Marcus Thomas	Honorable Mention	Ar
	Shane Matthews Brad Culpepper	First First	AP, Coaches AP, Coaches		Kenyatta Walker	Second Second	AP AP, Coaches	2006	Dallas Baker Earl Everett	First First	Coaches Coaches
	Tony McCoy	First	AP		Cheston Blackshear	Second	AP, Coaches			Second	AP
	Will White Shane Edge	First First	AP, Coaches AP, Coaches	2000	Gerard Warren Jabar Gaffney	Second First	AP, Coaches AP, Coaches		Ray McDonald Reggie Nelson	First First	Coaches AP, Coaches
	Arden Czyzewski	First	Coaches	2000	Kenvatta Walker	First	AP, Coaches		Steve Rissler	First	Coaches
	Tim Paulk	Second First	AP Coaches		Lito Sheppard Todd Johnson	First First	AP, Coaches AP		Ryan Smith	First Second	AP Coaches
	Ephesians Bartley	First	Coaches		Alex Brown	First	Coaches		Derrick Harvey	Second	Coaches
	Errict Rhett	Second First	AP AP		Mike Pearson	Second First	AP Coaches		Chris Leak Drew Miller	Second Second	Coaches Coaches
	Willie Jackson Mark White	Second Second	AP AP		Rex Grossman	Second Second	AP AP		Brandon Siler Phil Trautwein	Second Second	AP, Coaches Coaches
1992	Willie Jackson	First	AP, Coaches		Jeff Chandler	Second	AP, Coaches	2007	Percy Harvin	First	AP
	Shane Matthews Carlton Miles	First First	AP, Coaches AP	2001	Gerard Warren Jabar Gaffney	Second First	AP, Coaches AP, Coaches		Brandon Spikes	Second First	Coaches AP, Coaches
		Second	Coaches	2001	Mike Pearson	First	AP, Coaches		Tim Tebow	First	AP, Coaches
	Will White	First Second	Coaches AP		Rex Grossman Jeff Chandler	First First	AP, Coaches AP		Derrick Harvey	Second Honorable	Coaches AP
	Jim Watson	Second	AP		·	Second	Coaches		Carta	Mention	AD C 1
	Errict Rhett Kevin Carter	Second Second	AP AP		Alex Brown Andra Davis	First First	AP, Coaches AP		Cornelius Ingram Brandon James	Second Second	AP, Coaches AP, Coaches
1993	Reggie Green Jim Watson	First First	AP, Coaches AP		Lito Sheppard	Second First	Coaches AP, Coaches		Carlton Medder Drew Miller	Second Honorable	Coaches AP
	Errict Rhett	First	AP, Coaches		Todd Johnson	First	AP			Mention	
	William Gaines Jack Jackson	First Second	AP, Coaches AP, Coaches		Zac Zedalis	Second First	Coaches Coaches	2008	Jim Tartt Ahmad Black	Second Second	Coaches Coaches
	Jason Odom	Second	AP, Coaches			Second	AP	2000	Tannag Dawk	Honorable	
1994	Shayne Edge Jack Jackson	Second First	AP, Coaches AP, Coaches		Reche Caldwell Earnest Graham	Second Second	AP, Coaches AP		Jermaine Cunningham	Mention Second	AP AP
	Jason Odom	First	AP, Coaches	2002	Ian Scott	Second	AP Constant		Carlos Dunlap Joe Haden	Second	AP Ch
	Judd Davis	First Second	AP Coaches	2002	Taylor Jacobs Keiwan Ratliff	First First	AP, Coaches AP		Percy Harvin	Second First	AP, Coaches AP (All-Purpose)
	Kevin Carter Ellis Johnson	First First	AP, Coaches AP, Coaches		Bam Hardmon	Second Second	Coaches AP			Second	Coaches AP (WR)
	Larry Kennedy	First	Coaches		Duni Tundinon	Honorable			Chas Henry	Second	Coaches
	Ben Hanks	First Second	Coaches AP		Todd Johnson	Mention Second	Coaches AP, Coaches		Brandon James	First Honorable	Coaches
	Shayne Edge	Second	AP, Coaches		Rex Grossman	Second	Coaches		I DL :	Mention	AP
1995	Dexter Daniels Chris Doering	Second First	Coaches AP, Coaches		Guss Scott Ian Scott	Second Second	Coaches AP		Jonathan Phillips	Honorable Mention	AP
	Jason Odom Reggie Green	First First	AP, Coaches AP, Coaches		Shannon Snell Aaron Walker	Second Second	Coaches AP, Coaches		Maurkice Pouncey	Honorable Mention	AP
	Danny Wuerffel	First	AP		David Jorgensen	Honorable			Mike Pouncey	Second	Coaches
	Mark Campbell	Second First	Coaches AP, Coaches		Clint Mitchell	Mention Honorable	Coaches			Honorable Mention	AP
	Ben Hanks	First	AP, Coaches		Mike Nattiel	Mention	Coaches		Brandon Spikes	First	AP, Coaches AP, Coaches
	Lawrence Wright Dexter Daniels	First First	AP, Coaches Coaches			Honorable Mention	Coaches		Tim Tebow Phil Trautwein	First First	AP, Coaches AP, Coaches
	Anthone Lott	Second First	AP Coaches		Shannon Snell	Honorable Mention	Coaches		Jason Watkins	Honorable Mention	AP
		Second	AP		Max Starks	Honorable		2009	Ahmad Black	Honorable	
	Ike Hilliard Donnie Young	Second Second	AP, Coaches AP, Coaches	2003	Keiwan Ratliff	Mention First	Coaches AP, Coaches		Riley Cooper	Mention Second	AP AP
1996	Donnie Young Jeff Mitchell	First First	AP, Coaches AP, Coaches	-	Ben Troupe Channing Crowder	First First	AP, Coaches AP		Jermaine Cunningham Carlos Dunlap	Second First	AP, Coaches AP, Coaches
	Reidel Anthony	First	AP, Coaches		Ü	Second	Coaches		Joe Haden	First	AP, Coaches
	Danny Wuerffel Ed Chester	First First	AP, Coaches AP, Coaches		Max Starks	First Second	Coaches AP		Chas Henry Aaron Hernandez	Second First	AP AP, Coaches
	James Bates	First	AP, Coaches		Daryl Dixon	Second	Coaches		Maurkice Pouncey	First	AP, Coaches,
	Anthone Lott Lawrence Wright	First First	AP, Coaches AP, Coaches		Bobby McCray Guss Scott	Second Second	AP, Coaches AP		Mike Pouncey	First	Sporting News AP, Coaches
	Fred Weary	First	Coaches		Eric Wilbur	Second	AP		Brandon Spikes	First	Coaches
	Ike Hilliard	Second First	AP Coaches		Mike Degory	Second Honorable	Coaches		Ryan Stamper	Second Second	AP Coaches
1997	Jacquez Green	Second First	AP AP, Coaches	2004	Earl Everett	Mention Second	AP Coaches	2010	Tim Tebow Ahmad Black	First First	AP, Coaches AP, Coaches
199/	Fred Taylor	First	AP, Coaches	2004	Channing Crowder	First	Coaches	2010	Chas Henry	First	AP, Coaches
	Mike Moten Fred Weary	First First	AP, Coaches AP, Coaches		Mike Degory	Second Second	AP AP, Coaches		Janoris Jenkins	First Second	AP Coaches
	Teako Brown	First	AP		Ciatrick Fason	First	AP		Mike Pouncey	Second	AP
	Jevon Kearse	Second First	Coaches Coaches		Jarvis Herring	Second Honorable	Coaches				
		Second	AP		ŭ	Mention	AP				

## **All-Time SEC Players of the Week**

1005	6 27	W + D H ( 0° )	1006	4 21	E 107 (1.6.)	2006	C 11	D II : (6 1
1985	Sept. 27	Kerwin Bell (offense)	1996	Aug. 31	Fred Weary (defense)	2006	Sept. 11	Percy Harvin (freshman)
	Oct. 4	Alonzo Johnson (defense)		Sept. 21	Danny Wuerffel (offense)		Sept. 18	Earl Everett (defense)
	Nov. 2	Alonzo Johnson (defense)		Sept. 28	Jacquez Green (offense)		Oct. 2	Reggie Nelson (defense)
1986	Aug. 30	Kerwin Bell (offense)		Oct. 5	Danny Wuerffel (offense)		Oct. 9	Tim Tebow (freshman)
	Nov.1	Kerwin Bell (offense),		Oct. 19	Danny Wuerffel (offense)		_	Eric Wilbur (special teams)
		Keith Williams (defense)	1997	Sept. 6	Doug Johnson (offense)		Oct. 30	Ray McDonald (defensive lineman)
	Nov. 8	Clifford Charlton (defense)		Sept. 20	Tony George (defense)		Nov. 6	Jarvis Moss (defensive lineman)
1987	Sept. 19	Emmitt Smith (offense),		Sept. 27	Fred Weary (defense)		Nov. 13	Jarvis Moss (special teams)
		Louis Oliver (defense)		Oct. 18	Mike Peterson (defense)		Nov. 20	Riley Cooper (freshman)
1988	Sept. 24	Emmitt Smith (offense)		Nov. 15	Fred Taylor (offense)		Nov. 27	Chris Leak (offense)
	Oct. 1	Richard Fain (defense)		Nov. 22	Ed Chester (defense)	2007	Sept. 17	Tim Tebow (offense)
1989	Sept. 23	Emmitt Smith (offense),	1998	Oct. 10	Travis McGriff (offense)		Sept. 24	Tim Tebow (offense)
		Harvey Thomas (defense)		Oct. 17	Teako Brown (defense)		Nov. 12	Tim Tebow (offense)
	Oct. 7	Huey Richardson (defense)		Oct. 31	Tony George (defense)		Nov. 26	Drew Miller (offensive lineman)
	Oct. 14	Emmitt Smith (co-offense)	1999	Sept. 4	Shaun Ellis (defense)	2008	Sept. 1	Brandon James (special teams)
	Oct.21	Emmitt Smith (co-offense)		Sept. 18	Alex Brown (defense)		Sept. 8	Jermaine Cunningham
1990	Sept.15	Will White (defense)		Oct. 30	Alex Brown (defense)		1	(defensive lineman)
	Nov. 3	Ephesians Bartley (co-defense),	2000	Sept. 16	Jesse Palmer (offense)		Sept. 22	Brandon James (special teams)
		Huey Richardson (co-defense)		Oct. 14	Rex Grossman (offense)		Oct. 6	Jeff Demps (freshman)
	Nov. 10	Shane Matthews (offense),		Nov. 9	Jabar Gaffney (offense)			Maurkice Pouncey
		Tim Paulk (defense)	2001	Sept. 1	Rex Grossman (offense)			(offensive lineman)
	Nov. 17	Shane Matthews (offense)		Sept. 22	Robert Gillespie (offense)		Oct. 13	Brandon Spikes (defense)
1991	Sept. 7	Shane Matthews (offense)		Oct. 6	Alex Brown (defense)		Oct. 27	Jeff Demps (special teams)
	Sept. 14	Errict Rhett (offense)		Oct. 27	Rex Grossman (offense)		Nov. 3	Joe Haden (defense)
	Sept. 28	Brad Culpepper (defense)		Nov. 10	Andra Davis (defense)		Nov. 10	Tim Tebow (offense)
	Oct. 12	Larry Kennedy (defense)	2002	Sept. 21	Rex Grossman (offense)		Nov. 17	Percy Harvin (offense)
	Nov. 2	Willie Jackson (offense),		Sept. 28	Keiwan Ratliff (defense)		1101117	Jermaine Cunningham (defense)
		Tim Paulk (defense)		Nov. 2	Guss Scott (defense)		Nov. 24	Chris Rainey (freshman)
	Nov. 9	Shane Matthews (offense)	2003	Sept. 27	Johnny Lamar (defense)		Dec. 1	Tim Tebow (offense)
	Nov. 30	Darren Mickell (co-defense),		Oct. 11	Matt Leach (special teams)		200. 1	Carlos Dunlap (defensive lineman)
		Harvey Thomas (co-defense)		Oct. 18	Keiwan Ratliff (defense)	2009	Sept. 5	Brandon James (co-special teams)
1992	Sept. 12	Errict Rhett (offense)		Nov. 1	Matt Leach (special teams)	_00)	Sep. 12	Tim Tebow (offense)
	Oct. 31	Shane Matthews (offense)	2004	Sept. 25	Ciatrick Fason (offense)		Sept. 26	Marcus Gilbert (offensive lineman)
	Nov. 7	Carlton Miles (defense)		Oct. 2	Chris Leak (offense)		Oct. 17	Caleb Sturgis (special teams)
	Nov. 21	Shane Matthews (defense)		Nov. 13	Chris Leak (offense)		Nov. 7	Chas Henry (special teams)
1993	Oct. 2	Danny Wuerffel (offense)		Nov. 20	Ray McDonald (defense)		Nov. 16	Joe Haden (defense)
	Oct. 30	Errict Rhett (offense)	2005	Sept. 1-5	Chris Hetland (special teams)		Nov. 28	Tim Tebow (offense)
	Nov. 6	Terry Dean (offense)		Sept. 17	Chris Hetland (special teams)		Nov. 28	Mike Pouncey (offensive lineman)
1994	Oct. 1	Kevin Carter (defense)		Sept. 24	Mike Degory (offensive lineman)	2010	Sept. 4	Jaye Howard (defensive lineman)
	Nov. 12	Anthone Lott (defense)		Oct. 8	Jeremy Mincey (defensive lineman)	2010	Sept. 11	Jeff Demps (special teams)
1995	Sept. 9	Anthone Lott (defense)		Oct. 29	Drew Miller (offensive lineman)		зері. 11	Mike Pouncey (offensive lineman)
	Sept. 16	Danny Wuerffel (offense)			Jeremy Mincey (defensive lineman)		Copt 10	Jelani Jenkins (freshman)
	Oct. 14	Danny Wuerffel (offense)		Nov. 5	Chris Leak (offense)		Sept. 18	
	Oct. 28	Lawrence Wright (defense)			Markus Manson (freshman)		Sept. 25 Oct. 30	Trey Burton (freshman)
	Nov. 11	Mark Campbell (defense)		Nov. 25-26	Jarvis Herring (defense)		Oct. 50	Trey Burton (freshman)
	Nov. 18	Chris Doering (offense)			Randy Hand (offensive lineman)		NT. O	Chas Henry (special teams)
	Nov. 25	Danny Wuerffel (offense)					Nov. 8	Chris Rainey (special teams)

## **All-Star Games**

## **East-West Shrine Game**

(San Francisco, Palo Alto)

1925 – Edgar Jones, HB 1971 – John Reaves, QB Mike Rich, RB 1977 – Wes Chandler, WR 1980 – David Little, LB

1983 – Wayne Peace, QB 1984 – Crawford Ker, OT 1985 – Patrick Miller, OLB 1988 – Rhondy Weston, DT Louis Oliver, FS

David Williams, OT 1989 – Cedric Smith, FB John Durden, OT

1990 – Godfrey Myles, OLB 1991 – Brad Culpepper, DT Ephesians Bartley, OLB Cal Dixon, C

1992 – Will White, FS 1993 – Harrison Houston, WR

Willie Jackson, WR Errict Rhett, RB 1994 – Larry Kennedy, DB Ellis Johnson, DT

1995 – Mark Campbell, DL Chris Doering, WR

1999 – Cooper Carlisle, OT Doug Johnson, QB 2000 – Jeff Chandler, PK 2003 – Shannon Snell, OG 2005 – Vernell Brown, DB

Randy Hand, OL 2006 – Dallas Baker, WR Steven Harris, DE Chris Leak, QB 2007 – Drew Miller, OL

### Florida All-Star Gridiron Classic

(Orlando)

1998 – Tim Beauchamp, DE Teako Brown, DB Willie Cohen, DE Travis McGriff, WR 1999 – Cheston Blackshear, OG

1999 – Cheston Blackshear, O Cooper Carlisle, OT Doug Johnson, QB Keith Kelsey, LB Erron Kinney, TE 2000 – Bo Carroll, RB

2000 – Bo Carroll, ŔB Derrick Chambers, DT Rod Frasier, FB Buck Gurley, DT Jesse Palmer, QB

Alex Willis, WR 2001 – Bennie Alexander, DB Travis Carroll, LB Robert Gillespie, RB Tommy Moody, OL Zac Zedalis, OL

2002 – Bam Hardmon, LB Marcus Oquendo-Johnson, DE

2003 – Ran Carthon, RB Kelvin Kight, WR Darrell Lee, DE Carlos Perez, WR

2004 – Cory Bailey, DB Matt Leach, PK Mo Mitchell, OL O.J. Small, WR

### North-South Shrine Game

(Miami)

1948 – John Gilbert, C 1949 – Vic Vaccaro, QB 1950 – Angus Williams, QB 1951 – Floyd Huggins, FB Don Brown, E Carroll McDonald, C

1953 – Don Hunter, T Joe D'Agostino, T 1954 – Arch Cassidy, T 1955 – Ray Brown, E Steve DelaTorre, C

1956 – Jackie Simpson, HB Joe Brodsky, FB John Barrow, G 1957 – Jimmy Roundtree, HB

Dan Pelham, E Charlie Mitchell, T 1959 – Jack Westbrook, HB

Dan Edgington, E 1961 – Don Goodman, FB 1963 – Russ Brown, E Haygood Clarke Frank Lasky, T

Jack Katz, G 1964 – Larry Dupree, FB Sid MacLean, T Dennis Murphy, T 1967 – Don Giordano, LB

1967 – Don Giordano, Ll 1968 – Larry Rentz, QB Guy Dennis, OL 1971 – Tommy Durrance, RB Jim Yancey, TE

2009 – Ryan Stamper, LB 2010 – Justin Trattou, DE

### **Hula Bowl**

(Honolulu)

1966 – Steve Spurrier, QB 1967 – Dick Trapp, HB 1971 – Mike Kelley, LB 1980 – Tim Groves, DB 1981 – David Galloway, DL 1982 – James Jones, FB Chris Faulkner, TE 1983 – Wilber Marshall, LB

1983 – Wilber Marshall, LB 1984 – Lomas Brown, OT Lorenzo Hampton, RB

1985 – Leon Pennington, LB 1986 – Ricky Nattiel, WR 1987 – Clifford Charlton, OLB Jarvis Williams, DB

1988 – Louis Oliver, FS Trace Armstrong, DT 1990 – Huey Richardson, DE

Richard Fain, DB 1991 – Brad Culpepper, DT Cal Dixon, C Tim Paulk, ILB

1992 – Shane Matthews, QB 1993 – Willie Jackson, WR 1994 – Terry Dean, QB

1994 – Terry Dean, QB Judd Davis, PK Kevin Carter, DE Ellis Johnson, DT Larry Kennedy, DB Jack Jackson, WR 1995 – Mark Campbell, DL Jason Odom, OT

1996 – Jeff Mitchell, C Danny Wuerffel, QB Donnie Young, OG

Donnie Young, OG 2001 – Jeff Chandler, PK Alex Brown, DE Andra Davis, LB Tommy Moody, OL Zac Zedalis, OL

Zac Zedalis, OL 2002 – Taylor Jacobs, WR Tron LaFavor, DT Mike Nattiel, LB

Aaron Walker, TE 2003 – Darrell Lee, DE 2005 – Jeremy Mincey, DE

2005 – Jeremy Mincey, DE 2006 – Joe Cohen, DE Reggie Lewis, CB Steve Rissler, OL

### Senior Bowl

(Mobile)

1949 – Charlie Hunsinger, HB Jim Kynes, C 1951 – Jim French, E 1955 – Steve Dela Torre, C 1956 – John Barrow, G

1956 – John Barrow, G 1957 – Jimmy Roundtree, HB Charlie Mitchell, G

Charlie Mitchell, G 1958 – Vel Heckman, T 2009 – Riley Cooper, WR

Tim Tebow, QB 2010 – Ahmad Black, S Marcus Gilbert, T Chas Henry, P Mike Pouncey, C

## **SEC Academic Honor Roll**

- 1954 Bob Davis, HB
- 1960 Pat Patchen, E.
- 1962 Larry Travis, G
- 1963 Jack Katz, G
- 1964 Bill Richbourg, G
- 1965 Charles Casev, E; John Whatley, T
- 1966 Jack Coons, E; Jim Benson, G; Doug Splane, T; Graham McKeel, FB; Paige Cutcliffe, T
- 1967 Jack Coons, TE; Graham McKeel, FB
- 1969 Carlos Alvarez, E. Mac Steen, T.
- 1970 Carlos Alvarez, SE
- 1971 Carlos Alvarez, SE; Jim Yancey, TE
- 1972 Fred Abbott, LB; Buster Morrison, P
- 1973 Vince Kendrick, FB; Jim Revels, HB
- 1974 Jimmy Kynes, C; Buster Morrison, P
- 1975 Gerald Loper, G
- 1976 David Posey, PK; Darrell Carpenter, T
- 1977 Wes Chandler, WR; Melvin Flournoy, T
- 1978 Cris Collinsworth, WR; Joe Voor, DE; Jim Subers, OG
- 1980 Jim Subers, OG; Cris Collinsworth, WR; Spencer Jackson, WR; John Redmond, C; Dan Plonk, OG
- 1981 Wayne Peace, QB; Bee Lang, WR; Spencer Jackson, WR; Dan Plonk, OG; Brian Clark, PK; Vito McKeever, DB; Robin Fisher, NG
- 1982 Wayne Peace, QB; Dan Plonk, OL; Jon Moyle, OL
- 1983 Gary Rolle, WR; Jon Moyle, OL; Neal Anderson, RB; Bruce Vaughan, DB
- 1984 Ricky Nattiel, WR; Bill Nelson, LB; Chris Perkins, PK; Gary Rolle, WR; Scott Trimble, OT; Bret Wiechmann, WR
- 1985 Bret Wiechmann, WR; Rowland Cummings, OLB
- 1986 Bret Wiechmann, WR; Walter Byrd, OLB; Ricky Nattiel, WR; Joey Nicoletto, LB; John Spierto, DB; Robert Lasky, DT
- 1987 Louis Oliver, DB; Huey Richardson, OLB; Cedric Smith, FB; Charlie Wright, OG; Joe Vorwerk, OLB; Dale Cole, OG; Doug Evans, DT; Richard Fain, DB; Joey Nicoletto, ILB; Chris Birch, OG
- 1988 Owen Bartruff, OLB; Louis Oliver, FS; Tony Leon, DB; Jeff Roth, MG; John Spierto, DB; Charlie Wright, OG; Cedric Smith, FB; Huey Richardson, OLB; Herbert Perry, QB; Brad Culpepper, MG; Cal Dixon, OL
- 1989 Brad Culpepper, MG; Cal Dixon, C; John Durden, OT; John David Francis, PK; Huey Richardson, OLB; Cedric Smith, FB; Chuck Wabbersen, RB
- 1990 Mike Brown, DB; Michel Cohen, QB; Brad Culpepper, DT; Cal Dixon, C; Jerry Odom, ILB; Huey Richardson, DE; Cornell Tinner, OLB; Chuck Wabbersen, RB
- 1991 Chris Bilkie, FB; Norm Bolduc, WR; Michael Cohen, QB; Brad Culpepper, DT; Terry Dean, QB; Steve Dee, DT; Cal Dixon, C; Jim Franklin, TE; Michael Gilmore, DB; Matt Hurbanis, ILB; Kris Lay, DB; David Swain, OG
- 1992 Chris Bilkie, FB; Michel Cohen, QB; Kendall Cook, PK; Terry Dean, QB; Michael Gilmore, DB; Earl Higgs, RB; Jeremy Kennedy, TE; Matt Kochevar, DB; Ron Perez, P; David Swain, OG; Brian White, PK
- 1993 James Bates, ILB; Chris Bilkie, FB; Judd Davis, PK; Terry Dean, QB; Michael Gilmore, DB; Jeff Mitchell, OG; David Nabavi, WR; Jason Odom, OT; David Swain, C; Adam Whitehurst, QB; Lawrence Wright, DB; Danny Wuerffel, QB
- 1994 James Bates, ILB; Chris Bilkie, FB; Dexter Daniels, ILB; Jason Dean, WR; Terry Dean, QB; Chris Doering, WR; Bart Edmiston, PK; Jerome Evans, FB; Michael Gilmore, DB; Kevin Johnson, C; Brian Kovack, ILB; Jeff Mitchell, OG; David Nabavi, WR; Jason Odom, OT; Scott Perry, DE; David Swain, C; Lawrence Wright, DB; Danny Wuerffel, QB; Jon Xynidis, DB
- 1995 Noah Brindise, QB; Bart Edmiston, PK; Jerome Evans, FB; Mike Jackson, DE; Terry Jackson, TB; Kevin Johnson, C; Brian Kovack, ILB; Anthone Lott, CB; Jeff Mitchell, OG; David Nabavi, WR; Scott Perry, DE; Lawrence Wright, DB; Danny Wuerffel, QB; Jon Xynidis, DB
- 1996 Tremayne Allen, TE; Noah Brindise, QB; Cooper Carlisle, OT; Bart Edmiston, PK; Jerome Evans, FB; Demetric Jackson, DB; Terry Jackson, RB; Erron Kinney, TE; Jeff Mitchell, C; David Nabavi, WR; Jason Perry, LB; Brian Schottenheimer, QB; Lawrence Wright, DB; Danny Wuerffel, QB; Jon Xynidis, DB; Billy Young, QB
- 1997 Ian Alestock, RB; Scott Bryan, OT; Cooper Carlisle, OT; Collins Cooper, PK; Fred Hagberg, DT; Terry Jackson, RB; Ryan Kalich, OG; Matthew Kelley, LB; Shad Latson, DT; Matt McCoun, DB; Jason Perry, LB; Fred Weary, DB; Jon Xynidis, DB
- 1998 Cooper Carlisle, OT; David Dominquez, LB; Michael Holt, WR; Darrell Jackson, WR; Terry Jackson, RB; Ryan Kalich, OG; Erron Kinney, TE; Shad Latson, DE; Marquand Manuel, SS; Matt McCoun, SS; Travis McGriff, WR; Jesse Palmer, QB; Larry Richart, QB; Rob Roberts, FB; Nick Schiralli, WR; TJ. Truxon, RB; Scott Wise, LS; Billy Young, QB; Michael Younkin, LS

- 1999 Cooper Carlisle, OG; Robert Gillespie, RB; Russ Gravlee, DE; Darrell Jackson, WR; Eric Jonsson, FB; Ryan Kalich, OG; Demetrius Lewis, DB; Marquand Manuel, DB; Matt McCoun, DB; Jesse Palmer, QB; Mike Pearson, OT; Paul Richmond, PK; Rob Roberts, FB; Nick Schiralli, WR; T.J. Truxon, FB; Aaron Walker, TE; Kenyatta Walker, OT; David Wasielewski, P; Kirk Wells, TE; Billy Young, QB
- 2000 Byron Hardmon, LB; Brian Haugabrook, WR; Tron LaFavor, DT; Marquand Manuel, DB; Matt McCoun, DB; Kevin McKinnon, QB; Jesse Palmer, QB; Mike Pearson, OT; Rob Roberts, TE; Chris Stephens, QB; Matt Walker, DB; Kirk Wells, TE; Wes Worthington, LB
- 2001 Casey Conner, WR; Robert Gillespie, WR; Bam Hardmon, LB; Danny Heard, WR; David Jorgensen, G; Tron LaFavor, DT; Marquand Manuel, FS; Mike Pearson, OT; Rob Roberts, FB; Aaron Walker, TE; Kirk Wells, TE; Zac Zedalis, C
- 2002 Casey Conner, WR; Mike Degory, C; Daryl Dixon, FL; Robert Gillespie, TB; Byron Hardmon, LB; Daniel Heard, WR; Todd Johnson, FS; Jonathan Lively, C/LS; Marquand Manuel, SS; Todd McCullough, LB; Mike Pearson, OT; Matt Piotrowicz, PK/P; Rob Roberts, FB; Ian Scott, DT; Brendt Talcott, PK; Kirk Wells, TE
- 2003 Steven Bell, OT; Vernell Brown, WR; Hunter Cain, TE; Andre Caldwell, WR; Shane Cimcock, LB; Casey Conner, WR; Channing Crowder, LB; Mike Degory, C; Earl Everett, LB; Tyler Guettler, RB; Doug Guziec, LB; Chris Hetland, K; Terrence Holmes, DB; Patrick Kelley, RB; Matt Kynes, QB; Billy Latsko, FB; Chris Leak, QB; Jonathan Lively, LS; Todd McCullough, LB; Ray McDonald, DT; Kyle Morgan, WR; Sean Morton, P; Eric Nappy, K Jlames Newmeyer, WR; Matt Piotrowicz, K; Alik Scott, LB; Brendt Talcott, K; Marcus Thomas, DL; Eric Wilbur, P
- 2004 Zephrin Augustine, FS; Vernell Brown, DB; Darrell Carpenter, TE; Deshawn Carter, CB; Shane Cimock, LB; Mike Degory, C; Gavin Dickey, QB; Nick Fleming, P; Otto Graham, TE; Tyler Guettler, RB; Tim Higgins, WR; Terrence Holmes, DB; Matt Kynes, QB; Billy Latsko, FB; Chris Leak, QB; Jonathan Lively, LS; Todd McCullough, LB; Kyle Morgan, WR; Eric Nappy, K; James Newmeyer, WR; Jay Patella, LS; Matt Piotrowicz, K; Steve Rissler, OL; Alik Scott, FB; James Stone, OL; Eric Wilbur, P
- 2005 Alvin Butler, LB; Lance Butler, OL; Shane Cimock, LB; Mike Degory, OL; Otto Graham, TE; Tim Higgins, WR; Terrence Holmes, S; Cornelius Ingram, QB; Kyle Jackson, S; Matt Kynes, QB; Billy Latsko, LB; Chris Leak, QB; Markus Manson, RB; Kyle Morgan, WR; Eric Nappy, K; James Newmeyer, WR; Doug Pokorny, OL; Steve Rissler, OL; Brandon Siler, LB; James Smith, LS; Phil Trautwein, OL; Joey Viscusi, LB

- 2006 Cam Brewer, WR; Curtis Carr, S; Andrew Fritze, K; Eddie Haupt, OL; Brad Hiers, OL; Tim Higgins, WR; Cade Holliday, WR; Joey Ijjas, K; Andrew Johnson, FB; Bobby Kane, P; Billy Latsko, FB; Chris Leak, QB; Markus Manson, RB; Kestahn Moore, RB; Dorian Munroe, S; Eric Nappy, K; David Nelson, WR; Jonathan Phillips, K; Steve Rissler, C; Butch Rowley, LS; Brandon Siler, LB; James Smith, LS; Ryan Stamper, LB; Phil Trautwein, OL
- 2007 Derek Baldry, TE; Jim Barrie, OL; Telly Concepcion, DB; Riley Cooper, WR; Javier Estopinan, DL; Andrew Fritze, K; Eddie Haupt, OL; Brad Hiers, OL; Aaron Hernandez, TE; Joey Ijjas, K; Andrew Johnson, FB; Bobby Kane, K; Markus Manson, CB/RB; Kestahn Moore, RB; Jonathan Phillips, K; Wondy Pierre-Louis, CB; Chris Pintado, LB; Vernon Shelton, DL; James Smith, Joey Sorrentino, WR; LS; Ryan Stamper, LB; Tim Tebow, QB; Phil Trautwein, OL; Paul Wilson, WR; Cody Worton, S
  - 108 Lamar Abel, DL; Jim Barrie, OL; Brendan Beal, LB; John Brantley, QB; Jeremy Brown, CB; Vincent Brown, CB; Tate Casey, TE; Jamaal Deveaux, LB; John Fairbanks, DL; Brandon Frazier, WR; Andrew Fritze, DB; Marquis Hannah, DB; Chas Henry, P; Aaron Hernandez, TE; Brad Hiers, OL; Corey Hobbs, OL; Reginald Hopkins, DB; Janoris Jenkins, CB; Moses Jenkins, CB; Bobby Kane, P; Levi Leigh, DB; Duke Lemmens, DE; Ean McQuay, RB; Kestahn Moore, RB; Jonathan Phillips, K; Chris Pintado, LB; Shawn Schmieder, OL; James Smith, LS; Joey Sorrentino, DB; Caleb Sturgis, K; Tim Tebow, QB; Justin Trattou, DE; Phil Trautwein, OL; Jason Watkins, OL; Mike Williamson, LS; Paul Wilson, WR; Major Wright, S
- 2009 Brendan Beal, LB; Gary Beemer, OL; Rick Burgess, FB; Jeff Demps, RB; John Fairbanks, LS; Brandon Frazier, WR; Frankic Hammond, WR; Jonotthan Harrison, OL; Corey Henderson, CB; Chas Henry, P; Cade Holliday, WR; David Lerner, P; Dorian Munroe, S; Jonathan Phillips, PK; Chris Pintado, LB; T.J. Pridemore, FB; Michael Ross, LB; Shawn Schmieder, OL; Joey Sorrentino, WR; William Steinmann, OL; Caleb Sturgis, PK; Tim Tebow, QB; David Young, OL
- 2010 Gary Beemer, DT; Zack Brust, K; Trey Burton, QB; John Fairbanks, LS; Christopher Guido, LS; Frankie Hammond Jr., WR; Cody Hampton, LS; Chas Henry, P; Jelani Jenkins, LB; Duke Lemmens, DE; David Lerner, P; T.J. Pridemore, FB; Sam Robey, C; Michael Ross, FB; Brandon Sanders, CB; Shawn Schmieder, DT, William Steinmann, T; Caleb Sturgis, K; Justin Trattou, DE

### SEC All-Freshman Team (Team Started In 1986)

- 1986 Octavius Gould, RB; Pat Moore, LB
- 1987 Ernie Mills, WR; Emmitt Smith, RB (SEC Freshman of the Year); Mark Murray, LB; Huey Richardson, LB
- 1988 Kyle Morris, QB; Willie McClendon, RB; Tim Paulk, LB
- 1989 Donald Douglas, QB; Will White, DB
- 1990 Errict Rhett, RB; Ed Robinson, LB
- 1991 Aubrey Hill, WR; Ellis Johnson, DL; Kevin Carter, DL; Larry Kennedy, DB; Shayne Edge, P
- 1992 Jack Jackson, WR; Reggie Green, OL; Johnie Church, DL; David Barnard, DL; Ben Hanks, OLB
- 1993 Danny Wuerffel, QB (SEC Freshman of the Year); Cameron Davis, DL; Darren Hambrick, LB; Lawrence Wright, DB; Anthone Lott, DB
- 1994 Ike Hilliard, WR; Reidel Anthony, WR; Fred Taylor, RB; Elijah Williams, RB; Mike Harris, DB
- 1995 Jacquez Green, WR; Mo Collins, OL; Terry Jackson, RB; Johnny Rutledge, LB; Mike Peterson, LB
- 1996 Ryan Kalich, OL; Reggie McGrew, DL; Jevon Kearse, LB
- 1997 Zac Zedalis, OL
- 1998 Kenyatta Walker, OL; Robert Gillespie, RB; David Wasielewski, P; Bennie Alexander, DB
- 1999 Mike Pearson, OL; Earnest Graham, RB; Daryl Dixon, DB; Todd Johnson, DB
- **2000** Jabar Gaffney, WR (SEC Freshman of the Year); Rex Grossman, QB; Clint Mitchell, DL; Travis Harris, LB
- 2002 Mike Degory, C
- **2003** Andre Caldwell, WR; Channing Crowder, LB; Earl Everett, LB; Chris Leak, QB (SEC Freshman of the Year); Ray McDonald, DT; Marcus Thomas, DL; Eric Wilbur, P
- 2004 Brandon Siler, LB (SEC Freshman of the Year)
- 2006 Percy Harvin, WR (SEC Freshman of the Year); Brandon James, RB/KR; Tim Tebow, QB
- 2007 Joe Haden, CB; A.J. Jones, LB; Maurkice Pouncey, OL; Major Wright, S
- 2008 Jeff Demps, RB; Will Hill, S; Janoris Jenkins, CB; Chris Rainey, RB
- 2009 Omar Hunter, DT; Xavier Nixon, OL
- **2010** Trey Burton, AP; Andre Debose, KR; Sharrif Floyd, DL; Jon Halapio, OL; Ronald Powell, LB; Jelani Jenkins, LB

## **National Honors**



Gary Rolle is one of five Gator players honored with National Football Foundation Scholar-Athlete Awards cince 1984



Danny Wuerffel was chosen as the 1995 and 1996 Verizon Academic All-American of the Year, as well as the recipient of the Draddy Trophy as the nation's premier scholar-athlete.



Brad Culpepper was the recipient of the Draddy Scholarship Trophy in 1991, presented annually by the National Football Foundation and College Hall of Fame to the nation's premier football scholar-athlete.



Bill Kynes was a recipient of a 1977 Rhodes Scholarship. DB Michael Gilmore was a national finalist for that award in 1993.



Michael Gilmore was one of the nation's most honored scholar-athletes during 1993-94. He was a first-team Verizon Academic All-America honoree both of those years, as well as a firstteam Hitachi/CFA Scholar-Athlete Team recipient. In 1994, he received the National Football Foundation and College Hall of Fame Scholar-Athlete Award and the NCAA Postgraduate Scholarship Award.



Gator receiver great Carlos Alvarez (left) was inducted into the Verizon Academic All-America Hall of Fame in 1989. Another Gator receiving great, Cris Collinsworth, was inducted into that prestigious organization in 2001.

### Florida is the only school in the nation to claim three recipients of the William V. Campbell Trophy, which honors the nation's premier scholar-athlete. Defensive tackle Brad Culpepper won the award in 1991. quarterback Danny Wuerffel garnered the honor in 1996 and quarterback Tim Tebow earned the recognition in 2009.

### **Academic All-America Team**

(Prior to 2004, the Academic All-America Team; 2005 - present, ESPN The Magazine Academic All-American Team)

1965 - Charles Casev, E (N/A)

1969 - Carlos Alvarez, E (1st Team)

1970 - Carlos Alvarez, E (2nd Team)

1971 - Carlos Alvarez, E (2nd Team)

1976 - David Posev, K. (1st Team)

1977 - Wes Chandler, RB-WR (1st Team) 1980 - Cris Collinsworth, WR (1st Team)

1984 - Gary Rolle, WR (1st Team) 1991 - Brad Culpepper, DT (1st Team)

1993 - Michael Gilmore, DB (1st Team)

1994 - Terry Dean, QB (1st Team)

Michael Gilmore, DB (1st Team) - Danny Wuerffel, QB (1st Team)

1996 - Danny Wuerffel, QB (1st Team)

1998 - Terry Jackson, RB (2nd Team)

2007 - Tim Tebow, QB (1st Team)

2008 - Tim Tebow, QB (1st Team) - Tim Tebow, QB (1st Team)

**ESPN The Magazine Academic All-America** of the Year

2008 - Tim Tebow, QB

2009 - Tim Tebow, QB

**National Football Foundation Scholar-Athlete Award Winners** 

1976 - Darrell Carpenter, DT

1984 - Gary Rolle, WR

1991 - Brad Culpepper, DT

1994 - Michael Gilmore, DB

1996 - Danny Wuerffel, QB

2009 - Tim Tebow, QB

**NCAA Today Top Eight Award** 

1996 - Danny Wuerffel, QB

2009 - Tim Tebow, QB

**CFA Scholar-**Athlete Team

1991 – Brad Culpepper, DT

Cal Dixon, C

1993 - Michael Gilmore, DB

1994 - Michael Gilmore, DB

1995 - Danny Wuerffel, QB

1996 - Lawrence Wright, DB Danny Wuerffel, QB

> **NCAA Post-Graduate Scholarship Award**

1971 - Carlos Alvarez, SE

1976 - Darrell Carpenter, DT

1986 - Bret Weichmann, WR

1990 - Huey Richardson, DE

1994 - Michael Gilmore, DB

1997 - Danny Wuerffel, QB 1999 - Terry Jackson, RB

> **Rhodes Scholar Program**

1928 - William McRae, Jr., (Recipient)

1977 - Bill Kynes, QB (Recipient)

- Michael Gilmore, DB (state of Florida nominee, Finalist)

### **Academic All-America Hall of Fame**

1989 - Carlos Alvarez, WR 2001 - Cris Collinsworth, WR

> **William V. Campbell Trophy**

(Presented to the Nation's Premier Scholar-Athlete by the National Football Foundation and College Hall of Fame)

1991 – Brad Culpepper, DT

1996 - Danny Wuerffel, QB

2005 - Mike Degory, C (semifinalist)

2006 - Chris Leak, QB (finalist)

2008 - James Smith, LS (semifinalist)

2009 - Tim Tebow, QB

### **All-American Football Foundation Coach of the Year**

2006 - Urban Meyer

### **Heisman Trophy Balloting**

1965 - QB Steve Spurrier (9th)

1966 - QB Steve Spurrier (1st)

1975 - FB Jimmy DuBose (6th)

1977 - WR Wes Chandler (10th)

1987 - RB Emmitt Smith (9th)

1989 - RB Emmitt Smith (7th)

1991 - QB Shane Matthews (5th)

1995 - QB Danny Wuerffel (3rd)

1996 - QB Danny Wuerffel (1st)

2001 - OB Rex Grossman (2nd)

2007 - QB Tim Tebow (1st)

2008 - QB Tim Tebow (3rd)

2009 - QB Tim Tebow (5th)

### **Maxwell Award**

1996 - OB Danny Wuerffel

2007 - QB Tim Tebow

2008 - QB Tim Tebow

2009 - QB Tim Tebow (finalist)

### Sullivan Award

(Presented by the AAU to the Nation's Top Amateur Athlete)

2007 - QB Tim Tebow 2008 - QB Tim Tebow

### **Biletnikoff Award**

(Presented to the Nation's Top Wide Receiver)

1994 - Jack Jackson (1 of 3 finalists)

1996 - Reidel Anthony (1 of 3 finalists)

Ike Hilliard (1 of 10 semifinalists) 1997 - Jacquez Green (1 of 3 finalists)

1998 - Travis McGriff (1 of 10 semifinalists)

1999 - Darrell Jackson (1 of 10 semifinalists)

2001 – Jabar Gaffney (1 of 3 finalists)

2001 - Reche Caldwell (1 of 12 semifinalists)

2002 - Taylor Jacobs (1 of 10 semifinalists)

2005 - Chad Jackson (1 of 15 semifinalists)

2007 - Percy Harvin (1 of 10 semifinalists)

### **National Player of the Year**

1995 - OB Danny Wuerffel (recipient) (College Football Foundation)

QB Danny Wuerffel (recipient)

(Walter Camp, National Football Foundation)

2001 - QB Rex Grossman (recipient) (Associated Press) 2007 - QB Tim Tebow (recipient) (Associated Press)

2008 - QB Tim Tebow (Walter Camp Finalist)

2009 - QB Tim Tebow (1 of 5 finalists)

### **National Defensive Player of the Year**

1983 - LB Wilber Marshall (Recipient from ABC)

1994 – DT Ellis Johnson (Recipient from CNN)

1994 – DE Kevin Carter (1 of 5 finalists by Football News)

1996 - DB Anthone Lott (1 of 15 semifinalists by Football News)

1997 - DB Fred Weary (1 of 15 semifinalists by Football News)

LB Jevon Kearse (1 of 3 finalists for Bednarik Award – by Maxwell Club of Philadelphia)

1998 - LB Jevon Kearse (1 of 3 finalists by Football News)

1999 - DE Alex Brown (1 of 15 semifinalists by Football News)

2001 – DE Alex Brown (1 of 5 finalists for Nagurski Trophy)

2006 - S Reggie Nelson (1 of 5 finalists for Nagurski Trophy) 2006 - LB Brandon Siler (1 of 15 semifinalists for Bednarik

Award)

2008 - LB Brandon Spikes (Recipient from Chevrolet)

2009 – LB Brandon Spikes (1 of 3 finalists for Bednarik Award)

### **National Offensive Player of the Year**

1995 – OB Danny Wuerffel (Football News)

1996 - QB Danny Wuerffel (The Sporting News & Football News)

1997 – WR Jacquez Green (1 of 15 semifinalists by Football News) 1999 - WR Darrell Jackson (1 of 15 semifinalists by Football News)

2001 - QB Rex Grossman (AP, 1 of 5 finalists by Football News) 2001 – WR Jabar Gaffney (1 of 15 semifinalists by Football News)

2001 - QB Rex Grossman (AP recipient, 1 of 3 finalists by

Football News) OB Tim Tebow (CBSSportsline.com,

Rivals.com) 2008 - QB Tim Tebow (AP)

2009 - QB Tim Tebow (AP)

### **National Freshman Player of the Year**

(Presented by Street and Smith's)

1987 - RB Emmitt Smith

2000 - WR Jabar Gaffney

### **Lombardi Award**

(Presented to the Nation's Top LB/Lineman)

1982 - OLB Wilber Marshall (1 of 12 finalists and the only

junior selected)

1985 - OLB Alonzo Johnson (1 of 12 finalists)

1990 - DE Huey Richardson (1 of 12 finalists)

1994 - DE Kevin Carter (1 of 12 finalists)

1995 - OT Jason Odom (1 of 12 semifinalists)

1998 - DT Ed Chester (1 of 12 semifinalists)

LB Jevon Kearse (1 of 12 semifinalists)

1999 - DE Alex Brown (1 of 12 semifinalists)

2000 - DE Alex Brown (1 of 12 semifinalists)

2001 – DE Alex Brown (1 of 4 finalists) 2008 - LB Brandon Spikes (1 of 4 finalists)

2009 - LB Brandon Spikes (1 of 12 semifinalists)

DE Carlos Dunlap (1 of 12 semifinalists)

### **Davey O'Brien Ouarterback Award**

1982 - Wayne Peace (1 of 12 finalists)

1983 - Wayne Peace (1 of 12 finalists)

1985 - Kerwin Bell (1 of 10 finalists and the only sophomore)

1991 - Shane Matthews (1 of 10 finalists)

1992 - Shane Matthews (1 of 10 finalists)

1995 - Danny Wuerffel (recipient)

1996 - Danny Wuerffel (recipient)

1999 - Doug Johnson (1 of 25 finalists)

2001 – Rex Grossman (1 of 3 finalists)

2004 - Chris Leak (1 of 13 semifinalists)

2006 - Chris Leak (1 of 18 semifinalists)

2007 - Tim Tebow (recipient)

2008 - Tim Tebow (1 of 13 semifinalists)

2009 - Tim Tebow (1 of 3 finalists)

### **National Quarterback** of the Year

(National Quarterback Club)

2006 - Chris Leak

### **Unitas Golden Arm Award**

(Presented to the Nation's Top Senior QB)

1992 - Shane Matthews (1 of 6 finalists)

1994 - Terry Dean (1 of 12 semifinalists)

1996 - Danny Wuerffel (recipient)

1999 - Doug Johnson (1 of 16 final nominees)

2009 - Tim Tebow (1 of 5 finalists)

### **Rimington Trophy**

(Presented to the Nation's Top Center)

2005 - Mike Degory (1 of 6 finalists)

2009 - Maurkice Pouncey

### **Butkus Award**

(Presented to the Nation's Top LB)

1985 - OLB Alonzo Johnson (1 of 10 finalists)

1991 - ILB Tim Paulk (1 of 10 finalists)

1997 - ILB Johnny Rutledge (1 of 10 semifinalists)

1998 - OLB Jevon Kearse (1 of 3 finalists)

1998 - ILB Johnny Rutledge (1 of 10 semifinalists)

2001 - ILB Andra Davis (1 of 12 semifinalists)

2004 - MLB Channing Crowder (1 of 12 semifinalists)

2006 - MLB Brandon Siler (1 of 10 semifinalists)

2008 - LB Brandon Spikes (1 of 3 finalists)

2009 - LB Brandon Spikes (1 of 5 finalists)

### **Outland Trophy**

(Presented to the Nation's Top Interior Lineman)

1970 - DE Jack Youngblood (1 of 10 finalists)

1988 - OT David Williams (1 of 12 semifinalists)

1995 - OT Jason Odom (1 of 3 finalists)

1996 - C Jeff Mitchell (1 of 13 semifinalists) OG Donnie Young (1 of 13 semifinalists)

### **Ray Guy Award**

(Presented to the Nation's Top Punter)

2005 - Eric Wilbur (1 of 10 semifinalists)

2008 - Chas Henry (1 of 10 semifinalists)

2009 - P Chas Henry (1 of 3 finalists)

2010 - P Chas Henry (recipient)

### Thorpe Award

(Presented to the Nation's Top DB)

1987 - CB Jarvis Williams (1 of 10 semifinalists)

1988 - FS Louis Oliver (1 of 3 finalists) 1990 - CB Richard Fain (1 of 20 final nominees)

1990 - FS Will White (1 of 15 semifinalists)

1996 - SS Lawrence Wright (recipient)

1997 - CB Fred Weary (1 of 3 finalists) 2003 - CB Keiwan Ratliff (1 of 3 finalists)

2006 - S Reggie Nelson (1 of 3 finalists)

2009 - Joe Haden (1 of 3 finalists)

### Jack Tatum Award

(Nation's Outstanding Defensive Back)

2006 - S Reggie Nelson

### Sammy Baugh Trophy

(Presented to Nation's Top Passer)

1971 - John Reaves

1996 - Danny Wuerffel

### **Lou Groza National Place Kicker of the Year Award**

1993 - Judd Davis (recipient)

1994 – Judd Davis (semifinalist)

1999 - Jeff Chandler (semifinalist)

2000 - Ieff Chandler (semifinalist) 2003 - Matt Leach (semifinalist)

2008 - Jonathan Phillips (semifinalist) 2009 - Caleb Sturgis (Î of 20 semifinalists)

### **John Mackey Award**

(Presented to the Nation's Top TE)

2003 – Ben Troupe (1 of 3 finalists) 2009 - Aaron Hernandez (recipient)

### **Touchdown Club of Columbus** Freshman Player of the Year

1987 - RB Emmitt Smith

2003 - QB Chris Leak

### **Wuerffel Trophy**

(Awarded to Player whom Best Exemplifies Community Service & Academic Excellence)

2008 - OB Tim Tebow

### **Manning Award**

(Presented to the Nation's Best QB beginning in 2004)

2008 - Tim Tebow

2009 - Tim Tebow (1 of 10 finalists)

### **Wooden Cup**

(Award given to the professional or collegiate athlete who makes the greatest positive impact in the lives of others)

2008 - QB Tim Tebow

### **ESPY**

2008 - OB Tim Tebow (Best Male College Athlete)

### **Disney's Wide World of Sports Spirit Award**

(Presented to Most Inspirational Player or Team)

2008 - QB Tim Tebow (Recipient) 2008 - DT Brandon Antwine (Nominee)

### **U.S. Sports Academy Athlete of the Year**

(Presented to the Most Outstanding Athlete of the Year - Amateur or Professional)

2008 - OB Tim Tebow (finalist)

### The Rudy Award

(Presented to the Player Who Demonstrates Exemplary Character, Courage, Contribution, and Commitment)

2008 - LS James Smith (Nominee)

### **Awards and Recognition Association Sportsmanship Award**

(Presented to the Player who Exemplifies Sportsmanship On and Off the Field)

2008 - Javier Estopinan (finalist)

### **Bronko Nagurski Trophy**

(Presented to the Nation's Best Defensive Player by Charlotte Touchdown Club)

2006 - S Reggie Nelson (1 of 5 finalists)

2008 - LB Brandon Spikes (1 of 5 finalists)

### **National Football** Foundation Football Hall of Fame Honorees

### **PLAYERS**

Dale Van Sickel, E, (1927-29), 1975\* Steve Spurrier, QB, (1964-66), 1986\* Jack Youngblood, DE, (1968-70), 1992\* Emmitt Smith, RB, (1987-89), 2006\* Wilber Marshall, LB, (1980-83), 2008\* Carlos Alvarez, WR, (1969-71), 2011\*

### **HEAD COACHES**

Charles Bachman (1928-32), 1978\* Ray Graves (1960-69), 1990\* Doug Dickey (1970-78), 2003\*

\*year inducted

### **Chuck Bednarik Award**

(Presented to Nation's Best Defensive Player by The Maxwell Club)

2008 - LB Brandon Spikes (Semifinalist)

2009 - LB Brandon Spikes (1 of 3 finalists)

### **Lott Trophy**

(Presented to Nation's Best Defensive Player and Highest Character)

2008 - LB Brandon Spikes (Quarterfinalist) 2009 - LB Brandon Spikes (Quarterfinalist)

### **SEC Coach of the Year**

(AP, UPI, Nashville Banner selected by league coaches)

1960 - Ray Graves (Nashville Banner)

1980 - Charley Pell (UPI)

1984 - Galen Hall (AP, UPI)

1990 - Steve Spurrier (AP, UPI)

1991 - Steve Spurrier (Nashville Banner)

1994 - Steve Spurrier (Nashville Banner)

1996 - Steve Spurrier (AP, Nashville Banner)

1995 - Steve Spurrier (AP, Nashville Banner)

### **SEC Player of the Year**

(Awarded by the Nashville Banner as selected by the league coaches)

1966 - OB Steve Spurrier

1975 - FB Jimmy DuBose

1984 – OB Kerwin Bell

1989 - RB Emmitt Smith 1990 - OB Shane Matthews

1991 - OB Shane Matthews

1995 - QB Danny Wuerffel

1996 - OB Danny Wuerffel

2001 - OB Rex Grossman

### **SEC Offensive Player of the Year**

(Awarded by the Associated Press beginning in 1998)

2007 - QB Tim Tebow

2008 - OB Tim Tebow

### **SEC Defensive Player of the Year**

(Awarded by Associated Press beginning in 1998)

1998 - LB Jevon Kearse

2001 - DE Alex Brown

2003 - CB Keiwan Ratliff

### **Jacobs Blocking Trophy**

(Presented to the SEC's top blocker as selected by the league coaches)

1984 - OT Lomas Brown

1991 - C.Cal Dixon

1994 - OT Jason Odom

1995 - OT Jason Odom

1996 - OG Donnie Young

2000 - OT Kenyatta Walker

### **SEC Freshman of the Year**

1987 - RB Emmitt Smith (Knoxville Sentinel)

1993 - OB Danny Wuerffel (Knoxville Sentinel)

2000 - WR Jabar Gaffney (Coaches)

2003 - QB Chris Leak (AP, Coaches)

2004 - LB Brandon Siler (Coaches)

2006 - WR Percy Harvin (Associated Press)

### **SEC Special Teams Player of the Year**

(Award by the Associated Press beginning in 2004)

2008 - PR Brandon James

### **Forrest K. (Fergie) Ferguson Award**

The Forrest K. (Fergie) Ferguson Award is given in memory of one of the all-time great athletes at Florida. It goes annually to the senior football player who displays outstanding leadership, character and courage.

Ferguson started at end for the Gators from 1939-41 and wrote pass receiving records which would stand until the pro-style passing era of the 1960s. He was an All-American in 1941. He was also a collegiate state boxing champion and in 1942 won the National AAU javelin championship.

Fergie entered the Army in 1942 as a second lieutenant and was severely wounded in the Normandy Invasion in 1944. He won the Distinguished Service Cross for his heroism under fire. He died of his war wounds 10 years later.

### **James W. Kynes Award**

Presented annually to the offensive lineman who best exemplified the mental and physical toughness and "iron-man" determination Kynes exhibited as a Gator player and in his lifetime.


Kynes, Florida's first All-SEC offensive lineman and captain of the 1949 team, was the last Gator football player to play every minute in a game, something he accomplished several times during his career, including in his final game against Alabama. He went on to become the youngest Attorney General in the state of Florida's history at age 37 and was a business and civic leader in Tampa until his death of cancer at age 60 on Oct. 13, 1988.

Close friends Tom MacDonald and George Levy originated the Kynes Award in 1986. The first recipient was offensive tackle David Williams.

### **Ray Graves Award**

Presented annually to the team's Most Valuable Player as selected by a vote of the entire squad. Head coach Steve Spurrier initiated the award in 1990 in tribute to Graves, who was head coach from 1960-69.

He compiled a 70-31-4 record at the Gator helm, then the record for most wins (70) in school history for a head coach. Graves led Florida to winning records in nine of his 10 seasons at the helm, including nine or more wins three times. Graves' teams also appeared in five bowl games, posting a 4-1 record. He coached Florida's first Heisman Trophy winner in Spurrier, who captured college football's most prestigious honor in 1966.



**Fergie Ferguson Award Winners** 

1965 – E Charles Casey
1966 - QB Steve Spurrier
1967 – E Richard Trapp
1968 – G Guy Dennis
HB Larry Smith
1969 – DB Steve Tannen
1970 – E Jack Youngblood
1971 – OB John Reaves

1964 - FB Larry Dupree

1972 – LB Fred Abbott	
1973 - NG David Hitchco	ck
1974 – SE Lee McGriff	
1975 – FB Jimmy DuBose	
1976 – QB Jimmy Fisher	
1977 – SE Wes Chandler	
1978 – DE Mike Dupree	
1979 – DB Chuck Hatch	
1980 – LB David Little	
1981 – PK Brian Clark	
1982 – FB James Jones	
1983 – WR Dwayne Dixor	1
1984 – WR Gary Rolle	
1985 – RB Neal Anderson	
1986 – WR Ricky Nattiel	
1987 – QB Kerwin Bell	
1988 – DB Louis Oliver	
1989 – OT John Durden	
1990 – TE Kirk Kirkpatric	k
1991 – C. Cal Dixon	

rs	
1	992 – DE Lex Smith
1	993 – DT William Gaines
1	994 – DB Michael Gilmore
1	995 – OLB Ben Hanks
1	996 – LB James Bates
1	997 – LB Dwayne Thomas
1	998 – DE Willie Cohens
1	999 – OG Cheston Blackshear
2	000 – QB Jesse Palmer
2	001 – FB Rob Roberts
2	002 – LB Bam Hardmon
2	003 – FS Daryl Dixon
	004 – RB Ciatrick Fason
	005 – S Jarvis Herring
2	006 – WR Jemalle Cornelius
2	007 – WR Andre Caldwell
2	008 – WR Louis Murphy
	009 – LB Ryan Stamper
2	010 – DE Justin Trattou

1986 – OT David Williams 1987 – OG Bob Sims 1988 – OT David Williams 1989 – OG Chris Bromley 1990 – OT Mark White 1991 – OT Tony Rowell 1992 – OT Reggie Green
1991 – OT Tony Rowell 1992 – OT Reggie Green
1993 – OG Jim Watson 1994 – OT Anthony Ingrassia

1990 – TE Kirk Kirkpatrick
1991 – DT Tony McCoy
1992 - QB Shane Matthews
ILB Carlton Miles
1993 – RB Errict Rhett
1994 – DT Ellis Johnson
1995 – QB Danny Wuerffel
1996 – QB Danny Wuerffel
,

W. Kynes Award Wii	<b>iners</b>
1995 – OG Reggie Green	2004 – OT Jonathan Colon
1996 – OG Donnie Young	2005 – OG Lance Butler
1997 – OT Zach Piller	2006 – DT Steven Harris
1998 – OL Cooper Carlisle	2007 – OL Carlton Medder
1999 – OG Ryan Kalich	2008 – OL Phil Trautwein
2000 – OT Mike Pearson	OL Jason Watkins
2001 – OL Zac Zedalis	2009 – C Maurkice Pouncey
2002 – OT Bryan Savelio	2010 – C Mike Pouncey
2003 – OG Shannon Snell	

ulaves Awalu Williels	
1997 – RB Fred Taylor	2005 - CB Vernell Brow
1998 – LB Mike Peterson	2006 – S Reggie Nelson
1999 – PK Jeff Chandler	2007 – QB Tim Tebow
2000 – WR Jabar Gaffney	2008 – QB Tim Tebow
2001 – QB Rex Grossman	2009 – CB Joe Haden
2002 – QB Rex Grossman	QB Tim Tebow
2003 – CB Keiwan Ratliff	2010 – S Ahmad Black
2004 – RB Ciatrick Fason	

## **All-Time NFL Gators**

- The following University of Florida players have appeared on a regular-season NFL roster.
- \*Research compiled by NFL Alumni Association and NFL.com
- Tremayne Allen (TE/FB), Chicago Bears 1997-98
- Neal Anderson (RB), Chicago Bears 1986-93
- Reidel Anthony (WR), Tampa Bay Buccaneers 1997-2001
- **Trace Armstrong** (DE), Chicago Bears 1989-94; Miami Dolphins 1995-2000; Oakland Raiders 2001-03
- Dallas Baker (WR), Pittsburgh Steelers 2007-09
- Ephesians Bartley (OLB), Philadelphia Eagles 1992
- Jim Beaver (DT), Philadelphia Eagles 1962
- Kerwin Bell (QB), Atlanta Falcons 1988; Tampa Bay Buccaneers 1989; Indianapolis Colts 1996-97
- Michael Brandon (DE), Indianapolis Colts 1993; Arizona Cardinals 1994; San Francisco 49ers 1995-96
- Scot Brantley (LB), Tampa Bay Buccaneers 1980-87
- Larry Brinson (RB), Dallas Cowboys 1977-79; Seattle Seahawks 1980
- Alex Brown (DE), Chicago Bears 2002-09; New Orleans Saints 2010
- Barry Brown (LB), Baltimore Colts 1966-67; N.Y. Giants 1968: Boston Patriots 1969-70
- Lomas Brown (OT), Detroit Lions 1985-95; Arizona Cardinals 1996-98; Cleveland Browns 1999; New York Giants 2000-01; Tampa Bay Buccaneers 2002
- **Carl Brumbaugh** (QB), Chicago Bears 1930-34, 1936-38; Cleveland Rams 1937
- Andre Caldwell (WR), Cincinnati Bengals 2008-10
- Reche Caldwell (WR), San Diego Chargers 2002-05; New England Patriots 2006; Washington Redskins 2007
- Glenn Cameron (LB), Cincinnati Bengals 1975-85
- Mark Campbell (DE), Denver Broncos 1996; Arizona Cardinals 1997
- Cooper Carlisle (OG), Denver Broncos 2000-06; Oakland Raiders 2007-10
- Earl Carr (RB), San Francisco 49ers 1978; Philadelphia Eagles 1979
- Travis Carroll (LB), New Orleans Saints 2002-03; Houston Texans 2003
- Kevin Carter (DE), St. Louis Rams 1995-2000; Tennessee Titans 2001-04; Miami Dolphins 2005-06; Tampa Bay Buccaneers 2007-08
- Ran Carthon (RB), Indianapolis Colts 2004-06; Detroit Lions 2006
- Rick Casares (RB), Chicago Bears 1954-64; Washington Redskins 1965; Miami Dolphins 1966
- **Don Chandler** (K), N.Y. Giants 1956-64; Green Bay Packers 1965-67
- **Jeff Chandler** (K), San Francisco 49ers 2002-03; Washington Redskins/Carolina Panthers 2004
- Wes Chandler (WR), New Orleans Saints 1978-81; San Diego Chargers 1981-87; San Francisco 49ers 1988
- Clifford Charlton (LB), Cleveland Browns 1988-89
- Brian Clark (K), Tampa Bay Buccaneers 1982
- Mike Clark (DE), Washington Redskins 1981; San Francisco 49ers 1982; Tampa Bay Buccaneers 1987
- Randy Clark (S), Tampa Bay Buccaneers 1984
- Hagood Clarke (DB), Buffalo Bills 1964-68
- Greg Cleveland (T), Miami Dolphins 1987
- **Joe Cohen** (DT), San Francisco 49ers 2007; Miami Dolphins 2008; Detroit Lions 2009
- Mo Collins (OT), Oakland Raiders 1998-2003 Cris Collinsworth (WR), Cincinnati Bengals
- Cris Collinsworth (WR), Cincinnati Bengals 1981-88
- Riley Cooper (WR), Philadelphia Eagles 2010

- Clyde Crabtree, Minnesota Red Jackets 1930
- Ray Criswell (P), Tampa Bay Buccaneers 1987-88
- Channing Crowder (LB), Miami Dolphins 2005-10
- **Brad Culpepper** (DT), Minnesota Vikings 1992-93; Tampa Bay Buccaneers 1994-99; Chicago Bears 2000
- Jermaine Cunningham (DE), New England Patriots 2010
- Ivory Curry (DB), Tampa Bay Buccaneers 1987
- Dexter Daniels (LB), Baltimore Ravens 1996
- Andra Davis (LB), Cleveland Browns 2002-08; Denver Broncos 2009; Buffalo Bills 2010
- Alvin Darby (TE), Houston Oilers/Seattle Seahawks 1976; Tampa Bay Buccaneers 1978
- Floyd Dean (LB), San Francisco 49ers 1964-65
- Frank Dempsey (OL-LB), Chicago Bears 1950-53
- Guy Dennis (G), Cincinnati Bengals 1969-72; Detroit Lions 1973-75
- Cal Dixon (C), New York Jets 1992-95; Miami Dolphins 1996
- Dwayne Dixon (WR), Tampa Bay Buccaneers 1984, 87
- Chris Doering (WR), Indianapolis Colts 1996-97; Denver Broncos 1999; Washington Redskins 2002; Pittsburgh Steelers 2003-04
- Dwayne Douglas (T), N.Y. Giants 1953
- Jimmy DuBose (RB), Tampa Bay Buccaneers
- Paul Duhart (RB), Green Bay Packers 1944; Pittsburgh Steelers 1945; Boston Yanks 1945
- Carlos Dunlap (DE), Cincinnati Bengals 2010
- Ricky Easmon (CB), Dallas Cowboys 1985; Tampa Bay Buccaneers 1985-86
- Shayne Edge (P), Pittsburgh Steelers 1996
- Richard Fain (DB), Cincinnati Bengals/Phoenix Cardinals 1991; Chicago Bears 1992
- Ciatrick Fason (RB), Minnesota Vikings 2005-06
- Chris Faulkner (TE), L.A. Rams 1984; San Diego Chargers 1985
- Dan Fike (OG), Cleveland Browns 1985-92; Pittsburgh Steelers 1993
- **Don Fleming** (DB), Cleveland Browns 1960-62
- Derrick Gaffney (WR), N.Y. Jets 1978-84, 87
- Jabar Gaffney (WR), Houston Texans 2002-05; New England Patriots 2006-08; Denver Broncos 2009-10
- Larry Gagner (G), Pittsburgh Steelers 1966-69; Kansas City Chiefs 1972
- William Gaines (DT), Miami Dolphins 1994; Washington Redskins 1995-97
- David Galloway (DT), St. Louis Cardinals 1982-87;
- Phoenix Cardinals 1988-89; Denver Broncos 1990 **Tony George** (DB), New England Patriots 1999-2000
- Lewis Gilbert (TE), Atlanta Falcons 1978-79; Philadelphia Eagles/San Francisco 49ers 1980; L.A. Rams 1981
- Robert Gillespie (RB), Washington Redskins 2002
- Clark Goff (T), Pittsburgh Steelers 1940
- **Tim Golden** (LB), New England Patriots 1982-84; Philadelphia Eagles 1985
- Royce Goodbread (HB), Frankford Yellow Jackets/ Minneapolis Red Jackets 1930; Providence Steam Roller
- Earnest Graham (RB), Tampa Bay Buccaneers 2004-10
- **Bobby Joe Green** (P), Pittsburgh Steelers 1960-61; Chicago Bears 1962-73
- Jacquez Green (WR), Tampa Bay Buccaneers 1998-2001; Detroit Lions/Washington Redskins 2002
- Sammy Green (LB), Seattle Seahawks 1976-79; Houston Oilers 1980
- **Tony Green** (KR-RB), Washington Redskins 1978; N.Y. Giants 1979; Seattle Seahawks 1979

- Rex Grossman (QB), Chicago Bears 2003-08; Houston Texans 2009; Washington Redskins 2010
- Monty Grow (DB), Kansas City Chiefs 1994; Jacksonville Jaguars 1995-96
- Buck Gurley (DT), Tampa Bay Buccaneers 2002
- Joe Haden (CB), Cleveland Browns 2010
- Mal Hammack (FB), Chicago Cardinals 1955, 57-59; St. Louis Cardinals 1960-66
- **Darren Hambrick** (LB), Dallas Cowboys 1998-2001; Carolina Panthers 2001; Cleveland Browns 2002
- Lorenzo Hampton (RB), Miami Dolphins 1985-89
- Randy Hand (OT), Buffalo Bills 2006
- Ben Hanks (LB), Minnesota Vikings 1996; Detroit Lions 1997
- Jack Harper (RB), Miami Dolphins 1967-68
- James Harrell (LB), Detroit Lions 1979-83, 1985-86; Kansas City Chiefs 1987
- Roy Harris (DT), Atlanta Falcons 1984-85; Tampa Bay Buccaneers 1987
- Steven Harris (DT), Denver Broncos 2007
- Derrick Harvey (DE), Jacksonville Jaguars 2008-10
- Percy Harvin (WR), Minnesota Vikings 2009-10
- Joe Hergert (LB), Buffalo Bills 1960-61
- Aaron Hernandez (TE), New England Patriots 2010
- Bob Hewko (QB), Tampa Bay Buccaneers 1983
- Reynaldo Hill (CB), Tennessee Titans 2005-08
- **Ike Hilliard** (WR), New York Giants 1997-04; Tampa Bay Buccaneers 2005-08
- Billy Hinson (OG), Atlanta Falcons 1986
- Eric Hodges (WR), Kansas City Chiefs 1987
- Chuck Hunsinger (HB), Chicago Bears 1950-52
- John Hunt (OG), Dallas Cowboys 1984; Tampa Bay Buccaneers 1987
- Scott Hutchinson (DE), Buffalo Bills 1978-80, 83; Tampa Bay Buccaneers 1981
- Cornelius Ingram (TE), Philadelphia Eagles 2009-10
- Chad Jackson (WR), New England Patriots 2006-08; Denver Broncos 2008
- **Darrell Jackson** (WR), Seattle Seahawks 2000-06; San Francisco 49ers 2007; Denver Broncos 2008
- Jack Jackson (WR), Chicago Bears 1995-96
- Randy Jackson (T), Chicago Bears 1967-74
- Terry Jackson (RB), San Francisco 49ers 1999-2005
- Willie Jackson (WR), Dallas Cowboys 1994; Jacksonville Jaguars 1995-97; Cincinnati Bengals 1998-99; New Orleans Saints 2000-01; Atlanta Falcons/Washington Redskins 2002
- **Taylor Jacobs** (WR), Washington Redskins 2003-05; San Francisco 49ers 2006; San Francisco 49ers/Denver Broncos 2007
- **John James** (P), Atlanta Falcons 1972-81; Detroit Lions 1982; Houston Oilers 1982-84
- **Alonzo Johnson** (LB), Philadelphia Eagles 1986-87
- Doug Johnson (QB), Atlanta Falcons 2000-03; Tennessee Titans 2004; Cleveland Browns 2005; Cincinnati Bengals 2006
- **Ellis Johnson** (DT), Indianapolis Colts 1995-2001; Atlanta Falcons 2002-03; Denver Broncos 2004
- **Todd Johnson** (FS), Chicago Bears 2003-06; St. Louis Rams 2007-08; Buffalo Bills 2009
- James Jones (FB), Detroit Lions 1983-88; Seattle Seahawks 1989-92
- Jimmy Jordan (RB), New Orleans Saints 1967
- **Jevon Kearse** (DE), Tennessee Titans 1999-2003, 08-09; Philadelphia Eagles 2004-07
- Vince Kendrick (RB), Atlanta Falcons 1974; Tampa Bay Buccaneers 1976

Crawford Ker (OG), Dallas Cowboys 1985-90; Denver Broncos 1991

Kelvin Kight (WR), Green Bay Packers 2004; New England Patriots 2006

 $\textbf{Erron Kinney} \ (TE), Tennessee \ Titans \ 2000-06$ 

Nick Klutka (E), Buffalo Bison 1946

Floyd Konesty (E), Cleveland Rams 1944-45; Baltimore Colts 1947

Mark Korff (LB), San Francisco 49ers 1987

Eric Kresser (QB), Cincinnati Bengals 1997-99

**Tron LaFavor** (DT), Chicago Bears 2003; Dallas Cowboys 2004

Frank Lasky (T), N.Y. Giants 1964-65

**Billy Latsko** (RB), Carolina Panthers 2007; San Diego Chargers 2008-10

**Burton Lawless** (G), Dallas Cowboys 1975-79; Detroit Lions 1980; Miami Dolphins 1981

**Terry LeCount** (WR), San Francisco 49ers 1978-79; Minnesota Vikings 1979-84, 87

Gene Lee (L), Boston Yanks 1946

Tony Lilly (S), Denver Broncos 1984-87

David Little (LB), Pittsburgh Steelers 1981-92

Tony Lomack (WR), L.A. Rams 1990; Phoenix Cardinals 1991

Buford Long (HB), N.Y. Giants 1953-55

Anthone Lott (CB), Cincinnati Bengals 1997

Marquand Manuel (S), Cincinnati Bengals 2002-03; Seattle Seahawks 2004-05; Green Bay Packers 2006; Carolina Panthers 2007; Denver Broncos 2008; Detroit Lions 2009

Wilber Marshall (LB), Chicago Bears 1984-87; Washington Redskins 1988-92; Houston Oilers 1993; Arizona Cardinals 1994; New York Jets 1995

Ingle Martin (QB), Green Bay Packers 2006

Shane Matthews (QB), Chicago Bears 1993-96, 1999-2001; Carolina Panthers 1997-98; Washington Redskins 2002; Cincinnati Bengals 2003; Buffalo Bills 2004-05; Miami Dolphins 2006

Fred McCallister (LB), Tampa Bay Buccaneers 1987

Eugene McCaslin (LB), Green Bay Packers 2000

**Tony McCoy** (DT), Indianapolis Colts 1992-99; Arizona Cardinals 2000

**Bobby McCray** (DE), Jacksonville Jaguars 2004-07; New Orleans Saints 2008-09; Philadelphia Eagles 2010

Ray McDonald (DE), San Francisco 49ers 2007-10

Reggie McGrew (DT), San Francisco 49ers 1999-2001; Atlanta Falcons 2002

Lee McGriff (WR), Tampa Bay Buccaneers 1976

**Travis McGriff** (WR), Denver Broncos 1999-2001; Atlanta Falcons 2002

Vito McKeever (DB), Tampa Bay Buccaneers 1986-87

Henry McMillian (DT), Seattle Seahawks 1995-97

Dexter McNabb (FB), Green Bay Packers 1992-93

Darren Mickell (DE), Kansas City Chiefs 1992-95; New Orleans Saints 1996-97, 99; San Diego 2000; Oakland Raiders 2001

Drew Miller (C), Jacksonville Jaguars 2008

Patrick Miller (LB), San Diego Chargers 1987-88

Ernie Mills (WR), Pittsburgh Steelers 1991-96; Carolina Panthers 1997; Dallas Cowboys 1998-99

**Jeremy Mincey** (DE), San Francisco/Jacksonville 2006; Jacksonville Jaguars 2007-10

Clint Mitchell (DE), Denver Broncos 2003; Kansas City Chiefs 2006

Fondren Mitchell (HB), Miami Seahawks 1946 Jeff Mitchell (C), Baltimore Ravens 1998-2000;

Carolina Panthers 2001-05 **Alonzo Mitz** (DE), Seattle Seahawks 1986-89; Cincinnati Bengals 1991-92

Kestahn Moore (RB), Kansas City Chiefs 2009

Nat Moore (WR), Miami Dolphins 1974-86

**Jarvis Moss** (DE), Denver Broncos 2007-10; Oakland Raiders 2010

Mike Moten (DT), Arizona Cardinals 1998

**Mike Mularkey** (TE), Minnesota Vikings 1983-88; Pittsburgh Steelers 1989-91

Dennis Murphy (DT), Chicago Bears 1965

Louis Murphy (WR), Oakland Raiders 2009-10

Mark Murray (DL), Denver Broncos 1991

Godfrey Myles (LB), Dallas Cowboys 1991-96

Mike Nattiel (LB), Minnesota Vikings 2003-04

Ricky Nattiel (WR), Denver Broncos 1987-92

Frankie Neal (WR), Green Bay Packers 1987

**Reggie Nelson** (FS), Jacksonville Jaguars 2007-09; Cincinnati Bengals 2010

Tim Newton (MG), Minnesota Vikings 1985-89; Tampa Bay Buccaneers 1990-91; Kansas City Chiefs 1993

Jack O'Brien (E), Pittsburgh Steelers 1954-56

**Jason Odom** (OT), Tampa Bay Buccaneers 1996-99

Louis Oliver (DB), Miami Dolphins 1989-93; Cincinnati Bengals 1994; Miami Dolphins 1995-96

Ralph Ortega (LB), Atlanta Falcons 1975-78; Miami Dolphins 1979-80

 $\textbf{\textit{Jesse Palmer}} \ (QB), New \ York \ Giants \ 2001-04$ 

Joel Parker (WR), New Orleans Saints 1974-75, 77

Bernie Parrish (S), Cleveland Browns 1959-66; Houston Oilers 1966

Mike Pearson (OT), Jacksonville Jaguars 2002-05; Houston Texans 2006

Leon Pennington (LB), Tampa Bay Buccaneers 1987

Anton Peters (T), Denver Broncos 1963

**Mike Peterson** (LB), Indianapolis Colts 1999-2002; Jacksonville Jaguars 2003-08; Atlanta Falcons 2009-10

Zach Piller (OG), Tennessee Titans 1999-2006

**David Posey** (K), New England Patriots 1978 **Maurkice Pouncey** (C), Pittsburgh Steelers 2010

Keiwan Ratliff (CB), Cincinnati Bengals 2004-07, 10; Tampa Bay Buccaneers 2007; Indianapolis Colts 2007-08; Pittsburgh Steelers 2009

John Reaves (QB), Philadelphia Eagles 1972-74; Cincinnati Bengals 1975-78; Minnesota Vikings 1979; Houston Oilers 1981; Tampa Bay Buccaneers 1987

Larry Rentz (WR), San Diego Chargers 1969

Errict Rhett (RB), Tampa Bay Buccaneers 1994-97; Baltimore Ravens 1998-99; Cleveland Browns 2000

Huey Richardson (LB), Pittsburgh Steelers 1991; N.Y. Jets/Washington Redskins 1992

Ed Robinson (ILB), Pittsburgh Steelers 1994

Johnny Rutledge (LB), Arizona Cardinals 1999-2002

Guss Scott (DB), New England Patriots 2004-05; Seattle Seahawks 2006

Ian Scott (DT), Chicago Bears 2003-06; San Diego Chargers 2008-09

**Lito Sheppard** (CB), Philadelphia Eagles 2002-08; New York Jets 2009; Minnesota Vikings 2010

Brandon Siler (LB), San Diego Chargers 2007-10

Stacey Simmons (WR), Indianapolis Colts 1990

Jackie Simpson (DB), Baltimore Colts 1958-60; Pittsburgh Steelers 1961-62

O.J. Small (WR), Tennessee Titans 2005

Cedric Smith (FB), Minnesota Vikings 1990; New Orleans Saints 1991; Washington Redskins 1994-95; Arizona Cardinals 1996-98

Emmitt Smith (RB), Dallas Cowboys 1990-2002; Arizona Cardinals 2003-04

Larry Smith (RB), L.A. Rams 1969-73; Washington Redskins 1974

Del Speer (DB), Cleveland Browns 1993-94; Seattle Seahawks 1994 Jimmy Spencer (DB), New Orleans Saints 1992-95; Cincinnati Bengals 1996-97; San Diego Chargers 1998-99; Denver Broncos 2000-03

Brandon Spikes (LB), New England Patriots 2010

Steve Spurrier (QB), San Francisco 49ers 1967-75; Tampa Bay Buccaneers 1976

Max Starks (OT), Pittsburgh Steelers 2004-10

Bruce Starling (DB), Denver Broncos 1963

Kay Stephenson (QB), San Diego Chargers 1967; Buffalo Bills 1968

John Symank (DB), Green Bay Packers 1957-62; St. Louis Cardinals 1963

Steve Tannen (DB), N.Y. Jets 1970-74

Fred Taylor (RB), Jacksonville Jaguars 1998-2008; New England Patriots 2009-10

Travis Taylor (WR), Baltimore Ravens 2000-04; Minnesota Vikings 2005-06; Oakland Raiders/ St. Louis Rams/Carolina Panthers 2007; Detroit Lions 2008

Tim Tebow (QB), Denver Broncos 2010

Marcus Thomas (DT), Denver Broncos 2007-10

Ron Tilton (OG), Washington Redskins 1986

Allen Trammell (DB), Houston Oilers 1966

Richard Trapp (WR), Buffalo Bills 1968; San Diego Chargers 1969; N.Y. Jets 1970; Philadelphia Eagles 1971-72.

Phil Trautwein (OT), St. Louis Rams 2009; Cleveland Browns 2009

Scott Trimble (OT), San Diego Chargers 1985

Ben Troupe (TE), Tennessee Titans 2004-07; Tampa Bay Buccaneers 2008; Oakland Raiders 2008

Harmon Wages (RB), Atlanta Falcons 1968-71, 1973

**Aaron Walker** (TE), San Francisco 49ers 2003-04; St. Louis Rams 2005-07

**Kenyatta Walker** (OT), Tampa Bay Buccaneers 2001-06 **Gerard Warren** (DT), Cleveland Browns 2001-04;

Denver Broncos 2005-06; Oakland Raiders 2007-09 **Tavares Washington** (OT), San Francisco 49ers 2006

**Dale Waters** (E), Washington Redskins 1932-33

Fred Weary (DB), New Orleans Saints 1998-2001; Atlanta Falcons 2002; St. Louis Rams 2003

Dee Webb (CB), Jacksonville Jaguars 2006

**Rhondy Weston** (DT), Tampa Bay Buccaneers 1989; Cleveland Browns 1991

Adrian White (DB), N.Y. Giants 1987-91; Green Bay Packers 1992; New England Patriots 1993

Jack White (T), Philadelphia Eagles 1945

Broughton Williams (T), Chicago Bears 1947

Cy Williams, Staten Island Stapletons 1929-30; Brooklyn Dodgers 1932

David Williams (OT), Houston Oilers 1989-95; New York Jets 1996-97

Elijah Williams (DB), Atlanta Falcons 1998-2001

Jarvis Williams (DB), Miami Dolphins 1988-93; N.Y. Giants 1994

**John L. Williams** (FB), Seattle Seahawks 1986-93; Pittsburgh Steelers 1994-95

Lawrence Wright (S), Cincinnati Bengals 1997, 99

Major Wright (S), Chicago Bears 2010

Danny Wuerffel (QB), New Orleans Saints 1997-99; Green Bay Packers 2000; Chicago Bears 2001; Washington Redskins 2002

**DeShawn Wynn** (RB), Green Bay Packers 2007-09; New Orleans Saints 2010

Jim Yarbrough (T), Detroit Lions 1969-77

Jim Yeats (TE), Houston Oilers 1960

**Tyrone Young** (WR), New Orleans Saints 1983-84

Jack Youngblood (DE), L.A. Rams 1971-84

Jeff Zimmerman (OG), Dallas Cowboys 1987-90

### GATORS WHO HAVE PLAYED IN THE SUPER BOWL (35 Players; 51 Appearances)

Super Bowl I (1967)	Don Chandler (Green Bay), P
Super Bowl II (1968)	Don Chandler (Green Bay), P
Super Bowl XII (1978)	Larry Brinson (Dallas), RB; Burton Lawless (Dallas), OG
Super Bowl XIII (1979)	Larry Brinson (Dallas), RB; Burton Lawless (Dallas), OG
Super Bowl XIV (1980)	Jack Youngblood (L.A. Rams), DE
Super Bowl XVI (1982)	Glenn Cameron (Cincinnati), ILB; Cris Collinsworth (Cincinnati), WR
Super Bowl XVII (1983)	Nat Moore (Miami), WR
Super Bowl XIX (1985)	Nat Moore (Miami), WR
Super Bowl XX (1986)	Wilber Marshall (Chicago), OLB
Super Bowl XXI (1987)	Tony Lilly (Denver), FS; Ricky Nattiel (Denver), WR
Super Bowl XXII (1988)	Tony Lilly (Denver), FS; Ricky Nattiel (Denver), WR
Super Bowl XXIII (1989)	Cris Collinsworth (Cincinnati), WR
Super Bowl XXVI (1992)	Wilber Marshall (Washington), OLB
Super Bowl XXVII (1993)	Emmitt Smith (Dallas), RB; Godfrey Myles (Dallas), OLB
Super Bowl XXVIII (1994)	Emmitt Smith (Dallas), RB; Godfrey Myles (Dallas), OLB
Super Bowl XXX (1996)	John L. Williams, (Pittsburgh), RB; Ernie Mills (Pittsburgh), WR; Emmitt Smith (Dallas), RB; Godfrey Myles (Dallas), LB
Super Bowl XXXIII (1999)	Elijah Williams (Atlanta), DB
Super Bowl XXXIV (2000)	Jevon Kearse (Tennessee), DE; Zach Piller (Tennessee), OG; Kevin Carter (St. Louis), DE
Super Bowl XXXV (2001)	Lomas Brown (N.Y. Giants), OT; Ike Hilliard (N.Y. Giants), WR; Jeff Mitchell (Baltimore), C
Super Bowl XXXVI (2003)	Kenyatta Walker (Tampa Bay), OT; Lomas Brown (Tampa Bay), OG; Mo Collins (Oakland), OT
Super Bowl XXXVIII (2004)	Jeff Mitchell (Carolina), C
Super Bowl XXXIX (2005)	Jevon Kearse (Philadelphia), DE; Lito Sheppard (Philadelphia), DB
Super Bowl XL (2006)	Darrell Jackson (Seattle), WR; Marquand Manuel (Seattle), S; Max Starks (Pittsburgh), OT
Super Bowl XLI (2007)	Alex Brown (Chicago), DE; Rex Grossman, (Chicago), QB; Todd Johnson, (Chicago), S; Ian Scott, (Chicago), DT
Super Bowl XLII (2008)	Jabar Gaffney (New England), WR; Chad Jackson (New England), WR
Super Bowl XLIII (2009)	Dallas Baker (Pittsburgh), WR; Max Starks (Pittsburgh), OT
Super Bowl XLIV (2010)	Bobby McCray (New Orleans), DE
Super Bowl XLV (2011)	Maurkice Pouncey (Pittsburgh), C, and Max Starks (Pittsburgh), T, were both injured and were unable to appear in the Super Bowl.

## **GATORS IN THE NFL PRO BOWL** (20 Players; 56 Appearances)

Neal Anderson, RB	Chicago Bears (1988-89-90-91)
Trace Armstrong, DE	Miami Dolphins (2000)
Lomas Brown, OT	Detroit Lions (1990-91-92-93-94-95) and Arizona Cardinals (1996)
Kevin Carter, DE	St. Louis Rams (1999) and Tennessee Titans (2002)
Wes Chandler, WR	New Orleans Saints and San Diego Chargers (1979-82-83-85)
Cris Collinsworth, WR	Cincinnati Bengals (1981-82-83)
Bobby Joe Green, P	Chicago Bears (1970)
Tony Green, KR	Washington Redskins (1978)
Percy Harvin, WR	Minnesota Vikings (2009)
John James, P	Atlanta Falcons (1975-76-77)
Jevon Kearse, DE	Tennessee Titans (1999-2000-01)
David Little, LB	Pittsburgh Steelers (1990)
Wilber Marshall, LB	Chicago Bears (1986-87) and Washington (1992)
Nat Moore, WR	Miami Dolphins (1977)
Maurkice Pouncey, C	Pittsburgh Steelers (2010)
Lito Sheppard, DB	Philadelphia Eagles (2004-06)
Emmitt Smith, RB	Dallas Cowboys (1990-91-92-93-94-95-98-99)
Fred Taylor, RB	Jacksonville Jaguars (2007)
John L. Williams, FB	Seattle Seahawks (1990-91)
Jack Youngblood, DE	Los Angeles Rams (1973-74-75-76-77-78-79)

## MOST POINTS SCORED IN THE SUPER BOWL (By College)

College			Points
1. Miami			78
2. Penn State			73
3. California			66
4. Notre Dame			64
5. Florida			62
6. Georgia			55
7. Nebraska			54
8. Mississippi Valley St.			48
9. Illinois			45
10. Michigan State			43
Note: For this calculation, passing touch	downs count as s	six points for	both the

### FORMER FLORIDA PLAYERS WHO APPEARED ON 2011 NFL ROSTERS (37)

quarterback and the receiver.

POS.	PLAYER	TEAM(S)	POS.	PLAYER	TEAM(S)
DE	Alex Brown	New Orleans	FB	Billy Latsko	San Diego
WR	Andre Caldwell	Cincinnati	DE	Bobby McCray	N.O./Philly
G	Cooper Carlisle	Oakland	DE	Ray McDonald	San Francisco
WR	Riley Cooper	Philadelphia	DE	Jeremy Mincey	Jacksonville
LB	Channing Crowder	Miami	LB	Jarvis Moss	Oakland
DE	Jermaine Cunningham	N.E.	WR	Louis Murphy	Oakland
LB	Andra Davis	Buffalo	WR	David Nelson	Buffalo
DE	Carlos Dunlap	Cincinnati	S	Reggie Nelson	Cincinnati
WR	Jabar Gaffney	Denver	OL	Mike Peterson	Atlanta
RB	Earnest Graham	Tampa Bay	С	Maurkice Pouncey	Pittsburgh
QB	Rex Grossman	Washington	CB	Keiwan Ratliff	Cincinnati
CB	Joe Haden	Cleveland	CB	Lito Sheppard	Minnesota
DE	Derrick Harvey	Jacksonville	LB	Brandon Siler	San Diego
WR	Percy Harvin	Minnesota	LB	Brandon Spikes	New England
TE	Aaron Hernandez	N.E.	Τ	Max Starks	Pittsburgh
KR	Brandon James	Indianapolis	RB	Fred Taylor	New England

		()
POS.	PLAYER	TEAM(S)
QB	Tim Tebow	Denver
DL	Marcus Thomas	Denver
DL	Gerard Warren	New England
S	Major Wright	Chicago
RB	DeShawn Wynn	New Orleans

The current Florida coaching staff boasts 53 years of NFL experience (35 coaching, 18 playing) and has won six Super Bowl rings. Charlie Weis has won four as an assistant coach (three with the Patriots, one with the Giants), while Bryant Young (49ers) and Derek Lewis (Rams) each won one during their playing careers.

## Florida Players Selected in the First Round of the NFL Draft

- UF now has 43 all-time first-round draft picks in school history, the fourth best total in the nation and tops in the SEC. A breakdown of those selections includes nine running backs, nine defensive lineman, six wide receivers, six offensive linemen, five defensive backs, four linebackers and four quarterbacks.
- The Gators have had at least one first-round draft pick each of last five years, marking the longest active streak in the country. UF is the only school in the nation to have a first-round pick in each of the last five drafts. UF's total of eight first round draft picks in the last five drafts is tied for the top total in the nation.
- Florida has had a first-round draft pick at 11 different positions (C, QB, RB, FB, WR, OT, DE, DT, LB, CB, S).
- Florida tied a school record with three first round draft picks in 2010 (UF also had three in 1989).

Mike Pouncey was the sixth UF offensive lineman selected in the first round and at 15th overall was the third-highest OL ever drafted from Florida. The Gators have had a first-round OL in each of the past two seasons.

- **1945 RB Paul Duhart** by the Pittsburgh Steelers (2nd pick overall)
- **1950 RB Chuck Hunsinger** by the Chicago Bears (2nd pick overall)
- **1967 QB Steve Spurrier** by the San Francisco 49ers (3rd pick overall)
- 1969 RB Larry Smith by the Los Angeles Rams (8th pick overall)
- **1970 DB Steve Tannen** by the New York Jets (20th pick overall)
- 1971 DE Jack Youngblood by the Los Angeles Rams (20th pick overall)
- 1972 QB John Reaves by the Philadelphia Eagles (14th pick overall)
- 1975 LB Glenn Cameron by the Cincinnati Bengals (14th pick overall)

Florida has had at least one first-round pick in each of the last five drafts, the longest active streak of any school in the nation.

- 1978 WR Wes Chandler by the New Orleans Saints (3rd pick overall)
- **1983 FB James Jones** by the Detroit Lions (13th pick overall)
- **1984 LB Wilber Marshall** by the Chicago Bears (11th pick overall)
- **1985 OT Lomas Brown** by the Detroit Lions (6th pick overall)
- **1985 RB Lorenzo Hampton** by the Miami Dolphins (27th pick overall)
- **1986 FB John L. Williams** by the Seattle Seahawks (15th pick overall)
- **1986 RB Neal Anderson** by the Chicago Bears (28th pick overall)
- **1987 WR Ricky Nattiel** by the Denver Broncos (27th pick overall)
- 1988 LB Clifford Charlton by the Cleveland Browns (21st pick overall)
- **1989 DT Trace Armstrong** by the Chicago Bears (12th pick overall)
- **1989 OT David Williams** by the Houston Oilers (23rd pick overall)
- 1989 DB Louis Oliver by the Miami Dolphins (25th pick overall)
- **1990 RB Emmitt Smith** by the Dallas Cowboys (17th pick overall)

- **1991 DE Huey Richardson** by the Pittsburgh Steelers (15th pick overall)
- **1995 DE Kevin Carter** by the St. Louis Rams (6th pick overall)
- **1995 DT Ellis Johnson** by the Indianapolis Colts (15th pick overall)
- **1997 WR Ike Hilliard** by the New York Giants (7th pick overall)
- **1997 WR Reidel Anthony** by the Tampa Bay Bucs (16th pick overall)
- **1998 RB Fred Taylor** by the Jacksonville Jaguars (9th pick overall)
- **1998 OT Mo Collins** by the Oakland Raiders (23rd pick overall)
- **1999 LB Jevon Kearse** by the Tennessee Titans (16th pick overall)
- **1999 DT Reggie McGrew** by the San Francisco 49ers (24th pick overall)
- **2000 WR Travis Taylor** by the Baltimore Ravens (10th pick overall)
- **2001 DT Gerard Warren** by the Cleveland Browns (3rd pick overall)
- **2001 OT Kenyatta Walker** by the Tampa Bay Bucs (14th pick overall)
- **2002 DB Lito Sheppard** by the Philadelphia Eagles (26th pick overall)
- **2003 QB Rex Grossman** by the Chicago Bears (22nd pick overall)
- **2007 DE Jarvis Moss** by the Denver Broncos (17th pick overall)
- **2007 S Reggie Nelson** by the Jacksonville Jaguars (21st pick overall)
- **2008 DE Derrick Harvey** by the Jacksonville Jaguars (8th pick overall)
- **2009 WR Percy Harvin** by the Minnestota Vikings (22nd pick overall)
- **2010 CB Joe Haden** by the Cleveland Browns (7th pick overall)
- **2010 C Maurkice Pouncey** by the Pittsburgh Steelers (18th pick overall)
- **2010 QB Tim Tebow** by the Denver Broncos (25th pick overall)
- **2011 OL Mike Pouncey** by the Miami Dolphins (15th pick overall)

# LONGEST ACTIVE STREAKS BEING REPRESENTED IN FIRST ROUND

FLORIDA
Alabama
California 3
Missouri

## FIRST-ROUND DRAFT PICKS: 2007-11

FLORIDA	8
USC	8
Alabama	7
LSU	7

### FIRST-ROUND STREAKS BY SCHOOLS

1	Miami (Fla.) 14 years (1995-2008)
2	FLORIDA 9 YEARS (1983-91)
3	Ohio State 7 years (1991-97)
	Pittsburgh 7 years (1983-89)
5	LSU 6 years (2004-09)
	Michigan 6 years (1991-96)
	Michigan State 6 years (1986-91)
8	FLORIDA5 YEARS (2007-current)
8	FLORIDA5 YEARS (2007-current) Maryland 5 years (1952-56)
8	
8	Maryland 5 years (1952-56)
8	Maryland 5 years (1952-56) Minnesota 5 years (1939-43)
8	Maryland
8	Maryland

## NFL TEAMS BY NUMBER OF ALL-TIME GATOR DRAFT SELECTIONS

### Selections...Team

- 23 .... Pittsburgh Steelers
- 18 .... Chicago Bears
- 17 .... New York Giants
- 16 .... San Francisco 49ers
- 16 .... Denver Broncos
- 13 .... Dallas Cowboys
- 12 .... Philadelphia Eagles
- 12 .... Indianapolis Colts
- 11 .... St. Louis (Los Angeles) Rams
- 10 .... Green Bay Packers
- 10 .... Minnesota Vikings
- 10 .... New England Patriots
- 11 .... Washington Redskins
- 9 .... Arizona Cardinals
- 9 .... Cleveland Browns
- 9 .... Houston Oilers/ Tennessee Titans
- 10 .... Miami Dolphins
- 9 .... San Diego Chargers
- 8 .... Atlanta Falcons
- 8 .... Cincinnati Bengals
- 8 .... Seattle Seahawks
- 9 .... Tampa Bay Buccaneers
- 7 .... Buffalo Bills
- 7 .... Detroit Lions

- 7 .... Jacksonville Jaguars
- 7 .... New York Jets
- 6 .... Kansas City Chiefs
- 6 .... New Orleans Saints
- 5 .... Oakland Raiders
- 3 .... Baltimore Ravens
- 1 .... Houston Texans

### 307 .. Total Gators Drafted

by Current NFL franchises

## SELECTIONS MADE BY NOW DEFUNCT FRANCHISES

- 2...... Boston Yanks
- 1...... Brooklyn Dodgers
- 1......\*New York Yankees
- 4...... Total Gators Drafted by Defunct NFL franchises

## 311 .. Total Gators Drafted in NFL History

\*The Yankees were a member of the All-American Football Conference that merged with the NFL in 1950. A separate AAFC draft was held from 1947-49.

GATOR PLAYERS DRAFTED BY DECADE					
2010s	1993 2	1973 2	1953 5		
YEAR PICKS	1992 9	1972 4	1952 2		
2011 4	1991 5	1971 1	1951 0		
2010 9	1990 4	1970 2	1950 4		
TOTAL13	TOTAL46	TOTAL42	TOTAL43		
2000s	<u>1980s</u>	<u>1960s</u>	<u>1940s</u>		
2009 3	1989 4	1969 4	1949 0		
2008 2	1988 4	1968 1	1948 2		
2007 9	1987 6	1967 2	1947 0		
2006 3	1986 7	1966 4	1946 3		
2005 3	1985 6	1965 5	1945 3		
2004 5	1984 4	1964 2	1944 0		
2003 8	1983 4	1963 6	1943 4		
2002 8	1982 2	1962 5	1942 1		
2001 4	1981 4	1961 4	1941 1		
2000 5	1980 1	1960 6	1940 1		
TOTAL50	TOTAL42	TOTAL39	TOTAL15		
1990s	<u>1970s</u>	<u>1950s</u>	<u>1930s</u>		
1999 8	1979 2	1959 5	1939 0		
1998 5	1978 10	1958 6	1938 1		
1997 4	1977 4	1957 7	1937 0		
1996 6	1976 8	1956 5	1936 0		
1995 4	1975 4	1955 4	TOTAL1		
1994 4	1974 5	1954 5			

# Florida Gators in the NFL Draft 1938-2011

		201	1		2002						
Rd.	(Overall)	Name	Pos.	Team	<u>Rd.</u>	(Overall)	Name	Pos.	Team		
1	(15th)	Mike Pouncey	OL	Miami Dolphins	1	(26th)	Lito Sheppard	CB	Philadelphia Eagles		
2	(63rd)	Marcus Gilbert	OT	Pittsburgh Steelers	2	(33rd)	Jabar Gaffney	WR	Houston Texans		
5	(151st)	Ahmad Black	S	Tampa Bay Buccaneers	2	(40th)	Mike Pearson	OT	Jacksonville Jaguars		
7	(217th)	Maurice Hurt	G	Washington Redskins	2	(48th)	Reche Caldwell	WR	San Diego Chargers		
		201	n		4	(102nd)	Jeff Chandler	PK	San Francisco 49ers		
	(7.1)			Ol 1 1 D	4	(104th)	Alex Brown	DE	Chicago Bears		
l	(7th)	Joe Haden	CB	Cleveland Browns	5	(141st)	Andra Davis	LB	Cleveland Browns		
l	(18th)	Maurkice Pouncey	C	Pittsburgh Steelers	6	(181st)	Marquand Manuel	SS	Cincinnati Bengals		
1	(25th)	Tim Tebow	QB	Denver Broncos			20	<b>D</b> 1	-		
2	(53rd)	Jermaine Cunningham		New England Patriots		(2.1)					
2	(54th)	Carlos Dunlap	DE	Cincinnati Bengals	1	(3rd)	Gerard Warren	DT	Cleveland Browns		
2	(62nd) (75th)	Brandon Spikes Major Wright	LB S	New England Patriots	1	(14th)	Kenyatta Walker	OT	Tampa Bay Buccaneers		
3 4	(113th)	Aaron Hernandez	TE	Chicago Bears New England Patriots	4	(125th)	Jesse Palmer	QB	New York Giants		
5	(119th)	Riley Cooper	WR	Philadelphia Eagles	7	(208th)	John Capel	WR	Chicago Bears		
)	(1)9111)		_	r illiadelpilia Lagies			20	00			
		2009			1	(10th)	Travis Taylor	WR	Baltimore Ravens		
1	(22nd)		WR/RB	Minnesota Vikings	3	(68th)	Erron Kinney	TE	Tennessee Titans		
4	(124th)	Louis Murphy	WR	Oakland Raiders	3	(80th)	Darrell Jackson	WR	Seattle Seahawks		
5	(153rd)	Cornelius Ingram	TE	Philadelphia Eagles	4	(112th)	Cooper Carlisle	G	Denver Broncos		
		2008	Q		7	(249th)	Eugene McCaslin	LB	Green Bay Packers		
1	(8th)	Derrick Harvey	DE	Jacksonville Jaguars	,	(21)(11)		99	Green buy ruckers		
1 3	(97th)	Andre Caldwell	WR	Cincinnati Bengals	1	(16.1)			T' T'		
	(2 ,)				1	(16th)	Jevon Kearse	LB DT	Tennessee Titans		
		200			1	(24th)	Reggie McGrew Mike Peterson	LB	San Francisco 49ers		
1	(17th)	Jarvis Moss	DE	Denver Broncos	2	36th)		LB	Indianapolis Colts		
1	(21st)	Reggie Nelson	S	Jacksonville Jaguars	2	(51st)	Johnny Rutledge Zach Piller	ОТ	Arizona Cardinals Tennessee Titans		
3	(97th)	Ray McDonald	DE	San Francisco 49ers	3	(81st)		DB			
4	(135th)	Joe Cohen	DE	San Francisco 49ers	3	(91st)	Tony George Travis McGriff	WR	New England Patriots Denver Broncos		
4	(121st)	Marcus Thomas	DT	Denver Broncos	3 5	(93rd)		RB	San Francisco 49ers		
6	(206th)	Ryan Smith	CB	Tennessee Titans	)	(157th)	Terry Jackson		San Francisco 49ers		
7	(227th)	Dallas Baker	WR	Pittsburgh Steelers			19	98			
7	(228th)	DeShawn Wynn	RB	Green Bay Packers	1	(9th)	Fred Taylor	RB	Jacksonville Jaguars		
7	(240th)	Brandon Siler	LB	San Diego Chargers	1	(23rd)	Mo Collins	OT	Oakland Raiders		
		200	6		2	(34th)	Jacquez Green	WR	Tampa Bay Buccaneers		
2	(36th)	Chad Jackson	WR	New England Patriots	4	(97th)	Fred Weary	DB	New Orleans Saints		
6	(191st)	Jeremy Mincey	DE	New England Patriots	6	(166th)	Elijah Williams	DB	Atlanta Falcons		
7	(236th)	Dee Webb	DB	Jacksonville Jaguars		(**************************************	,				
,	( 00 0 000)	200		,	,	(7.1)		97	N V 1 C'		
	(50.1)			10 1D 111	1	(7th)	Ike Hilliard	WR	New York Giants		
3	(70th)	Channing Crowder	LB	Miami Dolphins	1	(16th)	Reidel Anthony	WR	Tampa Bay Buccaneers		
4	(112th)	Ciatrick Fason	TB	Minnesota Vikings	4	(99th)	Danny Wuerffel	QB	New Orleans Saints		
7	(218th)	Reynaldo Hill	DB	Tennessee Titans	5	(134th)	Jeff Mitchell	С	Baltimore Ravens		
		2004					19	96			
2	(40th)	Ben Troupe	TE	Tennessee Titans	3	(78th)	Mark Campbell	DE	Denver Broncos		
2	(49th)	Keiwan Ratliff	DB	Cincinnati Bengals	4	(96th)	Jason Odom	OT	Tampa Bay Buccaneers		
3	(75th)	Max Starks	OT	Pittsburgh Steelers	6	(172nd)	Dexter Daniels	LB	Baltimore Ravens		
3	(95th)	Guss Scott	SS	New England Patriots	6	(184th)	Reggie Green	OL	Seattle Seahawks		
7	(249th)	Bobby McCray	DE	Jacksonville Jaguars	6	(185th)	Chris Doering	WR	Jacksonville Jaguars		
		2003	3		7	(225th)	Johnie Church	DE	Seattle Seahawks		
1	(22nd)	Rex Grossman	QB	Chicago Bears			<u>19</u>	95			
2	(44th)	Taylor Jacobs	WR	Washington Redskins	1	(6th)	Kevin Carter	DE	St. Louis Rams		
4	(100th)	Todd Johnson	FS	Chicago Bears	1	(15th)	Ellis Johnson	DT	Indianapolis Colts		
4	(116th)	Ian Scott	DT	Chicago Bears	4	(116th)	Jack Jackson	WR	Chicago Bears		
5	(161st)	Aaron Walker	TE	San Francisco 49ers	6	(180th)	Henry McMillian	DT	Seattle Seahawks		
5	(171st)	Tron LaFavor	DT	Chicago Bears	Ü	( 3 411)	,,				
6	(190th)	Mike Nattiel	LB	Minnesota Vikings							
7	(227th)	Clint Mitchell	DE	Denver Broncos							

		19	94				198	85	
Rd.	(Overall)	Name	Pos.	Team	Rd.	(Overall)	Name	Pos.	Team
2	(34th)	Errict Rhett	RB	Tampa Bay Buccaneers	- <del>1</del>	(6th)	Lomas Brown	OT	Detroit Lions
3	(109th)	Willie Jackson	WR	Dallas Cowboys	1	(27th)	Lorenzo Hampton	RB	Miami Dolphins
6	(138th)	Harrison Houston	WR	Atlanta Falcons	3	(76th)	Crawford Ker	OT	Dallas Cowboys
6	(147th)	William Gaines	DT	Miami Dolphins	5	(139th)	Billy Hinson	OG	Denver Broncos
SD	(25th)	Darren Mickell	DE	Kansas City Chiefs	6	(164th)	Tim Newton	MG	Minnesota Vikings
		10	93	·	11	(306th)	Gary Rolle	WR	Denver Broncos
_	(1/2 1)			N. P. 1. 1D. 1.			19	Ω4	
6	(142nd)	Lawrence Hatch	DB	New England Patriots	1	(11.1)			C1: D
7	(172nd)	Will White	FS	Phoenix Cardinals	1	(11th)	Wilber Marshall	LB	Chicago Bears Denver Broncos
INOTE	:: III 1993, tI	ne NFL Draft was reduc		en rounas.	3 8	(78th) (202nd)	Tony Lilly Randy Clark	DB DB	Kansas City Chiefs
		19	92		9	(20211d) (232nd)	John Hunt	OG	Dallas Cowboys
4	(105th)	Tony McCoy	DT	Indianapolis Colts	,	(232Hd)			Dallas Cowboys
5	(119th)	Dexter McNabb	FB	Green Bay Packers			19	83	
5	(127th)	Cal Dixon	С	New York Jets	1	(13th)	James Jones	RB	Detroit Lions
6	(156th)	Tony Rowell	OT	Los Angeles Raiders	4	(108th)	Chris Faulkner	TE	Dallas Cowboys
7	(182nd)	Tim Paulk	LB	Atlanta Falcons	9	(229th)	Mike Mularkey	TE	San Francisco 49ers
8	(206th)	Hesham Ismail	OG	Pittsburgh Steelers	10	(274th)	Dan Fike	OT	New York Jets
9	(241st)	Ephesians Bartley	LB	Philadelphia Eagles			19	82	
10	(264th)	Brad Culpepper	DT	Minnesota Vikings	2	(20.1)			
12	(309th)	Michael Brandon	DE	Indianapolis Colts	2	(38th)	David Galloway	DT	St. Louis Cardinals
		19	91		10	(253rd)	Brian Clark	K	New England Patriots
1	(15.1)			Dt. 1 . 1 c. 1 .			198	81	
1	(15th)	Huey Richardson	DE	Pittsburgh Steelers	2	(37th)	Cris Collinsworth	WR	Cincinnati Bengals
3	(62nd)	Godfrey Myles	LB WR	Dallas Cowboys	6	(153rd)	Dock Luckie	DT	Kansas City Chiefs
3	(73rd) (157th)	Ernie Mills Richard Fain	DB	Pittsburgh Steelers	7	(183rd)	David Little	LB	Pittsburgh Steelers
6 8	(137th) (215th)	Jimmy Spencer	DB	Cincinnati Bengals Washington Redskins	7	(190th)	Mike Clark	DE	Los Angeles Rams
0	(21)(11)			washington Redskins		(***, *****)			8
		19	90				198		
1	(17th)	Emmitt Smith	RB	Dallas Cowboys	3	(75th)	Scot Brantley	LB	Tampa Bay Buccaneers
4	(83rd)	Stacey Simmons	WR	Indianapolis Colts			19	<b>79</b>	
5	(131st)	Cedric Smith	FB	Minnesota Vikings	7	(251st)	Mike Dupree	LB	Kansas City Chiefs
9	(245th)	Tony Lomack	WR	Los Angeles Rams	10	(178th)	Don Swafford	T	Philadelphia Eagles
		19	89		10	(17011)			i imadeipina Lagies
1	(12th)	Trace Armstrong	DT	Chicago Roars			19		
1 1	(23rd)	David Williams	OT	Chicago Bears Houston Oilers	1	(3rd)	Wes Chandler	WR	New Orleans Saints
1	(25th)	Louis Oliver	FS	Miami Dolphins	2	(38th)	Scott Hutchinson	DE	Buffalo Bills
3	(68th)	Rhondy Weston	DT	Dallas Cowboys	4	(91st)	Terry LeCount	WR	San Francisco 49ers
5	(ootii)	· <u> </u>		Danas Cowboys	5	(124th)	Earl Carr	RB	St. Louis Cardinals
		19	88		5	(128th)	Willie Wilder	RB	Green Bay Packers
1	(21st)	Clifford Charlton	OLB	Cleveland Browns	6	(159th)	Tony Green	RB	Washington Redskins
2	(42nd)	Jarvis Williams	DB	Miami Dolphins	8	(197th)	Derrick Gaffney	WR	New York Jets
6	(162nd)	Bob Sims	OG	New Orleans Saints	10	(259th)	Mark Totten	С	Green Bay Packers
7	(180th)	Kerwin Bell	QB	Miami Dolphins	11	(296th)	Charlie Williams	LB	New Englands Patriots
		19	87		12	(311th)	Alan Williams	Р	New York Jets
1	(27th)	Ricky Nattiel	WR	Denver Broncos			19	77	
2	(55th)	Adrian White	DB	New York Giants	9	(239th)	David Posey	K	San Francisco 49ers
3	(68th)	Jeff Zimmerman	OL	Dallas Cowboys	10	(252nd)	Robert Morgan	RB	Tampa Bay Buccaneers
6	(149th)	Ron Moten	OLB	Philadelphia Eagles	10	(253rd)	Alvin Cowans	DB	Pittsburgh Steelers
12	(318th)	Scott Armstrong	ILB	Dallas Cowboys	12	(310th)	Jimmy Stephens	TE	Pittsburgh Steelers
12	(323rd)	Keith Williams	DT	Minnesota Vikings			19	<b>76</b>	
	(= -0 - 4)			8	2	(20.1)			C1- C- 1 1
			86		2	(29th)	Sammy Green	LB	Seattle Seahawks
1	(15th)	John L. Williams	FB	Seattle Seahawks	2	(30th)	Jimmy DuBose Mike Smith	RB DE	Tampa Bay Buccaneers
1	(27th)	Neal Anderson	RB	Chicago Bears	4	(111th) (157th)	Alvin Darby	TE	Philadelphia Eagles Seattle Seahawks
2	(48th)	Alonzo Johnson	OLB	Philadelphia Eagles	6 7	(15/th) (199th)	James Richards	RB	New York Jets
5	(121st)	Ray Criswell	Р	Philadelphia Eagles	12	(199th) (332nd)	Gerald Loper	G	San Francisco 49ers
5	(131st)	Patrick Miller	OLB	San Diego Chargers	13	(356th)	Mike Williams	T	Atlanta Falcons
7	(187th)	Ray McDonald	WR	New England Patriots	13	(3)001)	Wayne Fields	DB	Pittsburgh Steelers
8	(211th)	Alonzo Mitz	DT	Seattle Seahawks	17		wayne neldo	טט	1 Mooding in Occidents

		19	<b>75</b>			19	63	
Rd.	(Overall)	Name	Pos.	Team	Rd. (Overal	l) Name	Pos.	Team
1	(14th)	Glenn Cameron	LB	Cincinnati Bengals	2	Frank Lasky	Т	New York Giants
2	(29th)	Ralph Ortega	LB	Atlanta Falcons	3	Dick Skelly	В	New York Giants
2	(44th)	Richard Lawless	G	Dallas Cowboys	6	Anton Peters	T	Denver Broncos (AFL)
8	(191st)	Preston Kendrick	LB	San Francisco 49ers	8	Anton Peters	T	Los Angeles Rams
		10	<b>74</b>		9	Robert Hoover	В	Minnesota Vikings
2	(70.1)			10 10 11:	11	Lindy Infante	HB	Buffalo Bills (AFL)
3	(78th)	Nat Moore	WR	Miami Dolphins	12	Lindy Infante	HB	Cleveland Browns
4	(96th)	Vince Kendrick	RB	Atlanta Falcons	14	Frank Lasky	T	San Diego Chargers
5	(113th)	Joseph Parker	WR	New Orleans Saints	19	Bruce Starling	HB	Denver Broncos (AFL)
12	(267th)	Ricky S. Brown	LB	Houston Oilers		19	62	
12	(312th)	Jim Revels	DB	Miami Dolphins	,			6 F : 40
		19	<b>73</b>		4	Thomas F. Dean	T	San Francisco 49ers
6	(143rd)	Fred Abbott	LB	Minnesota Vikings	8	Paul White Paul White	HB	Minnesota Vikings
11	(285th)	Willie B. Jackson	WR	Los Angeles Rams	8		HB	Buffalo Bills (AFL)
	(20)11)			2007 Higeres Patrio	15	Floyd Dean	T G	Oakland Raiders (AFL)
		19	<b>72</b>		29 30	Jim Beaver Don Goodman	HB	Buffalo Bills (AFL) Dallas Texans (AFL)
1	(14th)	John Reaves	QB	Philadelphia Eagles	31	Louis Hicks	Т	New York Titans (AFL)
12	(294th)	Mike Rich	RB	Green Bay Packers	31			New fork Titans (AFL)
14	(348th)	Tommy Durrance	RB	Pittsburgh Steelers		<u>19</u>	61	
15	(390th)	Carlos Alvarez	WR	Dallas Cowboys	7	Pat Patchen	E	Denver Broncos (AFL)
		19	71		8	Jim Beaver	G	Philadelphia Eagles
1	(20.1)			T A 1 D	13	Don Goodman	В	Dallas Cowboys
1	(20th)	Jack Youngblood	DE	Los Angeles Rams		10	en	,
		19	<b>70</b>				60	
1	(20th)	Steve Tannen	DB	New York Jets	6	Dave Hudson	E	Washington Redskins
10	(250th)	Mac Steen	G	San Diego Chargers	11	Bob Wehking	С	Baltimore Colts
10	(2) (11)			our 2 rego orangero	17	Jim Beaver	T	Baltimore Colts
		190	อัย					
1	(8th)	W. Larry Smith	RB	Los Angeles Rams		1960 AFL Orga	anizat	ional Draft
2	(47th)	Jim Yarbrough	TE	Detroit Lions		(No round		
5	(109th)	Guy Dennis	G	Cincinnati Bengals		Jim Beaver	is availabl	Dallas Texans (AFL)
17	(434th)	Larry Rentz	DB	San Diego Chargers		Dave Hudson	Ë	Denver Broncos (AFL)
		190	6R			Bobby Joe Green	HB	Denver Broncos (AFL)
2	(63rd)		Е	Buffalo Bills		Perry McGriff	E	Los Angeles Chargers (AFL)
3	(0314)	Richard Trapp		Dulialo Dilis		Bob Wehking	Č	Los Angeles Chargers (AFL)
		190	<b>67</b>			Dan Edgington	E	Minneapolis (AFL)*
1	(3rd)	Steve Spurrier	QB	San Francisco 49ers		0 0		_
3	(57th)	Jimmy Jordan	НB	Atlanta Falcons				ranchise in lieu of an NFL
	, ,	· · · · · · · · · · · · · · · · · · ·						tions chosen by Minneapolis
		190				e property of the newly f	ormed O	akland Raiders' AFL
2		Larry Gagner	G	Pittsburgh Steelers	franchise.			
3		Larry Gagner	G	Miami Dolphins (AFL)				
3		Randy Jackson	T	Buffalo Bills (AFL)		10	EO	
4		Randy Jackson	T	Chicago Bears			59	
6		Charley Casey	FL	Atlanta Falcons	9	Bobby Joe Green	HB	San Francisco 49ers
15		Hal Seymour	HBK	Washington Redskins	16	Dan Edgington	Е	Green Bay Packers
18		Hal Seymour	HBK	Kansas City Chiefs (AFL)	24	Joe Hergert	С	Green Bay Packers
		190	65		28	Don Fleming	В	Chicago Cardinals
5		Roger Pettee	LB	Dallas Cowboys	29	Perry McGriff	В	Balitmore Colts
6		A. Dennis Murphy	T	Houston Oilers (AFL)		19	58	
10		Frank Pennie	Ť	Detroit Lions	2	Charles Mitchell		Cleveland Browns
10		A. Dennis Murphy	T	Chicago Bears	2 9	Bernie Parrish	G B	Cleveland Browns
15		Larry Gagner	Ť	Cleveland Browns	10	Val Heckman	T	San Francisco 49ers
19		Berry Brown	ELB	Baltimore Colts	15	Ed Sears	В	Pittsburgh Steelers
-/		· · ·			20	Lou Pelham	E	Washington Redskins
		19	64		25	Jim Roundtree	В	Baltimore Colts
6		Russ Brown	E	Washington Redskins	<i>د</i> ے	Jiii Rounditee	ט	Dattimore Cons
7		Hagood Clarke, III	В	San Francisco 49ers				
15		Berry Brown	E	Pittsburgh Steelers				
18		Hagood Clarke, III	В	Buffalo Bills (AFL)				

DJ (O 1	19:	_	Т	LП	(Overall)		948 Pag	Tooms
	l) Name	Pos.	Team	$-\frac{Rd}{n}$	(Overall)		Pos.	Team Boston Yanks
4	Jackie Simpson	В	Baltimore Colts	8 20	(136th)	Bob Forbes *Bob Forbes	B B	New York Yankees (AAFC)
5	John Barrow	G	Detroit Lions	25 25	(13011)	Doug Beldon	В	Chicago Cardinals
5	Larry Wesley	T	New York Giants		All-Americ			from 1946-50, merging
8	Billy Booker	В	New York Giants					held its own seperate draft in
16	Joe Brodsky	В	Washington Redskins		7-49.	i tile 1770 seasoii. 1	петител	icia its own seperate arait in
18	Jim Eaton	E	New York Giants	1/1	/-1/.	_	212	
24	Donald Hicks	T	New York Giants			1	946	
	19	56		23		Kay Jamison	E	Los Angeles Rams
5	Don Chandler	В	New York Giants	24		Roger Adams	С	Pittsburgh Steelers
6	Fred Cason	В	New York Giants	30		Nick Klutka	E	Boston Yanks
16	Ray T. Brown	В	Chicago Bears			1	945	
25	Harry Spears	В	New York Giants	1		Paul Duhart		Dietahumah Chaolama
28	Bobby Lance	QB	Green Bay Packers	1 4			B C	Pittsburgh Steelers Pittsburgh Steelers
20	·		Citch Day 1 ackers	18		Roger Adams Broughton Willian		Chicago Bears
	19	<b>55</b>		10				Cilicago Deals
3	Malcolm Hammock	В	Chicago Cardinals			1	943	
23	George Medved	T	Los Angeles Rams	10		Fondren Mitchell	В	Chicago Cardinals
28	Arch Cassidy	T	Washington Redskins	25		Gene Lee	С	Brooklyn Dodgers
29	Bill Dearing	В	Detroit Lions	29		Floyd Konesty	G	Cleveland Rams
	·			29		Bill Corry	В	Washington Redskins
	19	<b>54</b>				. 1	942	C
2	Rick Casares	В	Chicago Bears			_		N
7	Jack O'Brian	E	Pittsburgh Steelers	20		Milton Hull	Т	New York Giants
8	Dan Hunter	T	Philadelphia Eagles			1	941	
15	Joe D'Agostino	G	Baltimore Colts	16		Julius Battista	G	New York Giants
17	Howard Chapman	T	Cleveland Browns	10				I VEW TOTK CHARIES
	19	52				1	940	
,			N	5		Clark Goff	T	Pittsburgh Steelers
4	Dwayne Douglas	T	New York Giants			1	938	
5	Buford Long	В	New York Giants					C1 1 1 D
17	Reed Quinn	В	Pittsburgh Steelers	6		Walter Mayberry	В	Cleveland Rams
22	Mike Kelly	Е	New York Giants					
25	Haywood Sullivan	В	Chicago Cardinals	Flo	orida Pl	layers Decla	ring fo	<b>or NFL Draft Early</b>
	19	<b>52</b>						_
13	Carroll McDonald	С	Detroit Lions			l oe h	layers (	J
	Charlie LaPradd	T	Green Bay Packers		0044 (4)	00	05 (0)	0000 (0)
25			GICCII Day I ackers		2011 (1)		05 (2)	2000 (2)
	19	5 <b>U</b>			Will Hill		ng Crowde	•
1	*Chuck Hunsinger	В	Chicago Bears		2010 (5)	Ciatr	ick Fason	Darrell Jackson
13	Fred Dempsey	T	Chicago Bears	(	Carlos Dunla	<b>20</b>	03 (5)	1999 (2)
14	Frank Kynes	С	Pittsburgh Steelers		Joe Haden	*	Grossman	Jevon Kearse
26	Gaspar Vaccaro	В	Pittsburgh Steelers	Aa	ron Hernan		or Jacobs	Reggie McGrew
*Pick acquired	in trade with the New Yor	rk Bullda			urkice Pour	,	Mitchell	66
i ick acquired	ii tiade with the i vew 101	ik Dunac	83		Major Wrigh	•	e Nattiel	1998 (2)
					, ,		Scott	Mo Collins
					2009 (1)			Jacquez Green
					Percy Harvi		02 (4)	1997 (2)
					2008 (1)		Caldwell	Ike Hilliard
				Γ	Perrick Harv	PV	Gaffney	Reidel Anthony
				L		IVIIKO	Pearson	·
					2007 (4)		Sheppard	1995 (1)
					Jarvis Moss	/11	01 (3)	Jack Jackson
					Reggie Nelso	<sup>on</sup> Ioh	n Capel	1994 (1)
				]	Brandon Sile	Kenya	tta Walker	Darren Mickell
					Ryan Smith	1	d Warren	
					2006 (1)	GCIdi	a maiitii	1990 (1)

**2006 (1)** Chad Jackson

**1990 (1)** Emmitt Smith

# HIGHEST TOTAL OF GATORS DRAFTED

Year

**Players** 

selected

Year

**Players** 

selected

# THE LAST TIME A GATOR WAS DRAFTED...

By Round	
----------	--

	Player	Team	Year
1st round:	Mike Pouncey	Miami	2011
2nd round:	Marcus Gilbert	Pittsburgh	2011
3rd round:	Major Wright	Chicago	2010
4th round:	Aaron Hernandez	New England	2010
5th round:	Ahmad Black	Tampa Bay	2011
6th round:	Ryan Smith	Tennessee	2007
7th round:	Maurice Hurt	Washington	2011

/ til round:	Maurice Fruit	washington	2011	
By Position				
	Player	Team	Year	Round
<b>OFFENSE</b>				
Quarterback:	Tim Tebow	Denver	2010	1st
Fullback:	Dexter McNabb	Green Bay	1992	5th
Running Back:	DeShawn Wynn	Green Bay	2007	7th
Off. Tackle:	Marcus Gilbert	Pittsburgh	2011	2nd
Off. Guard:	Maurice Hurt	Washington	2011	7th
Center:	Mike Pouncey	Miami	2011	1st
Wide Receiver:	Riley Cooper	Philadelphia	2010	5th
Tight End:	Aaron Hernandez	New England	2010	4th
<b>DEFENSE</b>				
Tackle:	Marcus Thomas	Denver	2007	4th
End:	Jermaine Cunningham	New England	2010	2nd
	Carlos Dunlap	Cincinnati	2010	2nd
Linebacker:	Brandon Spikes	New England	2010	2nd
Cornerback:	Joe Haden	Cleveland	2010	1st
Safety:	Ahmad Black	Tampa Bay	2011	5th
SPECIALISTS				
Punter:	Ray Criswell	Philadelphia	1986	5th
Kicker:	Jeff Chandler	San Francisco	2002	4th

### 

# FLORIDA GATORS IN THE NFL DRAFT 1936-2011 TEAM BY TEAM DRAFT HISTORIES

	<b>ARIZONA CARDINALS</b>			C	LEVELAND BROWNS				<b>HOUSTON TEXANS</b>	
YEAR	RD PLAYER	POS	2010		Joe Haden	CB	2002	2	Jabar Gaffney	WR
1999	2 Johnny Rutledge	LB	2002	-	Andra Davis	LB			NDIANAPOLIS COLTS	
1993	7 Will White	DB	2001		Gerard Warren	DT	1999		Mike Peterson	LB
1982	2 David Galloway	DT	1988		Clifford Charlton	OLB	1995		Ellis Johnson	DT
1978	5 Earl Carr	RB	1965		Larry Gagner	T	1992		Anthony McCoy	DT
1959	28 Don Fleming	В	1963		Lindy Infante	HB	1992		Michael Brandon	DL
1955	3 Malcolm Hammock	В	1958		Charles Mitchell	G	1990		Stacey Simmons	WR
1953	25 Haywood Sullivan	В	1958	9		В	1965		Joseph B. Brown	E-LB
1948 1943	<ul><li>25 Doug Beldon</li><li>10 Fondren Mitchell</li></ul>	B B	1954		Howard Chapman	T	1960		Bob Wehking	C
	nise known as the Phoenix Cardinals from				is a member of the All-American Foo ior to 1950.	otball	1960		Jim Beaver	Ť
1989-19					oved from Cleveland to Baltimore pr	rior to	1959		Perry McGriff	В
** Franc	chise located in St. Louis prior to 1988, in	Chicago	the 1996			.101 10	1958		Jim Roundtree	В
prior to		U			DALLAS COWBOYS		1957		Jackie Simpson	В
	ATLANTA FALCONS		1994		Willie Jackson	WR	1954		Joe D'Agnostino	G
1998	6 Elijah Williams	DB	1991		Godfrey Miles	LB	* Franch	ise lo	cated in Baltimore prior to 1984.	
1994	6 Harrison Houston	WR	1990	1	Emmitt Smith	RB		JA	CKSONVILLE JAGUARS	
1992	7 Tim Paulk	LB	1989		Rhondy Weston	DT	2008		Derrick Harvey	DE
1976	13 Mike Williams	T	1987		Jeff Zimmerman	OL	2007	1	Reggie Nelson	S
1975	2 Ralph Ortega	LB	1987		Scott Armstrong	ILB	2006	7	Dee Webb	DB
1974	4 Vince Kendrick	RB	1985		Crawford Ker	OT	2004	7	Bobby McCray	DE
1967	3 Jimmy Jordan	HB	1984	9	John Hunt	OG	2002	2	Mike Pearson	OT
1966	6 Charley Casey	WR	1983	4	Chris Faulkner	TE	1998	1	Fred Taylor	RB
	BALTIMORE RAVENS		1975		Richard Lawless	G	1996	6	Chris Doering	WR
2000	1 Travis Taylor	WR	1972		Carlos Alvarez	WR		14	ANSAS CITY CHIEFS	
1997	5 Jeff Mitchell	С	1965		Roger Petee	LB	1992		Darren Mickell	DE
1996	6 Dexter Daniels	LB	1961	13	Don Goodman	В	1984		Randy Clark	DB
	BUFFALO BILLS				DENVER BRONCOS		1981		Dock Luckie	DT
1078	2 Scott Hutchinson	DE	2010	1	Tim Tebow	QB	1979		Mike Dupree	LB
1978 1968	3 Richard Trapp	E	2007		Jarvis Moss	DE	1966		Harold Seymour	HB-K
1966	3 Randy Jackson	T	2007	4	Marcus Thomas	DT	1962		Don Goodman	НВ
1964	18 Hagood Clarke, III	В	2003	7	Clint Mitchell	DE	*1960		Jim Beaver	T
1963	11 Lindy Infante	HB	2000		Cooper Carlisle	OG	# Supple			
1962	8 Paul White	HB	1999		Travis McGriff	WR			own as Dallas Texans prior to 1963.	
1962	29 Jim Beaver	G	1996		Mark Campbell	DE			n the 1960 AFL Organizational Draf	ft (no
	CHICAGO BEARS		1987	1	Ricky Nattiel	WR	rounds r	ecord	led).	
2010	3 Major Wright	S	1985		Billy Hinson	OG			MIAMI DOLPHINS	
2003	1 Rex Grossman	QB	1985		Gary Rolle	WR	2011	1	Mike Pouncey	OL
2003	4 Todd Johnson	FS	1984 1963		Tony Lilly Anton Peters	DB T	2005		Channing Crowder	LB
2003	4 Ian Scott	DT	1963		Bruce Starling	HB	1994		William Gaines	DT
2003	4 Tron LaFavor	DT	1961		Pat Patchen	E	1989	1	Louis Oliver	FS
2002	4 Alex Brown	DE	*1960		William D. Hudson	Ē	1988	2	Jarvis Williams	DB
2001	7 John Capel	WR			Bobby Joe Green	HB	1988	,	Kerwin Bell	QB
1995	4 Jack Jackson	WR			e 1960 AFL Organizational Draft (no		1985		Lorenzo Hampton	RB
1989	1 Trace Armstrong	DT	recorded				1974		Nat Moore	WR
1986	1 Neal Anderson	RB			DETROIT LIONS		1974		Jim Revels	DB
1984	1 Wilber Marshall	LB	1985	1	Lomas Brown	OT	1966		Larry Gagner	G
1966	4 Randy Jackson	T	1983		James Jones	RB			AINNESOTA VIKINGS	
1965	10 A. Dennis Murphy	T	1969		James Yarbrough	TE	2009		Percy Harvin	WR
1956	16 Ray T. Brown	В	1965		Frank Pennie	T	2005		Ciatrick Fason	TB
1954	2 Rick Casaress	В	1957		John Barrow	Ğ	2003	6	Mike Nattiel	OLB
1950	1 *Chuck Hunsinger	В	1955		Bill Dearing	В	1992	10	Brad Culpepper	DL
1950	13 James F. Murphy	T	1952	13	Caroll McDonald	C	1990	5		FB
1945 * Dialar	18 Broughton Williams	Е	* Franch	ise lo	cated in Portsmouth prior to 1934 ar	nd	1987		Keith Williams	DT
	equired in trade with New York Bulldogs. hise known as the Staleys prior to 1922.		known a	s the	Spartans.		1985		Tim Newton	MG
Tranci	· · · · · · · · · · · · · · · · · · ·			G	REEN BAY PACKERS		1973		Fred Abbott	LB
2010	CINCINNATI BENGALS	DE	2007		DeShawn Wynn	RB	1963		Robert Hoover	В
2010	2 Carlos Dunlap	DE	2000		Eugene McĆaslin	LB	1962	8	Paul White	HB
2008	3 Andre Caldwell	WR DR	1992	5	Dexter McNabb	RB				
2004 2002	Keiwan Ratliff     Marquand Manuel	DB SS	1978		Willie Wilder	RB				
1991	6 Richard Fain	DB	1978		Mark Totten	C				
1981	2 Cris Collinsworth	WR	1972		Mike Rich	RB				
1975	1 Glenn Cameron	LB	1959		Dan Edgington	E				
1///	Talenn Cameron									
			1959		Joe Hergert	C				
1969	5 Guy Dennis	G	1959 1956 1952	28	Joe Hergert Bobby Lance Charlie LaPradd	QB T				

VEAD	NEW ENGLAND PATRIO		1961 1954	8 Jim Beaver 8 Dan Hunter	G T	1959 1958	9 Bobby Joe Green 10 Val Heckman	HB T
<u>YEAR</u> 2010	2 Jermaine Cunningham	POS DE		PITTSBURGH STEELI	_	* Franch	nise was a member of the All-American	•
2010	2 Brandon Spikes	LB	2011	2 Marcus Gilbert	OT	Confere	ence prior to 1950.	
2010	4 Aaron Hernandez	TE	2011 2010	Maurkice Pouncey	C		SEATTLE SEAHAWKS	
2006	2 Chad Jackson	WR	2010	7 Dallas Baker	WR	2000	3 Darrell Jackson	WR
2006	6 Jeremy Mincey	DE	2004	3 Max Starks	OL	1996	6 Reggie Green	OL
2004	3 Guss Scott	S	1992	8 Hesham Ismail	OL	1996	7 Johnie Church	DE
1999	3 Tony George	DB	1991	1 Huey Richardson	DE	1995	6 Henry McMillian	DT
1993	6 Lawrence Hatch	DB	1991	3 Ernie Mills	WR	1986	1 John L. Williams	FB
1986	7 Ray McDonald	WR	1981	7 David Little	LB	1986	8 Alonzo Mitz	DT
1982	10 Brian Clark 11 Charlie Williams	K	1977	10 Alvin Cowans	DB	1976 1976	<ul><li>2 Sammy Green</li><li>6 Alvis Darby</li></ul>	LB TE
1978		LB	1977	12 Jimmy Stephens	TE	19/0	•	
	<b>NEW ORLEANS SAINT</b>		1976	14 Wayne Fields	DB		TAMPA BAY BUCCANEE	
1998	4 Fred Weary	DB	1972	14 Tommy Durrance	RB	2011	5 Ahmad Black	S
1997	4 Danny Wuerffel	QB	1966	2 Larry Gagner	G E	2001	1 Kenyatta Walker	OT
1988	6 Bob Sims	OG	1964	15 Joseph Brown 15 Ed Sears	B B	1998	2 Jacquez Green	WR
1978	1 Wes Chandler	WR	1958 1954	7 Jack O'Brien	E	1997 1996	1 Reidel Anthony	WR OT
1974	5 Joseph Parker	WR	1953	17 Reed Quinlan	B	1996	4 Jason Odom 2 Errict Rhett	RB
	NEW YORK GIANTS		1950	14 James W. Kynes, Jr.	C	1980	3 Scot Brantley	LB
2001	4 Jesse Palmer	4	1950	26 Gaspar Vaccaro	В	1980	10 Robert Morgan	RB
1997	1	WR	1946	24 Roger Adams	Č	1976	2 Jimmy DuBose	RB
1987	2 Adrian White	DB	1945	1 Paul DuHart	В	17,0	•	KD
1963	2 Frank Lasky	T	1945	4 Roger Adams	Č	2007	TENNESSEE TITANS	O.P.
1963	2 Dick Skelly	В	1940	5 Clark Goff	T	2007	6 Ryan Smith	CB
1957	5 Larry Wesley	T	* Franch	ise known as the Pittsburgh Pirates	prior to 1941.	2005	7 Reynaldo Hill	DB
1957	8 William Booker	В		_	1	2004	2 Ben Troupe	TE
1957	18 Jim Eaton	E		ST. LOUIS RAMS		2000	3 Erron Kinney	TE
1957	24 Donald Hicks	T	1995	1 Kevin Carter	DE	1999	<ul><li>1 Jevon Kearse</li><li>3 Zach Piller</li></ul>	LB OT
1956	5 Don Chandler	В	1990	9 Tony Lomack	WR	1999 1989	1 David Williams	OT
1956	6 Fred Cason	В	1981	7 Mike Clark	DE	1974	12 Ricky S. Brown	LB
1956	25 Harry Spears	В	1955	23 George Medved	T	1965	6 A. Dennis Murphy	Т
1953	4 Everett Douglas	T	1972	11 Willie B. Jackson	WR		nise moved from Houston to Tennesse	_
1953	5 Buford Long 22 Mike Kelly	В	1971	1 Jack Youngblood	DE	1998 sea		c prior to t
1953 1942	20 Milton Hull	E T	1969 1963	<ul><li>1 W. Larry Smith</li><li>8 Anton Peters</li></ul>	RB T		<b>WASHINGTON REDSKI</b>	NC
1941	16 Julius Battista	G	1946	23 Kay Jamison	Ë	2011	7 Maurice Hurt	G
1/11		G	1943	29 Floyd Konesty	Ğ	2003	2 Taylor Jacobs	WR
1000	NEW YORK JETS		1938	6 Walt Mayberry	В	1991	8 Jimmy Spencer	DB
1992	5 Cal Dixon	С		ise located in Cleveland prior to 19	46	1978	6 Tony Green	RB
1983	11 Dan Fike	OT W/D		ise moved to St. Louis from Los An		1966	15 Harold Seymour	HB-I
1978 1978	8 Derrick Gaffney 12 Alan Williams	WR P			_	1964	6 Merrell Brown	E
1976	7 James Richards	RB	2005	SAN DIEGO CHARGE		1960	6 William Hudson	E
1970	1 Steve Tannen	DB	2007	/ Brandon Siler	LB	1958	20 Lou Pelham	E
1962	31 Louis Hicks	T	2002	2 Reche Caldwell	WR	1957	16 Joe Brodsky	В
	hise known as New York Titans prior t		1986	5 Patrick Miller	OLB	1955	28 Arch Cassidy	Т
T Turrer	-	.0 1909.	1970	10 Malcolm Steen	G	1943	29 Bill Corry	В
	OAKLAND RAIDERS	TWD	1969	17 R. Larry Rentz	DB T		nise located in Boston prior to 1937 ar	nd known a
2009	4 Louis Murphy	WR	1963 1961	14 Frank Lasky 19 Jack Espanship	HB	the Bray	res prior to 1933.	
1998	1 Mo Collins	OT	*1960	- Perry McGriff	E			
992	6 Tony Rowell	OT T	*1960	- Bob Wehking	Č		<b>SELECTIONS MADE</b>	RV
		1		•				
962	15 Thomas F. Dean	E	* Franch	ice located in Loc Angeles prior to 1	962		<b>TEAMS NOW DEFUN</b>	1:1
1962 1960	— Dan Edgington	E		ise located in Los Angeles prior to 1 ed in 1960 AFL Organizational Dr			I LAMO MOTI DEI OM	UI
1962 1960 Franch	<ul> <li>Dan Edgington</li> <li>hise located in Los Angeles from 1982</li> </ul>			ed in 1960 AFL Organizational Dr				01
1962 *1960 * Franch ** Select	<ul> <li>— Dan Edgington</li> <li>hise located in Los Angeles from 1982</li> <li>cted by Minneapolis in the 1960 AFL</li> </ul>		** Select	ed in 1960 AFL Organizational Dr .)	aft (no rounds	VEAD	<b>BOSTON YANKS</b>	
1962 *1960 * Franch ** Select Organiz Minneap	— Dan Edgington hise located in Los Angeles from 1982 tted by Minneapolis in the 1960 AFL zational Draft (no rounds recorded). apolis subsequently withdrew from the	-95. league in lieu	** Select recorded	ed in 1960 AFL Organizational Dr .) SAN FRANCISCO 491	aft (no rounds	<u>YEAR</u>	<b>BOSTON YANKS</b> RD PLAYER	POS
1962 1960 Franch Select Organiz Minneap of receiv	Dan Edgington hise located in Los Angeles from 1982 tted by Minneapolis in the 1960 AFL zational Draft (no rounds recorded). apolis subsequently withdrew from the ving an NFL franchise. All selections m	league in lieu lade by	** Select recorded	ed in 1960 AFL Organizational Dr .) <b>SAN FRANCISCO 49I</b> 3 Ray McDonald	aft (no rounds  ERS  DE	1948	BOSTON YANKS RD PLAYER 8 Bob Forbes	POS B
1962 1960 Franch Select Organiz Minneap of receiv	— Dan Edgington hise located in Los Angeles from 1982 tted by Minneapolis in the 1960 AFL zational Draft (no rounds recorded). apolis subsequently withdrew from the	league in lieu lade by	** Select recorded 2007 2007	ed in 1960 AFL Organizational Dr.)  SAN FRANCISCO 491  3 Ray McDonald  4 Joe Cohen	ers DE DE	1948 1946	BOSTON YANKS RD PLAYER  8 Bob Forbes 30 Nick Klutka	POS
1962 *1960 * Franch ** Select Organiz Minneaj of receiv	— Dan Edgington  thise located in Los Angeles from 1982  ted by Minneapolis in the 1960 AFL  zational Draft (no rounds recorded).  apolis subsequently withdrew from the  ving an NFL franchise. All selections m  apolis reverted to the expansion Oaklan	-95. league in lieu ade by d Raiders.	** Select recorded 2007 2007 2003	ed in 1960 AFL Organizational Dr.)  SAN FRANCISCO 491  3 Ray McDonald  4 Joe Cohen  5 Aaron Walker	ERS DE DE TE	1948 1946	BOSTON YANKS RD PLAYER  8 Bob Forbes 30 Nick Klutka hise folded after the 1948 season.	POS B E
1962 *1960 * Franch ** Select Organiz Minneap of receiv Minneap	— Dan Edgington hise located in Los Angeles from 1982 cted by Minneapolis in the 1960 AFL zational Draft (no rounds recorded). apolis subsequently withdrew from the ving an NFL franchise. All selections m apolis reverted to the expansion Oaklan  PHILADELPHIA EAGLI	-95. league in lieu ade by d Raiders. <b>ES</b>	** Select recorded 2007 2007 2003 2002	ed in 1960 AFL Organizational Dr.)  SAN FRANCISCO 491  3 Ray McDonald  4 Joe Cohen  5 Aaron Walker  4 Jeff Chandler	ERS  DE DE TE PK	1948 1946	BOSTON YANKS RD PLAYER  8 Bob Forbes 30 Nick Klutka	POS B E
1962 1960 Franch * Select Organiz Minneau of receiv Minneau	— Dan Edgington  hise located in Los Angeles from 1982  cted by Minneapolis in the 1960 AFL  zational Draft (no rounds recorded).  apolis subsequently withdrew from the  ving an NFL franchise. All selections m  apolis reverted to the expansion Oaklan  PHILADELPHIA EAGLI  5 Riley Cooper	-95.  league in lieu ade by d Raiders.  ES  WR	** Select recorded 2007 2007 2003 2002 1999	ed in 1960 AFL Organizational Dr.)  SAN FRANCISCO 491  3 Ray McDonald  4 Joe Cohen  5 Aaron Walker  4 Jeff Chandler  1 Reggie McGrew	ERS  DE  DE  TE  PK  DT	1948 1946 * Franch	BOSTON YANKS RD PLAYER  8 Bob Forbes 30 Nick Klutka hise folded after the 1948 season.  BROOKLYN DODGERS	POS B E
1962 Franch Franch* Select Organiz Minneau Minneau Minneau 2010 2009	— Dan Edgington thise located in Los Angeles from 1982 cted by Minneapolis in the 1960 AFL zational Draft (no rounds recorded). apolis subsequently withdrew from the ving an NFL franchise. All selections m apolis reverted to the expansion Oaklan  PHILADELPHIA EAGLI 5 Riley Cooper 5 Cornelius Ingram	-95.  league in lieu ade by d Raiders.  ES  WR TE	2007 2007 2003 2002 1999 1999	ed in 1960 AFL Organizational Dr.)  SAN FRANCISCO 491  3 Ray McDonald  4 Joe Cohen  5 Aaron Walker  4 Jeff Chandler  1 Reggie McGrew  5 Terry Jackson	ERS  DE  DE  TE  PK  DT  RB	1948 1946 * Franch	BOSTON YANKS RD PLAYER  8 Bob Forbes 30 Nick Klutka nise folded after the 1948 season.  BROOKLYN DODGERS 25 Gene Lee	POS B E
1962 *1960 *Franch * Franch * Select Organiz Minneap of receiv Minneap 2010 2009	— Dan Edgington thise located in Los Angeles from 1982 cted by Minneapolis in the 1960 AFL zational Draft (no rounds recorded). apolis subsequently withdrew from the ving an NFL franchise. All selections m apolis reverted to the expansion Oaklan  PHILADELPHIA EAGLI 5 Riley Cooper 5 Cornelius Ingram 1 Lito Sheppard	-95.  league in lieu ade by d Raiders.  ES  WR TE CB	2007 2007 2003 2002 1999 1983	ed in 1960 AFL Organizational Dr.)  SAN FRANCISCO 49I  3 Ray McDonald  4 Joe Cohen  5 Aaron Walker  4 Jeff Chandler  1 Reggie McGrew  5 Terry Jackson  9 Mike Mularky	ERS  DE DE TE PK DT RB TE	1948 1946 * Franch 1943 * Franch	BOSTON YANKS RD PLAYER  8 Bob Forbes 30 Nick Klutka nise folded after the 1948 season.  BROOKLYN DODGERS 25 Gene Lee nise folded after the 1944 season.	POS B E
1962 f1960 f Franch f Franch f Select Organiz Minneap f receiv Minneap 2010 2009 2002	— Dan Edgington thise located in Los Angeles from 1982 cted by Minneapolis in the 1960 AFL zational Draft (no rounds recorded). apolis subsequently withdrew from the ving an NFL franchise. All selections m apolis reverted to the expansion Oaklan  PHILADELPHIA EAGLI 5 Riley Cooper 5 Cornelius Ingram	-95.  league in lieu ade by d Raiders.  ES  WR TE	** Select recorded 2007 2007 2003 2002 1999 1983 1978	ed in 1960 AFL Organizational Dr.)  SAN FRANCISCO 49I  3 Ray McDonald  4 Joe Cohen  5 Aaron Walker  4 Jeff Chandler  1 Reggie McGrew  5 Terry Jackson  9 Mike Mularky  4 Terry LeCount	ERS  DE DE TE PK DT RB TE WR	1948 1946 * Franch 1943 * Franch	BOSTON YANKS RD PLAYER  8 Bob Forbes 30 Nick Klutka nise folded after the 1948 season.  BROOKLYN DODGERS 25 Gene Lee	POS B E
1962 1960 Franch * Select Organiz Minneau of receiv Minneau 2010 2009 2002 1992 1987	— Dan Edgington thise located in Los Angeles from 1982 cted by Minneapolis in the 1960 AFL zational Draft (no rounds recorded). apolis subsequently withdrew from the ving an NFL franchise. All selections m apolis reverted to the expansion Oaklan  PHILADELPHIA EAGLI 5 Riley Cooper 5 Cornelius Ingram 1 Lito Sheppard 10 Ephesians Bartley	league in lieu ade by d Raiders.  WR TE CB LB	** Select recorded 2007 2007 2003 2002 1999 1983 1978 1977	ed in 1960 AFL Organizational Dr.)  SAN FRANCISCO 49I  3 Ray McDonald  4 Joe Cohen  5 Aaron Walker  4 Jeff Chandler  1 Reggie McGrew  5 Terry Jackson  9 Mike Mularky  4 Terry LeCount  9 David Posey	ERS  DE DE TE PK DT RB TE WR K	1948 1946 * Franch 1943 * Franch	BOSTON YANKS RD PLAYER  8 Bob Forbes 30 Nick Klutka nise folded after the 1948 season.  BROOKLYN DODGERS 25 Gene Lee nise folded after the 1944 season.	POS B E
1962 1960 Franch Select Organiz Minneap of receiv Minneap 2010 2009 2002 1992 1987	— Dan Edgington thise located in Los Angeles from 1982 cted by Minneapolis in the 1960 AFL zational Draft (no rounds recorded). apolis subsequently withdrew from the ving an NFL franchise. All selections m apolis reverted to the expansion Oaklan  PHILADELPHIA EAGLI 5 Riley Cooper 5 Cornelius Ingram 1 Lito Sheppard 10 Ephesians Bartley 6 Ron Moten	league in lieu ade by d Raiders.  WR TE CB LB OLB	** Select recorded 2007 2007 2003 2002 1999 1983 1978 1977 1976	sed in 1960 AFL Organizational Dr.)  SAN FRANCISCO 49I  3 Ray McDonald  4 Joe Cohen  5 Aaron Walker  4 Jeff Chandler  1 Reggie McGrew  5 Terry Jackson  9 Mike Mularky  4 Terry LeCount  9 David Posey  12 Gerald Loper	ERS  DE DE TE PK DT RB TE WR K G	1948 1946 * Franch 1943 * Franch	BOSTON YANKS RD PLAYER  8 Bob Forbes 30 Nick Klutka nise folded after the 1948 season.  BROOKLYN DODGERS 25 Gene Lee nise folded after the 1944 season.  IEW YORK YANKEES (AM 20 Bob Forbes	POS B E C
1962 *1960 * Franch ** Select Organiz Minneaj of receiv	— Dan Edgington thise located in Los Angeles from 1982 cted by Minneapolis in the 1960 AFL zational Draft (no rounds recorded). apolis subsequently withdrew from the ving an NFL franchise. All selections m apolis reverted to the expansion Oaklan  PHILADELPHIA EAGLI 5 Riley Cooper 5 Cornelius Ingram 1 Lito Sheppard 10 Ephesians Bartley 6 Ron Moten 2 Alonzo Johnson	-95.  league in lieu ade by d Raiders.  ES  WR TE CB LB OLB OLB	** Select recorded 2007 2007 2003 2002 1999 1983 1978 1977 1976 1975	ed in 1960 AFL Organizational Dr.)  SAN FRANCISCO 49I  3 Ray McDonald  4 Joe Cohen  5 Aaron Walker  4 Jeff Chandler  1 Reggie McGrew  5 Terry Jackson  9 Mike Mularky  4 Terry LeCount  9 David Posey  12 Gerald Loper  8 Preston Kendrick	ERS  DE DE TE PK DT RB TE WR K G LB	1948 1946 * Franch 1943 * Franch 1948 * Franch	BOSTON YANKS RD PLAYER  8 Bob Forbes 30 Nick Klutka nise folded after the 1948 season.  BROOKLYN DODGERS 25 Gene Lee nise folded after the 1944 season.  IEW YORK YANKEES (AL 20 Bob Forbes nise was a member of the All-American	POS B E C AFC) B n Football
1962 *1960 *Franch *Select Organiz Minneap of receiv Minneap 2010 2009 2002 1992 1987 1986 1986	— Dan Edgington thise located in Los Angeles from 1982 cted by Minneapolis in the 1960 AFL zational Draft (no rounds recorded). apolis subsequently withdrew from the ving an NFL franchise. All selections m apolis reverted to the expansion Oaklan  PHILADELPHIA EAGLI 5 Riley Cooper 5 Cornelius Ingram 1 Lito Sheppard 10 Ephesians Bartley 6 Ron Moten 2 Alonzo Johnson 5 Ray Criswell	league in lieu ade by d Raiders.  WR TE CB LB OLB OLB P	** Select recorded 2007 2007 2003 2002 1999 1983 1978 1977 1976	sed in 1960 AFL Organizational Dr.)  SAN FRANCISCO 49I  3 Ray McDonald  4 Joe Cohen  5 Aaron Walker  4 Jeff Chandler  1 Reggie McGrew  5 Terry Jackson  9 Mike Mularky  4 Terry LeCount  9 David Posey  12 Gerald Loper	ERS  DE DE TE PK DT RB TE WR K G	1948 1946 * Franch 1943 * Franch <b>N</b> 1948 * Franch Confere held its	BOSTON YANKS RD PLAYER  8 Bob Forbes 30 Nick Klutka nise folded after the 1948 season.  BROOKLYN DODGERS 25 Gene Lee nise folded after the 1944 season.  IEW YORK YANKEES (AM 20 Bob Forbes	POS B E C AFC) B n Football 0. The AAI

# **Through the Years**

Rankings in parentheses are Associated Press rankings, with UF ranking listed first and opponent ranking listed second

190	D6 Jame	es Fors	vthe	191	3				G	. E. Pyle	11/13						
10/26	Rollins (Gainesville)		6-0	10/6		Southern (C	Gainesville	٠)		W 144-0	11/20			e)			W 26-0
11/2	Riverside AC (Gainesville)			10/1						L 55-0	11/25	ō	orpe (Colur <b>W</b>	nbus, Ga.)	T		L 21-0
11/4	Savannah AC (Savannah)		27-2	10/18		e (Gainesvi						<b>G</b> 9	<b>w</b> 6	L 3	0	<b>PT</b> 112	<b>OP</b> 91
11/9	Rollins (Winter Park)		6-0	10/25						L 13-3		9	6	3	U	112	91
11/16	Mercer (Macon)	L	27-3	11/8	0	arolina (Co					192	21				Willia	m Kline
11/18	Athens AC (Athens)	W	10-0	11/15		ıdel (Gaine							(C.1	1 C	\		
11/24	Gainesville AC (Gainesville)		6-0	11/27	Mercer (	Gainesville	e)			W 24-0	10/1			umbus, Ga.			
11/30	Riverside AC (Jacksonville)				G	W	L	T	PT	OP	10/8 10/10						
			P		7	4	3	0	228	94	10/10			Gainesville) e)			
	8 5 3 0	85 6	50	104	A			0.			10/13			lle)			
190	D7 lame	es Fors	vtho	<b>19</b> 1	4			Cha	rles J.	McCoy	10/22			nery)			
				10/10	Auburn	(Jacksonvil	le)			L 20-0	11/5			ımpa)			
10/13	Columbia AC (Savannah)		6-0	10/17	Kings C	ollege (Gai	nesville).			W 36-0	11/12			sa)			
10/20	Mercer (Gainesville)		6-0	10/26	Sewanee	(Jacksonvi	ille)			L 26-0	11/18			(Gainesvil			
10/27	Jacksonville AC (Jacksonville)		21-0	10/31		Southern (7					11/26	Ogletho	rpe (Gaine	sville)			W 21-3
11/3 11/10	Rollins (Gainesville)		9-4 17 0	11/7		(Gainesvil					12/3	North (	Carolina (Ja	cksonville)			L 14-10
11/10	Rollins (Winter Park)		0-0	11/14		idel (Charl						G	W	L	T	PT	OP
11/22			)P	11/26		Gainesville				W 14-0		11	6	3	2	134	61
			0		G	W	L	T	PT	OP	192	פס				\	171:
	00				7	5	2	0	152	46	19/						m Kline
190	Jame Jame	es Fors	ythe	191	5			Cha	rlac I	McCoy	10/7			le)			
10/10	Mercer (Macon)		24-0			(4.1					10/14		` ′				
10/17	Jacksonville AC (Jacksonville)		4-0	10/9		(Auburn) .				L 7-0	10/21			Tampa)			
10/21	Gainesville AC (Gainesville)		37-5	10/16		(Jacksonvi					10/28			Gainesville)			
10/24	Columbia College (Lake City)		6-0	10/30		Southern (C					11/4			(T)			
11/1	Rollins (Winter Park)		6-0	11/6		(Jacksonvil del (Caine					11/11			e (Tampa) . ıns)			
11/7	Stetson (Gainesville)		6-5	11/13 11/18		idel (Gaine Gainesville					11/18 11/25			ıns) ta)			
11/21	Jacksonville AC (Gainesville)		37-0	11/18		Gainesville Macon)				W 14-7 W 34-7	12/25			ra) rille)			W 12-0 W 47-14
11/26	Stetson (DeLand)		0-0	11/2)	G	<b>W</b>	L	T	PT	OP	12/2)	G	W	L	T	PT	OP
			<b>)P</b> (0		7	4	3	0	99	67		9	7	2	0	240	39
	8 5 2 1	90 4	:0			•	5	Ü		O,							
190	09	G.E.	Pvle	191	6			Cha	rles J.	McCoy	192	23				J. A. V	an Fleet
10/8	Gainesville AC (Gainesville)		5-0	10/14	Georgia	(Athens)				L 21-0	10/6	Army (V	West Point)				L 20-0
10/23	Olympics (Jacksonville)		9-0	10/21	Alabama	(Jacksonv	ille)			L 16-0	10/13	Georgia	Tech (Atla	nta)			T 7-7
10/30	Rollins (Gainesville)			10/28	Tennesse	e (Tampa)				L 24-0	10/19	Rollins (	(Gainesville	e)			W 28-0
11/6	Stetson (DeLand)		26-0	11/11	Auburn	(Jacksonvil	le)			L 20-0	10/27			pa)			
11/15	Rollins (Orlando)		28-3	11/18	Indiana	(Blooming	ton)			L 14-3	11/3			e) HC			
11/20	Olympics (Gainesville)	W	11-0		G	W	L	T	PT	OP	11/10			e)			
11/24	Stetson (Gainesville)	Т	5-5		5	0	5	0	3	95	11/17			Lakeland).			
11/28	Tallahassee (Gainesville)			191	7				,	N.D	11/24						T 13-13
		PT O		19						Al Buser	11/29		a (Birming <b>W</b>				W 16-6 <b>OP</b>
	8 6 1 1	96 3	4	10/13		arolina (Ga						<b>G</b> 9	<b>w</b> 6	<b>L</b> 1	2	<b>PT</b> 179	60
19	10	G.E.	Dylo	10/20		Gainesville							U	1	2	1/)	00
				10/27		outhern (C		′			192	24				IAV	an Fleet
10/8	Gainesville Guards (Gainesville)		23-0	11/3		(Auburn) .					10/4		(C-::11	e)			W 77-0
10/15	Georgia A&M (Jacksonville)		52-0 13-0	11/17		(Jacksonv					10/4			nta)			
10/26 11/5	Mercer (Macon)		13-0 6-2	11/29	Kentuck <b>G</b>	y (Lexingto <b>W</b>		T	PT	L 52-0 <b>OP</b>	10/11			oa)			
11/12	Rollins (Winter Park)		38-0		6	<b>w</b> 2	L 4	0	47	OP 247	10/15						
11/12	Charleston (Gainesville)		34-0			4	4	U	4/	41/	11/1			Gainesville)			
11/26	Columbia AC (Gainesville)			191	8				L	Al Buser	11/8		,				
		PT O		10/5		hnson (Ga	inecvilla)			L 14-2	11/14	Mercer	(Macon) .				L 10-0
	7 6 1 0	186 1	.5	10/)	G Camp Jo	W W	L L	T	PT	OP	11/22			Montgomer			
10	11	o -	Б.		1	0	1	0	2	14	11/27			) HC			
19		G.E.				v	•	3	-	**	12/6			(Jacksonvi			
10/7	The Citadel (Gainesville)		15-3	<b>19</b> 1	9				F	Al Buser		<b>G</b>	W	L	T	PT	OP
10/21	South Carolina (Columbia)		6-6	10/4		A&M (Ga	inesville)			W 33-2	_	10	6	2	2	212	44
10/25	Clemson (Clemson)		9-5	10/18		Gainesville				W 48-0	192	25				Tom 9	Sebring
11/4	Columbia College (Gainesville)		9-0	10/25						L 16-0			(C : : :II	.\			
11/11 11/30	Stetson (DeLand)		27-0	11/1		Southern (S					10/3 10/10		*	e) Gainesville)			W 24-0 W 9-0
11/30	Col. of Charleston (Jacksonville)			11/8		New Orlea		-						(Gainesvill			
			4	11/15						W 64-0	10/10 10/17			nta)			
		, I	-	11/22						W 13-0	10/1/			esville) HC			
19°	12	G.E.	Pyle	11/27	Ogletho	rpe (Gaine				W 14-7	10/31			e)			
10/12	Auburn (Auburn)		27-13		G	W	L	T	PT	OP	11/7			1)			
10/12	South Carolina (Gainesville)		10-6		8	5	3	0	174	46	11/14			mery)			
10/26	Georgia Tech (Jacksonville)		14-7	192	DO_				\	/ :	11/21			Гатра)			
11/4	College of Charleston (Gainesville)		78-0							am Kline	11/26	,	_	~_			W 17-14
11/15	Stetson (Gainesville)		23-7	10/9		y (Gainesv				W 21-0		G	W	L	T	PT	OP
11/28	Mercer (Jacksonville)	Т	0-0	10/16		Forfeit)						10	8	2	0	222	80
12/20	Tampa AC (Tampa)		44-0	10/23						W 13-0							
12/25	Vedado Club (Cuba Havana)			10/30		Valdosta) .											
			P	11/6		1 .				L 14-0							
	8 5 2 1	203 5	1)		otetson (	Gamesville	<i>z)</i>			W 21-0							

192	26	Tom	Sebring	193	32	Charles B	Bachman	193	38	Josh	n Cody
9/23	Florida Southern (Gainesville)		W 16-0	10/8	Sewanee (Jacksonville)		W 19-0	9/24	Stetson (Gainesville)	I	16-14
10/2	Chicago (Chicago)			10/15	The Citadel (Gainesville)		W 27-7	10/1	Mississippi State (Starkville)	I	22-0
10/6	Ole Miss (Gainesville)		L 12-7	10/22	N.C. State (Tampa)		L 17-6	10/8	Sewanee (Gainesville)	W	V 10-6
10/16	Mercer (Macon)		L 7-3	10/29	Georgia (Athens)			10/15	Miami (Gainesville)	I	. 19-7
10/23	Kentucky (Jacksonville)		L 18-13	11/5	North Carolina (Tampa)		L 18-13	10/22	Tampa (Tampa)		
10/30	Georgia (Athens)		L 32-9	11/12	Auburn (Montgomery)			10/29	Boston College (Gainesville)		
11/6	Clemson (Gainesville) HC			11/19	Georgia Tech (Gainesville) H			11/5	Georgia (Jacksonville)		
11/13	Alabama (Montgomery)		L 49-0	12/3	Tennessee (Jacksonville)		L 32-13	11/12	Maryland (Gainesville) HC		
11/20	Hampden-Sydney (Tampa)			12/7	UCLA (Gainesville)		W 12-2	11/19	Georgia Tech (Atlanta)		
11/27	Washington & Lee (Jacksonville)				G W L	T PT	OP	11/26	Auburn (Jacksonville)		
	G W L T	PT	OP		9 3 6	0 108	136	12/31	Temple (Gainesville)		20-12
	10 2 6 2	94	137	100	10	5.14	0			Γ PT 1 112	<b>OP</b> 149
192	97	Tom	Sebring	193			. Stanley	104			
				9/3	Stetson (Gainesville)			193	39	Josh	n Cody
9/24	Florida Southern (Gainesville)			10/7	Sewanee (Jacksonville)			9/23	Stetson (Gainesville)	W	V 21-0
10/1	Davidson (Gainesville)			10/14	N.C. State (Raleigh)			9/30	Texas (Austin)	I	12-0
10/8	Auburn (Auburn)			10/21	North Carolina (Gainesville)			10/7	Mississippi State (Gainesville)	I	. 14-0
10/15	Kentucky (Jacksonville)			10/28	Tennessee (Knoxville)			10/12	Boston College (Boston)		
10/23	N.C. State (Tampa)			11/4	Georgia (Jacksonville)			10/21	Tampa (Gainesville)		
10/30	Mercer (Gainesville) HC			11/11	Georgia Tech (Atlanta)			10/28	Maryland (College Park)		
11/6	Georgia (Jacksonville)			11/18	Auburn (Gainesville) HC			11/4	South Carolina (Columbia)		
11/12	Alabama (Montgomery)			12/2	Maryland (Tampa)		W 19-0	11/11	Georgia (Jacksonville)		
11/24	Washington & Lee (Jacksonville)				G W L	T PT	OP	11/18	Miami (Miami)	W	V 13-0
12/3	, ,	DT	W 7-6		9 5 3	1 114	53	11/25	Georgia Tech (Gainesville)	т.	21.7
	G W L T	PT	OP	193	2/	D I/	Ctorala:	11/20	(NR/19) HC		
	10 7 3 0	165	96				. Stanley	11/30	Auburn (Auburn)	Т <b>Г РТ</b>	7-7 <b>OP</b>
104	20	ula - D		9/29	Rollins (Jacksonville)					1 P1 1 78	66
192			achman_	10/6	VPI (Blacksburg)		W 20-13			1 /δ	00
10/6	Florida Southern (Gainesville)			10/13	Tulane (Gainesville)			194	40	Thomas	J. Lieh
10/13	Auburn (Gainesville)		W 27-0	10/20	N.C. State (Tampa)		W 14-0		Mississippi State (Gainesville)		
10/20	Mercer (Gainesville) HC		W 73-0	10/27	Maryland (College Park)		L 21-0	9/28 10/5			
10/27	N.C. State (Jacksonville)		W 14-7	11/3	Georgia (Jacksonville)		L 14-0	10/3	Tampa (Tampa)		
11/3	Sewanee (Jacksonville)		W 71-6	11/10	Ole Miss (Gainesville)			10/11	Maryland (Gainesville) HC		
11/10	Georgia (Savannah)		W 26-6	11/17	Auburn (Montgomery)		W 14-7	10/15	Tennessee (Knoxville) (NR/5)		
11/17	Clemson (Jacksonville)		W 27-6	11/24	Georgia Tech (Gainesville) H		W 13-12	11/9	Georgia (Jacksonville)		
11/29	Washington & Lee (Jacksonville)		W 60-6	12/1	Stetson (Gainesville)		W 14-0	11/16	Miami (Miami)		
12/8	Tennessee (Knoxville)		L 13-12		G W L	T PT	OP	11/23	Georgia Tech (Atlanta)		
	G W L T	PT	OP		10 6 3	1 113	110	11/30	Auburn (Columbus)		
	9 8 1 0	336	44	100	15	5.14	0	12/7	Texas (Gainesville)		
40	00		_	193	15 T	D. K.	. Stanley			Г РТ	OP
192	<b>29</b> Cha	arles B	achman	9/28	Stetson (Gainesville)		W 34-0		10 5 5	0 136	141
9/28	Florida Southern (Gainesville)		W 54-0	10/12	Tulane (New Orleans)		L 19-7	194	4.4		
					01.10 (0.6.1)		T 27 (			Thomas	Llieh
10/5	VMI (Tampa)		W 18-7	10/19	Ole Miss (Oxford)		L 27-6	10	<u> </u>	HIOHIAS	J. LIOD
10/5	VMI (Tampa)			10/19 10/26	Ole Miss (Oxtord)			9/20	Randolph Macon (Gainesville)		
10/5 10/11	Auburn (Montgomery)		W 19-0		Maryland (Gainesville) HC.		L 20-6			W	V 26-0
10/5 10/11 10/19	Auburn (Montgomery) Georgia Tech (Atlanta)		W 19-0 L 19-6	10/26			L 20-6 L 7-0	9/20	Randolph Macon (Gainesville)	W	V 26-0 - 6-0
10/5 10/11 10/19 10/26	Auburn (Montgomery)Georgia Tech (Atlanta)Georgia (Jacksonville)		W 19-0 L 19-6 W 18-6	10/26 11/2	Maryland (Gainesville) HC. Georgia (Jacksonville) Kentucky (Lexington)		L 20-6 L 7-0 L 15-6	9/20 9/27	Randolph Macon (Gainesville) Mississippi State (Starkville)	W	V 26-0 - 6-0 V 46-6
10/5 10/11 10/19	Auburn (Montgomery)		W 19-0 L 19-6 W 18-6 L 14-0	10/26 11/2 11/9	Maryland (Gainesville) HC. Georgia (Jacksonville)		L 20-6 L 7-0 L 15-6 W 20-0	9/20 9/27 10/4	Randolph Macon (Gainesville) Mississippi State (Starkville) Tampa (Gainesville)	W I	V 26-0 - 6-0 V 46-6 - 6-0
10/5 10/11 10/19 10/26 11/2 11/16	Auburn (Montgomery).  Georgia Tech (Atlanta)  Georgia (Jacksonville).  Harvard (Cambridge).  Clemson (Gainesville) HC		W 19-0 L 19-6 W 18-6 L 14-0 W 13-7	10/26 11/2 11/9 11/16	Maryland (Gainesville) HC. Georgia (Jacksonville) Kentucky (Lexington) Sewanee (Gainesville) Georgia Tech (Gainesville)		L 20-6 L 7-0 L 15-6 W 20-0 L 39-6	9/20 9/27 10/4 10/11	Randolph Macon (Gainesville)	W I W I I I I	V 26-0 . 6-0 V 46-6 . 6-0 . 13-12
10/5 10/11 10/19 10/26 11/2	Auburn (Montgomery)		W 19-0 L 19-6 W 18-6 L 14-0 W 13-7 W 20-7	10/26 11/2 11/9 11/16 11/25	Maryland (Gainesville) HC. Georgia (Jacksonville) Kentucky (Lexington) Sewanee (Gainesville)		L 20-6 L 7-0 L 15-6 W 20-0 L 39-6 L 27-6	9/20 9/27 10/4 10/11 10/18 10/25 11/8	Randolph Macon (Gainesville)		V 26-0 . 6-0 V 46-6 . 6-0 . 13-12 . 10-7 . 19-3
10/5 10/11 10/19 10/26 11/2 11/16 11/23	Auburn (Montgomery) Georgia Tech (Atlanta). Georgia (Jacksonville). Harvard (Cambridge). Clemson (Gainesville) HC. South Carolina (Columbia). Washington & Lee (Jacksonville).		W 19-0 L 19-6 W 18-6 L 14-0 W 13-7 W 20-7	10/26 11/2 11/9 11/16 11/25 11/30	Maryland (Gainesville) HC. Georgia (Jacksonville) Kentucky (Lexington) Sewanee (Gainesville) Georgia Tech (Gainesville) Auburn (Miami) South Carolina (Tampa)		L 20-6 L 7-0 L 15-6 W 20-0 L 39-6 L 27-6	9/20 9/27 10/4 10/11 10/18 10/25 11/8 11/15	Randolph Macon (Gainesville) Mississippi State (Starkville) Tampa (Gainesville) Villanova (Gainesville) Maryland (College Park) LSU (Baton Rouge) Georgia (Jacksonville) Miami (Miami)		V 26-0 V 46-6 L 6-0 L 13-12 L 10-7 L 19-3 V 14-0
10/5 10/11 10/19 10/26 11/2 11/16 11/23 11/28	Auburn (Montgomery)		W 19-0 L 19-6 W 18-6 L 14-0 W 13-7 W 20-7 W 25-7	10/26 11/2 11/9 11/16 11/25 11/30	Maryland (Gainesville) HC. Georgia (Jacksonville) Kentucky (Lexington) Sewanee (Gainesville) Georgia Tech (Gainesville) Auburn (Miami) South Carolina (Tampa)		L 20-6 L 7-0 L 15-6 W 20-0 L 39-6 L 27-6 W 22-0	9/20 9/27 10/4 10/11 10/18 10/25 11/8 11/15 11/22	Randolph Macon (Gainesville) Mississippi State (Starkville) Tampa (Gainesville) Villanova (Gainesville) Maryland (College Park) LSU (Baton Rouge) Georgia (Jacksonville) Miami (Miami) Georgia Tech (Gainesville) HC	W	V 26-0 . 6-0 V 46-6 . 6-0 . 13-12 . 10-7 . 19-3 V 14-0 V 14-7
10/5 10/11 10/19 10/26 11/2 11/16 11/23 11/28	Auburn (Montgomery)  Georgia Tech (Atlanta). Georgia (Jacksonville). Harvard (Cambridge). Clemson (Gainesville) HC. South Carolina (Columbia). Washington & Lee (Jacksonville). Oregon (Miami).		W 19-0 L 19-6 W 18-6 L 14-0 W 13-7 W 20-7 W 25-7 W 20-6	10/26 11/2 11/9 11/16 11/25 11/30 12/7	Maryland (Gainesville) HC. Georgia (Jacksonville) Kentucky (Lexington) Georgia Tech (Gainesville) Georgia Tech (Gainesville) Auburn (Miami) South Carolina (Tampa) G W L 10 3 7	T PT 0 113	L 20-6 L 7-0 L 15-6 W 20-0 L 39-6 L 27-6 W 22-0 <b>OP</b>	9/20 9/27 10/4 10/11 10/18 10/25 11/8 11/15	Randolph Macon (Gainesville) Mississippi State (Starkville) Tampa (Gainesville) Villanova (Gainesville) Maryland (College Park) LSU (Baton Rouge) Georgia (Jacksonville) Miami (Miami) Georgia Tech (Gainesville) HC UCLA (Jacksonville)	W W W W W W L	V 26-0 V 46-6 V 46-6 V 13-12 V 14-0 V 14-7 V 14-7 V 14-7
10/5 10/11 10/19 10/26 11/2 11/16 11/23 11/28 12/7	Auburn (Montgomery)	<b>PT</b> 193	W 19-0 L 19-6 W 18-6 L 14-0 W 13-7 W 20-7 W 25-7 W 20-6 <b>OP</b>	10/26 11/2 11/9 11/16 11/25 11/30 12/7	Maryland (Gainesville) HC. Georgia (Jacksonville) Kentucky (Lexington) Sewance (Gainesville) Georgia Tech (Gainesville) Auburn (Miami) South Carolina (Tampa) G W L 10 3 7	T PT 0 113	L 20-6 L 7-0 L 15-6 W 20-0 L 39-6 L 27-6 W 22-0 OP 154	9/20 9/27 10/4 10/11 10/18 10/25 11/8 11/15 11/22	Randolph Macon (Gainesville) Mississippi State (Starkville) Tampa (Gainesville) Villanova (Gainesville) Maryland (College Park) LSU (Baton Rouge) Georgia (Jacksonville) Miami (Miami) Georgia Tech (Gainesville) HC UCLA (Jacksonville) G W L	W	♥ 26-0 ♥ 46-6 □ 6-0 □ 13-12 □ 10-7 □ 19-3 ♥ 14-0 ♥ 14-7 □ 30-27 <b>OP</b>
10/5 10/11 10/19 10/26 11/2 11/16 11/23 11/28	Auburn (Montgomery)	PT 193	W 19-0 L 19-6 W 18-6 L 14-0 W 13-7 W 25-7 W 20-6 <b>OP</b> 73	10/26 11/2 11/9 11/16 11/25 11/30 12/7	Maryland (Gainesville) HC. Georgia (Jacksonville) Kentucky (Lexington)	T PT 0 113	L 20-6 L 7-0 L 15-6 W 20-0 L 39-6 L 27-6 W 22-0 OP 154 Sh Cody W 20-14	9/20 9/27 10/4 10/11 10/18 10/25 11/8 11/15 11/22 12/20	Randolph Macon (Gainesville) Mississippi State (Starkville) Tampa (Gainesville) Villanova (Gainesville) Maryland (College Park) LSU (Baton Rouge) Georgia (Jacksonville) Miamii (Miami) Georgia Tech (Gainesville) HC UCLA (Jacksonville) G W L 10 4 6	W	V 26-0 V 46-6 L 6-0 L 13-12 L 10-7 L 19-3 V 14-0 V 14-7 OP 97
10/5 10/11 10/19 10/26 11/2 11/16 11/23 11/28 12/7	Auburn (Montgomery)	PT 193	W 19-0 L 19-6 W 18-6 L 14-0 W 13-7 W 20-7 W 25-7 W 20-6 <b>OP</b>	10/26 11/2 11/9 11/16 11/25 11/30 12/7	Maryland (Gainesville) HC. Georgia (Jacksonville) Kentucky (Lexington) Sewanee (Gainesville) Georgia Tech (Gainesville) South Carolina (Tampa) G W L 10 3 7	T PT 0 113	L 20-6 L 7-0 L 15-6 W 20-0 L 39-6 L 27-6 W 22-0 OP 154 Sh Cody W 20-14 L 7-0	9/20 9/27 10/4 10/11 10/18 10/25 11/8 11/15 11/22	Randolph Macon (Gainesville) Mississippi State (Starkville) Tampa (Gainesville) Villanova (Gainesville) Maryland (College Park) LSU (Baton Rouge) Georgia (Jacksonville) Miamii (Miami) Georgia Tech (Gainesville) HC UCLA (Jacksonville) G W L 10 4 6		V 26-0 V 46-6 L 6-0 L 13-12 L 10-7 L 19-3 V 14-0 V 14-7 OP 97
10/5 10/11 10/19 10/26 11/2 11/16 11/23 11/28 12/7	Auburn (Montgomery)	PT 193	W 19-0 L 19-6 W 18-6 L 14-0 W 13-7 W 20-7 W 25-7 W 20-6 <b>OP</b> 73	10/26 11/2 11/9 11/16 11/25 11/30 12/7	Maryland (Gainesville) HC. Georgia (Jacksonville) Kentucky (Lexington)	T PT 0 113	L 20-6 L 7-0 L 15-6 W 20-0 L 39-6 L 27-6 W 22-0 OP 154 Sh Cody W 20-14 L 7-0	9/20 9/27 10/4 10/11 10/18 10/25 11/8 11/15 11/22 12/20	Randolph Macon (Gainesville) Mississippi State (Starkville) Tampa (Gainesville) Villanova (Gainesville) Maryland (College Park) LSU (Baton Rouge) Georgia (Jacksonville) Miami (Miami) Georgia Tech (Gainesville) HC UCLA (Jacksonville) G W L 10 4 6		V 26-0 V 46-6 V 46-6 C 6-0 I 13-12 I 10-7 I 19-3 V 14-0 V 14-7 OP 97 J. Lieb
10/5 10/11 10/19 10/26 11/2 11/16 11/23 11/28 12/7	Auburn (Montgomery)	PT 193	W 19-0 L 19-6 W 18-6 L 14-0 W 20-7 W 25-7 W 20-6 OP 73 Bachman W 45-7 W 27-0	10/26 11/2 11/9 11/16 11/25 11/30 12/7	Maryland (Gainesville) HC. Georgia (Jacksonville) Kentucky (Lexington) Sewanee (Gainesville)	T PT 0 113	L 20-6 L 7-0 L 15-6 W 20-0 L 39-6 L 27-6 W 22-0 OP 154 Sh Cody W 20-14 L 7-0 W 32-0 L 7-0	9/20 9/27 10/4 10/11 10/18 10/25 11/8 11/15 11/22 12/20	Randolph Macon (Gainesville) Mississippi State (Starkville) Tampa (Gainesville) Villanova (Gainesville) Maryland (College Park) LSU (Baton Rouge) Georgia (Jacksonville) Miami (Miami) Georgia Tech (Gainesville) HC UCLA (Jacksonville) G W L 10 4 6  122  Jax NAS (Jacksonville)		V 26-0 6-0 V 46-6 6-0 13-12 10-7 19-3 V 14-0 V 14-7 OP 97 J. Lieb
10/5 10/11 10/19 10/26 11/2 11/16 11/23 11/28 12/7	Auburn (Montgomery)	PT 193	W 19-0 L 19-6 W 18-6 L 14-0 W 20-7 W 20-7 W 20-6 OP 73 Bachman W 45-7 W 27-0 W 7-0	10/26 11/2 11/9 11/16 11/25 11/30 12/7	Maryland (Gainesville) HC. Georgia (Jacksonville) Kentucky (Lexington) Sewanee (Gainesville) Georgia Tech (Gainesville) Georgia Tech (Gainesville) South Carolina (Tampa) G W L 10 3 7  The Citadel (Gainesville) South Carolina (Columbia) Sewane (Gainesville) Kentucky (Lexington) Maryland (Gainesville) HC.	T PT 0 113	L 20-6 L 7-0 L 15-6 W 20-0 L 39-6 L 27-6 W 22-0 OP 154 Sh Cody W 20-14 L 7-0 W 32-0 L 7-0 W 7-6	9/20 9/27 10/4 10/11 10/18 10/25 11/8 11/15 11/22 12/20	Randolph Macon (Gainesville) Mississippi State (Starkville) Tampa (Gainesville) Villanova (Gainesville) Maryland (College Park) LSU (Baton Rouge) Georgia (Jacksonville) Miami (Miami) Georgia Tech (Gainesville) HC UCLA (Jacksonville)  G W L 10 4 6 6  12  Jax NAS (Jacksonville) Randolph Macon (Gainesville)		♥ 26-0
10/5 10/11 10/19 10/26 11/2 11/16 11/23 11/28 12/7	Auburn (Montgomery)	PT 193	W 19-0 L 19-6 W 18-6 L 14-0 W 13-7 W 20-7 W 20-6 <b>OP</b> 73 Sachman W 45-7 W 27-0 W 19-0	10/26 11/2 11/9 11/16 11/25 11/30 12/7 10/3 10/10 10/17 10/24	Maryland (Gainesville) HC. Georgia (Jacksonville) Kentucky (Lexington) Sewanee (Gainesville)	T PT 0 113	L 20-6 L 7-0 L 15-6 W 20-0 L 39-6 L 27-6 W 22-0 OP 154 Sh Cody W 20-14 L 7-0 W 32-0 L 7-0 W 7-6	9/20 9/27 10/4 10/11 10/18 10/25 11/8 11/15 11/22 12/20 <b>19/</b> 9/19 9/26 10/3	Randolph Macon (Gainesville) Mississippi State (Starkville) Tampa (Gainesville) Villanova (Gainesville) Willanova (Gainesville) Maryland (College Park) LSU (Baton Rouge) Georgia (Jacksonville) Miami (Miami) Georgia Tech (Gainesville) HC UCLA (Jacksonville)  G W L 10 4 6  10 4 6  10 4 6  10 4 6  10 4 6  10 4 6  10 4 6  10 4 6  10 4 6  10 4 6  10 4 6  10 4 6		V 26-0 - 6-0 V 46-6 - 6-0 - 13-12 - 19-3 V 14-0 V 14-7 OP 97 J. Lieb 20-7 V 45-0 V 26-6
10/5 10/11 10/19 10/26 11/2 11/16 11/23 11/28 12/7 19/27 10/4 10/11 10/18	Auburn (Montgomery).  Georgia Tech (Atlanta) Georgia (Jacksonville) Harvard (Cambridge) Clemson (Gainesville) HC South Carolina (Columbia).  Washington & Lee (Jacksonville) Oregon (Miami)  G W L T 10 8 2 0  Cha Florida Southern (Gainesville).  N.C. State (Tampa). Auburn (Jacksonville) Chicago (Chicago)	PT 193	W 19-0 L 19-6 W 18-6 L 14-0 W 20-7 W 20-7 W 20-6 OP 73 Sachman W 45-7 W 27-0 W 19-0 L 14-13	10/26 11/2 11/9 11/16 11/25 11/30 12/7 10/3 10/10 10/17 10/24 10/31	Maryland (Gainesville) HC. Georgia (Jacksonville) Kentucky (Lexington) Sewanee (Gainesville) Georgia Tech (Gainesville) Georgia Tech (Gainesville) South Carolina (Tampa) G W L 10 3 7  The Citadel (Gainesville) South Carolina (Columbia) Sewane (Gainesville) Kentucky (Lexington) Maryland (Gainesville) HC.	T PT 0 113	L 20-6 L 7-0 L 15-6 W 20-0 L 39-6 L 27-6 W 22-0 OP 154 Sh Cody W 20-14 L 7-0 W 32-0 L 7-0 W 7-6 L 26-8	9/20 9/27 10/4 10/11 10/18 10/25 11/8 11/15 11/22 12/20 <b>19</b> /19 9/19 9/26 10/3 10/10	Randolph Macon (Gainesville) Mississippi State (Starkville) Tampa (Gainesville) Villanova (Gainesville) Maryland (College Park) LSU (Baton Rouge) Georgia (Jacksonville) Miami (Miami) Georgia Tech (Gainesville) HC UCLA (Jacksonville) G W L 10 4 6  12  Jax NAS (Jacksonville) Randolph Macon (Gainesville) Tampa (Tampa) Auburn (Gainesville)	W   W	V 26-0 - 6-0 V 46-6 - 6-0 - 13-12 - 19-3 V 14-0 V 14-7 - 30-27 OP 97 J. Lieb - 20-7 V 45-0 V 26-6 V 6-0
10/5 10/11 10/19 10/26 11/2 11/16 11/23 11/28 12/7 19/27 10/4 10/11 10/18 10/25	Auburn (Montgomery).  Georgia Tech (Atlanta) Georgia (Jacksonville) Harvard (Cambridge) Clemson (Gainesville) HC South Carolina (Columbia).  Washington & Lee (Jacksonville) Oregon (Miami)  G W L T 10 8 2 0  Florida Southern (Gainesville).  N.C. State (Tampa). Auburn (Jacksonville) Chicago (Chicago) Furman (Gainesville)	PT 193	W 19-0 L 19-6 W 18-6 L 14-0 W 20-7 W 20-7 W 20-6 OP 73 Sachman W 45-7 W 27-0 W 7-0 W 7-0 L 14-13 T 0-0	10/26 11/2 11/9 11/16 11/25 11/30 12/7 10/3 10/10 10/17 10/24 10/31 11/7	Maryland (Gainesville) HC. Georgia (Jacksonville) Kentucky (Lexington) Sewanee (Gainesville) Georgia Tech (Gainesville) Georgia Tech (Gainesville) South Carolina (Tampa) G W L 10 3 7  The Citadel (Gainesville) South Carolina (Columbia). Stetson (Gainesville) Kentucky (Lexington)	T PT 0 113	L 20-6 L 7-0 L 15-6 W 20-0 L 39-6 L 27-6 W 22-0 OP 154 Sh Cody W 20-14 L 7-0 W 32-0 L 7-0 W 32-0 L 7-6 W 32-0	9/20 9/27 10/4 10/11 10/18 11/25 11/8 11/15 11/22 12/20 19/26 10/3 10/10 10/16	Randolph Macon (Gainesville) Mississippi State (Starkville) Tampa (Gainesville) Villanova (Gainesville) Maryland (College Park) LSU (Baton Rouge) Georgia (Jacksonville) Miami (Miami) Georgia Tech (Gainesville) HC. UCLA (Jacksonville)  G W L 10 4 6 0  12  Jax NAS (Jacksonville) Randolph Macon (Gainesville) Tampa (Tampa) Auburn (Gainesville) Villanova (Philadelphia)	W   W	V 26-0 - 6-0 V 46-6 - 6-0 - 13-12 - 19-3 V 14-0 V 14-7 - 30-27 OP 97 J. Lieb - 20-7 V 45-0 V 26-6 V 6-0
10/5 10/11 10/19 10/26 11/2 11/16 11/23 11/28 12/7 11/28 12/7	Auburn (Montgomery).  Georgia (Tach (Atlanta)  Georgia (Jacksonville)  Harvard (Cambridge)  Clemson (Gainesville) HC  South Carolina (Columbia).  Washington & Lee (Jacksonville)  Oregon (Miami)  G W L T  10 8 2 0  Eloida Southern (Gainesville)  N.C. State (Tampa)  Auburn (Jacksonville)  Auburn (Jacksonville)  Chicago (Chicago)  Furman (Gainesville)  Alabama (Gainesville)  Alabama (Gainesville) HC	PT 193	W 19-0 L 19-6 W 18-6 L 14-0 W 13-7 W 20-7 W 25-7 W 20-6 OP 73 Sachman W 45-7 W 27-0 W 7-0 W 19-0 L 14-13 T 0-0 L 20-0	10/26 11/2 11/9 11/16 11/25 11/30 12/7 10/3 10/10 10/17 10/24 10/31 11/7 11/14	Maryland (Gainesville) HC. Georgia (Jacksonville) Kentucky (Lexington) Sewanee (Gainesville) Georgia Tech (Gainesville) South Carolina (Tampa) G W L 10 3 7  The Citadel (Gainesville) South Carolina (Columbia). Stetson (Gainesville) Kentucky (Lexington)	T PT 0 113	L 20-6 L 7-0 L 15-6 W 20-0 L 39-6 L 27-6 W 22-0 OP 154 sh Cody W 20-14 L 7-0 W 32-0 L 7-0 W 7-6 L 26-8 W 18-7 L 38-14	9/20 9/27 10/4 10/11 10/18 10/25 11/8 11/15 11/22 12/20 <b>19</b> /19 9/19 9/26 10/3 10/10	Randolph Macon (Gainesville) Mississippi State (Starkville) Tampa (Gainesville) Villanova (Gainesville) Maryland (College Park) LSU (Baton Rouge) Georgia (Jacksonville) Miami (Miami) Georgia Tech (Gainesville) HC UCLA (Jacksonville)  G W L 10 4 6 6  12  Jax NAS (Jacksonville) Randolph Macon (Gainesville) Tampa (Tampa) Auburn (Gainesville) Mississippi State (Gainesville)	W	V 26-0 V 46-6 C 6-0 V 46-6 C 13-12 10-7 19-3 V 14-7 V 14-7 OP 97 J. Lieb 20-7 V 45-0 V 26-6 V 6-0 13-3
10/5 10/11 10/19 10/26 11/2 11/16 11/23 11/28 12/7 11/28 12/7	Auburn (Montgomery).  Georgia Tech (Atlanta) Georgia (Jacksonville) Harvard (Cambridge) Clemson (Gainesville) HC South Carolina (Columbia).  Washington & Lee (Jacksonville) Oregon (Miami)  G W L T 10 8 2 0  SIO Cha Florida Southern (Gainesville).  N.C. State (Tampa). Auburn (Jacksonville) Chicago (Chicago) Furman (Gainesville) Georgia (Savannah). Alabama (Gainesville) HC Clemson (Calhoun, S.C.)	PT 193	W 19-0 L 19-6 W 18-6 L 14-0 W 20-7 W 25-7 W 20-6 OP 73 Bachman W 45-7 W 27-0 W 19-0 L 14-13 T 0-0 U 27-0	10/26 11/2 11/9 11/16 11/25 11/30 12/7 10/3 10/10 10/17 10/24 10/31 11/7 11/14 11/21	Maryland (Gainesville) HC. Georgia (Jacksonville) Kentucky (Lexington) Sewanee (Gainesville) Georgia Tech (Gainesville) South Carolina (Tampa) G W L 10 3 7  The Citadel (Gainesville) South Carolina (Columbia). Seuth Carolina (Columbia)	T PT 0 113	L 20-6 L 7-0 L 15-6 W 20-0 L 39-6 L 27-6 W 22-0 OP 154 sh Cody W 20-14 L 7-0 W 32-0 L 7-0 W 7-6 L 26-8 W 18-7 L 38-14	9/20 9/27 10/4 10/11 10/18 10/25 11/8 11/15 11/22 12/20 <b>19/</b> 19 9/19 9/26 10/3 10/10 10/16	Randolph Macon (Gainesville) Mississippi State (Starkville) Tampa (Gainesville) Villanova (Gainesville) Willanova (Gainesville) Maryland (College Park) LSU (Baton Rouge) Georgia (Jacksonville) Miami (Miami) Georgia Tech (Gainesville) HC UCIA (Jacksonville)  G W L 10 4 6  12  Jax NAS (Jacksonville) Randolph Macon (Gainesville) Tampa (Tampa) Aublurn (Gainesville) Villanova (Philadelphia) Mississippi State (Gainesville) (NR/16) HC	W   W   I   W   W   W   W   W   W   W	V 26-0 - 6-0 V 46-6 - 6-0 I 3-12 - 10-7 - 19-3 V 14-0 V 14-7 OP 97 J. Lieb - 20-7 V 45-0 V 26-6 V 6-0 - 13-3 - 26-12
10/5 10/11 10/19 10/26 11/2 11/16 11/23 11/28 12/7 10/4 10/11 10/18 10/25 11/1 11/8 11/15	Auburn (Montgomery).  Georgia (Tach (Atlanta)  Georgia (Jacksonville)  Harvard (Cambridge)  Clemson (Gainesville) HC  South Carolina (Columbia).  Washington & Lee (Jacksonville)  Oregon (Miami)  G W L T  10 8 2 0  Eloida Southern (Gainesville)  N.C. State (Tampa)  Auburn (Jacksonville)  Auburn (Jacksonville)  Chicago (Chicago)  Furman (Gainesville)  Alabama (Gainesville)  Alabama (Gainesville) HC	PT 193 arles B	W 19-0 L 19-6 W 18-6 L 14-0 W 20-7 W 20-7 W 20-6 OP 73 Sachman W 45-7 W 27-0 W 7-0 W 19-0 L 14-13 T 0-0 L 20-0 W 27-0 W 27-0	10/26 11/2 11/9 11/16 11/25 11/30 12/7 10/3 10/10 10/17 10/24 10/31 11/7 11/14 11/21 11/28	Maryland (Gainesville) HC. Georgia (Jacksonville) Kentucky (Lexington) Sewanee (Gainesville) Georgia Tech (Gainesville) South Carolina (Tampa) G W L 10 3 7  The Citadel (Gainesville) South Carolina (Columbia). Stetson (Gainesville) Kentucky (Lexington)	T PT 0 113	L 20-6 L 7-0 L 15-6 W 20-0 L 39-6 L 27-6 W 22-0 OP 154 sh Cody W 20-14 L 7-0 W 32-0 L 7-0 W 7-6 L 26-8 W 18-7 L 38-14 L 13-0	9/20 9/27 10/4 10/11 10/18 10/25 11/8 11/15 11/22 12/20 <b>19/</b> 9/19 9/26 10/3 10/10 10/16 10/24	Randolph Macon (Gainesville) Mississippi State (Starkville) Tampa (Gainesville) Villanova (Gainesville) Willanova (Gainesville) Maryland (College Park) LSU (Baton Rouge) Georgia (Jacksonville) Miami (Miami) Georgia Tech (Gainesville) HC UCLA (Jacksonville)  G W L 10 4 6  10 4 6  12  Jax NAS (Jacksonville) Randolph Macon (Gainesville) Tampa (Tampa) Auburn (Gainesville) Villanova (Philadelphia) Mississippi State (Gainesville) (NR/16) HC Maryland (Washington, D.C.)	W   W   I   W   W   I   W   W   W   I   W   W	V 26-0 - 6-0 - 46-6 - 6-0 - 13-12 - 10-7 - 19-3 - 14-0 - 14-0 - 30-27 - OP - 97  J. Lieb - 20-7 - V 45-0 - 13-3 - 26-12 - 13-0
10/5 10/11 10/19 10/26 11/2 11/16 11/23 11/28 12/7 11/27 10/4 10/11 10/18 10/25 11/1 11/8 11/15 11/27	Auburn (Montgomery).  Georgia Tech (Atlanta).  Georgia (Jacksonville).  Harvard (Cambridge).  Clemson (Gainesville) HC.  South Carolina (Columbia).  Washington & Lee (Jacksonville).  Oregon (Miami).  G W L T  10 8 2 0  Global Chae  Florida Southern (Gainesville).  N.C. State (Tampa).  Auburn (Jacksonville).  Chicago (Chicago)  Furman (Gainesville).  Georgia (Savannah).  Alabama (Gainesville) HC  Clemson (Calhoun, S.C.).  Georgia Tech (Atlanta).	PT 193 arles B	W 19-0 L 19-6 W 18-6 L 14-0 W 20-7 W 20-7 W 20-6 OP 73 Sachman W 45-7 W 27-0 W 7-0 W 19-0 L 14-13 T 0-0 L 20-0 W 27-0 W 27-0	10/26 11/2 11/9 11/16 11/25 11/30 12/7 10/3 10/10 10/17 10/24 10/31 11/7 11/14 11/21 11/28	Maryland (Gainesville) HC. Georgia (Jacksonville) Kentucky (Lexington) Sewanee (Gainesville) Georgia Tech (Gainesville) Georgia Tech (Gainesville) South Carolina (Tampa) G W L 10 3 7  The Citadel (Gainesville) South Carolina (Columbia). Stetson (Gainesville) Kentucky (Lexington)	T PT 0 113 Jos	L 20-6 L 7-0 L 15-6 W 20-0 L 39-6 L 27-6 W 22-0 OP 154 Sh Cody W 20-14 L 7-0 W 32-0 L 7-0 W 7-6 L 26-8 W 18-7 L 38-14 L 13-0 L 7-0	9/20 9/27 10/4 10/11 10/18 10/25 11/8 11/15 11/22 12/20 <b>19/</b> 19 9/19 9/26 10/3 10/10 10/16	Randolph Macon (Gainesville) Mississippi State (Starkville) Tampa (Gainesville) Villanova (Gainesville) Willanova (Gainesville) Maryland (College Park) LSU (Baton Rouge) Georgia (Jacksonville) Miami (Miami) Georgia Tech (Gainesville) HC UCIA (Jacksonville)  G W L 10 4 6  12  Jax NAS (Jacksonville) Randolph Macon (Gainesville) Tampa (Tampa) Aublurn (Gainesville) Villanova (Philadelphia) Mississippi State (Gainesville) (NR/16) HC	W   W     I     W   W	V 26-0 - 6-0 - 46-6 - 6-0 - 13-12 - 10-7 - 19-3 - 14-0 - 30-27 - OP - 97  J. Lieb - 20-7 - 45-0 - 45-0 - 13-3 - 26-12 - 13-0 - 75-0
10/5 10/11 10/19 10/26 11/2 11/16 11/23 11/28 12/7 10/4 10/11 10/18 10/25 11/1 11/8 11/15 11/27	Auburn (Montgomery).  Georgia Tech (Atlanta) Georgia (Jacksonville) Harvard (Cambridge) Clemson (Gainesville) HC South Carolina (Columbia).  Washington & Lee (Jacksonville) Oregon (Miami)  G W L T 10 8 2 0  Global Charles (Gainesville) N.C. State (Tampa). Auburn (Jacksonville) Chicago (Chicago) Furman (Gainesville) Georgia (Savannah). Alabama (Gainesville) HC Clemson (Calhoun, S.C.) Georgia Tech (Atlanta) Tennessee (Jacksonville)	PT 193	W 19-0 L 19-6 W 18-6 L 14-0 W 20-7 W 20-7 W 20-6 OP 73 Sachman W 45-7 W 27-0 W 7-0 W 19-0 L 14-13 T 0-0 L 20-0 W 27-0 W 27-0 U 27-0 U 29-0 U 2	10/26 11/2 11/9 11/16 11/25 11/30 12/7 10/3 10/10 10/17 10/24 10/31 11/7 11/14 11/21 11/28 12/5	Maryland (Gainesville) HC. Georgia (Jacksonville) Kentucky (Lexington) Sewanee (Gainesville) Georgia Tech (Gainesville) Georgia Tech (Gainesville) South Carolina (Tampa) G W L 10 3 7  The Citadel (Gainesville) South Carolina (Columbia). Stetson (Gainesville) South Carolina (Columbia). Stetson (Gainesville) Kentucky (Lexington)	T PT 0 113  Jo:  T PT 0 99	L 20-6 L 7-0 L 15-6 W 20-0 L 39-6 L 27-6 W 22-0 OP 154 sh Cody W 20-14 L 7-0 W 32-0 L 7-0 W 7-6 L 26-8 W 18-7 L 38-14 L 13-0 L 7-0 OP	9/20 9/27 10/4 10/11 10/18 10/25 11/8 11/15 11/22 12/20 19/19 9/19 9/26 10/3 10/10 10/16 10/24	Randolph Macon (Gainesville) Mississippi State (Starkville) Tampa (Gainesville) Villanova (Gainesville) Maryland (College Park) LSU (Baton Rouge) Georgia (Jacksonville) Miami (Miami) Georgia Tech (Gainesville) HC UCLA (Jacksonville)  G W L 10 4 6  12  Jax NAS (Jacksonville)  Jax NAS (Jacksonville) Tampa (Tampa) Auburn (Gainesville) Villanova (Philadelphia) Mississippi State (Gainesville) (NR/16) HC Maryland (Washington, D.C.) Georgia (Jacksonville) (NR/1)	W     W	7 26-0 6-0 7 46-6 6-0 13-12 10-7 19-3 7 14-0 7 14-7 30-27 <b>OP</b> 97 <b>J. Lieb</b> 20-7 7 45-0 13-3 26-12 13-0 7 75-0 12-0
10/5 10/11 10/19 10/26 11/2 11/16 11/23 11/28 12/7 10/4 10/11 10/18 10/25 11/1 11/8 11/15 11/27 12/6	Auburn (Montgomery).  Georgia Tech (Atlanta) Georgia (Jacksonville) Harvard (Cambridge). Clemson (Gainesville) HC South Carolina (Columbia).  Washington & Lee (Jacksonville) Oregon (Miami).  G W L T 10 8 2 0  SIO Cha Florida Southern (Gainesville). N.C. State (Tampa). Auburn (Jacksonville) Chicago (Chicago) Furman (Gainesville) Georgia (Savannah). Alabama (Gainesville) HC Clemson (Calhoun, S.C.) Georgia Tech (Atlanta) Tennessee (Jacksonville)  G W L T 10 6 3 1	PT 193 arles B PT 198	W 19-0 L 19-6 W 18-6 L 14-0 W 20-7 W 20-7 W 20-6 OP 73 Bachman W 45-7 W 27-0 W 7-0 W 19-0 L 14-13 T 0-0 U 27-0 W 27-0 W 27-0 U 19-0 U 19-0	10/26 11/2 11/9 11/16 11/25 11/30 12/7 10/3 10/10 10/17 10/24 10/31 11/7 11/14 11/21 11/28	Maryland (Gainesville) HC. Georgia (Jacksonville) Kentucky (Lexington) Sewanee (Gainesville) Georgia Tech (Gainesville) Georgia Tech (Gainesville) South Carolina (Tampa) G W L 10 3 7  The Citadel (Gainesville) South Carolina (Columbia). Stetson (Gainesville) South Carolina (Columbia). Stetson (Gainesville) Kentucky (Lexington)	T PT 0 113  Jo:  T PT 0 99	L 20-6 L 7-0 L 15-6 W 20-0 L 39-6 L 27-6 W 22-0 OP 154 Sh Cody W 20-14 L 7-0 W 32-0 L 7-0 W 32-0 L 7-0 L 26-8 W 18-7 L 38-14 L 13-0 L 7-0 OP	9/20 9/27 10/4 10/11 10/18 10/25 11/8 11/15 11/22 12/20 9/19 9/26 10/3 10/10 10/16 10/24	Randolph Macon (Gainesville) Mississippi State (Starkville) Tampa (Gainesville) Villanova (Gainesville) Maryland (College Park) LSU (Baton Rouge) Georgia (Jacksonville) Miami (Miami) Georgia Tech (Gainesville) HC UCIA (Jacksonville)  G W L 10 4 6  12  Jax NAS (Jacksonville) Randolph Macon (Gainesville) Tampa (Tampa) Aublurn (Gainesville) Villanova (Philadelphia) Mississippi State (Gainesville) (NR/16) HC Maryland (Washington, D.C.) Georgia (Jacksonville) (NR/1) Miami (Miami) Georgia Tech (Atlanta) (NR/2) G W L	W   W   I   W   W   W   W   W   W   W	V 26-0 - 6-0 - 46-6 - 6-0 - 74-6 - 13-12 - 10-7 - 19-3 - 14-0 - 30-27  OP - 97  J. Lieb - 20-7 - 745-0 - 13-3 - 26-12 - 13-0 - 75-0 - 12-0 - 12-0 - OP
10/5 10/11 10/19 10/26 11/2 11/16 11/23 11/28 12/7 11/27 10/4 10/11 10/18 10/25 11/1 11/8 11/15 11/27	Auburn (Montgomery).  Georgia Tech (Atlanta) Georgia (Jacksonville) Harvard (Cambridge). Clemson (Gainesville) HC South Carolina (Columbia).  Washington & Lee (Jacksonville) Oregon (Miami).  G W L T 10 8 2 0  SIO Cha Florida Southern (Gainesville). N.C. State (Tampa). Auburn (Jacksonville) Chicago (Chicago) Furman (Gainesville) Georgia (Savannah). Alabama (Gainesville) HC Clemson (Calhoun, S.C.) Georgia Tech (Atlanta) Tennessee (Jacksonville)  G W L T 10 6 3 1	PT 193 arles B PT 198	W 19-0 L 19-6 W 18-6 L 14-0 W 20-7 W 20-7 W 20-6 OP 73 Sachman W 45-7 W 27-0 W 7-0 W 19-0 L 14-13 T 0-0 L 20-0 W 25-7 L 13-6 OP	10/26 11/2 11/9 11/16 11/25 11/30 12/7 10/3 10/10 10/17 10/24 10/31 11/7 11/14 11/21 11/28 12/5	Maryland (Gainesville) HC. Georgia (Jacksonville) Kentucky (Lexington) Sewanee (Gainesville) Georgia Tech (Gainesville) South Carolina (Tampa) G W L 10 3 7  The Citadel (Gainesville) South Carolina (Columbia). Stetson (Gainesville) Kentucky (Lexington)	T PT 0 113  Jo:  T PT 0 99  Jo:	L 20-6 L 7-0 L 15-6 W 20-0 L 39-6 L 27-6 W 22-0 OP 154 sh Cody W 20-14 L 7-0 W 32-0 L 7-0 W 7-6 L 26-8 W 18-7 L 38-14 L 13-0 L 7-0 OP 125 sh Cody	9/20 9/27 10/4 10/11 10/18 10/25 11/8 11/15 11/22 12/20 9/19 9/26 10/3 10/10 10/16 10/24	Randolph Macon (Gainesville) Mississippi State (Starkville) Tampa (Gainesville) Villanova (Gainesville) Willanova (Gainesville) Maryland (College Park) LSU (Baton Rouge) Georgia (Jacksonville) Miami (Miami) Georgia Tech (Gainesville) HC UCIA (Jacksonville)  G W L 10 4 6  122  Jax NAS (Jacksonville) Randolph Macon (Gainesville) Tampa (Tampa) Auburn (Gainesville) Villanova (Philadelphia) Mississippi State (Gainesville) (NR/16) HC Maryland (Washington, D.C.) Georgia (Jacksonville) (NR/1) Miami (Miami) Georgia Tech (Atlanta) (NR/2) G W L	W   W   I   W   W   W   W   W   W   W	V 26-0 - 6-0 V 46-6 - 6-0 V 46-6 - 13-12 - 10-7 - 19-3 V 14-7 - 30-27 OP 97 J. Lieb - 20-7 V 45-0 V 26-6 V 6-0 - 13-3 - 26-12 - 13-0 - 75-0 - 12-0 - 20-7
10/5 10/11 10/19 10/26 11/2 11/16 11/23 11/28 12/7 11/2 10/11 10/18 10/25 11/1 11/8 11/15 11/27 12/6	Auburn (Montgomery).  Georgia Tech (Atlanta) Georgia (Jacksonville) Harvard (Cambridge) Clemson (Gainesville) HC South Carolina (Columbia).  Washington & Lee (Jacksonville) Oregon (Miami)  G W L T 10 8 2 0  SID Cha Florida Southern (Gainesville). N.C. State (Tampa). Auburn (Jacksonville) Chicago (Chicago) Flurman (Gainesville) Georgia (Savannah). Alabama (Gainesville) HC Clemson (Calhoun, S.C.) Georgia Tech (Atlanta) Tennessee (Jacksonville)  G W L T 10 6 3 1  Cha  SIA	PT 193 arles B	W 19-0 L 19-6 W 18-6 L 14-0 W 13-7 W 20-7 W 25-7 W 20-6 OP 73  Sachman W 45-7 W 27-0 W 7-0 W 19-0 L 14-13 T 0-0 L 20-0 W 27-0 W 27-0 L 13-6 OP 61	10/26 11/2 11/9 11/16 11/25 11/30 12/7 <b>193</b> 10/10 10/17 10/24 10/31 11/7 11/14 11/21 11/28 12/5	Maryland (Gainesville) HC. Georgia (Jacksonville) Kentucky (Lexington) Sewanee (Gainesville) Georgia Tech (Gainesville) Georgia Tech (Gainesville) South Carolina (Tampa) G W L 10 3 7  The Citadel (Gainesville) South Carolina (Columbia). Stetson (Gainesville) South Carolina (Columbia). Stetson (Gainesville) Kentucky (Lexington)	T PT 0 113  Jo:  T PT 0 99  Jo:	L 20-6 L 7-0 L 15-6 W 20-0 L 39-6 L 27-6 W 22-0 OP 154 sh Cody W 20-14 L 7-0 W 32-0 L 7-0 W 7-6 L 26-8 W 18-7 L 38-14 L 13-0 L 7-0 OP 125 sh Cody	9/20 9/27 10/4 10/11 10/18 10/25 11/8 11/12 12/20 <b>19/</b> 19 9/19 9/26 10/3 10/10 10/16 10/24	Randolph Macon (Gainesville) Mississippi State (Starkville) Tampa (Gainesville) Villanova (Gainesville) Maryland (College Park) LSU (Baton Rouge) Georgia (Jacksonville) Miami (Miami) Georgia Tech (Gainesville) HC UCLA (Jacksonville)  Jax NAS (Jacksonville) Randolph Macon (Gainesville) Tampa (Tampa) Aublurn (Gainesville) Villanova (Philadelphia) Mississippi State (Gainesville) (NR/16) HC Maryland (Washington, D.C.) Georgia (Jacksonville) (NR/1) Miami (Miami) Georgia Tech (Atlanta) (NR/2)  G W L 10 3 7	W   W   I   W   W   W   W   W   W   I   I	V 26-0 V 46-6 V 46-6 C 6-0 V 46-6 C 13-12 C 19-3 V 14-7 V 14-7 OP 97  J. Lieb  Z 20-7 V 45-0 V 26-6 V 6-0 C 13-3 C 13-0 C 12-0 C 20-7 OP 185
10/5 10/11 10/19 10/26 11/2 11/16 11/23 11/28 12/7 10/4 10/11 10/18 11/15 11/27 12/6	Auburn (Montgomery).  Georgia Tech (Atlanta) Georgia (Jacksonville) Harvard (Cambridge).  Clemson (Gainesville) HC South Carolina (Columbia).  Washington & Lee (Jacksonville) Oregon (Miami).  G W L T 10 8 2 0  S10 Cha Florida Southern (Gainesville).  N.C. State (Tampa). Auburn (Jacksonville) Chicago (Chicago). Furman (Gainesville) Chicago (Chicago). Furman (Gainesville) Chesson (Calhoun, S.C.) Georgia (Savannah). Alabama (Gainesville) HC Clemson (Calhoun, S.C.) Georgia Tech (Atlanta). Tennessee (Jacksonville) G W L T 10 6 3 1  S11 Cha	PT 193 arles B PT 198 arles B	W 19-0 L 19-6 W 18-6 L 14-0 W 20-7 W 25-7 W 20-6 OP 73  Cachman W 45-7 W 27-0 W 19-0 L 14-13 T 0-0 L 20-0 W 27-0 W 27-0 U 27-0 U 35-7 L 13-6 OP 61  Cachman W 31-0	10/26 11/2 11/9 11/16 11/25 11/30 12/7 <b>193</b> 10/10 10/17 10/24 10/31 11/7 11/14 11/21 11/28 12/5	Maryland (Gainesville) HC. Georgia (Jacksonville) Kentucky (Lexington)	T PT 0 113  Jo:  T PT 0 99  Jo:	L 20-6 L 7-0 L 15-6 W 20-0 L 39-6 L 27-6 W 22-0 OP 154  sh Cody W 20-14 L 7-0 W 32-0 L 7-0 W 7-6 L 26-8 W 18-7 L 38-14 L 13-0 L 7-0 OP 125  sh Cody L 19-0 W 18-0	9/20 9/27 10/4 10/11 10/18 10/25 11/8 11/15 11/22 12/20 9/19 9/26 10/3 10/10 10/16 10/24	Randolph Macon (Gainesville) Mississippi State (Starkville) Tampa (Gainesville) Villanova (Gainesville) Maryland (College Park) LSU (Baton Rouge) Georgia (Jacksonville) Miami (Miami) Georgia Tech (Gainesville) HC UCLA (Jacksonville)  Jax NAS (Jacksonville) Randolph Macon (Gainesville) Tampa (Tampa) Aublurn (Gainesville) Villanova (Philadelphia) Mississippi State (Gainesville) (NR/16) HC Maryland (Washington, D.C.) Georgia (Jacksonville) (NR/1) Miami (Miami) Georgia Tech (Atlanta) (NR/2)  G W L 10 3 7	W   W   I   W   W   W   W   W   W   I   I	V 26-0 - 6-0 - 46-6 - 6-0 - 74-6 - 13-12 - 10-7 - 19-3 - 14-0 - 30-27  OP - 97  J. Lieb - 20-7 - 745-0 - 13-3 - 26-12 - 13-0 - 75-0 - 12-0 - 12-0 - OP
10/5 10/11 10/19 10/26 11/2 11/16 11/23 11/28 12/7 11/27 10/4 10/11 10/18 10/25 11/1 11/18 11/15 11/27 12/6	Auburn (Montgomery).  Georgia Tech (Atlanta) Georgia (Jacksonville) Harvard (Cambridge).  Clemson (Gainesville) HC South Carolina (Columbia).  Washington & Lee (Jacksonville) Oregon (Miami).  G W L T 10 8 2 0  GO Cha Florida Southern (Gainesville).  N.C. State (Tampa).  Auburn (Jacksonville) Chicago (Chicago) Furman (Gainesville) Georgia (Savannah). Alabama (Gainesville) HC Clemson (Calhoun, S.C.) Georgia Tech (Atlanta) Tennessee (Jacksonville) G W L T 10 6 3 1  S1 Cha  N.C. State (Raleigh) N.C. State (Raleigh) North Carolina (Gainesville).	PT 193 arles B PT 198 arles B	W 19-0 L 19-6 W 18-6 L 14-0 W 20-7 W 20-7 W 20-6 OP 73  Cachman W 45-7 W 27-0 W 19-0 L 14-13 T 0-0 U 27-0 W 55-7 L 13-6 OP 61  Cachman W 31-0 T 0-0	10/26 11/2 11/9 11/16 11/25 11/30 12/7 10/3 10/10 10/17 10/24 10/31 11/7 11/14 11/21 11/28 12/5	Maryland (Gainesville) HC. Georgia (Jacksonville) Kentucky (Lexington) Sewanee (Gainesville)	T PT 0 113  Jo:	L 20-6 L 7-0 L 15-6 W 20-0 L 39-6 L 27-6 W 22-0 OP 154  sh Cody W 20-14 L 7-0 W 32-0 L 7-0 W 7-6 L 26-8 W 18-7 L 38-14 L 13-0 L 7-0 OP 125  sh Cody L 19-0 W 18-0 L 7-6	9/20 9/27 10/4 10/11 10/18 10/25 11/8 11/15 11/22 12/20 <b>19/</b> 9/19 9/26 10/3 10/10 10/16 10/24 10/31 11/7 11/14 11/21	Randolph Macon (Gainesville) Mississippi State (Starkville) Tampa (Gainesville) Villanova (Gainesville) Maryland (College Park) LSU (Baton Rouge) Georgia (Jacksonville) Miami (Miami) Georgia Tech (Gainesville) HC UCIA (Jacksonville)  Jax NAS (Jacksonville) Randolph Macon (Gainesville) Tampa (Tampa) Auburn (Gainesville) Villanova (Philadelphia) Mississippi State (Gainesville) (NR/16) HC Maryland (Washington, D.C.) Georgia (Jacksonville) (NR/1) Miami (Miami) Georgia (Jacksonville) (NR/1) Georgia (Jacksonville) Georgia (Jacksonville) Georgia (Jacksonville) Georgia (Jacksonville) Jax NAS (Jacksonville) Jax NAS (Jacksonville) Jax NAS (Jacksonville) Randolph Macon (Gainesville) Roginesville) Jax NAS (Jacksonville) Auburn (Gainesville) Roginesville) Jax NAS (Jacksonville) Randolph Macon (Gainesville) Randolph Macon (Gainesv	W   I   W   I   W   W   I   W   W   W	V 26-0 - 6-0 - 46-6 - 6-0 - 13-12 - 10-7 - 19-3 - 14-7 - 30-27  OP - 97  J. Lieb - 20-7 - V 45-0 - 13-3 - 26-12 - 13-0 - 75-0 - 12-0 - 20-7  OP - 185  TEAM
10/5 10/11 10/19 10/26 11/2 11/16 11/23 11/28 12/7 11/27 10/4 10/11 10/18 10/25 11/1 11/8 11/15 11/27 12/6	Auburn (Montgomery). Georgia Tech (Atlanta). Georgia (Jacksonville). Harvard (Cambridge). Clemson (Gainesville) HC. South Carolina (Columbia). Washington & Lee (Jacksonville). Oregon (Miami).  G W L T 10 8 2 0  Chae Florida Southern (Gainesville). N.C. State (Tampa). Auburn (Jacksonville). Chicago (Chicago). Furman (Gainesville). Georgia (Savannah). Alabama (Gainesville) HC Clemson (Calhoun, S.C.). Georgia Tech (Atlanta). Tennessee (Jacksonville). G W L T 10 6 3 1  S1 Che N.C. State (Raleigh). N.C. State (Raleigh). North Carolina (Gainesville). Syracuse (Syracuse).	PT 193 arles B PT 198 arles B	W 19-0 L 19-6 W 18-6 L 14-0 W 13-7 W 20-7 W 25-7 W 20-6 OP 73  Sachman W 45-7 W 27-0 W 7-0 W 19-0 L 14-13 T 0-0 L 20-0 U 27-0 U 27-0 U 27-0 U 27-0 U 33-6 OP 61  Sachman W 31-0 L 33-12	10/26 11/2 11/9 11/16 11/25 11/30 12/7 10/3 10/10 10/17 10/24 10/31 11/7 11/14 11/21 11/28 12/5	Maryland (Gainesville) HC. Georgia (Jacksonville) Kentucky (Lexington) Sewanee (Gainesville) Georgia Tech (Gainesville) South Carolina (Tampa) G W L 10 3 7  The Citadel (Gainesville) South Carolina (Columbia). Setston (Gainesville) Kentucky (Lexington) Maryland (Gainesville) Sewanee (Gainesville) Sewanee (Gainesville) Sewanee (Gainesville) Sewanee (Gainesville) Seswanee (Gainesville) Seswanee (Gainesville) Seswanee (Gainesville) Seswanee (Gainesville) Seswanee (Gainesville) Seswanee (Gainesville) Sestson (Gainesville) G G W L 10 4 6	T PT 0 113  Jos	L 20-6 L 7-0 L 15-6 W 20-0 L 39-6 L 27-6 W 22-0 OP 154 Sh Cody W 20-14 L 7-0 W 32-0 L 7-0 W 32-0 L 7-0 C 18-7 C 26-8 W 18-7 L 38-14 L 13-0 L 7-0 OP 125 Sh Cody U 19-0 U 19-0 U 18-0 L 7-6 W 21-0	9/20 9/27 10/4 10/11 10/18 10/25 11/8 11/12 12/20 <b>19/</b> 19 9/19 9/26 10/3 10/10 10/16 10/24	Randolph Macon (Gainesville) Mississippi State (Starkville) Tampa (Gainesville) Villanova (Gainesville) Maryland (College Park) LSU (Baton Rouge) Georgia (Jacksonville) Miami (Miami) Georgia Tech (Gainesville) HC UCIA (Jacksonville)  Jax NAS (Jacksonville) Randolph Macon (Gainesville) Tampa (Tampa) Auburn (Gainesville) Villanova (Philadelphia) Mississippi State (Gainesville) (NR/16) HC Maryland (Washington, D.C.) Georgia (Jacksonville) (NR/1) Miami (Miami) Georgia (Jacksonville) (NR/1) Georgia (Jacksonville) Georgia (Jacksonville) Georgia (Jacksonville) Georgia (Jacksonville) Jax NAS (Jacksonville) Jax NAS (Jacksonville) Jax NAS (Jacksonville) Randolph Macon (Gainesville) Roginesville) Jax NAS (Jacksonville) Auburn (Gainesville) Roginesville) Jax NAS (Jacksonville) Randolph Macon (Gainesville) Randolph Macon (Gainesv	W   W   I   W   W   W   W   W   W   I   I	V 26-0 - 6-0 - 46-6 - 6-0 - 13-12 - 10-7 - 19-3 - 14-7 - 30-27  OP - 97  J. Lieb - 20-7 - V 45-0 - 13-3 - 26-12 - 13-0 - 75-0 - 12-0 - 20-7  OP - 185  TEAM
10/5 10/11 10/19 10/26 11/2 11/16 11/23 11/28 12/7 11/27 10/4 10/11 10/18 10/25 11/1 11/8 11/15 11/27 12/6	Auburn (Montgomery).  Georgia (Tech (Atlanta) Georgia (Jacksonville) Harvard (Cambridge) Clemson (Gainesville) HC South Carolina (Columbia).  Washington & Lee (Jacksonville) Oregon (Miami)  G W L T 10 8 2 0  GO Chicago Florida Southern (Gainesville).  N.C. State (Tampa). Auburn (Jacksonville) Georgia (Southern) Georgia (Savannah). Alabama (Gainesville) Georgia (Savannah). Alabama (Gainesville) HC Clemson (Calhoun, S.C.) Georgia Tech (Atlanta) Tennessee (Jacksonville)  G W L T 10 6 3 1  GNC. State (Raleigh) N.C. State (Raleigh) N.C. State (Raleigh) North Carolina (Gainesville) Syracuse (Syracuse) Auburn (Jacksonville)	PT 193 arles B PT 198 arles B	W 19-0 L 19-6 W 18-6 L 14-0 W 13-7 W 20-7 W 25-7 W 20-6 OP 73  Sachman  W 45-7 W 27-0 W 7-0 W 7-0 W 19-0 L 14-13 T 0-0 L 20-0 W 27-0 W 27-0 C 1 13-6 OP 61  Sachman  W 31-0 T 0-0 C 1 33-12 W 13-12	10/26 11/2 11/9 11/16 11/25 11/30 12/7 10/3 10/10 10/17 10/24 10/31 11/7 11/14 11/21 11/28 12/5	Maryland (Gainesville) HC. Georgia (Jacksonville) Kentucky (Lexington) Sewanee (Gainesville) Georgia Tech (Gainesville) Georgia Tech (Gainesville)	T PT 0 113  Jo:  T PT 0 103	L 20-6 L 7-0 L 15-6 W 20-0 L 39-6 L 27-6 W 22-0 OP 154 sh Cody W 20-14 L 7-0 W 32-0 L 7-0 W 7-6 L 26-8 W 18-7 L 38-14 L 13-0 L 7-0 OP 125 sh Cody L 19-0 W 18-0 L 19-0 W 18-0 L 7-6 W 21-0 L 14-13	9/20 9/27 10/4 10/11 10/18 10/25 11/8 11/15 11/22 12/20 <b>19</b> 4 9/19 9/26 10/3 10/10 10/16 10/24 10/31 11/7 11/14 11/21	Randolph Macon (Gainesville) Mississippi State (Starkville) Tampa (Gainesville) Villanova (Gainesville) Maryland (College Park) LSU (Baton Rouge) Georgia (Jacksonville) Miami (Miami) Georgia Tech (Gainesville) HC UCLA (Jacksonville)  Jax NAS (Jacksonville) Randolph Macon (Gainesville) Randolph Macon (Gainesville) Tampa (Tampa) Auburn (Gainesville) Willanova (Philadelphia) Mississippi State (Gainesville) (NR/16) HC Maryland (Washington, D.C.) Georgia (Jacksonville) (NR/1) Miami (Miami) Georgia Tech (Atlanta) (NR/2)  G W L 10 3 7	W   W   W   W   W   W   W   W   W   W	V 26-0 V 46-6 V 46-6 C 6-0 V 46-6 C 13-12 C 19-3 V 14-7 C 97 V 14-7 OP 97  J. Lieb C 20-7 V 45-0 V 26-6 V 6-0 C 13-3 C 12-0 C 20-7 OP 185  TEAM  J. Lieb
10/5 10/11 10/19 10/26 11/2 11/16 11/23 11/28 12/7 10/4 10/11 10/18 10/15 11/2 11/2 11/2 11/2 11/2 11/2 11/2 1	Auburn (Montgomery).  Georgia Tech (Atlanta).  Georgia (Jacksonville).  Harvard (Cambridge).  Clemson (Gainesville) HC.  South Carolina (Columbia).  Washington & Lee (Jacksonville).  Oregon (Miami).  G W L T  10 8 2 0  Florida Southern (Gainesville).  N.C. State (Tampa).  Auburn (Jacksonville).  Chicago (Chicago).  Furman (Gainesville).  Georgia (Savannah).  Alabama (Gainesville) HC.  Clemson (Calhoun, S.C.).  Georgia Tech (Atlanta).  Tennessee (Jacksonville).  G W L T  10 6 3 1  31 Cha  N.C. State (Raleigh).  North Carolina (Gainesville).  Syracuse (Syracuse).  Auburn (Jacksonville).  Georgia (Gainesville).	PT 193 arles B PT 198 arles B	W 19-0 L 19-6 W 18-6 L 14-0 W 13-7 W 20-7 W 25-7 W 20-6 OP 73  Sachman W 45-7 W 27-0 W 7-0 W 19-0 L 14-13 T 0-0 L 20-0 W 27-0 W 27-0 C 1 13-6 OP 61  Sachman W 31-0 T 0-0 L 33-12 W 13-12 L 33-6	10/26 11/2 11/9 11/16 11/25 11/30 12/7 10/3 10/10 10/17 10/24 10/31 11/7 11/14 11/21 11/28 12/5 10/21 10/9 10/16 10/23 10/30	Maryland (Gainesville) HC. Georgia (Jacksonville) Kentucky (Lexington) Sewanee (Gainesville) Georgia Tech (Gainesville) South Carolina (Tampa) G W L 10 3 7  The Citadel (Gainesville) South Carolina (Columbia). South Carolina (Columbia). South Carolina (Columbia). Setston (Gainesville) Kentucky (Lexington) Maryland (Gainesville) HC. Georgia (Jacksonville) Sewanee (Gainesville) Georgia Tech (Atlanta) Auburn (Montgomery) Mississippi State (Gainesville) G W L 10 4 6  TL LSU (Baton Rouge)	T PT 0 113  Jo:  T PT 0 99  Jo:	L 20-6 L 7-0 L 15-6 W 20-0 L 39-6 L 27-6 W 22-0 OP 154 sh Cody W 20-14 L 7-0 W 32-0 L 7-0 W 7-6 L 26-8 W 18-7 L 38-14 L 13-0 L 7-0 OP 125 sh Cody L 19-0 W 18-0 L 7-6 W 18-0 L 19-0 L 14-13 L 13-7	9/20 9/27 10/4 10/11 10/18 10/25 11/8 11/15 11/22 12/20 <b>19/</b> 9/19 9/26 10/3 10/10 10/16 10/24 10/31 11/7 11/14 11/21	Randolph Macon (Gainesville) Mississippi State (Starkville) Tampa (Gainesville) Villanova (Gainesville) Maryland (College Park) LSU (Baton Rouge) Georgia (Jacksonville) Miami (Miami) Georgia Tech (Gainesville) HC UCIA (Jacksonville)  Jax NAS (Jacksonville) Randolph Macon (Gainesville) Tampa (Tampa) Auburn (Gainesville) Villanova (Philadelphia) Mississippi State (Gainesville) (NR/16) HC Maryland (Washington, D.C.) Georgia (Jacksonville) (NR/1) Miami (Miami) Georgia (Jacksonville) (NR/1) Georgia (Jacksonville) Georgia (Jacksonville) Georgia (Jacksonville) Georgia (Jacksonville) Jax NAS (Jacksonville) Jax NAS (Jacksonville) Jax NAS (Jacksonville) Randolph Macon (Gainesville) Roginesville) Jax NAS (Jacksonville) Auburn (Gainesville) Roginesville) Jax NAS (Jacksonville) Randolph Macon (Gainesville) Randolph Macon (Gainesv	W   W   I   W   W   W   W   W   W   W	V 26-0 V 46-6 V 46-6 V 46-6 V 13-12 V 12-7 V 14-7 OP 97  J. Lieb V 26-6 V 6-0 V 13-3 V 14-0 V 14-7 OP 97  J. Lieb V 26-6 V 6-0 V 13-3 V 12-0 V 12-0 V 12-0 V 12-0 V 185  TEAM  J. Lieb V 36-6
10/5 10/11 10/19 10/26 11/2 11/16 11/23 11/18 12/7 10/4 10/11 10/18 11/15 11/27 12/6	Auburn (Montgomery).  Georgia (Tech (Atlanta). Georgia (Jacksonville).  Harvard (Cambridge).  Clemson (Gainesville) HC.  South Carolina (Columbia).  Washington & Lee (Jacksonville).  Oregon (Miami).  GWLT10 8 2 0  Florida Southern (Gainesville).  N.C. State (Tampa).  Auburn (Jacksonville).  Chicago (Chicago).  Furman (Gainesville).  Alabama (Gainesville) HC.  Clemson (Calhoun, S.C.).  Georgia (Savannah).  Alabama (Gainesville) HC.  Clemson (Calhoun, S.C.).  Georgia Tech (Atlanta).  Tennessee (Jacksonville).  GWLT10 6 3 1  Chacksonville (Gainesville).  N.C. State (Raleigh).  North Carolina (Gainesville).  Syracuse (Syracuse).  Auburn (Jacksonville).  Georgia (Gainesville).  Chacksonville (Gainesville).  Syracuse (Syracuse).  Auburn (Jacksonville).  Georgia (Gainesville) HC.  Alabama (Birmingham).	PT 193 arles B	W 19-0 L 19-6 W 18-6 L 14-0 W 20-7 W 25-7 W 20-6 OP 73  Bachman W 45-7 W 27-0 W 19-0 L 14-13 T 0-0 L 20-0 W 27-0 W 55-7 L 13-6 OP 61  Bachman W 31-0 T 0-0 L 33-12 L 33-6 L 41-0	10/26 11/2 11/9 11/16 11/25 11/30 12/7 10/3 10/10 10/17 10/24 10/31 11/7 11/14 11/21 11/28 12/5 19/25 10/21 10/9 10/16 10/23 10/30 11/6	Maryland (Gainesville) HC. Georgia (Jacksonville) Kentucky (Lexington)	T PT 0 113  Jo:  T PT 0 99  Jo:	L 20-6 L 7-0 L 15-6 W 20-0 L 39-6 L 27-6 W 22-0 OP 154 sh Cody W 20-14 L 7-0 W 32-0 L 7-0 W 7-6 L 26-8 W 18-7 L 38-14 L 13-0 L 7-0 OP 125 sh Cody L 19-0 W 18-0 L 7-6 U 21-0 L 14-13 L 13-7 W 6-0	9/20 9/27 10/4 10/11 10/18 10/25 11/8 11/15 11/22 12/20 19/26 10/3 10/10 10/31 11/7 11/14 11/21 19/4 19/2 1	Randolph Macon (Gainesville) Mississippi State (Starkville) Tampa (Gainesville) Villanova (Gainesville) Maryland (College Park) LSU (Baton Rouge) Georgia (Jacksonville) Miami (Miami) Georgia Tech (Gainesville) HC UCIA (Jacksonville)  Jax NAS (Jacksonville) Randolph Macon (Gainesville) Randolph Macon (Gainesville) Villanova (Philadelphia) Mississippi State (Gainesville) (NR/16) HC Maryland (Washington, D.C.) Georgia (Jacksonville) (NR/1) Miami (Miami) Georgia (Jacksonville) (NR/1) Miami (Miami) Georgia (Jacksonville) Mayport NAS (Gainesville) Ole Miss (Jacksonville)	W   W   W   W   W   W   W   W   W   W	V 26-0 V 46-6 V 46-6 V 46-6 V 13-12 V 12-7 V 14-7 OP 97  J. Lieb V 26-6 V 6-0 V 13-3 V 14-0 V 26-6 V 6-0 V 13-3 V 14-0 V 26-6 V 75-0 V 26-6 V 75-0 V 185  TEAM  J. Lieb V 36-6
10/5 10/11 10/19 10/26 11//2 11/16 11/23 11/28 12/7 10/4 10/11 10/18 10/25 11/1 11/27 12/6 10/3 10/10 10/17 10/31 11/7 11/14	Auburn (Montgomery). Georgia Tech (Atlanta) Georgia (Jacksonville) Harvard (Cambridge). Clemson (Gainesville) HC South Carolina (Columbia). Washington & Lee (Jacksonville) Oregon (Miami).  G W L T 10 8 2 0  S10 Cha Florida Southern (Gainesville). N.C. State (Tampa). Auburn (Jacksonville) Chicago (Chicago). Furman (Gainesville) Chicago (Chicago). Furman (Gainesville) Georgia (Savannah). Alabama (Gainesville) HC Clemson (Calhoun, S.C.) Georgia Tech (Atlanta). Tennessee (Jacksonville) G W L T 10 6 3 1  S11 Cha N.C. State (Raleigh). North Carolina (Gainesville). Syracuse (Syracuse). Auburn (Jacksonville) Georgia (Gainesville) Georgia (Gainesville) HC Chalabama (Gainesville). Syracuse (Syracuse). Auburn (Jacksonville). Georgia (Gainesville) HC Alabama (Birmingham) South Carolina (Tampa)	PT 193 arles B PT 198 arles B	W 19-0 L 19-6 W 18-6 L 14-0 W 20-7 W 25-7 W 20-6 OP 73  Bachman W 45-7 W 27-0 W 19-0 L 14-13 T 0-0 L 20-0 W 27-0 W 55-7 L 13-6 OP 61  Bachman W 31-0 T 0-0 L 33-12 W 13-12 L 41-0 T 6-6	10/26 11/2 11/9 11/16 11/25 11/30 12/7 10/3 10/10 10/17 10/24 10/31 11/7 11/14 11/21 11/28 12/5 10/9 10/16 10/23 10/30 11/6 11/13	Maryland (Gainesville) HC. Georgia (Jacksonville) Kentucky (Lexington)	T PT 0 113  Jo:	L 20-6 L 7-0 L 15-6 W 20-0 L 39-6 L 27-6 W 22-0 OP 154  sh Cody W 20-14 L 7-0 W 32-0 L 7-0 W 7-6 L 26-8 W 18-7 L 38-14 L 13-0 L 7-0 OP 125  sh Cody L 19-0 W 18-0 L 7-6 W 21-0 L 14-13 L 13-7 W 6-0 L 10-9	9/20 9/27 10/4 10/11 10/18 10/25 11/8 11/15 11/22 12/20 <b>19</b> 9/19 9/26 10/3 10/10 10/16 10/24 11/7 11/14 11/21 <b>19</b> <b>19</b> <b>19</b> <b>19</b> <b>19</b> <b>19</b> <b>10</b> <b>10</b> <b>10</b> <b>10</b> <b>10</b> <b>10</b> <b>10</b> <b>10</b> <b>10</b> <b>10</b> <b>10</b> <b>10</b> <b>10</b> <b>10</b> <b>10</b> <b>10</b> <b>10</b> <b>10</b> <b>10</b> <b>10</b> <b>10</b> <b>10</b> <b>10</b> <b>10</b> <b>10</b> <b>10</b> <b>10</b> <b>10</b> <b>10</b> <b>10</b> <b>10</b> <b>10</b> <b>10</b> <b>10</b> <b>10</b> <b>10</b> <b>10</b> <b>10</b> <b>10</b> <b>10</b> <b>10</b> <b>10</b> <b>10</b> <b>10</b> <b>10</b> <b>10</b> <b>10</b> <b>10</b> <b>10</b> <b>10</b> <b>10</b> <b>10</b> <b>10</b> <b>10</b> <b>10</b> <b>10</b> <b>10</b> <b>10</b> <b>10</b> <b>10</b> <b>10</b> <b>10</b> <b>10</b> <b>10</b> <b>10</b> <b>10</b> <b>10</b> <b>10</b> <b>10</b> <b>10</b> <b>10</b> <b>10</b> <b>10</b> <b>10</b> <b>10</b> <b>10</b> <b>10</b> <b>10</b> <b>10</b> <b>10</b> <b>10</b> <b>10</b> <b>10</b> <b>10</b> <b>10</b> <b>10</b> <b>10</b> <b>10</b> <b>10</b> <b>10</b> <b>10</b> <b>10</b> <b>10</b> <b>10</b> <b>10</b> <b>10</b> <b>10</b> <b>10</b> <b>10</b> <b>10</b> <b>10</b> <b>10</b> <b>10</b> <b>10</b> <b>10</b> <b>10</b> <b>10</b> <b>10</b> <b>10</b> <b>10</b> <b>10</b> <b>10</b> <b>10</b> <b>10</b> <b>10</b> <b>10</b> <b>10</b> <b>10</b> <b>10</b> <b>10</b> <b>10</b> <b>10</b> <b>10</b> <b>10</b> <b>10</b> <b>10</b> <b>10</b> <b>10</b> <b>10</b> <b>10</b> <b>10</b> <b>10</b> <b>10</b> <b>10</b> <b>10</b> <b>10</b> <b>10</b> <b>10</b> <b>10</b> <b>10</b> <b>10</b> <b>10</b> <b>10</b> <b>10</b> <b>10</b> <b>10</b> <b>10</b> <b>10</b> <b>10</b> <b>10</b> <b>10</b> <b>10</b> <b>10</b> <b>10</b> <b>10</b> <b>10</b> <b>10</b> <b>10</b> <b>10</b> <b>10</b> <b>10</b> <b>10</b> <b>10</b> <b>10</b> <b>10</b> <b>10</b> <b>10</b> <b>10</b> <b>10</b> <b>10</b> <b>10</b> <b>10</b> <b>10</b> <b>10</b> <b>10</b> <b>10</b> <b>10</b> <b>10</b> <b>10</b> <b>10</b> <b>10</b> <b>10</b> <b>10</b> <b>10</b> <b>10</b> <b>10</b> <b>10</b> <b>10</b> <b>10</b> <b>10</b> <b>10</b> <b>10</b> <b>10</b> <b>10</b> <b>10</b> <b>10</b> <b>10</b> <b>10</b> <b>10</b> <b>10</b> <b>10</b> <b>10</b> <b>10</b> <b>10</b> <b>10</b> <b>10</b> <b>10</b> <b>10</b> <b>10</b> <b>10</b> <b>10</b> <b>10</b> <b>10</b> <b>10</b> <b>10</b> <b>10</b> <b>10</b> <b>10</b> <b>10</b> <b>10</b> <b>10</b> <b>10</b> <b>10</b> <b>10</b> <b>10</b> <b>10</b> <b>10</b> <b>10</b> <b>10</b> <b>10</b> <b>10</b> <b>10</b> <b>10</b> <b>10</b> <b>10</b> <b>10</b> <b>10</b> <b>10</b> <b>10</b> <b>10</b> <b>10</b> <b>10</b> <b>10</b> <b>10</b> <b>10</b> <b>10</b> <b>10</b> <b>10</b> <b>10</b> <b>10</b> <b>10</b> <b>10</b> <b>10</b> <b>10</b> <b>10</b> <b>10</b> <b>10</b> <b>10</b> <b>10</b> <b>10</b> <b>10</b> <b>10</b> <b>10</b> <b>10</b> <b>10</b> <b>10</b> <b>10</b> <b>10</b> <b>10</b> <b>10</b> <b>10</b> <b>10</b> <b>10</b> <b>10</b> <b>10</b> <b>10</b> <b>10</b> <b>10</b> <b>10</b> <b>10</b> <b>10</b> <b>10</b> <b>10</b> <b>10</b> <b>10</b> <b>10</b> <b>10</b> <b>10</b> <b>10</b> <b>10</b> <b>10</b> <b>10</b> <b>10</b> <b>10</b> <b>10</b> <b>10</b> <b>10</b> <b>10</b> <b>10</b> <b>10</b> <b>10</b> <b>10</b> <b>10</b> <b>10</b> <b>10</b> <b>10</b> <b>10</b> <b>10</b> <b>10</b> <b>10</b> <b>10</b> <b>10</b> <b>10</b> <b></b>	Randolph Macon (Gainesville) Mississippi State (Starkville) Tampa (Gainesville) Villanova (Gainesville) Maryland (College Park) LSU (Baton Rouge) Georgia (Jacksonville) Miami (Miami) Georgia Tech (Gainesville) HC UCLA (Jacksonville)  Jax NAS (Jacksonville) Randolph Macon (Gainesville) Tampa (Tampa) Aublurn (Gainesville) Villanova (Philadelphia) Mississippi State (Gainesville) (NR/16) HC Maryland (Washington, D.C.) Georgia (Jacksonville) (NR/1) Miami (Miami) Georgia Tech (Arlanta) (NR/2) G W L 10 3 7 43 44 Mayport NAS (Gainesville)	W   W	V 26-0 - 6-0 - 46-6 - 6-0 - 13-12 - 10-7 - 19-3 - 14-0 - 30-27 - OP - 97  J. Lieb - 20-7 - V 45-0 - 13-3 - 26-12 - 13-0 - 75-0 - 12-0 - 20-7 - OP - 185  TEAM  J. Lieb - 36-6 - 2
10/5 10/11 10/19 10/26 11/2 11/16 11/23 11/28 12/7  19/27 10/4 10/11 10/18 10/25 11/1 11/8 11/15 11/27 12/6  19/3 10/10 10/17 10/24 10/31 11/7 11/14 11/21	Auburn (Montgomery). Georgia Tech (Atlanta) Georgia (Jacksonville) Harvard (Cambridge) Clemson (Gainesville) HC South Carolina (Columbia). Washington & Lee (Jacksonville) Oregon (Miami)  G W L T 10 8 2 0  Florida Southern (Gainesville). N.C. State (Tampa). Auburn (Jacksonville) Chicago (Chicago) Furman (Gainesville) Georgia (Savannah). Alabama (Gainesville) HC Clemson (Calhoun, S.C.) Georgia Tech (Atlanta). Tennessee (Jacksonville)  G W L T 10 6 3 1  S1 Character (Raleigh) N.C. State (Raleigh) North Carolina (Gainesville) Syracuse (Syracuse) Auburn (Jacksonville) Georgia (Gainesville) Georgia (Gainesville) Syracuse (Syracuse) Auburn (Jacksonville) Georgia (Gainesville) Georgia (Gainesville) Georgia (Gainesville) Syracuse (Syracuse) Auburn (Jacksonville) Georgia (Gainesville) Georgia (Gainesville) Georgia (Gainesville) South Carolina (Tampa) Georgia Tech (Atlanta)	PT 193 arles B PT 198 arles B	W 19-0 L 19-6 W 18-6 L 14-0 W 13-7 W 20-7 W 25-7 W 20-6 OP 73  Bachman W 45-7 W 27-0 W 70-0 U 14-13 T 0-0 L 13-12 L 33-6 L 14-10 L 14-10 L 14-10 L 23-0	10/26 11/2 11/9 11/16 11/25 11/30 12/7 10/3 10/10 10/17 10/24 10/31 11/7 11/14 11/21 11/28 12/5 10/21 10/9 10/16 10/23 10/30 11/6 11/13 11/20	Maryland (Gainesville) HC. Georgia (Jacksonville)	T PT 0 113  Jo:  T PT 0 99  Jo:	L 20-6 L 7-0 L 15-6 W 20-0 L 39-6 L 27-6 W 22-0 OP 154  Sh Cody W 20-14 L 7-0 W 32-0 L 7-0 W 7-6 L 26-8 W 18-7 L 38-14 L 13-0 L 7-0 OP 125  Sh Cody L 19-0 W 18-0 L 7-6 W 21-0 L 14-13 L 13-7 L 13-7 U 19-0 L 14-13 L 13-7 L 10-9 L 10-9 L 10-9 L 10-9 L 10-9 L 10-9 L 10-0	9/20 9/27 10/4 10/11 10/18 10/25 11/8 11/15 11/22 12/20 19/19 9/19 9/26 10/3 10/10 10/16 10/24 10/31 11/7 11/14 11/21 19/4 19/2 9/19 9/2 10/3 10/10 10/16 10/2 10/3 10/10 10/16 10/2 10/3 10/10 10/16 10/2 10/3 10/10 10/16 10/2 10/3 10/4	Randolph Macon (Gainesville) Mississippi State (Starkville) Tampa (Gainesville) Villanova (Gainesville) Maryland (College Park) LSU (Baton Rouge) Georgia (Jacksonville) Miami (Miami) Georgia Tech (Gainesville) HC UCLA (Jacksonville)  Jax NAS (Jacksonville) Randolph Macon (Gainesville) Randolph Macon (Gainesville) Tampa (Tampa) Auburn (Gainesville) Villanova (Philadelphia) Mississippi State (Gainesville) (NR/16) HC Maryland (Washington, D.C.) Georgia (Jacksonville) (NR/1) Miami (Miami) Georgia Tech (Adanta) (NR/2) G W L 10 3 7  Mayport NAS (Gainesville) Ole Miss (Jacksonville) Jax NAS (Gainesville) Jax NAS (Gainesville) Jax NAS (Gainesville) Tennessee (Knoxville) (NR/15)	W   W     I     W   W     W   W   W	V 26-0 V 46-6 V 46-6 V 46-6 V 46-6 V 13-12 V 14-7 V 14-7 V 14-7 V 14-7 V 20-7 V 45-0 V 26-6 V 26-6 V 26-7 V 12-0 V 12-0 V 185  TEAM  J. Lieb  J. Lieb  J. Lieb V 36-6 V 26-20 V 40-0
10/5 10/11 10/19 10/26 11/2 11/16 11/23 11/28 12/7  19/27 10/4 10/11 11/8 11/15 11/27 12/6  19/3 10/10 10/17 10/24 10/31 11/7 11/14 11/21 11/28	Auburn (Montgomery). Georgia Tech (Atlanta) Georgia (Jacksonville) Harvard (Cambridge) Clemson (Gainesville) HC South Carolina (Columbia). Washington & Lee (Jacksonville) Oregon (Miami).  G W L T 10 8 2 0  Eliorida Southern (Gainesville). N.C. State (Tampa). Auburn (Jacksonville) Chicago (Chicago) Furman (Gainesville) Georgia (Savannah). Alabama (Gainesville) HC Clemson (Calhoun, S.C.) Georgia Tech (Atlanta) Tennessee (Jacksonville)  G W L T 10 6 3 1  Cha N.C. State (Raleigh) N.C. State (Raleigh) N.C. State (Syracuse) Auburn (Jacksonville) G W L T 10 6 3 1  S1 Cha N.C. State (Raleigh) N.C. State (Raleigh) North Carolina (Gainesville) Georgia (Gainesville) Georgia (Gainesville) Georgia (Gainesville) Syracuse (Syracuse) Auburn (Jacksonville) Georgia (Gainesville)	PT 193 arles B PT 198 arles B	W 19-0 L 19-6 W 18-6 L 14-0 W 13-7 W 20-7 W 25-7 W 20-6 OP 73  Sachman  W 45-7 W 27-0 W 7-0 W 7-0 W 19-0 L 14-13 T 0-0 L 20-0 W 27-0 U 27-0 U 33-12 L 13-6 OP 61  Sachman  W 31-0 L 13-12 L 33-6 L 41-0 L 23-0 L 13-0	10/26 11/2 11/9 11/16 11/25 11/30 12/7 10/3 10/10 10/17 10/24 10/31 11/7 11/14 11/21 11/28 12/5 10/21 10/9 10/16 10/23 10/30 11/6 10/23 10/30 11/6	Maryland (Gainesville) HC. Georgia (Jacksonville)	T PT 0 113  Jo.  T PT 0 100  Jo.  T PT 0 99  Jo.	L 20-6 L 7-0 L 15-6 W 20-0 L 39-6 L 27-6 W 22-0 OP 154 sh Cody W 20-14 L 7-0 W 32-0 L 7-0 W 32-0 L 7-0 OP 125 sh Cody L 13-0 L 7-0 OP 125 sh Cody L 13-0 L 7-0 OP 125 sh Cody L 13-0 L 7-0 OP 125 L 13-0 L 14-13 L 13-7 W 6-0 L 10-9 L 10-9 L 14-0	9/20 9/27 10/4 10/11 10/18 10/25 11/8 11/15 11/22 12/20 19/26 10/3 10/10 10/16 10/24 10/31 11/7 11/14 11/21 19/2 10/3 10/10 10/16 10/24	Randolph Macon (Gainesville) Mississippi State (Starkville) Tampa (Gainesville) Villanova (Gainesville) Maryland (College Park) LSU (Baton Rouge) Georgia (Jacksonville) Miami (Miami) Georgia Tech (Gainesville) HC UCLA (Jacksonville)  G W L 10 4 6  12  12  13  24  14  Mississippi State (Gainesville) Miami (Miami) Georgia Tech (Gainesville) Andburn (Gainesville) Randolph Macon (Gainesville) Tampa (Tampa) Auburn (Gainesville) Villanova (Philadelphia) Mississippi State (Gainesville) (NR/16) HC Maryland (Washington, D.C.) Georgia (Jacksonville) (NR/1) Miami (Miami) Georgia Tech (Miami) Georgia Tech (Miami) Georgia Tech (Miami) Mysport NAS (Gainesville) Ole Miss (Jacksonville) Jax NAS (Gainesville) Jax NAS (Gainesville)	W   W   W   W   W   W   W   W   W   W	V 26-0 V 46-6 V 46-6 V 46-6 V 13-12 V 19-3 V 14-7 V 14-7 OP 97  J. Lieb V 26-6 V 6-0 V 13-3 V 14-0 V 12-6 V 7-0 V 15-0 V 26-6 V 6-0 V 13-6 V 7-0 V 15-0 V 1
10/5 10/11 10/19 10/26 11/2 11/16 11/23 11/28 12/7  19/27 10/4 10/11 11/8 11/15 11/27 12/6  19/3 10/10 10/17 10/24 10/31 11/7 11/14 11/21	Auburn (Montgomery). Georgia Tech (Atlanta) Georgia (Jacksonville) Harvard (Cambridge) Clemson (Gainesville) HC South Carolina (Columbia). Washington & Lee (Jacksonville) Oregon (Miami).  G W L T 10 8 2 0  GO Chae Florida Southern (Gainesville). N.C. State (Tampa). Auburn (Jacksonville) Chicago (Chicago) Furman (Gainesville) Georgia (Savannah). Alabama (Gainesville) HC Clemson (Calhoun, S.C.) Georgia Tech (Atlanta) Tennessee (Jacksonville) G W L T 10 6 3 1  G W L T 10 6 3 1  ST N.C. State (Raleigh) N.C. State (Raleigh) North Carolina (Gainesville) Georgia (Gainesville) Georgia (Gainesville) G W L T 10 6 3 1  ST Chae N.C. State (Raleigh) North Carolina (Gainesville) Georgia (Gainesville)	PT 193 arles B PT 198 arles B	W 19-0 L 19-6 W 18-6 L 14-0 W 13-7 W 20-7 W 25-7 W 20-6 OP 73  Sachman W 45-7 W 27-0 W 7-0 W 19-0 L 14-13 T 0-0 L 20-0 W 27-0 W 27-0 C 1 13-6 OP 61  Sachman W 31-0 T 0-0 L 33-12 W 13-12 L 33-6 L 41-0 T 6-6 L 23-0 L 13-0	10/26 11/2 11/9 11/16 11/25 11/30 12/7 10/3 10/10 10/17 10/24 10/31 11/7 11/14 11/21 11/28 12/5 10/21 10/9 10/16 10/23 10/30 11/6 11/13 11/20	Maryland (Gainesville) HC. Georgia (Jacksonville)	T PT 0 113  Jo:  T PT 0 99  Jo:	L 20-6 L 7-0 L 15-6 W 20-0 L 39-6 L 27-6 W 22-0 OP 154  sh Cody W 20-14 L 7-0 W 32-0 L 7-0 W 7-6 L 26-8 W 18-7 L 38-14 L 13-0 L 7-0 OP 125  sh Cody L 19-0 W 18-0 L 7-6 W 21-0 L 14-13 L 13-7 W 6-0 L 10-9 L 12-0 L 14-0 W 6-0	9/20 9/27 10/4 10/11 10/18 10/25 11/8 11/15 11/22 12/20 19/19 9/26 10/3 10/10 10/16 10/24 10/31 11/7 11/14 11/21 19/2 19/2 10/3 10/10 10/16 10/24 10/31 11/7 11/14 11/21	Randolph Macon (Gainesville) Mississippi State (Starkville) Tampa (Gainesville) Villanova (Gainesville) Maryland (College Park) LSU (Baton Rouge) Georgia (Jacksonville) Miami (Miami) Georgia Tech (Gainesville) HC UCLA (Jacksonville)  Jax NAS (Jacksonville) Randolph Macon (Gainesville) Randolph Macon (Gainesville) Tampa (Tampa) Auburn (Gainesville) Willanova (Philadelphia) Mississippi State (Gainesville) (NR/16) HC Maryland (Washington, D.C.) Georgia (Jacksonville) (NR/1) Miami (Miami) Georgia Tech (Atlanta) (NR/2) G W L 10 3 7 43  Mayport NAS (Gainesville) Jax NAS (Gainesville) HC	W   W   I   W   W   W   W   W   W   W	V 26-0 V 46-6 V 46-6 V 46-6 V 13-12 V 19-3 V 14-7 V 14-7 OP 97  J. Lieb V 26-6 V 6-0 V 13-3 V 14-0 V 12-6 V 7-0 V 15-0 V 26-6 V 6-0 V 13-6 V 7-0 V 15-0 V 1
10/5 10/11 10/19 10/26 11/2 11/16 11/23 11/28 12/7 11/2 10/4 10/11 10/18 10/25 11/1 11/2 11/2 12/6	Auburn (Montgomery). Georgia Tech (Atlanta) Georgia (Jacksonville) Harvard (Cambridge) Clemson (Gainesville) HC South Carolina (Columbia). Washington & Lee (Jacksonville) Oregon (Miami).  G W L T 10 8 2 0  Eliorida Southern (Gainesville). N.C. State (Tampa). Auburn (Jacksonville) Chicago (Chicago) Furman (Gainesville) Georgia (Savannah). Alabama (Gainesville) HC Clemson (Calhoun, S.C.) Georgia Tech (Atlanta) Tennessee (Jacksonville)  G W L T 10 6 3 1  Cha N.C. State (Raleigh) N.C. State (Raleigh) N.C. State (Syracuse) Auburn (Jacksonville) G W L T 10 6 3 1  S1 Cha N.C. State (Raleigh) N.C. State (Raleigh) North Carolina (Gainesville) Georgia (Gainesville) Georgia (Gainesville) Georgia (Gainesville) Syracuse (Syracuse) Auburn (Jacksonville) Georgia (Gainesville)	PT 193 arles B PT 198 arles B	W 19-0 L 19-6 W 18-6 L 14-0 W 13-7 W 20-7 W 25-7 W 20-6 OP 73  Sachman  W 45-7 W 27-0 W 7-0 W 7-0 W 19-0 L 14-13 T 0-0 L 20-0 W 27-0 U 27-0 U 33-12 L 13-6 OP 61  Sachman  W 31-0 L 13-12 L 33-6 L 41-0 L 23-0 L 13-0	10/26 11/2 11/9 11/16 11/25 11/30 12/7 10/3 10/10 10/17 10/24 10/31 11/7 11/14 11/21 11/28 12/5 10/21 10/9 10/16 10/23 10/30 11/6 10/23 10/30 11/6	Maryland (Gainesville) HC. Georgia (Jacksonville)	T PT 0 113  Jo:  T PT 0 100  Jo:  T PT 0 99  Jo:	L 20-6 L 7-0 L 15-6 W 20-0 L 39-6 L 27-6 W 22-0 OP 154 sh Cody W 20-14 L 7-0 W 32-0 L 7-0 W 32-0 L 7-0 OP 125 sh Cody L 13-0 L 7-0 OP 125 sh Cody L 13-0 L 7-0 OP 125 sh Cody L 13-0 L 7-0 OP 125 L 13-0 L 14-13 L 13-7 W 6-0 L 10-9 L 10-9 L 14-0	9/20 9/27 10/4 10/11 10/18 10/25 11/8 11/15 11/22 12/20 <b>19/</b> 9/19 9/26 10/3 10/10 10/24 10/31 11/7 11/14 11/21 <b>19/</b> <b>19/</b> <b>19/</b> <b>19/</b> <b>19/</b> <b>19/</b> <b>19/</b> <b>19/</b> <b>10/</b> <b>10/</b> <b>10/</b> <b>10/</b> <b>10/</b> <b>10/</b> <b>10/</b> <b>10/</b> <b>10/</b> <b>10/</b> <b>10/</b> <b>10/</b> <b>10/</b> <b>10/</b> <b>10/</b> <b>10/</b> <b>10/</b> <b>10/</b> <b>10/</b> <b>10/</b> <b>10/</b> <b>10/</b> <b>10/</b> <b>10/</b> <b>10/</b> <b>10/</b> <b>10/</b> <b>10/</b> <b>10/</b> <b>10/</b> <b>10/</b> <b>10/</b> <b>10/</b> <b>10/</b> <b>10/</b> <b>10/</b> <b>10/</b> <b>10/</b> <b>10/</b> <b>10/</b> <b>10/</b> <b>10/</b> <b>10/</b> <b>10/</b> <b>10/</b> <b>10/</b> <b>10/</b> <b>10/</b> <b>10/</b> <b>10/</b> <b>10/</b> <b>10/</b> <b>10/</b> <b>10/</b> <b>10/</b> <b>10/</b> <b>10/</b> <b>10/</b> <b>10/</b> <b>10/</b> <b>10/</b> <b>10/</b> <b>10/</b> <b>10/</b> <b>10/</b> <b>10/</b> <b>10/</b> <b>10/</b> <b>10/</b> <b>10/</b> <b>10/</b> <b>10/</b> <b>10/</b> <b>10/</b> <b>10/</b> <b>10/</b> <b>10/</b> <b>10/</b> <b>10/</b> <b>10/</b> <b>10/</b> <b>10/</b> <b>10/</b> <b>10/</b> <b>10/</b> <b>10/</b> <b>10/</b> <b>10/</b> <b>10/</b> <b>10/</b> <b>10/</b> <b>10/</b> <b>10/</b> <b>10/</b> <b>10/</b> <b>10/</b> <b>10/</b> <b>10/</b> <b>10/</b> <b>10/</b> <b>10/</b> <b>10/</b> <b>10/</b> <b>10/</b> <b>10/</b> <b>10/</b> <b>10/</b> <b>10/</b> <b>10/</b> <b>10/</b> <b>10/</b> <b>10/</b> <b>10/</b> <b>10/</b> <b>10/</b> <b>10/</b> <b>10/</b> <b>10/</b> <b>10/</b> <b>10/</b> <b>10/</b> <b>10/</b> <b>10/</b> <b>10/</b> <b>10/</b> <b>10/</b> <b>10/</b> <b>10/</b> <b>10/</b> <b>10/</b> <b>10/</b> <b>10/</b> <b>10/</b> <b>10/</b> <b>10/</b> <b>10/</b> <b>10/</b> <b>10/</b> <b>10/</b> <b>10/</b> <b>10/</b> <b>10/</b> <b>10/</b> <b>10/</b> <b>10/</b> <b>10/</b> <b>10/</b> <b>10/</b> <b>10/</b> <b>10/</b> <b>10/</b> <b>10/</b> <b>10/</b> <b>10/</b> <b>10/</b> <b>10/</b> <b>10/</b> <b>10/</b> <b>10/</b> <b>10/</b> <b>10/</b> <b>10/</b> <b>10/</b> <b>10/</b> <b>10/</b> <b>10/</b> <b>10/</b> <b>10/</b> <b>10/</b> <b>10/</b> <b>10/</b> <b>10/</b> <b>10/</b> <b>10/</b> <b>10/</b> <b>10/</b> <b>10/</b> <b>10/</b> <b>10/</b> <b>10/</b> <b>10/</b> <b>10/</b> <b>10/</b> <b>10/</b> <b>10/</b> <b>10/</b> <b>10/</b> <b>10/</b> <b>10/</b> <b>10/</b> <b>10/</b> <b>10/</b> <b>10/</b> <b>10/</b> <b>10/</b> <b>10/</b> <b>10/</b> <b>10/</b> <b>10/</b> <b>10/</b> <b>10/</b> <b>10/</b> <b>10/</b> <b>10/</b> <b>10/</b> <b>10/</b> <b>10/</b> <b>10/</b> <b>10/</b> <b>10/</b> <b>10/</b> <b>10/</b> <b>10/</b> <b>10/</b> <b>10/</b> <b>10/</b> <b>10/</b> <b>10/</b> <b>10/</b> <b>10/</b> <b>10/</b> <b>10/</b> <b>10/</b> <b>10/</b> <b>10/</b> <b>10/</b> <b>10/</b> <b>10/</b> <b>10/</b> <b>10/</b> <b>10/</b> <b>10/</b> <b>10/</b> <b>10/</b> <b>10/</b> <b>10/</b> <b>10/</b> <b>10/</b> <b>10/</b> <b>10/</b> <b>10/</b> <b>10/</b> <b>10/</b> <b>10/</b> <b>10/</b> <b>10/</b> <b>10/</b> <b>10/</b> <b>10/</b> <b>10/</b> <b>10/</b> <b>10/</b> <b>10/</b> <b>10/</b> <b>10/</b> <b>10/</b> <b>10/</b> <b>10/</b> <b>10/</b> <b>10/</b> <b>10/</b> <b>10/</b> <b>10/</b> <b>10/</b> <b>10/</b> <b>10</b>	Randolph Macon (Gainesville) Mississippi State (Starkville) Tampa (Gainesville) Villanova (Gainesville) Maryland (College Park) LSU (Baton Rouge) Georgia (Jacksonville) Miami (Miami) Georgia Tech (Gainesville) HC UCLA (Jacksonville)  Jax NAS (Jacksonville) Randolph Macon (Gainesville) Randolph Macon (Gainesville) Tampa (Tampa) Auburn (Gainesville) Villanova (Philadelphia) Mississippi State (Gainesville) (NR/16) HC Maryland (Washington, D.C.) Georgia (Jacksonville) (NR/1) Miami (Miami) Georgia Tech (Adanta) (NR/2) G W L 10 3 7  Mayport NAS (Gainesville) Jax NAS (Gainesville) Jax NAS (Gainesville) Jax NAS (Gainesville) Jax NAS (Gainesville) Georgia (Jacksonville) Jax NAS (Gainesville) Georgia (Jacksonville) Jax NAS (Gainesville) Georgia (Jacksonville) Georgia (Jacksonville) Georgia (Jacksonville)	W   W   I   W   W   W   W   W   W   W	V 26-0 V 46-6 V 46-6 V 46-6 V 13-12 V 14-7 V 14-7 V 14-7 OP 97  J. Lieb V 26-6 V 6-0 V 13-3 V 14-0 V 14-7 OP 97  J. Lieb V 26-6 V 6-0 V 13-6 V 26-6 V 26-6 V 36-6 V 26-6 V 36-6

194	15	Thomas.	J. Lieb	1951		Bob W	/oodruff	195	7	Bob V	Voodruff
9/22	Camp Blanding (63rd Inf.) (Gaine	esville) W	31-2	9/15 Wyo	oming (Jacksonville)		W 13-0	9/28	Wake Forest (Gainesville)		W 27-0
9/29	Ole Miss (Jacksonville)				Citadel (Gainesville)			10/5	Kentucky (Lexington)		W 14-7
10/6	Tulane (New Orleans)				rgia Tech (Gainesville)			10/19 10/26	Mississippi State (Gainesville) H LSU (Gainesville) (NR/10)		
10/13	Vanderbilt (Gainesville) HC				ola (Pasadena, CA)			11/2	Auburn (Auburn) (19/4)		
10/19 10/27	Miami (Miami) Southwestern Louisiana (Gainesvi				derbilt (Gainesville) HC			11/9	Georgia (Jacksonville)		
11/3	Auburn (Auburn)				tucky (Gainesville) (NR/17)			11/16	Vanderbilt (Gainesville)		
11/10	Georgia (Jacksonville)				rgia (Jacksonville)			11/23	Georgia Tech (Atlanta)		
11/17	Presbyterian (Gainesville)	W	41-0		mi (Miami)			11/30	Miami (Miami) (20/NR) G W L	T PT	W 14-0 <b>OP</b>
11/24	US Amphibs (Norfolk)				oama (Tuscaloosa)		W 30-21		9 6 2	1 133	70
	G W L 7	<b>Γ PT</b> 1 155	OP 100	<b>G</b> 10	W L T	<b>PT</b> 174	<b>OP</b> 131	195	:0		
10/				1952	l			9/20	Tulane (Gainesville)		Voodruff W 34-14
194	lo k	Raymond B	S. Wolt				/oodruff	9/27	Mississippi State (Gainesville) (1		
9/28	Ole Miss (Jacksonville)				son (Gainesville)		W 33-6	10/10	UCLA (Los Angeles)		W 21-14
10/5	Tulane (New Orleans)				rgia Tech (Atlanta) (NR/3) Citadel (Gainesville)			10/18	Vanderbilt (Gainesville) (18/NF		
10/12 10/19	Vanderbilt (Nashville)				nson (Gainesville)		W 54-13	10/25 11/1	LSU (Baton Rouge) (NR/3) Auburn (Gainesville) (NR/4) .		
10/15	North Carolina (Chapel Hill) (NI				derbilt (Nashville)			11/8	Georgia (Jacksonville) (19/NR)		
11/9	Georgia (Jacksonville) (NR/5)				rgia (Jacksonville) (20/NR)			11/15	Arkansas State (Gainesville) (18		
11/16	Villanova (Gainesville)				urn (Gainesville) (17/NR) HC.			11/22	Florida State (Gainesville) (12/N		
11/23	N.C. State (Tampa)				nessee (Knoxville) (18/7)			11/29 12/27	Miami (Jacksonville) (14/NR)		
11/30	Auburn (Gainesville)				mi (Gainesville)		W 43-6 W 27-0	12/2/	Ole Miss (14/11) (Gator Bowl, Jacksonville) CBS		L 7-3
	G W L 7		<b>OP</b> 264		a (Gator Bowl, Jacksonville) (15)		W 14-13		G W L	T PT	OP
	<u> </u>	104	204	G	W L T	PT	OP		11 6 4	1 174	100
194	<b>7</b> F	Raymond B	3. Wolf	11	8 3 0	304	122	195	io.	Dala M	\/
9/27	Ole Miss (Jacksonville)			1953	I	Dala M	الم م ماس بلا				Voodruff
10/4	North Texas State (Gainesville)						/oodruff	9/18	Tulane (New Orleans)		W 30-0
10/11	Auburn (Montgomery)	L	20-14		(Houston) (15/12)			9/26 10/3	Mississippi State (Gainesville) (1 Virginia (Gainesville) (19/NR)		
10/18	N.C. State (Raleigh) (NR/18)				rgia Tech (Gainesville) (NR/3) . tucky (Lexington)			10/10	Rice (Houston) (17/NR)		
10/25	North Carolina (Gainesville) HC				son (Gainesville)			10/17	Vanderbilt (Nashville) (19/NR)		
11/1 11/8	Furman (Tampa)				Citadel (Jacksonville)			10/24	LSU (Gainesville) (NR/1) HC		
11/15	Georgia (Jacksonville)				J (Gainesville) (NR/14) HC			10/31 11/7	Auburn (Auburn) (NR/8) Georgia (Jacksonville) (NR/11)		
11/21	Miami (Miami)				urn (Auburn)			11/21	Florida State (Gainesville)		
11/29	Kansas State (Gainesville)		25-7		rgia (Jacksonville) NBC		W 21-7	11/28	Miami (Jacksonville) (NR/12)		W 23-14
		Г РТ	OP		nessee (Gainesville) (NR/18) mi (Miami)		L 9-7 L 14-10		G W L	T PT	OP
	10 4 5 1	1 125	156	G	W L T	PT	OP		10 5 4	1 169	107
194	18 5	Raymond B	≀ \/\olf	10		200	113	196	60	Rav	Graves
9/25	Ole Miss (Gainesville)			1954	I	D-I- \	/l	9/17	George Washington (Gainesville		
10/2	Tulsa (Gainesville)						/oodruff	9/24	Florida State (Gainesville)		
10/9	Auburn (Tampa)				(Houston) (NR/16)		L 34-14	10/1	Georgia Tech (Gainesville) (NR		
10/16	Rollins (Gainesville)				rgia Tech (Atlanta) (NR/5)			10/8 10/15	Rice (Miami) (18/NR) Vanderbilt (Gainesville)		
10/23	Georgia Tech (Atlanta) (NR/6)				urn (Gainesville) (20/NR) nson (Gainesville) (14/NR)			10/13	LSU (Baton Rouge)		
10/30	Furman (Greenville)				tucky (Gainesville)			10/29	Auburn (Gainesville) (NR/14)		
11/6 11/13	Georgia (Jacksonville) (NR/13) Kentucky (Lexington)				J (Baton Rouge) (18/NR)			11/5	Georgia (Jacksonville)		
11/13	Miami (Gainesville) HC				sissippi St (Gainesville) HC			11/12	Tulane (Gainesville) (20/NR) H Miami (Miami) (19/NR)		
11/27	Alabama (Tuscaloosa)				rgia (Jacksonville)			11/26 12/31	Baylor (Gator Bowl, Jacksonville		W 10-0
		г РТ	OP		nessee (Knoxville)			12/51	(NR/12) CBS (N)		W 13-12
	10 5 5 0	213	206	11/27 Mia <b>G</b>	mi (Gainesville) (NR/11) W L T	PT	L 14-0 <b>OP</b>		G W L	T PT	OP
194	<u>.</u>	Raymond B	\/\olf	10		115	128		11 9 2	0 157	86
9/24	The Citadel (Gainesville)			1955		Rob W	oodruff/	196	<b>31</b>	Ray	Graves
10/1	Tulsa (Tulsa)				sissippi State (Gainesville)			9/23	Clemson (Gainesville)		W 21-17
10/8	Auburn (Mobile)				sissippi State (Gainesville) orgia Tech (Gainesville) (19/2)			9/30	Florida State (Gainesville)		
10/15	Vanderbilt (Jacksonville)				urn (Auburn)			10/6 10/14	Tulane (New Orleans) Rice (Houston)		
10/22	Georgia Tech (Gainesville) HC			10/8 Geo	rge Washington (Jacksonville)		W 28-0	10/14	Vanderbilt (Nashville)		
10/29 11/5	Furman (Gainesville)				J (Gainesville)			10/28	LSU (Gainesville) (NR/7) HC		
11/12	Kentucky (Tampa) (NR/14)				tucky (Lexington)			11/4	Georgia Tech (Atlanta) (NR/7)		
11/18	Miami (Miami)				rgia (Jacksonville)			11/11 11/25	Georgia (Jacksonville)		
11/26	Alabama (Gainesville)	L	35-13		derbilt (Nashville) HC			12/2	Auburn (Auburn)		L 32-15 L 15-6
	G W L 7		OP		mi (Miami) (NR/14)			12/2	G W L	T PT	OP
	10 4 5 1	1 180	218	G	W L T	PT	OP		10 4 5	1 97	146
19	50	Bob Wo	odruff	10	4 6 0	111	126	196	2	Dov	Graves
9/23	The Citadel (Gainesville)			1956	1	Bob M	/oodruff		Mississippi State (Jackson)		
9/10	Duquesne (Gainesville)				oloologi State (Seculari III.)			9/22 9/29	Georgia Tech (Gainesville) (NR		
10/7	Georgia Tech (Atlanta)				sissippi State (Starkville) mson (Gainesville) (19/NR)			10/6	Duke (Jacksonville)		L 28-21
10/14	Auburn (Gainesville) HC	W	27-7		tucky (Gainesville)			10/13	Texas A&M (Gainesville)		
10/21	Vanderbilt (Nashville) (NR/13) .				(Gainesville)				Vanderbilt (Gainesville) HC		
10/28	Furman (Gainesville) (20/NR)			10/20 Van	derbilt (Nashville)		W 21-7	10/27 11/3	LSU (Baton Rouge) (NR/6) Auburn (Gainesville) (NR/10)		
11/4	Kentucky (Lexington) (17/5)				J (Baton Rouge)			11/10	Georgia (Jacksonville)		
11/11 11/18	Georgia (Jacksonville)				urn (Gainesville) HC		W 20-0	11/17	Florida State (Gainesville)		W 20-7
11/16	Alabama (Jacksonville) (NR/17)				rgia (Jacksonville) (13/NR) rgia Tech (Jacksonville) (13/5)  .		W 28-0 L 28-0	12/1	Miami (Miami)		
		г РТ	OP		mi (Gainesville) (18/6)		L 20-7	12/30	Penn State (NR/9) (Gator Bowl, Jacksonville) CBS		W 17-7
	10 5 5 0		181	G	W L T	PT	OP		Gator bowl, Jacksonville) CBS  W L	T PT	OP
				10	6 3 1	158	98		11 7 4	0 221	139

19	63	Ray	Graves	11/2 11/9	Auburn (Gainesvi Georgia (Jacksonv					12/22		ine Bowl, G				L IC
14	Georgia Tech (Atlanta) ABC (N)			11/16	Kentucky (Lexing	ton)		W			G	W	L	T	PT	OP
28	Mississippi State (Gainesville)			11/30	Miami (Gainesvill	*			V 14-10		12	7	5	0	187	189
)/5 )/12	Richmond (Gainesville)				G W	L		PT	OP	197	74				Doug	امارا
//19	Vanderbilt (Nashville)				10 6	3	1 1	151	179			. (C :	·II \			
/26	LSU (Gainesville) HC			190	eq.			ر ا	Graves	9/14		ia (Gainesv				W 21
/2	Auburn (Auburn) (NR/5)					411 ) O TD (m)				9/21 9/28		id (Tampa) opi State (G				W 17 W 29
/9	Georgia (Jacksonville)			9/20	Houston (Gainesy				V 59-34	10/5		ainesville) (				
/23	Miami (Miami)			9/27	Mississippi State (					10/12		ilt (Nashvil				
/30	Florida State (Gainesville)			10/4	Florida State (Gain					10/12		State (Tallal				
	G W L T	PT	OP	10/11 10/18	Tulane (Tampa) (1 North Carolina (C			v	V 10-1/	10/26		Gainesville)				W 30
	10 6 3 1	130	120	10/10	(10/NR) HC	,		77	V 52-2	11/2		(Gainesville				W 25
	C/	_	_	10/25	Vanderbilt (Gaine					11/9	Georgia	(Jacksonvil	le) (6/NR)			L 16
J	64		Graves	11/1	Auburn (Auburn)					11/16		y (Lexingto				
19	SMU (Gainesville) ABC (R)		W 24-8	11/8	Georgia (Jacksony					11/30		Gainesville)				W 31
26	Mississippi State (Jackson)		W 16-13	11/15	Kentucky (Gaines	ville)		W	V 31-6	12/31		a (18/8)				L 13
/10	Ole Miss (Gainesville)			11/29	Miami (Miami)			V	₹ 35-16		(Sugar B	lowl, New ( <b>W</b>	Jrieans) Ai L	T T	PT	OP
/17	South Carolina (Gainesville) HC			12/27	Tennessee (15/11)			W	V 14-13		12	<b>w</b> 8	L 4	0	261	197
/24	Alabama (Tuscaloosa) (9/3)				(Gator Bowl, Jack							0	4	U	201	19/
/31	Auburn (Gainesville) (10/NR)				G W	L		PT	OP	197	<b>7</b> 5				Doug	Dicl
7	Georgia (Jacksonville) (9/NR)				11 9	1	1 3	343	200	9/13		Gainesville)	(10/NID)			W 40
21	Florida State (Tallahassee)			197	70		D.	امارما	Dickov	9/13		rainesville) ate (Raleigh				
28	Miami (Gainesville)								Dickey	9/27		opi State (Ja				
5	LSU (Baton Rouge)		W 20-6	9/12	Duke (Jacksonvill					10/4		iton Rouge				W 34
	<b>G W L T</b> 10 7 3 0	<b>PT</b> 181	<b>OP</b> 98	9/19	Mississippi State (	14/NR)		W	V 34-13	10/11		ilt (Gainesv				W 35
		101	70	0/26	(Gainesville)	\ /12/NT	D)		// 1E	10/18		State (Gaine				W 34
9	65	Ray	Graves	9/26	Alabama (Tuscalo					10/25		Gainesville)				W 24
				10/3 10/10	N.C. State (Gaine Florida State (Tall:					11/1		(Auburn) (	,			W 31
3	Northwestern (Evanston)			10/10	Richmond (Gaine					11/8		(Jacksonvill				
2	Mississippi State (Gainesville) (8/NR). LSU (Gainesville) (NR/5)			10/1/	Tennessee (Knoxv			v	· 20-0	11/15		y (Gainesvi				
)	Ole Miss (Oxford) (10/NR)			10/24	ABC (R)			Т	38-7	11/29		Miami) (13				W 15
6	N.C. State (Gainesville) (9/NR) HC.			10/31	Auburn (Gainesvi					12/29		ıd (13/17).				L 13
30	Auburn (Auburn) (7/NR) ABC (R)			11/7	Georgia (Jacksony						Gator E	Bowl, Jackso <b>W</b>	nville) CB L	3 (N) T	PT	OP
5	Georgia (Jacksonville)			11/14	Kentucky (Tampa						12	<b>w</b> 9	3	0	302	117
13	Tulane (Gainesville)			11/28	Miami (Gainesvill							,	J	U	302	11/
20	Miami (Miami) (10/NR)				G W	L	T I	PT	OP	197	<b>76</b>				Doug	Dicl
27	Florida State (Gainesville)				11 7	4	0 2	244	256	9/11		Carolina (Ta	mps) (19/1	VID)		
-/										7/11	North	aioiiia ( ia	111pa/ (10/1	NI()		
	Missouri (NR/6) NBC (N)		L 20-18	4.05	7.4		_		<b>.</b> .	9/18	Houston	(Cainecuil				W/ 40
	Missouri (NR/6) NBC (N) (Sugar Bowl, New Orleans)		L 20-18	197	71		D	oug l	Dickey	9/18 9/25		n (Gainesvil oni State (G	le)			
	Missouri (NR/6) NBC (N) (Sugar Bowl, New Orleans) <b>G W L T</b>	PT	L 20-18 <b>OP</b>	<b>197</b> 9/11	Duke (Tampa)					9/18 9/25 10/2	Mississip	opi State (G	le) ainesville)			W 34
	(Sugar Bowl, New Orleans)			9/11 9/18	Duke (Tampa) Mississippi State (	Jackson)		I	12-6	9/25	Mississip LSU (Ga		le) ainesville) 19/11)			W 34 W 28
Ω	(Sugar Bowl, New Orleans) <b>G W L</b> 11  7  4  0	<b>PT</b> 239	<b>OP</b> 149	9/11 9/18 9/25	Duke (Tampa) Mississippi State ( Alabama (Gainesv	Jackson) ille) (NR/8)		I I	12-6 13-10 38-0	9/25 10/2 10/16 10/23	Mississip LSU (Ga Florida S Tennesse	opi State (G ainesville) ( State (Tallal ee (Knoxvil	le) ainesville) 19/11) nassee) (12/ le) (11/NR	/NR)		W 34 W 28 W 33 W 20
	(Sugar Bowl, New Orleans)  G W L T	<b>PT</b> 239	OP	9/11 9/18 9/25 10/2	Duke (Tampa) Mississippi State ( Alabama (Gainesv Tennessee (Gaines	Jackson) ille) (NR/8) ville) (NR/1	)	I I I	12-6 13-10 38-0 20-13	9/25 10/2 10/16 10/23 10/30	Mississip LSU (Ga Florida S Tennesso Auburn	opi State (G ainesville) ( State (Tallal ee (Knoxvill (Gainesville	le) ainesville) 19/11) nassee) (12/ le) (11/NR e) (12/NR)	/NR)		W 34 W 28 W 33 W 20 W 24
	(Sugar Bowl, New Orleans) <b>G W L</b> 11  7  4  0	PT 239 Ray	OP 149 Graves	9/11 9/18 9/25 10/2 10/9	Duke (Tampa) Mississippi State ( Alabama (Gainesv Tennessee (Gaines LSU (Baton Roug	Jackson) ille) (NR/8) ville) (NR/1 e) (NR/16)	)	I I I I	12-6 13-10 2 38-0 2 20-13 2 48-7	9/25 10/2 10/16 10/23 10/30 11/6	Mississip LSU (Ga Florida S Tennesse Auburn Georgia	ppi State (G ainesville) ( State (Tallah ee (Knoxvill (Gainesville (Jacksonvil	le) ainesville) 19/11) nassee) (12/ le) (11/NR e) (12/NR) le) (10/7) A	/NR) () () ABC (N		W 34 W 28 W 33 W 20 W 24 L 41
Ť	(Sugar Bowl, New Orleans)   G   W   L   T   11   7   4   0	PT 239 Ray	OP 149 Y Graves W 43-7 W 28-7	9/11 9/18 9/25 10/2 10/9 10/16	Duke (Tampa) Mississippi State ( Alabama (Gainesv Tennessee (Gaines LSU (Baton Roug Florida State (Gain	Jackson) ille) (NR/8) ville) (NR/16) e) (NR/16) nesville) (NI	)	I I I I	12-6 13-10 38-0 20-13 48-7 V 17-15	9/25 10/2 10/16 10/23 10/30 11/6 11/13	Mississip LSU (Ga Florida S Tennessa Auburn Georgia Kentuck	ppi State (G ainesville) ( State (Tallah ee (Knoxvill (Gainesville (Jacksonvil ty (Lexingto	le) rainesville) 19/11) nassee) (12/NR) le) (12/NR) le) (10/7) / n) (15/NF)	/NR) () () ABC (N		W 34 W 28 W 33 W 20 W 24 L 41 L 28
7 4	(Sugar Bowl, New Orleans)  G W L T  11 7 4 0  66  Northwestern (Gainesville)	PT 239 Ray	OP 149 V Graves W 43-7 W 28-7 W 13-0	9/11 9/18 9/25 10/2 10/9 10/16 10/23	Duke (Tampa) Mississippi State ( Alabama (Gainesv Tennessee (Gaines LSU (Baton Roug Florida State (Gainest Maryland (Gainest	Jackson) ille) (NR/8) ville) (NR/16) e) (NR/16) nesville) (NI ville) HC	)	I I I I I V	12-6 13-10 38-0 20-13 48-7 W 17-15 W 27-23	9/25 10/2 10/16 10/23 10/30 11/6 11/13 11/20	Mississip LSU (Ga Florida S Tennesse Auburn Georgia Kentuck Rice (Ga	opi State (G ainesville) ( State (Tallah ee (Knoxvil (Gainesville (Jacksonvil ty (Lexingto ainesville) H	le)	/NR) () () () ABC (N)		W 34 W 28 W 33 W 20 W 24 L 41 L 28 W 50
7 <del>Í</del> l	(Sugar Bowl, New Orleans)  G W L T  11 7 4 0  66  Northwestern (Gainesville)	PT 239 Ray	OP 149 V Graves W 43-7 W 28-7 W 13-0 W 22-19	9/11 9/18 9/25 10/2 10/9 10/16 10/23 10/30	Duke (Tampa) Mississippi State ( Alabama (Gainesv Tennessee (Gaines LSU (Baton Roug Florida State (Gaines Maryland (Gaines Auburn (Auburn)	Jackson) ille) (NR/8) ville) (NR/16) e) (NR/16) nesville) (NI ville) HC (NR/5)		I I I I I V W V	12-6 13-10 38-0 20-13 48-7 V 17-15 V 27-23 40-7	9/25 10/2 10/16 10/23 10/30 11/6 11/13 11/20 11/27	Mississip LSU (Ga Florida S Tennesse Auburn Georgia Kentuck Rice (Ga Miami (	opi State (Gainesville) ( State (Tallahee (Knoxville) (Gainesville) (Jacksonville) (Lexingto tinesville) HOrlando) .	le)	/NR))		W 34 W 28 W 33 W 20 W 24 L 41 L 28 W 50
7 4 1 8	(Sugar Bowl, New Orleans)  G W L T  11 7 4 0  66  Northwestern (Gainesville)	PT 239 Ray	OP 149 Y Graves W 43-7 W 28-7 W 13-0 W 22-19 W 17-10	9/11 9/18 9/25 10/2 10/9 10/16 10/23 10/30 11/6	Duke (Tampa) Mississippi State (Alabama (Gainesw Tennessee (Gaines LSU (Baton Rough Florida State (Gaines Maryland (Gaines Auburn (Auburn) Georgia (Jacksonw	Jackson) ille) (NR/8) ville) (NR/16) (NR/16) (NR/16) HC (NR/5) ille) (NR/7)	)	I I I W W W	2. 12-6 2. 13-10 2. 38-0 2. 20-13 2. 48-7 2. 47-15 3. 40-7 49-7	9/25 10/2 10/16 10/23 10/30 11/6 11/13 11/20	Mississip LSU (Ga Florida S Tennessa Auburn Georgia Kentuck Rice (Ga Miami ( Texas A8	opi State (Gainesville) ( State (Tallahe (Knoxville)) (Gainesville) (Jacksonville) (Jacksonville) (Lexingto (Lexingto)) (Columbo) (Colum	le)	/NR)()		W 34 W 28 W 33 W 20 W 24 L 41 L 28 W 50 W 19
7 4 1 3 15 22	(Sugar Bowl, New Orleans)  G W L T  11 7 4 0  66  Northwestern (Gainesville)	PT 239 Ray	OP 149 V Graves W 43-7 W 28-7 W 13-0 W 22-19 W 17-10 W 28-7	9/11 9/18 9/25 10/2 10/9 10/16 10/23 10/30 11/6 11/13	Duke (Tampa)	Jackson) ille) (NR/8) ville) (NR/16) (NR/16) e) (NR/16) mesville) (NI/7) (NR/5) ille) (NR/7) ville)		I I I I V W I V	12-6 13-10 38-0 20-13 48-7 V 17-15 V 27-23 40-7 49-7 V 35-24	9/25 10/2 10/16 10/23 10/30 11/6 11/13 11/20 11/27	Mississip LSU (Ga Florida S Tennesse Auburn Georgia Kentuck Rice (Ga Miami ( Texas A8 (NR/10)	opi State (Gainesville) ( State (Tallah ee (Knoxvill (Gainesville) (Jacksonvil ty (Lexingto tinesville) H Orlando) .  &M (Sun B ) CBS (N).	le)	/NR)()		W 34 W 28 W 33 W 20 W 24 L 41 L 28 W 50 W 19
7 4 1 8 15 22	(Sugar Bowl, New Orleans)   G   W   L   T   11   7   4   0	PT 239 Ray	OP 149 V Graves W 43-7 W 28-7 W 13-0 W 22-19 W 17-10 W 28-7 W 30-27	9/11 9/18 9/25 10/2 10/9 10/16 10/23 10/30 11/6	Duke (Tampa) Mississippi State (Alabama (Gainesw Tennessee (Gaines LSU (Baton Rough Florida State (Gaines Maryland (Gaines Auburn (Auburn) Georgia (Jacksonw	Jackson) ille) (NR/8) ville) (NR/16) (NR/16) e) (NR/16) mesville) (NI/7) (NR/5) ille) (NR/7) ville)	)	I I I I V W I I	12-6 13-10 38-0 20-13 48-7 V 17-15 V 27-23 40-7 49-7 V 35-24	9/25 10/2 10/16 10/23 10/30 11/6 11/13 11/20 11/27	Mississip LSU (Ga Florida S Tennessa Auburn Georgia Kentuck Rice (Ga Miami ( Texas A8	opi State (Gainesville) ( State (Tallahe (Knoxville)) (Gainesville) (Jacksonville) (Jacksonville) (Lexingto (Lexingto)) (Columbo) (Colum	le)	/NR)()		W 34 W 28 W 33 W 20 W 24 L 41 L 28 W 50 W 19
7 i i i i i i	(Sugar Bowl, New Orleans)  G W L T  11 7 4 0  66  Northwestern (Gainesville)	PT 239 Ray	OP 149 Y Graves W 43-7 W 28-7 W 13-0 W 22-19 W 17-10 W 28-7 W 30-27 L 27-10	9/11 9/18 9/25 10/2 10/9 10/16 10/23 10/30 11/6 11/13	Duke (Tampa) Mississippi State (Alabama (Gainesv Tennessee (Gaines LSU (Baton Roug Florida State (Gain Maryland (Gaines Auburn (Auburn) Georgia (Jacksonv Kentucky (Gaines Miami (Miami)	Jackson)	)	I I I I V W I I	20-13 20-13 48-7 40-7 49-7 49-7 49-7 49-7 49-7 49-7 49-7 49	9/25 10/2 10/16 10/23 10/30 11/6 11/13 11/20 11/27 1/2	Mississip LSU (Ga Florida S Tennessa Auburn Georgia Kentuck Rice (Ga Miami ( Texas A8 (NR/10) G	opi State (Gainesville) ( State (Tallah ee (Knoxvill (Gainesville (Jacksonvill y (Lexingto ainesville) H Orlando) . &M (Sun B ) CBS (N).	le)	/NR) () () () (ABC (N) (X) (So)	PT 328	W 34 W 28 W 33 W 20 W 24 L 41 L 28 W 50 W 19 L 37 <b>OP</b>
5 2 9 2	(Sugar Bowl, New Orleans)  G W L T  11 7 4 0  66  Northwestern (Gainesville)	PT 239 Ray	OP 149 ' Graves W 43-7 W 28-7 W 13-0 W 22-19 W 17-10 W 28-7 W 30-27 L 27-10 W 31-10	9/11 9/18 9/25 10/2 10/9 10/16 10/23 10/30 11/6 11/13 11/27	Duke (Tampa) Mississippi State (Alabama (Gainesv Tennessee (Gaines LSU (Baton Roug Florida State (Gaines Auburn (Auburn) Georgia (Jacksonv Kentucky (Gaines Miami (Miami)	Jackson)	T I 0 1	I I I I V W I V PT	12-6 13-10 38-0 20-13 48-7 V 17-15 V 27-23 40-7 V 49-7 V 35-24 V 45-16 OP 298	9/25 10/2 10/16 10/23 10/30 11/6 11/13 11/20 11/27	Mississip LSU (Ga Florida S Tennessa Auburn Georgia Kentuck Rice (Ga Miami ( Texas A8 (NR/10) G	opi State (Gainesville) ( State (Tallah ee (Knoxvill (Gainesville (Jacksonvill y (Lexingto ainesville) H Orlando) . &M (Sun B ) CBS (N).	le)	/NR) () () () (ABC (N) (X) (So)		W 34 W 28 W 33 W 20 W 24 L 41 L 28 W 50 W 19 L 37 <b>OP</b>
5 2 9 2	(Sugar Bowl, New Orleans)  G W L T  11 7 4 0  66  Northwestern (Gainesville)	PT 239 Ray	OP 149 ( Graves W 43-7 W 28-7 W 13-0 W 22-19 W 17-10 W 28-7 W 30-27 L 27-10 W 31-10 L 21-16	9/11 9/18 9/25 10/2 10/9 10/16 10/23 10/30 11/6 11/13	Duke (Tampa) Mississippi State (Alabama (Gainesv Tennessee (Gaines LSU (Baton Roug Florida State (Gaines Auburn (Auburn) Georgia (Jacksonv Kentucky (Gaines Miami (Miami)	Jackson)	T I 0 1	I I I I V W I V PT	2. 12-6 2. 13-10 38-0 2. 20-13 3. 48-7 2. 49-7 2. 49-7 35-24 49-7 49-7 7 45-16 OP	9/25 10/2 10/16 10/23 10/30 11/6 11/13 11/20 11/27 1/2	Mississip LSU (Ga Florida S Tennessa Auburn Georgia Kentuck Rice (Ga Miami ( Texas A& (NR/10) G	opi State (Gainesville) ( State (Tallah ee (Knoxvill (Gainesville (Jacksonvill y (Lexingto ainesville) H Orlando) . &M (Sun B ) CBS (N).	le)ainesville) 19/11) ainesville) 19/11) ainesveille) (12/NR) el) (12/NR) el) (12/NR) de) (10/7) \( \dagger) on) (15/NF) IC  L 4	(NR)(	PT 328	W 34 W 28 W 33 W 20 W 24 L 41 L 28 W 50 W 19 L 37 OP 292
5 2 9	(Sugar Bowl, New Orleans)  G W L T  11 7 4 0  66  Northwestern (Gainesville)	PT 239 Ray	OP 149 ( Graves W 43-7 W 28-7 W 13-0 W 22-19 W 17-10 W 28-7 W 30-27 L 27-10 W 31-10 L 21-16	9/11 9/18 9/25 10/2 10/9 10/16 10/23 10/30 11/6 11/13 11/27	Duke (Tampa) Mississippi State (Alabama (Gainesv Tennessee (Gaines LSU (Baton Roug Florida State (Gaines Auburn (Auburn) Georgia (Jacksonv Kentucky (Gaines Miami (Miami)	Jackson)	T I Do	I I I I W W I W Y PT 174	2 12-6 2 13-10 3 8-0 2 20-13 4 48-7 V 17-15 V 27-23 4 40-7 4 49-7 V 45-16 OP 298  Dickey	9/25 10/2 10/16 10/23 10/30 11/6 11/13 11/20 11/27 1/2	Mississip LSU (Ga Florida S Tennessa Auburn Georgia Kentuck Rice (Ga Miami ( Texas A8 (NR/10) G	opi State (Gainesville) ( State (Tallał ee (Knoxvil (Gainesville) ( Gainesville) (Jacksonvil (Jacksonvil (Jacksonvil oV) (Lexingto (Innesville) FOOrlando) .  StM (Sun B OCBS (N) .  W 8	le)	/NR) ) ABC (N. 2) (N) (N)	PT 328	W 34 W 28 W 33 W 20 W 22 L 41 L 28 W 50 W 19 L 37 OF 292 Dicl
5 2 9	(Sugar Bowl, New Orleans)  G W L T  11 7 4 0  66  Northwestern (Gainesville)	PT 239 Ray	OP 149 V Graves W 43-7 W 28-7 W 13-0 W 22-19 W 17-10 W 28-7 W 30-27 L 27-10 W 31-10 L 21-16 W 27-12	9/11 9/18 9/25 10/2 10/9 10/16 10/23 10/30 11/6 11/13 11/27	Duke (Tampa) Mississippi State (Alabama (Gainesv Tennessee (Gaines LSU (Baton Roug Florida State (Gain Maryland (Gaines Auburn (Auburn) Georgia (Jacksonv Kentucky (Gaines Miami (Miami)	Jackson)	T I D	I I I I V W V W .	2 12-6 2 13-10 2 38-0 2 20-13 2 48-7 3 17-15 3 27-23 4 40-7 3 35-24 4 45-16 0P 298  Dickey 2 21-14 3 28-13	9/25 10/2 10/16 10/23 10/30 11/6 11/13 11/20 11/27 1/2	Mississip LSU (Ga Florida S Tennessa Auburn Georgia Kentuck Rice (Ga Miami ( Texas A8 (NR/10) G 12 Rice (Ho Mississip LSU (Ba	opi State (Gainesville) ( State (Tallale ee (Knoxville) ( Gainesville) ( Gainesville) ( Gainesville) ( Gainesville) ( Gorlando) .  St.M (Sun B OCBS (N) .  W 8  Duston) (19) ppi State (Jatton Rouge)	le)	/NR) )	PT 328  Doug	W 34 W 28 W 33 W 20 W 24 L 41 L 28 W 50 W 19 Dicl W 48 W 24 L 30
5 2 9	(Sugar Bowl, New Orleans)  G W L T  11 7 4 0  FG  Northwestern (Gainesville)	PT 239 Ray	OP 149 V Graves W 43-7 W 28-7 W 13-0 W 22-19 W 17-10 W 28-7 W 30-27 L 27-10 W 31-10 L 21-16 W 27-12	9/11 9/18 9/25 10/2 10/9 10/16 10/23 10/30 11/6 11/13 11/27	Duke (Tampa) Mississippi State (Alabama (Gainesv Tennessee (Gainesv LSU (Baton Roug Florida State (Gai Maryland (Gaines Auburn (Auburn) Georgia (Jacksonv Kentucky (Gaines Miami (Miami)	Jackson) ille) (NR/8) ville) (NR/8) ville) (NR/16) nesville) (NI) ville) HC (NR/5) ille) (NR/7) ville)  Cainesville) habassee) (NI	T I Do	I I I I V W V PT 174 Oug   V V V	2. 12-6 2. 13-10 2. 38-0 2. 20-13 2. 48-7 3. 17-15 3. 40-7 4. 35-24 4. 49-7 4. 35-24 4. 49-7 4. 35-24 4. 49-7 4. 35-24 4. 49-7 4. 35-24 4. 49-7 4. 49-	9/25 10/2 10/16 10/23 10/30 11/6 11/13 11/20 11/27 1/2 9/17 10/24 10/1 10/8	Mississip LSU (Ge Florida S Tennesso Auburn Georgia Kentuck Rice (Ge Miami ( Texas A8 (NR/10) G 12	opi State (Gainesville) ( State (Tallale ee (Knoxville) ( Gainesville) ( (Gainesville) ( (Jacksonville) ( Jacksonville) F Orlando) .  St.M (Sun B ) CBS (N).  W  8  Douston) (19) opi State (Jatton Rouge) gh (Gainesville) H	le)ainesville) 19/11) assee( 102. Januarsee) (12. Januarsee) (13. Januarsee) (14. Januarsee) (14. Januarsee) (14. Januarsee) (15. Januarsee) (16. Januarsee) (16. Januarsee) (16. Januarsee) (17. Janu	/NR)()	PT 328  Doug	W 34 W 28 W 33 W 20 W 24 W 50 W 19 Dicl
5 2 9 2 6	(Sugar Bowl, New Orleans)  G W L T 11 7 4 0  66  Northwestern (Gainesville)	PT 239 Ray	OP 149 V Graves W 43-7 W 28-7 W 13-0 W 22-19 W 17-10 W 28-7 W 30-27 L 27-10 W 31-10 L 21-16 W 27-12	9/11 9/18 9/25 10/2 10/9 10/16 10/23 10/30 11/6 11/13 11/27	Duke (Tampa) Mississippi State (Alabama (Gainesv Tennessee (Gainesv LSU (Baton Roug Florida State (Gain Maryland (Gaines Auburn (Auburn) Georgia (Jacksonv Kentucky (Gaines Miami (Miami)	Jackson) ille) (NR/8) ville) (NR/16) esville) NR/16) esville) HC (NR/5) ille) (NR/7) ville)  Cainesville) Mahassee) (NI osa) (NR/3)	T I Do	I I I I I V V I V V V V V V V V V V V V V V V V V V V I V V I V V I	L 12-6 L 13-10 L 38-0 L 20-13 L 48-7 V 17-15 V 27-23 L 40-7 V 35-24 V 45-16 OP 298  Dickey L 21-14 V 28-13 V 42-13 L 24-7	9/25 10/2 10/16 10/23 10/30 11/6 11/13 11/20 11/27 1/2	Mississin LSU (Garage LSU (Gar	opi State (Gainesville) ( State (Tallal ee (Knoxville) ( Gainesville) (Gainesville) (Jacksonvil (Jacksonvil (Jacksonvil (Jacksonvil (Jacksonvil (Jacksonvil (Jacksonvil Orlando) .  & M (Sun B ) CBS (N) .  W  8  Duston)(19) ppi State (Ja tota Rouge) gh (Gainesv ee (Gainesv	le)	/NR)/N	PT 328  Doug	W 348 W 288 W 368 W 269 W 269 W 269 W 199
5 2 9 2 6	(Sugar Bowl, New Orleans)  G W L T  11 7 4 0  FG  Northwestern (Gainesville)	PT 239 Ray PT 265	OP 149 ( Graves W 43-7 W 28-7 W 13-0 W 22-19 W 17-10 W 28-7 W 30-27 L 27-10 W 31-10 L 21-16 W 27-12	9/11 9/18 9/25 10/2 10/9 10/16 10/23 10/30 11/6 11/13 11/27 <b>197</b> 9/23 9/30 10/7 10/14 10/21	Duke (Tampa) Mississippi State (Alabama (Gainesv Tennessee (Gainesv LSU (Baton Roug Florida State (Gaines Auburn (Auburn) Georgia (Jacksonv Kentucky (Gaines Miami (Miami)	Jackson) ille) (NR/8) ville) (NR/8) ville) (NR/16) nesville) NL ville) HC (NR/5) ille) (NR/7) ville)  Gainesville) hahassee) (NI soa) (NR/3)	T I 0 1 Do	I I	212-6 213-10 238-0 20-13 248-7 717-15 727-23 240-7 249-7 749	9/25 10/2 10/16 10/23 10/30 11/6 11/13 11/20 11/27 1/2 1/2 10/24 10/1 10/8 10/22 10/29	Mississin LSU (Gr Florida Sr Florida Sr Auburn Georgia Kentuck Rice (Gr Mississin LSU (Br Mississin LSU (Br Pittsburg Tenness Auburn	opi State (Gainesville) ( State (Tallal  ee (Knoxville) ( Gainesville) ( Gainesville) ( Gainesville) ( Gainesville) ( Jacksonvil  y (Lexington  inesville) F Orlando) .  &M (Sun B  ouston) (19/0 ppi State (Jacton Rouge)  gph (Gainesvee (Gainesvee (Gainesvee (Gainesvee (Gainesvee (Auburn)))	le) ainesville) 19/11) assee) (12/18) le) (11/NR) le) (11/NR) le) (10/7) / nn) (15/NF) IC  L 4  (NR) (kSon) (13 (9/NR) tille) (20/1) tille) (19/1)	(NR) (NR) (NR) (NR) (NR) (NR) (NR) (NR)	PT 328  Doug	W 348 W 288 W 368 W 269
5 2 9 2 6	(Sugar Bowl, New Orleans)  G W L T  11 7 4 0  66  Northwestern (Gainesville)	PT 239 Ray	OP 149 ( Graves W 43-7 W 28-7 W 13-0 W 22-19 W 17-10 W 28-7 W 30-27 L 27-10 W 31-10 L 21-16 W 27-12 OP 147	9/11 9/18 9/25 10/2 10/9 10/16 10/23 10/30 11/6 11/13 11/27 <b>197</b> 9/23 9/30 10/7 10/14 10/21 11/4	Duke (Tampa) Mississippi State (Alabama (Gainesv Tennessee (Gainesv LSU (Baton Roug Florida State (Gaines Auburn (Auburn) Georgia (Jacksonv Kentucky (Gaines Miami (Miami)	Jackson) ille) (NR/8) ville) (NR/8) ville) (NR/16) nesville) (NI ville) HC (NR/5) ille) (NR/7) ville)  Gainesville) ahassee) (NI osa) (NR/3) lle) (NR/11	T I Do	I I	212-6 213-10 238-0 20-13 248-7 7 17-15 7 27-23 240-7 249-7 7 49-7 7 45-16 0P 298  Dickey 21-14 7 28-13 7 42-7 7 16-0 2 26-20	9/25 10/2 10/16 10/23 11/6 11/13 11/20 11/27 1/2 1/2 10/24 10/1 10/8 10/22 10/29 11/5	Mississin LSU (Ga Florida S Florida S Florida S Auburn Georgia Kentuck Rice (Ga Mismi (i Texas A K (NR/10) G 12  Rice (Ho Mississin LSU (Ba Pittsburn Tennesson Auburn Georgia	opi State (Gainesville) ( State (Tallał ee (Knoxvill (Gainesville) ( Gainesville) (Gainesville) (Gainesville) (Jacksonvil (Jacksonville) FOOrlando) .  StM (Sun B Orlando) .  W 8  Douston) (19) opi State (Jatton Rouge) gh (Gainesville) (Gainesville) (Gainesville) (Gainesville) (Jacksonville) (Jacksonville) (Gainesville) (Ga	le)	(NRR) (NRR) (NRABC (NR (NRABC (NRABC	PT 328  Doug	W 348 W 288 W 328 W 200 W 242 W 519 W 19 W 19 W 19 W 19 W 19 W 19 W 1
5 2 9 2 6	(Sugar Bowl, New Orleans)  G W L T  11 7 4 0  66  Northwestern (Gainesville)	PT 239 Ray	OP 149 ( Graves W 43-7 W 28-7 W 13-0 W 22-19 W 17-10 W 28-7 L 27-10 W 31-10 L 21-16 W 27-12 OP 147 ( Graves W 14-0	9/11 9/18 9/25 10/2 10/9 10/16 10/23 10/30 11/6 11/13 11/27 <b>197</b> 9/23 9/30 10/7 10/14 10/21 11/4 11/11	Duke (Tampa) Mississippi State (Alabama (Gainese Tennessee (Gainese LSU (Baton Roug Florida State (Gain Maryland (Gainese Auburn (Auburn) Georgia (Jacksonw Kentucky (Gainese Miami (Miami)	Jackson) ille) (NR/8) ville) (NR/8) ville) (NR/16) nesville) (NI) ville) HC (NR/5) ille) (NR/7) ville)  L 7  Gainesville) ahasse) (NI osa) (NR/3) lle) (NR/11 ille) ABC (I	T I Do	I I	21-14 21-14 21-14 21-14 21-14 21-14 21-14 21-14 21-14 21-14 21-14 21-14 21-14 21-14 22-20 21-14 22-20 22-20 22-20 23-24 24-7 24-7 25-24 26-20 26-20 27-23 27-23 28-21 29-8 29-8 20-13	9/25 10/2 10/16 10/23 10/30 11/6 11/13 11/20 11/27 1/2 1/2 10/24 10/1 10/8 10/22 10/29 11/5 11/12	Mississip LSU (Ga Florida S Tennesso Auburn Georgia Kentuck Rice (Ga Miami (i Texas Ağ (NR/10) G 12 T Rice (Hd Mississip LSU (Ba Pittsburg Tennesso Auburn Georgia Kentuck Mississip LSU (Ba Pittsburg Tennesso Auburn Georgia Kentuck	ppi State (Gainesville) ( State (Tallał ee (Knoxville) ( Gainesville) ( Gainesville) ( Gainesville) ( Gainesville) ( Gorlando) .  StM (Sun B O CBS (N) .  W 8  Duston) (19) ppi State (Jatton Rouge) gh (Gainesve (Gainesville) (Jatkon) (Jatton Rouge) (Jatton Rouge	le)	(NR)	PT 328  Doug	W 34 W 28 W 33 W 20 W 24 W 519 W 19 W 19 W 19 W 19 W 19 W 19 W 1
5 2 9 2 6	(Sugar Bowl, New Orleans)  G W L T 11 7 4 0  66  Northwestern (Gainesville)	PT 239 Ray	OP 149  (Graves W 43-7 W 28-7 W 13-0 W 22-19 W 17-10 W 28-7 U 30-27 L 27-10 L 21-16 W 27-12  OP 147 (Graves W 14-0 W 24-7	9/11 9/18 9/25 10/2 10/9 10/16 10/23 10/30 11/6 11/13 11/27 9/23 9/30 10/7 10/14 10/21 11/4 11/11	Duke (Tampa) Mississippi State (Alabama (Gainesv Tennessee (Gainesv LSU (Baton Roug Florida State (Gai Maryland (Gaines Auburn (Auburn) Georgia (Jacksonv Miami (Miami)	Jackson) ille) (NR/8) wille) (NR/8) wille) (NR/16) nesville) (NI) wille) HC (NR/5) ille) (NR/7) wille) (NR/7)  L 7  Gainesville) habassee) (NI osa) (NR/3) le) (NR/3) le) (NR/3) le) (NR/3) le) (NR/3) le) (NR/3) le) (NR/3)	T I 0 1 De	I I	212-6 213-10 238-0 20-13 20-13 248-7 717-15	9/25 10/2 10/16 10/23 10/30 11/6 11/13 11/20 11/27 1/2 9/17 10/24 10/1 10/8 10/22 10/29 11/5 11/12	Mississip LSU (Ge Florida S Tennesse Auburn Georgia Kentuck Rice (Ge Miami (I Texas A& (NR/10) G 12 Tennesse Auburn Georgia Kentuck Georgia Kentuck Gusta (He Mississip LSU (Ba Pittsburn Tennesse Auburn Georgia Kentuck Utah (G	ppi State (Gainesville) ( State (Tallał ee (Knoxville) ( Gainesville) ( Gainesville) ( Gainesville) ( Gainesville) ( Orlando) . św. (Sun B.)  W 8  Douston) (19) ppi State (Jatton Rouge) gh (Gainesville) ( Jacksonville) ( Judešonville) ( J	le) ainesville) 19/11) asiseville) 19/11) assee( 1(2.1/NR) le) (11/NR) le) (12/NR) le) (10/7) / lon) (15/NF) lc L 4  /NR) L kdsson) (13 (19/NR) lel) (19/NR) lille) (20/1: ille) (19/NR) lel) ABC (Ne) lel) ABC (Ne) lel) (19/NR)	T 0 0 0 0 0 0 0 0 0 0 0 0 0 0 0 0 0 0 0	PT 328  Doug	W 34W 28W 33W 20W 20W 159   L 37   OP 292     Dicl   W 48W 24W 24W 24W 24W 24W 24W 24W 24W 24W 24
5 2 9 2 6	(Sugar Bowl, New Orleans)  G W L T  11 7 4 0  66  Northwestern (Gainesville)	PT 239 Ray	OP 149 V Graves W 43-7 W 28-7 W 13-0 W 22-19 W 17-10 W 28-7 W 30-27 L 27-10 W 31-10 L 21-16 W 27-12 OP 147 V Graves W 14-0 W 24-7 L 37-6	9/11 9/18 9/25 10/2 10/9 10/16 10/23 10/30 11/6 11/13 11/27 <b>197</b> 9/23 9/30 10/7 10/14 10/21 11/4 11/11 11/18 11/25	Duke (Tampa) Mississippi State (Alabama (Gainesv Tennessee (Gainesv LSU (Baton Roug Florida State (Gainesv Auburn (Auburn) Georgia (Jacksonv Kentucky (Gaines Miami (Miami)	Jackson) ille) (NR/8; ville) (NR/8; ville) (NR/16) nesville) NI, ville) HC (NR/5) ille) (NR/7; ville) (NR/7; ville)   Gainesville) that Sacket (NR/3) h le) (NR/3) h ille) (NR/11; ille) ABC (IV) ville) HC (NR/8)	T I Do	I I	L 12-6 L 13-10 L 38-0 L 20-13 L 48-7 V 17-15 V 27-23 L 40-7 V 45-16 OP 298  Dickey V 28-13 V 42-13 L 24-7 V 16-0 L 26-20 L 10-7 V 40-0 T 3-3	9/25 10/2 10/16 10/23 10/30 11/6 11/13 11/20 11/27 1/2 1/2 10/24 10/1 10/8 10/22 10/29 11/5 11/19 11/19	Mississin LSU (Ga Florida S Florida S Florida S Tennesse Auburn Georgia Kentuck Rice (Ga Mismi G I 2 Florida S Flori	ppi State (Gainesville) ( State (Tallał  ce (Knoxville) ( Gainesville) ( Gainesville) ( Gainesville) ( Jacksonvil  y (Lexingto  innesville) H Orlando) .  &M (Sun B  ) CBS (N).  W   8   Duston) (19/ ppi State (Jatton Rouge,  gh (Gainesvi  (Auburn) ( Jacksonvil  y (Gainesvi  innesville) I Miami)	le) ainesville) 19/11) aassee) (12/10, le) (11/NR) le) (12/NR) le) (10/7) / on) (15/NF) IC owl, El Pas L 4  (NR) (le) (NR) ille) (20/11; ille) (19/NR) le) ABC (Nille) (NR/7) HC	T 0 0 1 1 1 1 1 1 1 1 1 1 1 1 1 1 1 1 1	PT 328  Doug	W 34 W 28 W 29 W 29 W 29 W 19 W 19 W 19 W 19 W 19
5 2 9 2 6 4	(Sugar Bowl, New Orleans)  G W L T  11 7 4 0  56  Northwestern (Gainesville)	PT 239 Ray	OP 149 Y Graves W 43-7 W 28-7 W 13-0 W 22-19 W 17-10 W 28-7 W 30-27 L 27-10 W 31-10 L 21-16 W 27-12 OP 147 Y Graves W 14-0 W 14-0 W 24-7 L 37-6 W 35-0	9/11 9/18 9/25 10/2 10/9 10/16 10/23 10/30 11/6 11/13 11/27 <b>197</b> 9/23 9/30 10/7 10/14 10/21 11/4 11/11 11/18 11/25 12/2	Duke (Tampa) Mississippi State (Alabama (Gainesv Tennessee (Gainest LSU (Baton Roug Florida State (Gaines Auburn (Auburn) Georgia (Jacksonv Kentucky (Gaines Miami (Miami)	Jackson) ille) (NR/8) ville) (NR/8) ville) (NR/16) nesville) MC. (NR/5) ille) (NR/7) ville) (NR/7) ville)   Gainesville) hahassee) (NR/3) l. lle) (NR/11 ille) ABC (I ville) (NR/8) e)	T I Do	I I	L 12-6 L 13-10 L 38-0 L 20-13 L 48-7 V 17-15 V 27-23 L 40-7 V 45-16 OP 298  Dickey V 28-13 V 42-13 L 24-7 V 16-0 L 26-20 L 10-7 V 40-0 T 3-3	9/25 10/2 10/16 10/23 10/30 11/6 11/13 11/20 11/27 1/2 9/17 10/24 10/1 10/8 10/22 10/29 11/5 11/12	Mississin LSU (Ga Florida S Florida S Florida S Tennesse Auburn Georgia Kentuck Rice (Ga Mismi G I 2 Florida S Flori	ppi State (Gainesville) ( State (Tallał ee (Knoxville) ( Gainesville) ( Gainesville) ( Gainesville) ( Gainesville) ( Orlando) . św. (Sun B.)  W 8  Douston) (19) ppi State (Jatton Rouge) gh (Gainesville) ( Jacksonville) ( Judešonville) ( J	le) ainesville) 19/11) aassee) (12/10, le) (11/NR) le) (12/NR) le) (10/7) / on) (15/NF) IC owl, El Pas L 4  (NR) (le) (NR) ille) (20/11; ille) (19/NR) le) ABC (Nille) (NR/7) HC	T 0 0 1 1 1 1 1 1 1 1 1 1 1 1 1 1 1 1 1	PT 328  Doug	W 34 W 28 W 33 W 20 M 29 W 29 W 19 W 50 M 19 W 29 W 19 D 10 D
5 2 9 2 6 4 8	(Sugar Bowl, New Orleans)  G W L T  11 7 4 0  66  Northwestern (Gainesville)	PT 239 Ray	OP 149 ( Graves W 43-7 W 28-7 W 13-0 W 22-19 W 17-10 W 30-27 L 27-10 W 31-10 L 21-16 W 27-12 OP 147 ( Graves W 14-0 W 24-7 L 37-6 W 35-0 W 27-22	9/11 9/18 9/25 10/2 10/9 10/16 10/23 10/30 11/6 11/13 11/27 <b>197</b> 9/23 9/30 10/7 10/14 10/21 11/4 11/11 11/18 11/25	Duke (Tampa) Mississippi State (Alabama (Gainesv Tennessee (Gainest LSU (Baton Roug Florida State (Gaines Auburn (Auburn) Georgia (Jacksonv Kentucky (Gaines Miami (Miami)	Jackson) jlackson) ille) (NR/8) ville) (NR/8) ville) (NR/16) nesville) HC (NR/5) ille) (NR/7) ville)  T  Gainesville) hahassee) (NR/3) n lle) (NR/11 ille) ABC (I ville) HC ((NR/8) e) acksonville)	T I Do	I I	L 12-6 L 13-10 L 38-0 L 20-13 L 48-7 V 17-15 V 27-23 L 40-7 V 45-16 OP 298  Dickey L 21-14 V 42-13 L 24-7 V 16-0 L 26-20 L 10-7 V 40-0 V 3-3 V 17-6	9/25 10/2 10/16 10/23 10/30 11/6 11/13 11/20 11/27 1/2 1/2 10/24 10/1 10/8 10/22 10/29 11/5 11/19 11/19	Mississin LSU (Gr. Florida St. Florida St. Florida St. Auburn Georgia Kentuck Rice (Gr. Mississin LSU (Br. M	opi State (Gainesville) ( State (Tallal  State (Sainesville)  State (Sainesville)  State (Jainesville)  State (Jainesville)  State (Jainesville)  State (Jainesville)  State (Jainesville)  State (Gainesville)  State (Gainesvil	le) ainesville) 19/11) ainesville) 19/11) les (11/NR) le) (11/NR) le) (11/NR) le) (10/7) / lo) (15/NF) IC owl, El Pas L 4  (NR) (ckson) (13 (o/9/NR) ille) (20/1) 18/NR) le) ABC (N ille) (NR/7 HC essville) (NR/7	(NR)	PT 328  Doug	W 34 W 28 W 32 W 32 W 32 W 32 W 20 L 41 L 28 W 56 OP 292     Dicl   W 48 W 26 L 30   T 17   T 17   T 17   W 27   W 27   W 38 W 31   OP OP
3 2 2 2 2 2 2 2 2 2 2 2 2 2 2 2 2 2 2 2	(Sugar Bowl, New Orleans)  G W L T  11 7 4 0  66  Northwestern (Gainesville)	PT 239 Ray	OP 149 ( Graves W 43-7 W 28-7 W 13-0 W 22-19 W 17-10 W 28-7 W 30-27 L 27-10 W 31-10 L 21-16 W 27-12 OP 147 ( Graves W 14-0 W 24-7 L 37-6 W 35-0 W 27-22 L 26-21	9/11 9/18 9/25 10/2 10/9 10/16 10/23 10/30 11/6 11/13 11/27 <b>197</b> 9/23 9/30 10/7 10/14 10/21 11/4 11/11 11/18 11/25 12/2	Duke (Tampa)	Jackson) ille) (NR/8) ville) (NR/8) ville) (NR/16) leeville) (NR/16) leeville) (NR/16) leeville) (NR/7) ville) (NR/7) ville) (NR/7) ville) (NR/7) leeville) leevil	T I 0 1 Do	I I I I W W I W W I W W W W W W W W W W W W W I W W I W W I W W I W W I W W I W W I W W I W W I W W I W W I W W I W W I W W I W W I W W I W W I W W W I W W W I W W I W W I W W I W W I W W I W W I W W I W W I W W W W I W W W I W	21-14 21-16 21	9/25 10/2 10/16 10/23 11/6 11/13 11/20 11/27 1/2  11/2  9/17 10/24 10/1 10/8 10/22 11/5 11/12 11/19 11/26	Mississin LSU (Gr. Florida St. Florida St. Auburn Georgia Kentuck Rice (Gr. Mississin LSU (Br. Mississin Gr. Mississin	ppi State (Gainesville) ( State (Tallał ee (Knoxvill (Gainesville) ( Gainesville) (Gainesville) (Gainesville) (Gainesville) (Gainesville) Portanto (Gainesville) Popi State (Gainesville) Popi State (Jaton Rouge) (Gainesve (Gainesville) I (Jacksonville) I (Jacksonville) I (Jacksonville) I (Miami) State (Gainesvi ainesville) I (Miami) State (Gainesvi (Gainesville) I (Jacksonville)	le)	T 0 0 0 0 0 0 0 0 0 0 0 0 0 0 0 0 0 0 0	PT 328  Doug  C (R)	W 34 W 28 W 32 W 32 W 32 V
5 2 9 2 6 6 4 8 1	(Sugar Bowl, New Orleans)  G W L T  11 7 4 0  66  Northwestern (Gainesville)	PT 239 Ray	OP 149  ( Graves	9/11 9/18 9/25 10/2 10/9 10/16 10/23 10/30 11/6 11/13 11/27 <b>197</b> 9/23 9/30 10/7 10/14 10/21 11/4 11/11 11/18 11/25 12/2	Duke (Tampa) Mississippi State (Alabama (Gainesv Tennessee (Gainest LSU (Baton Roug Florida State (Gaines Auburn (Auburn) Georgia (Jacksonv Kentucky (Gaines Miami (Miami)	Jackson) jlackson) ille) (NR/8) ville) (NR/8) ville) (NR/16) nesville) HC (NR/5) ille) (NR/7) ville)  T  Gainesville) hahassee) (NR/3) n lle) (NR/11 ille) ABC (I ville) HC ((NR/8) e) acksonville)	T I D(	I I	L 12-6 L 13-10 L 38-0 L 20-13 L 48-7 V 17-15 V 27-23 L 40-7 V 45-16 OP 298  Dickey L 21-14 V 42-13 L 24-7 V 16-0 L 26-20 L 10-7 V 40-0 V 3-3 V 17-6	9/25 10/2 10/16 10/23 10/30 11/6 11/13 11/20 11/27 1/2 1/2 10/24 10/1 10/8 10/22 10/29 11/5 11/19 11/19	Mississin LSU (Gr. Florida St. Florida St. Auburn Georgia Kentuck Rice (Gr. Mississin LSU (Br. Mississin Gr. Mississin	ppi State (Gainesville) ( State (Tallał ee (Knoxvill (Gainesville) ( Gainesville) (Gainesville) (Gainesville) (Gainesville) (Gainesville) Portanto (Gainesville) Popi State (Gainesville) Popi State (Jaton Rouge) (Gainesve (Gainesville) I (Jacksonville) I (Jacksonville) I (Jacksonville) I (Miami) State (Gainesvi ainesville) I (Miami) State (Gainesvi (Gainesville) I (Jacksonville)	le)	T 0 0 0 0 0 0 0 0 0 0 0 0 0 0 0 0 0 0 0	PT 328  Doug  C (R)	W 34 W 28 W 32 W 32 W 32 V
5 5 2 2 9 9 2 2 6 6 8 8 1 1 8 8	(Sugar Bowl, New Orleans)  G W L T  11 7 4 0  56  Northwestern (Gainesville)	PT 239 Ray	OP 149 ( Graves W 43-7 W 28-7 W 13-0 W 22-19 W 17-10 W 30-27 L 27-10 W 31-10 L 21-16 W 27-12 OP 147 ( Graves W 14-0 W 24-7 L 37-6 W 35-0 W 27-22 L 26-21 W 17-16 W 28-12	9/11 9/18 9/25 10/2 10/9 10/16 10/23 10/30 11/6 11/13 11/27 197 9/23 9/30 10/7 10/14 10/21 11/4 11/11 11/18 11/25 12/2 12/9	Duke (Tampa) Mississippi State (Alabama (Gainesv Tennessee (Gaines LSU (Baton Roug Florida State (Gain Maryland (Gaines Auburn (Auburn) Georgia (Jacksonv Kentucky (Gaines Miami (Miami)	Jackson) ille) (NR/8) wille) (NR/8) wille) (NR/16) les ville) HC (NR/5) ille) (NR/7) wille) HC  Gainesville) ahassee) (NI ossa) (NR/3) les (NR/3) les (NR/3) les (NR/4) les (NR/8) les (	T I Do	I I	Dickey  21-14  7 49-7  7 49-7  9 40-7  9 40-7  9 40-7  9 40-7  9 40-7  9 40-7  9 40-7  9 40-7  9 40-7  9 40-7  9 40-7  9 40-7  9 40-7  9 40-7  9 40-7  9 40-7  9 16-0  10-7  9 40-0  10-7	9/25 10/2 10/16 10/23 11/6 11/13 11/20 11/27 1/2  11/2  9/17 10/24 10/1 10/8 10/22 11/5 11/12 11/19 11/26	Mississin LSU (Ga Florida S Florida S Auburn Georgia Kentuck Rice (Ga Mismi G G 12 Florida S Florida S G G 11 Florida S G S MU (C Mississi G G G S G S G G S MU (C Mississi G G S G S G G S G G S G G S G G S G G S G G S G G S MU (C G Mismi ( Florida S G S G S MU (C G Mismi ( Florida S G S G S G G S G G S G G S G G S G G S G G S G G S G G S G G S G G S G G S G G S G G S G G S G G S G G G S G	ppi State (Gainesville) ( State (Tallal  ee (Knoxville) ( Gainesville) ( Gainesville) ( Gainesville) ( Gainesville) ( Jacksonvil  y (Lexingto  inesville) H Orlando)	le) ainesville) 19/11) ainesville) 19/11) aassee) (12/le) (11/NR) e) (12/NR) le) (10/7) / lo) (10/7) / IC owl, El Pas L 4  (NR) ckson) (13 (lo)	T 0 0 0 0 0 0 0 0 0 0 0 0 0 0 0 0 0 0 0	PT 328  Doug  C(R)	W 34 W 28 W 32 W 32 W 32 W 32 V
552299 2266	(Sugar Bowl, New Orleans)  G W L T  11 7 4 0  66  Northwestern (Gainesville)	PT 239 Ray	OP 149 Y Graves W 43-7 W 28-7 W 13-0 W 22-19 W 17-10 W 28-7 W 30-27 L 27-10 W 31-10 L 21-16 W 27-12 OP 147 Y Graves W 14-0 W 24-7 L 37-6 W 35-0 W 27-22 L 26-21 W 17-16 W 28-12 L 21-16 L 37-6 W 35-0	9/11 9/18 9/25 10/2 10/9 10/16 10/23 10/30 11/6 11/13 11/27 <b>197</b> 9/23 9/30 10/7 10/14 10/21 11/4 11/11 11/18 11/25 12/2	Duke (Tampa) Mississippi State (Alabama (Gainesv Tennessee (Gaines LSU (Baton Roug Florida State (Gain Maryland (Gaines Auburn (Auburn) Georgia (Jacksonv Kentucky (Gaines Miami (Miami)	Jackson) ille) (NR/8) wille) (NR/8) wille) (NR/16) les ville) HC (NR/5) ille) (NR/7) wille) HC  Gainesville) ahassee) (NI ossa) (NR/3) les (NR/3) les (NR/3) les (NR/4) les (NR/8) les (	T I Do	I I	12-6	9/25 10/2 10/16 10/23 10/30 11/6 11/13 11/20 11/27 1/2 1/2 10/24 10/1 10/8 10/22 10/29 11/5 11/19 11/26 12/3	Mississin LSU (Ga Florida S Florida S Auburn Georgia Kentuck Rice (Ga Mismi G G 12 Florida S Florida S G G 11 Florida S G S MU (C Mississi G G G S G S G G S MU (C Mississi G G S G S G G S G G S G G S G G S G G S G G S G G S MU (C G Mismi ( Florida S G S G S MU (C G Mismi ( Florida S G S G S G G S G G S G G S G G S G G S G G S G G S G G S G G S G G S G G S G G S G G S G G S G G S G G G S G	ppi State (Gainesville) ( State (Tallał  ee (Knoxville) ( Gainesville) ( Gainesville) ( Gainesville) ( Gainesville) ( Jacksonvil  y (Lexingtra  innesville) H Orlando) .  &M (Sun B  ) CBS (N).  W   8   Douston) (19/ ppi State (Ja tostate (Ja tosta	le) ainesville) 19/11) ainesville) 19/11) aassee) (12/le) (11/NR) e) (12/NR) le) (10/7) / lo) (10/7) / IC owl, El Pas L 4  (NR) ckson) (13 (lo)	T 0 0 0 0 0 0 0 0 0 0 0 0 0 0 0 0 0 0 0	PT 328  Doug  C(R)	W 34 W 22 W 32 W 32 W 32 V
552299 2266	(Sugar Bowl, New Orleans)  G W L T  11 7 4 0  66  Northwestern (Gainesville)	PT 239 Ray	OP 149  ( Graves  W 43-7  W 28-7  W 13-0  W 22-19  W 17-10  W 30-27  L 27-10  W 31-10  L 21-16  W 27-12  OP 147  ( Graves  W 14-0  W 24-7  L 37-6  W 35-0  W 27-22  L 26-21  W 17-16  W 28-12  L 21-16  L 21-16  L 21-16  L 20-13  OP	9/11 9/18 9/25 10/2 10/9 10/16 10/23 10/30 11/6 11/13 11/27 197 9/23 9/30 10/7 10/14 10/21 11/4 11/11 11/18 11/25 12/2 12/9	Duke (Tampa) Mississippi State (Alabama (Gainesv Tennessee (Gainest LSU (Baton Roug Florida State (Gain Maryland (Gaines Auburn (Auburn) Georgia (Jacksonv Kentucky (Gaines Miami (Miami) G W 11 4  72  SMU (Tampa)	Jackson) ille) (NR/8) wille) (NR/8) wille) (NR/16) les ville) HC (NR/5) ille) (NR/7) wille) HC  Gainesville) MN/7 wille)  L 7  Gainesville) ABC (IV) wille) ABC (IV) wille) HC (NR/8) e) L 5	T I Do	I I I I I I V V V V V V V V I V V I V V I V V I V V I V V I V V I V V I V V I V V I V V I V V I V V V V I V .	Dickey  Dickey  12-6  13-10  38-0  20-13  48-7  7 17-15  7 27-23  40-7  7 45-16  OP  298  Dickey  21-14  7 28-13  7 40-0  1 3-3  7 17-6  Dickey  28-24  OP  144  Dickey	9/25 10/2 10/16 10/23 10/30 11/6 11/13 11/20 11/27 1/2 1/2 10/24 10/1 10/8 10/22 11/5 11/12 11/19 11/26 12/3 19/16 9/30 10/7	Mississip LSU (Ga Florida S Tennesso Auburn Georgia Kentuck Rice (Ga Mismi (I Texas A Ka (NR/10) G 12 Tennesso Auburn Georgia Kentuck Utah (Ga Mississip LSU (Ba Mismi (I Tennesso Auburn Georgia Kentuck Utah (Ga Mismi (I Tennesso Ga Mismi (I Tennesso Ga Mississip LSU (Ga Mississip LSU (Mississip LSU (Missisp LSU (Missisp LSU (Missisp LSU (Missisp LSU (Missisp LSU (Mis	ppi State (Gainesville) ( State (Tallał ee (Knoxville) ( Gainesville) ( Gainesvil	le) ainesville) 19/11) assee( 10.2 MR) le) (11/NR) le) (12/NR) le) (10/7) / non) (15/NF lC  Cwl, El Pas L 4  (NR) (ckson) (13 (9/NR) ille) (20/1; ille) (19/N l8/NR) le) ABC (NR/T le) ABC (NR/T le) ABC (NR/T le) ABC (NR/T) L 4	T 0 0 1 1 1 1 1 1 1 1 1 1 1 1 1 1 1 1 1	PT 328  Doug  C(R)  GC(R)  Doug  Doug  Doug	W 34 W 28 W 32 W 32 W 32 V
77 44 1 1 1 1 1 1 1 1 1 1 1 1 1 1 1 1 1 1	(Sugar Bowl, New Orleans)  G W L T  11 7 4 0  66  Northwestern (Gainesville)	PT 239 Ray	OP 149 Y Graves W 43-7 W 28-7 W 13-0 W 22-19 W 17-10 W 28-7 W 30-27 L 27-10 W 31-10 L 21-16 W 27-12 OP 147 Y Graves W 14-0 W 24-7 L 37-6 W 35-0 W 27-22 L 26-21 W 17-16 W 28-12 L 21-16 L 37-6 W 35-0	9/11 9/18 9/25 10/2 10/9 10/16 10/23 10/30 11/6 11/13 11/27 197 9/23 9/30 10/7 10/14 10/21 11/4 11/11 11/18 11/25 12/2 12/9	Duke (Tampa) Mississippi State (Alabama (Gainesv Tennessee (Gainest LSU (Baton Roug Florida State (Gaines Auburn (Auburn) Georgia (Jacksonv Kentucky (Gaines Miami (Miami)	Jackson) ille) (NR/8) ville) (NR/8) ville) (NR/16) nesville) ML ville) HC (NR/5) ille) (NR/7) ville)  T  Gainesville) MN/3 n) le) (NR/11 ille) ABC (I ville) HC (NR/8) e) acksonville)  L 5	T I Do //NR)	I I	12-6	9/25 10/2 10/16 10/23 10/30 11/6 11/13 11/20 11/27 1/2 1/2 10/24 10/1 10/8 10/22 10/29 11/5 11/12 11/19 11/26 9/30 10/7 10/14	Mississin LSU (Ga Florida S Tennesso Auburn Georgia Kentuck Rice (Ga Miami (1777)  Rice (Ha Mississin LSU (Ba Pittsburn Georgia Kentuck Utah (Ga Mississin LSU (Ga Miami (1778)  Rice (Ha Mississin LSU (Ba Pittsburn Georgia Kentuck Utah (Ga Miami (1787)  SMU (Ca Mississin LSU (Ga Alabama	ppi State (Gainesville) ( State (Tallał ee (Knoxville) ( Gainesville) ( Gainesvil	le) ainesville) 19/11) asa (NR/7)  le) (11/NR) e) (12/NR) le) (11/NR) e) (12/NR) le) (10/7) / on) (15/NF IC  L 4  VNR) lckson) (13 (19/NR) le) (20/1: ille) (19/NR) le) ABC (NR/7)  L 4	T 0 0 1 1 1 1 1 1 1 1 1 1 1 1 1 1 1 1 1	PT 328  Doug  C(R)  3C(R)  PT 251  Doug	W 34 W 28 W 32 W 32 W 32 W 32 V
3 5 2 2 2 2 3 5 2 2 6 6 7 4 4 2 8 8 1 1 8 8 2 5 0 0	Sugar Bowl, New Orleans   G W L T   11 7 4 0   0   0   0   0   0   0   0   0   0	PT 239 Ray PT 265 Ray PT 201 -	OP 149  ( Graves  W 43-7  W 28-7  W 13-0  W 22-19  W 17-10  W 30-27  L 27-10  W 31-10  L 21-16  W 27-12  OP 147  ( Graves  W 14-0  W 24-7  L 37-6  W 35-0  W 27-22  L 26-21  W 17-16  W 28-12  L 21-16  L 20-13  OP 161	9/11 9/18 9/25 10/2 10/9 10/16 10/23 10/30 11/6 11/13 11/27 197 9/23 9/30 10/7 10/14 10/21 11/4 11/11 11/18 11/25 12/2 12/9 9/15	Duke (Tampa)	Jackson) ille) (NR/8) ville) (NR/8) ville) (NR/16) leeville) (NR/16) leeville) (NR/16) leeville) (NR/7) ville) (NR/7) ville) (NR/7) ville) (NR/7) leeville) (NR/7) leeville)	T I Do //NR)	I I I W I W W I W W I W W I W W I W W I W W I W W I W W I W	12-6	9/25 10/2 10/16 10/23 11/6 11/13 11/20 11/27 1/2 1/2 1/2 1/2 10/29 11/5 11/12 11/19 11/26 12/3	Mississip LSU (Ga Florida S Florida S Auburn Georgia Kentuck Rice (Ga Mismi (Ga T Exas A B Example 12	ppi State (Gainesville) ( State (Tallał  ce (Knoxville) ( Gainesville) ( Gainesville) ( Gainesville) ( Gainesville) ( Jacksonvil y (Lexingtra  innesville) H Orlando)  W  8  Duston) (19/ ppi State (Jatton Rouge)  gh (Gainesville) ( Jacksonvil y (Gainesville) I Miami)  State (Gainesville) ( Gainesville) ( Gain	le) ainesville) 19/11) aassee( 1(2, le) (11/NR) e) (12/NR) le) (10/7) / on) (15/NF IC owl, El Pas L 4  (NR) ille) (20/1: ille) (19/NR) le) ABC (Nille) (NR/7 HC L 4  ainesville) (NR/7 HC	NNR)	PT 328  Doug  C (R)	W 34 W 22 W 32 W 32 W 32 V
5 5 2 2 9 5 2 6 6 4 4 8 8 5 5 0 0	(Sugar Bowl, New Orleans)  G W L T  11 7 4 0  66  Northwestern (Gainesville)	PT 239 Ray PT 265 Ray PT 201 -	OP 149  ( Graves  W 43-7  W 28-7  W 13-0  W 22-19  W 17-10  W 30-27  L 27-10  W 31-10  L 21-16  W 27-12  OP 147  ( Graves  W 14-0  W 24-7  L 37-6  W 35-0  W 27-22  L 26-21  W 17-16  W 28-12  L 21-16  L 21-16  L 21-16  L 20-13  OP	9/11 9/18 9/25 10/2 10/9 10/16 10/23 10/30 11/6 11/13 11/27 197 197 197 10/14 10/21 11/4 11/11 11/18 11/25 12/2 12/9	Duke (Tampa)	Jackson) ille) (NR/8) ville) (NR/8) ville) (NR/16) les ville) (NR/16) les ville) (NR/16) les ville) (NR/7) ville) HC  Gaines ville) ahassee) (NI osa) (NR/3) les ville) HC (NR/8) L 7	T I Do //NR)	I I I W W W W W W W W W W W W W W I W W I W W I I W I W I W I W I W I W I W I I W I I W I I W I I W I I W I I W I I W I I W I I W I	Dickey  21-14  28-24  21-14  28-24  29-8  Dickey  21-14  24-7  28-24  24-7  24-13  24-7  24-7  24-13  24-7  24-13  24-7  24-13  24-7  24-13  24-7  24-13  24-7  24-13  24-7  24-13  24-13  24-13  24-13  24-13  24-13  24-13  24-13  24-13  24-13  24-13  24-13  24-13  24-13  24-13  24-14  24-13  24-14  24-13  24-14	9/25 10/2 10/16 10/23 11/6 11/13 11/20 11/27 1/2  19/17 10/24 10/1 10/8 10/22 10/29 11/5 11/12 11/19 11/26 12/3	Mississin LSU (Gr. Florida St. Florida St. Auburn Georgia Kentuck Rice (Gr. Mississin LSU (Br. Mississin LSU (Br. Mississin LSU (Br. Mississin Georgia Kentuck Utah (Gr. Mississin LSU (	ppi State (Gainesville) ( State (Tallal  ee (Knoxville) ( Gainesville) ( Gainesville) ( Gainesville) ( Gainesville) ( Gainesville) H Orlando)	le) ainesville) 19/11) ainesville) 19/11) assee) (12/NR) le) (11/NR) le) (12/NR) le) (10/7) / lo) (15/NF) IC owl, El Pas L 4  (NR) (le) (ABC (Nille) (19/NR) ille) (ABC (Nille) (19/NR) le) ABC (Nille) (NR/7) HC ainesville) NR/11) sain(NR/7) HC ta) ABC (I	T 0 0 1 1 1 1 1 1 1 1 1 1 1 1 1 1 1 1 1	PT 328  Doug  C(R)	W 34 W 22 W 32 W 32 W 32 V
5 5 2 2 9 2 2 6 6 4 4 8 8 1 1 8 8 5 5 0 0	(Sugar Bowl, New Orleans)  G W L T  11 7 4 0  66  Northwestern (Gainesville)	PT 239 Ray PT 265 Ray PT 201 Ray	OP 149  ( Graves  W 43-7  W 28-7  W 13-0  W 22-19  W 17-10  W 30-27  L 27-10  W 31-10  L 21-16  W 27-12  OP 147  ( Graves  W 14-0  W 24-7  L 37-6  W 35-0  W 27-22  L 26-21  W 17-16  W 28-12  L 21-16  L 20-13  OP 161	9/11 9/18 9/25 10/2 10/9 10/16 10/23 10/30 11/6 11/13 11/27 <b>197</b> 9/23 9/30 10/7 10/14 10/21 11/4 11/11 11/18 11/25 12/2 12/9 9/15 9/22 9/29	Duke (Tampa)	Jackson) ille) (NR/8) ville) (NR/8) ville) (NR/16) nesville) (NR/16) nesville) HC (NR/5) ille) (NR/7) ville)   Gainesville)  L 7  Gainesville) ahassee) (NI osa) (NR/3) (NR/8) e) acksonville)  L 5	T I Do //NR)	I I I W I W I W I W W I W W I W W I W I W W I W W I W I W I W I W I W W I W I W I W I W I W I W I W I W I W I W I W I W I W I W I W I W I W I W I I W I W I	12-6	9/25 10/2 10/16 10/23 11/6 11/13 11/20 11/27 1/2  19/17 10/24 10/1 10/8 10/22 11/5 11/12 11/19 11/26 12/3  19/16 9/30 10/7 10/14 10/21 10/28 11/4	Mississip LSU (Gr. Florida St. Florida St. Auburn Georgia Kentuck Rice (Gr. Mississip LSU (Br. Mississip LSU (Br. Mississip LSU (Br. Mississip LSU (Br. Mississip LSU (Gr. Mississip LSU	ppi State (Gainesville) ( State (Tallał  ee (Knoxville) ( Gainesville) ( Gainesville) ( Gainesville) ( Gainesville) ( Gainesville) H Orlando) .  &M (Sun B OUSTON (Sun B O	le)	T 0 0 1 1 1 1 1 1 1 1 1 1 1 1 1 1 1 1 1	PT 328  Doug  C (R)  PT 251  Doug	W 34 W 28 W 32 W 32 W 32 V
5 2 2 9 2 6 6 4 8 8 1 8 8 5 0 0	(Sugar Bowl, New Orleans)  G W L T  11 7 4 0  66  Northwestern (Gainesville)	PT 239 Ray PT 265 Ray PT 201 Ray	OP 149  ( Graves  W 43-7  W 28-7  W 13-0  W 22-19  W 17-10  W 30-27  L 27-10  W 31-10  L 21-16  W 27-12  OP 147  ( Graves  W 14-0  W 24-7  L 37-6  W 35-0  W 27-22  L 26-21  W 17-16  W 28-12  L 21-16  L 21-16  L 21-16  C 28-12  C 16-16  C 28-12  C 16-16  C 28-12  C 3-16  C 4-16  C 4-16  C 5-16  C 6-16  C 6-16  C 7-16  C 7-1	9/11 9/18 9/25 10/2 10/9 10/16 10/23 10/30 11/6 11/13 11/27 <b>197</b> 9/23 9/30 10/7 10/14 10/21 11/4 11/11 11/18 11/25 12/2 12/9 <b>197</b> 9/22 9/29 10/6	Duke (Tampa) Mississippi State (Alabama (Gainesv Tennessee (Gaines LSU (Baton Roug Florida State (Gaines Auburn (Auburn) Georgia (Jacksonw Kentucky (Gaines Miami (Miami)	Jackson) ille) (NR/8) ville) (NR/8) ville) (NR/16) nesville) (NR/16) nesville) HC (NR/5) ille) (NR/7) ville)   Gainesville) hA  Gainesville) hA  Gainesville) hA  L 7   Gainesville)  L 7   Gainesville)  L 7   Gainesville) (NR/3)  L 10  Gainesville)  L 2  Gainesville) (NR/3)  L 3  Gainesville) (NR/3)  L 5  Gainesville) (NR/10)  Gainesville) (NR/10)  Gainesville) (NR/10)  Gainesville) (NR/10)  Gainesville) (NR/8)  Gainesville) (NR/10)	T I Do Do NR/13)	I I	Dickey    24-7   7   16-0	9/25 10/2 10/16 10/23 11/6 11/13 11/20 11/27 1/2  11/2  11/2 11/27 1/2  11/2 11/19 11/26 12/3  19/16 9/30 10/7 10/14 10/21 10/28 11/4 11/11	Mississip LSU (Ga Florida S Tennesso Auburn Georgia Kentuck Rice (Ga Mismis (IT Exas A Kana Mismi (IT Exas A K	ppi State (Gainesville) ( State (Tallał ee (Knoxville) ( Gainesville) ( Gainesville) ( Gainesville) ( Gainesville) ( Gainesville) H Orlando) .  StM (Sun B Orlando) .  W  8  Douston) (19/0 Dopi State (Jainesville) H Orlando) .  W  Gainesville) I Orlando) .  Orlando)  Orlando)  Orlando)  Orlando)  Orlando)  Orlando)  Tech (Atlart (Gainesville) ( Gainesville) ( Gainesville	le) ainesville) 19/11) assee( 10.2 le) (11/NR) e) (12/NR) le) (10/7) / o lo) (15/NF) le) (10/7) / o le) (10/7) / o le) (10/7) / o le) (11/NR) le) (10/NR) le) (NR/7) le) (NR/7) le) (NR/7)	T 0 0 1 1 1 1 1 1 1 1 1 1 1 1 1 1 1 1 1	PT 328  Doug  C(R)  BC(R)  PT 251  Doug	W 34
5 2 2 9 2 6 6 4 8 8 1 8 8 5 0 0	Sugar Bowl, New Orleans   G W L T	PT 239 Ray PT 239 Ray PT 265 Ray PT 265 Ray	OP 149 ( Graves W 43-7 W 28-7 W 13-0 W 22-19 W 17-10 W 30-27 L 27-10 W 31-10 L 21-16 W 27-12 OP 147 ( Graves W 14-0 W 24-7 L 37-6 W 35-0 W 27-22 L 26-21 W 17-16 W 27-12 OP 161 ( Graves W 23-20	9/11 9/18 9/25 10/2 10/9 10/16 10/23 10/30 11/6 11/13 11/27 197 9/23 9/30 10/7 10/14 10/21 11/4 11/11 11/18 11/25 12/2 12/9 197 9/15 9/22 9/23 9/30 10/7 10/14 10/21 11/4 11/15 11/	Duke (Tampa)	Jackson) ille) (NR/8) wille) (NR/8) wille) (NR/16) lees wille) (NR/7) wille) HC (NR/5) ille) (NR/7) wille) HC Gaines ville) M. Jackson) (NR/3) lees wille) ABC (I wille) HC (NR/8) acksonville) L 5 nes ville) (14/1 mpa) (15/N Jackson) (10 lee) (NR/10) ille) (NR/8) ille) (NR/8) ille) (NR/8) ille) HC	T I Do 1 Do 1 1 2 2 Do 1 NR)	I I	Dickey  21-14  7 16-0  28-24  7 40-7  8 49-7  9 45-16  OP  298  Dickey  21-14  7 42-13  7 43-13  7 44-13  7 14-13	9/25 10/2 10/16 10/23 10/30 11/6 11/13 11/20 11/27 1/2  11/2 10/24 10/1 10/8 10/22 10/29 11/5 11/12 11/19 11/26 12/3  19/16 9/30 10/7 10/14 10/21 10/28 11/4 11/11 11/18	Mississip LSU (Ge Florida S Tennesse Auburn Georgia Kentuck Rice (Ga Mismi (I Texas A& (NR/10) G 12  77  Rice (Hd Mississip LSU (Ba Pittsburg Tennesse Auburn Georgia Kentuck Utah (G Miami (I Florida S G 11)  78  SMU (C Mississip LSU (Ga Alabama Army (C Georgia Auburn Georgia Kentuck Ke	ppi State (Gainesville) ( State (Tallal  ce (Knoxville) ( Gainesville) ( Gainesville) ( Gainesville) ( Gainesville) ( Jacksonvil  y (Lexingto  innesville) H Orlando)	le)	T 0 0 ABC (N/1/12) AB T 1 1 1 1 1 1 1 1 1 1 1 1 1 1 1 1 1 1	PT 328  Doug  C(R)  SC(R). PT 251  Doug	W   34
7 4 1 1 1 3 3 1 5 1 1 2 2 2 9 9 9 1 1 1 1 1 1 1 1 1 1 1 1 1	Sugar Bowl, New Orleans   G W L T   11 7 4 0   0	PT 239 Ray	OP 149  ( Graves  W 43-7  W 28-7  W 13-0  W 22-19  W 17-10  W 28-7  W 30-27  L 27-10  W 31-10  L 21-16  W 27-12  OP 147  ( Graves  W 14-0  W 24-7  L 37-6  W 35-0  W 27-22  L 26-21  W 17-16  W 28-12  L 21-16  L 20-13  OP 161  ( Graves  W 23-20  W 9-3  W 31-14	9/11 9/18 9/25 10/2 10/9 10/16 10/23 10/30 11/6 11/13 11/27 197 9/23 9/30 10/7 10/14 10/21 11/4 11/11 11/18 11/25 12/2 12/9 197 9/15 9/29 10/6 10/13 10/20	Duke (Tampa) Mississippi State (Alabama (Gainesv Tennessee (Gainest LSU (Baton Roug Florida State (Gaines Auburn (Auburn) Georgia (Jacksonv Kentucky (Gaines Miami (Miami)	Jackson) ille) (NR/8) ville) (NR/8) ville) (NR/16) les ville) (NR/16) les ville) (NR/16) les ville) (NR/7) ville) HC (NR/5) ille) (NR/7) ville) hassee) (NI osa) (NR/3) les ville) HC (NR/8) le) (NR/11) ille) ABC (I ville) HC (NR/8)  L 5 les ville) (14/16) lackson) (16/16) lackson) (16/16) lackson) (16/16) lille) (NR/13) ille) (NR/13) ille) HC (NR/10) iille) HC	T I Do (/NR)	I I	12-6	9/25 10/2 10/16 10/23 11/6 11/13 11/20 11/27 1/2 11/2 11/2 11/2 11/2 11/2 11/2	Mississip LSU (Ga Florida S Florida S Auburn Georgia Kentuck Rice (Ga Mismi (Ga T Exas A B Example Company of the Mississip LSU (Ba Pittsburg Tenness Auburn Georgia Kentuck Utah (Ga Mismi (Florida S Ga T Example Company of the Mississip LSU (Ga Mismi (Ga T Example Company of the Mississip LSU (Ga Mismi (Ga T Example Company of the Mississip LSU (Ga Mississip LSU (Ga Mismi (Ga T Example Company of the Mississip LSU (Ga Mismi (Ga T Example Company of the Mississip LSU (Ga Missi	ppi State (Gainesville) ( State (Tallał  ee (Knoxville) ( Gainesville) ( Gainesville) ( Gainesville) ( Gainesville) ( Jacksonvil  y (Lexingtra  innesville) H Orlando)	le) ainesville) 19/11) aassee (12, le) (11/NR) le) (12/NR) le) (11/NR) le) (10/7) / on) (15/NF IC owl, El Pas L 4  (NR) (ly) (NR) ille) (20/1: ille) (19/NR) le) ABC (NIII) ainesville) (NF L 4  (IR) (NR) (IR) (NR) (NR) (NR) (NR) (NR) (NR) (NR) (N	NNR)	PT 328  Doug  C (R)	W 34
7 4 1 1 3 3 3 15 5 22 22 9 5 6 12 22 26 6 7 7 7 1 1 1 1 1 1 1 1 1 1 1 1 1 1 1	Gugar Bowl, New Orleans)  G W L T  11 7 4 0  66  Northwestern (Gainesville)	PT 239 Ray	OP 149  ( Graves  W 43-7  W 28-7  W 13-0  W 22-19  W 17-10  W 28-7  W 30-27  L 27-10  W 31-10  L 21-16  W 27-12  OP 147  ( Graves  W 14-0  W 24-7  L 37-6  W 35-0  W 27-22  L 26-21  W 17-16  W 28-12  L 21-16  L 20-13  OP 161  ( Graves  W 23-20  W 9-3  W 31-14  W 24-7	9/11 9/18 9/25 10/2 10/9 10/16 10/23 10/30 11/6 11/13 11/27 <b>197</b> 9/23 9/30 10/7 10/14 10/21 11/4 11/11 11/18 11/25 12/2 12/9 19/2 19/2 19/2 19/2 10/3 10/3 10/3 10/10	Duke (Tampa)	Jackson) ille) (NR/8) ville) (NR/8) ville) (NR/16) les ville) (NR/16) les ville) (NR/16) les ville) (NR/5)  Gaines ville) (NR/7) ville)  L 7  Gaines ville) ahassee) (NI osa) (NR/3) les ville) HC (NR/8) e) ackson ville) L 5  L 5  les ville) (I4/4 mpa) (15/N Jackson) (16 e) (NR/10) lille) (NR/10) lille) (NR/10) lille) (NR/10) lille) (NR/10) lille) (NR/10) lille) ABC (I (N	T I Do //NR)	I I I W W W W W W W W W W W W I W W I W W I W I W I W I W I W I W I W I W I W I W I I W I W I W I W	12-6	9/25 10/2 10/16 10/23 10/30 11/6 11/13 11/20 11/27 1/2  11/2 10/24 10/1 10/8 10/22 10/29 11/5 11/12 11/19 11/26 12/3  19/16 9/30 10/7 10/14 10/21 10/28 11/4 11/11 11/18	Mississip LSU (Gr. Florida St. Florida St. Auburn Georgia Kentuck Rice (Gr. Mississip LSU (Br. Mississip LSU (Gr. Mississip LSU	ppi State (Gainesville) ( State (Tallal  ee (Knoxville) ( Gainesville) ( Gainesville) ( Gainesville) ( Gainesville) ( Gainesville) H Orlando)	le) ainesville) 19/11) ainesville) 19/11) assee) (12/NR) le) (11/NR) le) (12/NR) le) (10/7) \( \text{in} \) le) (11/NR) c) (12/NR) le) (10/7) \( \text{in} \) le) (15/NF) IC owl, El Pas L 4  (NR) (le) (ABC (Nille) (19/NR) le) ABC (Nille) (19/NR) le) ABC (Nille) (NR/7) HC ainesville) (NR/7) HC lainesville) (NR/7) hC lainesville) (NR/7) le) (NR/7) hC lainesville) (NR/11) le) (NR/11) lainesville) (NR/11)	NNR)))  ABC (N)  T  0  T  0  T  1  1  T  1  1	PT 328  Doug  C(R)	W   34   34   14   15   15   15   15   15   15   1
7 4 1 1 1 1 1 1 1 1 1 1 1 1 1 1 1 1 1 1	Sugar Bowl, New Orleans   G W L T   11 7 4 0   0	PT 239 Ray PT 265 Ray PT 201 Ray	OP 149  ( Graves  W 43-7  W 28-7  W 13-0  W 22-19  W 17-10  W 30-27  L 27-10  W 31-10  L 21-16  W 27-12  OP 147  ( Graves  W 14-0  W 24-7  L 37-6  W 35-0  W 27-22  L 26-21  W 17-16  W 28-12  L 21-16  L 20-13  OP 161  ( Graves  W 23-20  W 9-3  W 31-14  W 24-7  L 22-7	9/11 9/18 9/25 10/2 10/9 10/16 10/23 10/30 11/6 11/13 11/27 <b>197</b> 9/23 9/30 10/7 10/14 10/21 11/4 11/11 11/18 11/25 12/2 12/9 19/15 9/22 9/29 10/6 10/13 10/20 11/3 11/10	Duke (Tampa)	Jackson) ille) (NR/8) ville) (NR/8) ville) (NR/16) lesville) (NR/16) lesville) HC (NR/5) ille) (NR/7) ville) HC  Gainesville) Ms/3 ille) ABC (If ville) ABC (If ville) HC (NR/8)  L 5  mesville) (14/16) lesville) (NR/10) ille) ABC (If ville) ABC (If ville) ABC (If ville) (NR/10)	T I Do 1 Do 1 1 2 Do 1 2	I I	Dickey    24-7   7   16-0	9/25 10/2 10/16 10/23 11/6 11/13 11/20 11/27 1/2 11/2 11/2 11/2 11/2 11/2 11/2	Mississip LSU (Ga Florida S Florida S Auburn Georgia Kentuck Rice (Ga Mismi (Ga T Exas A B Example Company of the Mississip LSU (Ba Pittsburg Tenness Auburn Georgia Kentuck Utah (Ga Mismi (Florida S Ga T Example Company of the Mississip LSU (Ga Mismi (Ga T Example Company of the Mississip LSU (Ga Mismi (Ga T Example Company of the Mississip LSU (Ga Mississip LSU (Ga Mismi (Ga T Example Company of the Mississip LSU (Ga Mismi (Ga T Example Company of the Mississip LSU (Ga Missi	ppi State (Gainesville) ( State (Tallał  ee (Knoxville) ( Gainesville) ( Gainesville) ( Gainesville) ( Gainesville) ( Jacksonvil  y (Lexingtra  innesville) H Orlando)	le) ainesville) 19/11) aassee (12, le) (11/NR) le) (12/NR) le) (11/NR) le) (10/7) / on) (15/NF IC owl, El Pas L 4  (NR) (ly) (NR) ille) (20/1: ille) (19/NR) le) ABC (NIII) ainesville) (NF L 4  (IR) (NR) (IR) (NR) (NR) (NR) (NR) (NR) (NR) (NR) (N	NNR)	PT 328  Doug  C (R)	W 34 W 22 W 32 W 32 W 32 W 32 V

9/15		Una	arle	y Pell	198	54	Charley	Pell (first 3	ga	ames)	198	<b>9</b>	Galen H	all (first	5 g	ames)
	Houston (Houston) (NR/13)		L	14-10				en Hall (last					Gary Da	rnell (las	t 7 o	games
9/22	Georgia Tech (Gainesville)			7-7	9/1	Miami /T	Tampa) (17/10) ESP		_		9/9	Ole Miss (Caine	esville) TBS (N).			•
9/29	Mississippi State (Jackson)		L	24-10	9/8		inesville) TBS (N)				9/16	Louisiana Tech				
	LSU (Baton Rouge) (NR/17)				9/15		Gainesville)				9/23	Memphis State				
	Alabama (Gainesville) (NR/2)				9/29		pi State (Gainesville)					Mississippi State				
10/27	Tulsa (Gainesville) HC			20-10	10/6	1.1	(Gainesville)				10/7	LSU (Baton Ro				
	Auburn (Auburn) (NR/20)				10/13		e (Knoxville) (18/NI				10/14	Vanderbilt (Gai	nesville) (25/NR	)	. W	7 34-11
11/10 11/17	Georgia (Jacksonville) ABC (R) Kentucky (Gainesville)				10/20	Cincinna	ti (Gainesville) (17/1	NR) HC	W	48-17	10/21	New Mexico (G	ainesville) (20/N	R) HC	. W	7 27-21
	Florida State (Gainesville) (NR/5) ABO				11/3	Auburn (0	Gainesville) (13/11)	ABC (R)	W	24-3	11/4	Auburn (Aubur				
	Miami (Miami)			30-24	11/10		Jacksonville) (10/8)				11/11	Georgia (Jackso				
	G W L T	PT		OP	11/17		(Lexington) (5/NR				11/18	Kentucky (Gain	esville)			
	11 0 10 1	106		265	12/1		tate (Tallahassee) (3/ <b>W</b> L	T PT		2/-1/ <b>OP</b>	12/2 12/30	Washington NE				
198	n	OL.	l _	D-II		<b>G</b> 11	<b>W</b> L 9 1	1 341		170	12/30		Anaheim, Califo		. ь	51-7
				y Pell	400		, ,	_				G W	L	T PT		OP
9/13 9/20	California (Tampa)				198	55		G	aleı	n Hall		12 7	5	0 268	3	202
	Mississippi State (Gainesville)				9/7		Miami) (5/NR)				199	IN .		Stove	Sr	purrier
	LSU (Gainesville) (19/NR)				9/14		Gainesville) (3/NR)						(C: :11.)		_	
	Ole Miss (Oxford)				9/28		pi State (Starkville) (				9/8 9/15	Alabama (Tusca	(Gainesville)			
	Louisville (Gainesville) HC				10/5		on Rouge) (11/8)				9/22		sville) (19/NR) .			
	Auburn (Gainesville)				10/12 10/19		e (Gainesville) (7/14 stern Louisiana (5/N				9/29	Mississippi State			. "	2/ 5
	Georgia (Jacksonville) (20/2) ABC (N)				10/1)	(Gainesvil		Ι()	vv	4)-0			V)		. W	7 34-21
	Kentucky (Lexington) (20/NR)				10/26	(	Гесh (Gainesville) (2	/NR)	W	35-18	10/6	LSU (Gainesvill				
	Miami (Gainesville) (18/NR) ABC (R) Florida State (Tallahassee) (NR/3) ABC			31-7	11/2		Auburn) (2/6)				10/13	Tennessee (Kno	xville) (9/5) ESP	N (N)	. L	45-3
	Maryland (Tangerine Bowl,	J (IN)	L	1/-13	11/9		Jacksonville) (1/17)				10/20	Akron (Gainesv				
12/20	Orlando) Mizlou (N)		W	35-20	11/16		(Gainesville) (11/N				11/3	Auburn (Gaines				
	G W L T	PT		OP 20	11/30	Florida St	tate (Gainesville) (6/	12)	W	38-14	11/10	Georgia (Jackso				
	12 8 4 0	256		186		G	W L	T PT		OP	11/17	Kentucky (Lexis				
100	1	01		ъ.,		11	9 1	1 286		162	12/1	Florida State (Ta		ESPIN (IN) <b>T PT</b>		45-30 <b>OP</b>
198		Cha	arle	y Pell	198	RG		G	مام	n Hall		11 9	2	0 387		171
	Miami (Miami) (17/NR)												_			-,-
	Furman (Gainesville)				8/30		Southern (Gainesville				199	11		Steve	e Sp	purrier
	Georgia Tech (Gainesville)				9/6 9/20		Gainesville) (13/2)				SEC C	Champions				
	Mississippi State (Jackson) (NR/12) Al				9/20		(Gainesville) (13/4) pi State (Starkville)  .				9/7		Gainesville) (6/N	R)	. W	59-21
	LSU (Baton Rouge)				10/4		inesville) (NR/18)				9/14	Alabama (Gaine	esville) (6/17) ES	PN (N)	. W	7 35-0
	Ole Miss (Gainesville) HC				10/11		e (Gainesville) HC .				9/21	Syracuse (Syracuse)	ise) (5/17) ABC	(R)	. L	38-21
	Auburn (Auburn)				10/18		East Rutherford)					Mississippi State				
11/7	Georgia (Jacksonville) (NR/4) ABC (R				11/1		Gainesville) (NR/5)				10/5	LSU (Baton Ro				
11/14	Kentucky (Gainesville)				11/8	Georgia (	Jacksonville) (NR/1	9)	W	31-19		Tennessee (Gair				
11/28	Florida State (Gainesville)		W	35-3	11/15	Kentucky	(Lexington)		L	10-3	10/19 11/2	Northern Illino Auburn (Aubur				
	West Virginia		L	26-6	11/29		tate (Tallahassee)				11/2		nville)(6/23) ES			
	(Peach Bowl, Atlanta) CBS (N)	DT		OB		G	W L	T PT		OP	11/16	Kentucky (Gain				
	<b>G W L T</b> 12 7 5 0	PT 284		<b>OP</b> 166		11	6 5	0 223		173	11/30	Florida State (G				
	12 / ) 0	204		100	198	<b>?7</b>		G	alei	n Hall	1/1	Notre Dame (3/	18) ABC (N)		. L	39-28
198	2	Cha	arle	y Pell	9/5		Miami) (20/10) TBS					(Sugar Bowl, No				
9/4	Miami (Gainesville) (16/15)				9/12		inesville)					G W		T PT		OP
	USC (Gainesville) (11/10) ABC (R)			17-9	9/19		(Birmingham) (NR			23-14		12 10	2	0 389	)	191
	Mississippi State (Gainesville) (5/NR).				9/26		pi State (Gainesville)				199	2		Stove	Sr	purrier
10/2	LSU (Gainesville) (4/NR)		L	24-13	10/3		on Rouge) (19/7) Es			13-10			-11 ) (/ (N ID) I		_	
10/9	Vanderbilt (Nashville) (14/NR)			31-29	10/10		Fullerton (Gainesvil			65-0	9/12 9/19	Kentucky (Gain	esville) (4/NK) J xville) (4/14) AB			
10/16	West Texas State (Gainesville) HC			77-14	10/17	Temple (C	Gainesville) (14/NR	) HC	W	34-3		Mississippi State		C(R)	. L	31-14
	Auburn (Gainesville) (NR/19)				10/31		Auburn) (10/6) ESP			29-6	10/1		N)		I.	30-6
11/6	Georgia (Jacksonville) (20/3) CBS (R)				11/7		Jacksonville) (17/10			23-10	10/10	LSU (Gainesvill	,			
11/13 11/20	Kentucky (Lexington)				11/14		(Gainesville) TBS (	' '				Auburn (Gaines				
	Florida State (Tallahassee) (NR/15)				11/28		rate (Gainesville) (N	. , , ,		28-14		Louisville (Gain				
	Arkansas (NR/14) Mizlou (N)				12/25		NR/10) ABC (R) owl, Honolulu, Haw		L	20-16	10/31	Georgia (Jackso	nville) (20/7) AB	C (R)	. W	7 26-24
	(Bluebonnet Bowl, Houston)					G	W L	T PT		OP	11/7	Southern Miss (	Gainesville) (14/	NR)	. W	7 24-20
	G W L T	PT		OP		12	<b>w L</b> 6	0 299		178		South Carolina				
	12 8 4 0	296		228			- 0					Vanderbilt (Nas				
198	2	CI-	l	v Dali	198	88		G	aleı	n Hall		Florida State (Ta			. L	45-24
				y Pell	9/3	Montana	State (Gainesville) .				12/5	Alabama (12/2)			_	00
	Miami (Gainesville)				9/10		(Jackson)				10/01		ham, AL) ABC (		. L	28-21
	USC (Los Angeles) (18/9)			19-19	9/17	Indiana St	tate (Gainesville)		W	58-0	12/31	North Carolina			117	7 27 10
	Indiana State (Gainesville) (15/NR) Mississippi State (Starkville) (15/NR)			17-13	9/24		pi State (Gainesville)						cksonville)			
	Mississippi State (Starkville) (15/NR) . LSU (Baton Rouge) (12/16)			35-12 31-17	10/1		inesville) (17/14) CI			19-6		G W		T PT 0 315		OP
	Vanderbilt (Gainesville) (9/NR)				10/8		State (Gainesville) (			17-11		13 9	4	0 315	,	284
	East Carolina (Gainesville) (6/NR) HC				10/15		lt (Nashville) (20/N			24-9	199	3		Steve	Sr	purrier
	Auburn (Auburn) (5/4)				10/29		Gainesville) (NR/9)			16-0				2,040	<u> </u>	- 411101
	Georgia (Jacksonville) (9/4) CBS (R) .				11/5		Jacksonville) (NR/1			26-3		Champions Arkanese State (	Cainomill.) (0/N	JD)	w	1 1.4.0
	Kentucky (Gainesville) (14/NR)			24-7	11/12 11/26		r (Lexington) tate (Tallahassee) (N			24-19 52-17	9/4	Arkansas State (				
	Florida State (Gainesville) (12/NR) CF			53-14	12/29		ate (Talianassee) (N. All-American Bowl, .				9/11 9/18	Kentucky (Lexis Tennessee (Gair				
1210					14/47	типоть (А	an a minerican DOWL .		W	1-1-10	7/10	remicosce (Agli	100 (21 ) AD	U(1V)		
12/20	Iowa (Gator Bowl, Jacksonville)					Birmingh					10/2	Mississinni State	(Gainecvilla) 15	/NR) ID (D)	XY/	7 38_2/
12/20	(11/10) ABC (N)		W	14-6			nam) ESPN (N) <b>W</b> L	T PT		OP		Mississippi State				
12/20		 PT 304		14-6 <b>OP</b> 156		Birmingh: <b>G</b> 12	am) ESPN (N)			<b>OP</b> 185	10/9	Mississippi State LSU (Baton Ro Auburn (Aubur	uge) (5/NR) ESF	N (N)	. W	7 58-3

10/30	Georgia I	(Incheons	rille) (10/N	R) ARC (F	3)	W	33-26	
11/6	-	-	iisiana (9/N			"	33 20	
						W	61-14	
11/13	South Ca	arolina (C	Columbia) (	8/NR) JP	(R)	W	37-26	
11/20			sville) (8/N			W	52-0	
11/27			nesville) (7.			L	33-21	
12/4			BC (N)			W	28-13	
1/1			hip Game I 3)			W	41-7	
1/1			Orleans) A			vv	41-/	
	G	W	L	T	PT		OP	
	13	11	2	0	513		244	
199	9.4			0	tovo	e,	urrior	
					neve	Οþ	urrier	
9/3	Champi Nov. Mor		(Gainesvil	la) (1/NID)		W	70.21	
9/10			ville) (2/NI			W	70-21 73-7	
9/17			ille) (1/15)			W	31-0	
10/1			) (1/NR) JP			W	38-14	
10/8			(1/NR) JP			W	42-18	
10/15	Auburn (	(Gainesvi	lle) (1/6) A	BC (R)		L	36-33	
10/29			lle) (5/NR)			W	52-14	
11/5			ainesville) (			W	55-17	
11/12			Gainesville)			W	48-17	
11/19 11/26			rille) (3/NR ahassee) (4			W T	24-7 31-31	
12/3			iC (N)			W	24-23	
12/5			hip Game,			"	2125	
1/1			ABC (N)			L	23-17	
	(Sugar Bo	owl, New	Orleans)					
	G	W	L	T	PT		OP	
	13	10	2	1	538		228	
199	95			S	teve	Sp	urrier	
SEC	Champ	ions						
9/2	Houston	(Gainesv	rille) (5/NR	)		W	45-21	
9/9			ton) (5/NR			W	42-7	
9/16			wille) (4/8)	ABC (R)		W	62-37	
9/30								
			rille) (3/NR	.)		W	28-10	
10/7	LSU (Bat	ton Roug	rille) (3/NR ge) (3/21) JI	) P(N)		W W	28-10 28-10	
10/7 10/14	LSU (Bat Auburn (	ton Roug (Auburn)	ville) (3/NR ge) (3/21) JI (3/7) ABC	) P(N) (R)		W	28-10 28-10 49-38	
10/7	LSU (Bai Auburn ( Georgia (	ton Roug (Auburn) (Athens)	rille) (3/NR ge) (3/21) JI	(N) (R) (C) (R)		W W W	28-10 28-10	
10/7 10/14 10/28	LSU (Bar Auburn ( Georgia ( Northern South Ca	ton Roug (Auburn) (Athens) n Illinois arolina (C	rille) (3/NR ge) (3/21) JI (3/7) ABC (3/NR) AB (Gainesville Columbia)	(R)	HC	W W W	28-10 28-10 49-38 52-17	
10/7 10/14 10/28 11/4 11/11	LSU (Bat Auburn ( Georgia ( Northern South Ca (3/NR) H	ton Roug (Auburn) (Athens) n Illinois arolina (C ESPN (N	rille) (3/NR ge) (3/21) JI (3/7) ABC (3/NR) AB (Gainesville Columbia)	(R) (R)	HC	W W W W	28-10 28-10 49-38 52-17 58-20 63-7	
10/7 10/14 10/28 11/4 11/11	LSU (Bat Auburn ( Georgia ( Northerr South Ca (3/NR) I Vanderbi	ton Roug (Auburn) (Athens) n Illinois arolina (C ESPN (N ilt (Gaine	rille) (3/NR ge) (3/21) JI (3/7) ABC (3/NR) AB (Gainesville Columbia) )	(R)	HC	W W W W W	28-10 28-10 49-38 52-17 58-20 63-7 38-7	
10/7 10/14 10/28 11/4 11/11 11/18 11/25	LSU (Bat Auburn ( Georgia ( Northern South Ca (3/NR) H Vanderbi Florida S	ton Roug (Auburn) (Athens) n Illinois arolina (C ESPN (N ilt (Gaine state (Gai	ville) (3/NR ye) (3/21) JI (3/7) ABC (3/NR) AB (Gainesville Columbia) )	(R) (P (N) (R)	HC	W W W W W	28-10 28-10 49-38 52-17 58-20 63-7 38-7 35-24	
10/7 10/14 10/28 11/4 11/11	LSU (Bat Auburn ( Georgia ( Northern South Ca (3/NR) F Vanderbi Florida S Arkansas	ton Roug (Auburn) (Athens) n Illinois arolina (C ESPN (N ilt (Gaine tate (Gai (2/24) A	ville) (3/NR ye) (3/21) JI (3/7) ABC (3/NR) AB (Gainesville Columbia) )	(R) (R)	HC	W W W W W	28-10 28-10 49-38 52-17 58-20 63-7 38-7	
10/7 10/14 10/28 11/4 11/11 11/18 11/25 12/2	LSU (Bat Auburn ( Georgia ( Northerr South Ca (3/NR) F Vanderbi Florida S Arkansas (SEC Ch	ton Roug (Auburn) (Athens) n Illinois arolina (C ESPN (N ilt (Gaine tate (Gaine (2/24) A nampions	rille) (3/NR ye) (3/21) JI (3/7) ABC (3/NR) AB (Gainesville Columbia) ) sville) (3/N nesville) (3/N BC (N) hip Game,	P (N) P (N) C (R) C (R) S (J) (3/NR) E  R) JP (R) 6) ABC (I	HC	W W W W W W	28-10 28-10 49-38 52-17 58-20 63-7 38-7 35-24	
10/7 10/14 10/28 11/4 11/11 11/18 11/25	LSU (Bat Auburn ( Georgia ( Northerr South Ca (3/NR) F Vanderbi Florida S Arkansas (SEC Ch Nebraska	ton Roug (Auburn) (Athens) n Illinois n arolina (C ESPN (N ilt (Gaine itate (Gaine itate (Gaine a (2/24) A mampions a (2/1)	ville) (3/NR ye) (3/21) JI (3/7) ABC (3/NR) AB (Gainesville Columbia) )	(N)	HC	W W W W W	28-10 28-10 49-38 52-17 58-20 63-7 38-7 35-24 34-3	
10/7 10/14 10/28 11/4 11/11 11/18 11/25 12/2	LSU (Bat Auburn ( Georgia ( Northerr South Ca (3/NR) F Vanderbi Florida S Arkansas (SEC Ch Nebraska	ton Roug (Auburn) (Athens) n Illinois n arolina (C ESPN (N ilt (Gaine itate (Gaine itate (Gaine a (2/24) A mampions a (2/1)	rille) (3/NR e) (3/21) JI (3/7) ABC (3/NR) AB (Gainesville Columbia) )	(N)	HC	W W W W W W L	28-10 28-10 49-38 52-17 58-20 63-7 38-7 35-24 34-3	
10/7 10/14 10/28 11/4 11/11 11/18 11/25 12/2	LSU (Bat Auburn ( Georgia ( Northerr South Ca (3/NR) F Vanderbi Florida S Arkansas (SEC Ch Nebraska (Fiesta Ba	ton Roug (Auburn) (Athens) n Illinois ( ESPN (N ilt (Gaine state (Gais (2/24) A hampions a (2/1) owl, Tem	rille) (3/NR) (3/21) JI (3/7) ABC (3/NR) AB (Gainesville) Columbia) )swille) (3/N nesville) (3/N hip Game,	(N)	HC	W W W W W W L	28-10 28-10 49-38 52-17 58-20 63-7 38-7 35-24 34-3	
10/7 10/14 10/28 11/4 11/11 11/18 11/25 12/2	LSU (Bar Auburn ( Georgia ( Northern South Ca (3/NR) F Vanderbi Florida S Arkansas (SEC Ch Nebraska (Fiesta Bu G	ton Roug (Auburn) (Athens) n Illinois (arolina (C ESPN (N ilt (Gaine tate (Gais (2/24) A nampions a (2/1) owl, Tem	rille) (3/NR pe) (3/21) JI (3/7) ABC (3/NR) AB (Gainesville) Columbia) )sville) (3/N nesville) (3/N hip Game, pe, AZ) CB	(R) (R) (R) (R) (R) (R) (R) JP (R) JP (R) 4Atlanta)	HC	W W W W W W L	28-10 28-10 49-38 52-17 58-20 63-7 38-7 35-24 34-3 62-24 <b>OP</b>	
10/7 10/14 10/28 11/4 11/11 11/18 11/25 12/2 1/2	LSU (Bar Auburn ( Georgia ( Northerr South Ca (3/NR) F Vanderbi Florida S Arkansas (SEC Ch Nebraska (Fiesta Bo G 13	ton Roug (Auburn) (Athens) in Illinois in arolina (C ESPN (N ilt (Gaine itate (Gaine itate (Gaine itate (Gaine itate (Maine itate (Main	rille) (3/NR e) (3/21) JI (3/7) ABC (3/7) ABC (3/7) ABC (3/NR) AB (Gainesville Columbia) )	(R) (R) (R) (R) (R) (R) (R) JP (R) JP (R) 4Atlanta)	HC	W W W W W W L	28-10 28-10 49-38 52-17 58-20 63-7 38-7 35-24 34-3 62-24	
10/7 10/14 10/28 11/4 11/11 11/18 11/25 12/2 1/2	LSU (Bar Auburn ( Georgia ( Northerr South Ca (3/NR) F Vanderbi Florida S Arkansas (SEC Ch Nebraska (Fiesta Be G 13	ton Roug (Auburn) (Athens) n Illinois ( ESPN (N ilt (Gaine itate (Gaine itate (Gaine itate (J24) A nampions a (2/1) owl, Tem W 12	rille) (3/NR e) (3/21) JI (3/7) ABC (3/7NR) AB (Gainesville) (Gainesville) (3/NR) AB (Gainesville) (3/NR) AB (Gainesville) (3/NR) (3/NR	(R) (R) (R) (R) (R) (R) (R) JP (R)	PT 558	W W W W W W L	28-10 28-10 49-38 52-17 58-20 63-7 38-7 35-24 34-3 62-24 <b>OP</b>	
10/7 10/14 10/28 11/4 11/11 11/18 11/25 12/2 1/2 <b>193</b> <b>Natic</b> <b>SEC</b> 0 8/31	LSU (Bar Auburn ( Georgia ( Northerr South Ca (3/NR) F Vanderbi Florida S Arkansas (SEC Ch Nebraska (Fiesta B G 13	ton Rouge (Auburn) (Athens) n Illinois in arolina (C ESPN (N illt (Gaine itate (Gaine itate (Gain ic(2/24) A nampions a (2/1) owl, Tem W 12 ampios stern Lou	rille) (3/NR e) (3/21) JI (3/7) ABC (3/7) ABC (3/NR) AB (Gainesville Columbia) )	(N) (R) (R) (R) (R) (R) (R) . (R)	PT 558	W W W W W W L	28-10 28-10 49-38 52-17 58-20 63-7 38-7 35-24 34-3 62-24 <b>OP</b>	
10/7 10/14 10/28 11/4 11/11 11/18 11/25 12/2 1/2 Nation SEC (	LSU (Bar Auburn ( Georgia ( Northerr South Ca (3/NR) F Vanderbi Florida S Arkansas (SEC Ch Nebraska (Fiesta B G 13	ton Rouge (Auburn) (Athens) n Illinois in arolina (C ESPN (N illit (Gaine itate (Gain ic (2/24) A nampions a (2/1) owl, Tem W 12 ampios stern Lou Southern	rille) (3/NR e) (3/21) JI (3/7) ABC (3/7) ABC (3/NR) AB (Gainesville) Columbia) )	(R) (R) (R)	PT 558	\( \text{W} \\ \te	28-10 28-10 49-38 52-17 58-20 63-7 38-7 35-24 34-3 62-24 <b>OP</b> 263 <b>urrier</b>	
10/7 10/14 10/28 11/4 11/11 11/18 11/25 12/2 1/2 1/2 Natio SEC 0 8/31 9/7	LSU (Ban Auburn ( Georgia ( Northerr South Ca (3/NR) E Vanderbi Florida S Arkansas (SEC Ch Nebraska (Fiesta Bo G 13	ton Roug (Auburn) (Athens) n Illinois I arrolina (C ESPN (N) ilt (Gaine itate (Gaine itate (Gaine itate (Gaine itate (Maine itate (Main	rille) (3/NR e) (3/21) JI (3/7) ABC (3/NR) AB (3/NR) AB (Gainesville) columbia) )	)	PT 558	\( \text{W} \\ \te	28-10 28-10 49-38 52-17 58-20 63-7 38-7 35-24 34-3 62-24 <b>OP</b> 263 <b>urrier</b> 55-21 62-14	
10/7 10/14 10/28 11/4 11/11 11/18 11/25 12/2 1/2 1/2 1/2	LSU (Bar Auburn ( Georgia ( Northerr South Ca (3/NR) E Vanderbi Florida S Arkansas (SEC Ch Nebraska (Fiesta Bo G 13 Boal Champi Southwe Georgia ( 4/NR) S Tennesse	ton Roug(Auburn) (Athens) n Illinois   n Ill	rille) (3/NR e) (3/21) JI (3/7) ABC (3/NR) AB (Gainesville Columbia) )	)	PT 558	\( \text{W} \\ \te	28-10 28-10 49-38 52-17 58-20 63-7 38-7 35-24 34-3 62-24 <b>OP</b> 263 <b>urrier</b>	
10/7 10/14 10/28 11/4 11/11 11/18 11/25 12/2 1/2 1/2 Natio SEC 0 8/31 9/7	LSU (Bar Auburn ( Georgia ( Northerr South Ca (3/NR) F Vanderbi Florida S Arkansas (SEC Ch Nebraska (Fiesta Be G 13 13 16 16 16 17 18 18 18 18 18 18 18 18 18 18 18 18 18	ton Roug (Auburn) (Athens) n Illinois I arrolina (C ESPN (N illt (Gaine itate (Gaine i (2/24) A nampions a (2/1)	rille) (3/NR e) (3/21) JI (3/7) ABC (3/7) ABC (3/NR) AB (Gainesville Columbia) )	(R)	PT 558 Siteve	\( \text{W} \\ \te	28-10 28-10 49-38 52-17 58-20 63-7 38-7 35-24 34-3 62-24 <b>OP</b> 263 <b>urrier</b> 55-21 62-14 35-29	
10/7 10/14 10/28 11/4 11/11 11/18 11/25 12/2 1/2 1/2 1/2	LSU (Bar Auburn ( Georgia ( Northerr South Ca (3/NR) F Vanderbi Florida S Arkansas (SEC Ch Nebraska (Fiesta Bo G 13 13 15 16 16 17 18 18 18 18 18 18 18 18 18 18 18 18 18	ton Rouge (Auburn) (Athens) In Illinois (In Illinois (Illinois (Il	rille) (3/NR e) (3/21) JI (3/7) ABC (3/NR) AB (Gainesville Columbia) )	(R)	HC  PT 558  iteve	\( \text{W} \\ \te	28-10 28-10 49-38 52-17 58-20 63-7 38-7 35-24 34-3 62-24 <b>OP</b> 263 <b>urrier</b> 55-21 62-14	
10/7 10/14 10/28 11/4 11/11 11/18 11/25 12/2 1/2 1/2 Natio SEC 0 8/31 9/7 9/21 9/28 10/5 10/12	LSU (Bar Auburn ( Georgia ( Northerr South Ca (3/NR) E Vanderbit Florida S Arkansas (SEC Ch Nebraska (Fiesta B G 13)  Gould Champi Southwe Georgia (4/NR) S Tennesse Kentuck (CBS (R) Arkansas LSU (Ga	ton Rouge (Auburn) (Athens) n Illinois II arolina (C ESPN (N Illinois II arolina (C ESPN (N II	rille) (3/NR e) (3/21) JI (3/7) ABC (3/NR) AB (3/NR) AB (3/NR) AB (Gainesville) (3/NR) nesville) (3/NR) nesv	)	PT 558 Siteve	W W W W W W W W W W W W W W W W W W W	28-10 28-10 49-38 52-17 58-20 63-7 38-7 35-24 34-3 62-24 OP 263 urrier 55-21 62-14 35-29 65-0 42-7 56-13	
10/7 10/14 10/28 11/4 11/11 11/18 11/25 12/2 1/2 1/2 1/2 1/2 1/2 1/2 1/2 1/2 1/	LSU (Ban Auburn ( Georgia ( Northerr South Ca (3/NR) E Vanderbi Florida S Arkansas (SEC Ch Nebraska (Fiesta B G 13 B B Champi Southwe Georgia ( (4/NR) S Tennesse Kentuck; CBS (R) Arkansas	ton Roug(Auburn) (Athens) n Illinois   n Ill	rille) (3/NR e) (3/21) JI (3/7) ABC (3/NR) AB (Gainesville) (Gainesville) (Jamesville) (3/NR) (Jamesville) (3/NR) (Jamesville) (3/NR) (Jamesville) (3/NR) (Jamesville) (3/NR) (Jamesville) (3/NR) (Gainesville) (3/NR) (Gainesville) (4/NR) (Jamesville) (4/2) (4/NR) (Jamesville) (4/1/NR) (Jamesville) (1/NR) (Jamesville) (Jamesville	(R) (P (N) (P (N) (P (N) ) (3/NR)   (R)   (P (N)   (N)	PT 558 Siteve	W W W W W W W W W W W W W W W W W W W	28-10 28-10 49-38 52-17 58-20 63-7 38-7 35-24 34-3 62-24 OP 263 urrier 55-21 62-14 35-29 65-0 42-7 56-13 51-10	
10/7 10/14 10/28 11/4 11/11 11/18 11/25 12/2 1/2 1/2  1/2  19/28 8/31 9/7 9/21 9/28 10/5 10/12 10/19 11/2	LSU (Bar Auburn ( Georgia ( Northerr South Ca (3/NR) E Vanderbi Florida S Arkansas (SEC Ch Nebraska (Fiesta Bo G 13 13 13 15 16 16 17 18 18 18 18 18 18 18 18 18 18 18 18 18	ton Roug(Auburn) (Athens) n Illinois   n Ill	rille) (3/NR e) (3/21) JI (3/7) ABC (3/NR) AB (Gainesville Columbia) )	(R)	PT 558 Siteve	W W W W W W W W W W W W W W W W W W W	28-10 28-10 49-38 52-17 58-20 63-7 38-7 35-24 34-3 62-24 OP 263 urrier 55-21 62-14 35-29 65-0 42-7 56-13 51-10 47-7	
10/7 10/14 10/28 11/4 11/11 11/18 11/25 12/2 1/2 1/2  1/2  19/28 Natio SEC 0 8/31 9/7 9/21 9/28 10/5 10/12 11/2 11/2 11/9	LSU (Bar Auburn ( Georgia ( Northerr South Ca (3/NR) I Vanderbi Florida S Arkansas (SEC Ch Nebraska (Fiesta Be G 13 13 16 16 17 18 18 18 18 18 18 18 18 18 18 18 18 18	ton Roug(Auburn) (Athens) n Illinois (arolina (CESPN (N litt (Gaines) titte (Gaines) a (2/24) A nampions a (2/1) owl, Tem W 12  ampio ions stern Lou SportSouri e (Knoxv y (Gaines) (Fayetter tinesville) (Gainesvi Jacksonv ilt (Nashv	rille) (3/NR e) (3/21) JI (3/7) ABC (3/7) ABC (3/NR) AB (Gainesville Columbia) )	(R)	PT 558 Siteve	W W W W W W W W W W W W W W W W W W W	28-10 28-10 49-38 52-17 58-20 63-7 38-7 35-24 34-3 62-24 OP 263 urrier 55-21 62-14 35-29 65-0 42-7 56-13 51-10	
10/7 10/14 10/28 11/4 11/11 11/18 11/25 12/2 1/2  1/2  19/28 Natic SEC (8/31 9/7 9/21 9/28 10/5 10/12 10/19 11/2	LSU (Bar Auburn (Georgia (Northerr South Ca (3/NR) F Vanderbi Florida S Arkansas (SEC Ch Nebraska (Fiesta Be G 13 Champi Southwe Georgia (4/NR) S Tennesse Kentuck; CBS (R) Arkansas LSU (Ga Auburn (Georgia (Vanderbi South Ca Champi South C	ton Rouge (Auburn) (Athens) in Illinois (a arolina (Cespen (No. 1)) in Illinois (a arolina (Cespen (No. 1)) in Illinois (a arolina (Cespen (No. 1)) in Illinois (a arolina (Allandia (Cespen (No. 1)) in Illinois (a arolina (Cespen (No. 1)) in Illinois (Allandia (No. 1)) in Illinois (No. 1) i	rille) (3/NR re) (3/21) JI (3/7) ABC (3/7N ABC (3/NR) AB (Gainesville) Columbia) )sville) (3/N nesville) (4/N nesville)	(R)	PT 558	W W W W W W W W W W W W W W W W W W W	28-10 28-10 49-38 52-17 58-20 63-7 38-7 35-24 34-3 62-24 OP 263 urrier 55-21 62-14 35-29 65-0 42-7 56-13 51-10 47-7 28-21	
10/7 10/14 10/28 11/4 11/11 11/18 11/25 12/2 1/2 1/2  1/2  19/28 Natio SEC 0 8/31 9/7 9/21 9/28 10/5 10/12 11/2 11/2 11/9	LSU (Bar Auburn (Georgia (Northerr South Ca (3/NR) F Vanderbib Florida S Arkansas (SEC Ch Nebraska (Fiesta Be G 13 Suthers Southwee Georgia (4/NR) S Tennesse Kentuck; CBS (R) Arkansas LSU (Ga Auburn (Georgia (Vanderbib South Ca (1/NR) J South Ca (1/NR) J	ton Rouge (Auburn) (Athens) n Illinois in arolina (C ESPN (N illt (Gaine itate (Gaine itate (Gaine itate (Gaine itate) (Auburn) ions a (2/1) owl, Tem W 12  ampions ions stern Lou Southern SportSouth er (Knoxv y (Gaines y (Gaines y (Gaines itate) ions ions c (Fayettee innesville) (Gainesvi (Jacksonv illt (Nashy arolina (C P/ESPN)	rille) (3/NR e) (3/21) JI (3/7) ABC (3/7) ABC (3/NR) AB (Gainesville Columbia) )	(R)	PT 558 Siteve	W W W W W W W W W W W W W W W W W W W	28-10 28-10 49-38 52-17 58-20 63-7 38-7 35-24 34-3 62-24 OP 263 urrier 55-21 62-14 35-29 65-0 42-7 56-13 51-10 47-7	
10/7 10/14 10/28 11/4 11/11 11/18 11/25 12/2 1/2 1/2 1/2 1/2 1/2 1/2 1/2 1/2 1/	LSU (Bar Auburn ( Georgia ( Northerr South Ca (3/NR) E Vanderbi Florida S Arkansas (SEC Ch Nebraska (Fiesta B G 13 13 16 16 17 18 18 18 18 18 18 18 18 18 18 18 18 18	ton Rouge (Auburn) (Athens) n Illinois i arrolina (C ESPN (N filt (Gaine tate (Tall tate)	rille) (3/NR e) (3/21) JI (3/7) ABC (3/NR) AB (Gainesville) (3/NR) AB (Gainesville) (3/NR) AB (Gainesville) (3/NR) (3/NR) AB (Gainesville) (3/NR) (4/NR) (4/		PT 558 Siteve	W W W W W W W W W W W W W W W W W W W	28-10 28-10 49-38 52-17 58-20 63-7 38-7 35-24 34-3 62-24 <b>OP</b> 263 <b>urrier</b> 55-21 62-14 35-29 65-0 42-7 56-13 51-10 47-7 28-21 52-25	
10/7 10/14 10/28 11/4 11/11 11/18 11/25 12/2 1/2 1/2  19/28 Natic SEC (8/31 9/7 9/21 9/28 10/5 10/12 10/19 11/2 11/9 11/16	LSU (Bar Auburn (Georgia (Northerr South Ca (3/NR) F Vanderbi Florida S Arkansas (SEC Ch Nebraska (Fiesta Be G 13 )  Tannel Champi Southwe (Georgia (4/NR) S Tennesse Kentuck; CBS (R) Arkansas LSU (Ga Auburn (Georgia (1/NR) J Florida S Alabama (SEC Ch	ton Roug(Auburn) (Athens) a Illinois la arolina (CESPN (N ilt (Gaine it ate (Gaine it (Gaine it ate	rille) (3/NR e) (3/21) JI (3/7) ABC (3/NR) AB (Gainesville) (3/NR) AB (Gainesville) (3/NR) AB (Gainesville) (3/NR) (3/NR) AB (Gainesville) (3/NR) (4/NR) (4/NR) (1/NR) (1/NR) (1/12) HC (1/NR) (1/12) HC (1/16) (1/NR) (1/12) (1/16) (1/NR) (1/12) (1/NR)	(R)	PT 558 kiteve	W W W W W W W W W W W W W W W W W W W	28-10 28-10 49-38 52-17 58-20 63-7 38-7 35-24 34-3 62-24 OP 263 urrier 55-21 62-14 35-29 65-0 42-7 56-13 51-10 47-7 28-21 52-25 24-21 45-30	
10/7 10/14 10/28 11/4 11/11 11/18 11/25 12/2 1/2 1/2 1/2 1/2 1/2 1/2 1/2 1/2 1/	LSU (Bar Auburn (Georgia (Northerr South Ca (3/NR) Florida S Arkansas (SEC Ch Nebraska (Fiesta Be G 13    13    14    15    16    16    17    18    18    18    19    19    19    10	ton Roug(Auburn) (Athens) In Illinois In arolina (Cespyn (N) Illinois In Illinois	rille) (3/NR e) (3/21) JI (3/7) ABC (3/NR) AB (Gainesville Caolumbia) )	(R)	PT 558 kiteve	W W W W W W W W W W W W L L	28-10 28-10 49-38 52-17 58-20 63-7 38-7 35-24 34-3 62-24 OP 263 urrier 55-21 62-14 35-29 65-0 42-7 56-13 51-10 47-7 28-21 52-25 24-21	
10/7 10/14 10/28 11/4 11/11 11/18 11/25 12/2 1/2 1/2 1/2 1/2 1/2 1/2 1/2 1/2 1/	LSU (Bar Auburn (Georgia (Northerr South Ca (3/NR) Florida S Arkansas (SEC Ch Nebraska (Fiesta Be G 13    13    14    15    16    16    17    18    18    18    19    19    19    10	ton Roug(Auburn) (Athens) In Illinois In arolina (Cespyn (N) Illinois In Illinois	rille) (3/NR e) (3/21) JI (3/7) ABC (3/NR) AB (Gainesville) (3/NR) AB (Gainesville) (3/NR) AB (Gainesville) (3/NR) (3/NR) AB (Gainesville) (3/NR) (4/NR) (4/NR) (1/NR) (1/NR) (1/12) HC (1/NR) (1/12) HC (1/16) (1/NR) (1/12) (1/16) (1/NR) (1/12) (1/NR)	(R)	PT 558 kiteve	W W W W W W W W W W W W W W W W W W W	28-10 28-10 49-38 52-17 58-20 63-7 38-7 35-24 34-3 62-24 OP 263 urrier 55-21 62-14 35-29 65-0 42-7 56-13 51-10 47-7 28-21 52-25 24-21 45-30	
10/7 10/14 10/28 11/4 11/11 11/18 11/25 12/2 1/2 1/2 1/2 1/2 1/2 1/2 1/2 1/2 1/	LSU (Bar Auburn (Georgia (Northerr South Ca (3/NR) Florida S Arkansas (SEC Ch Nebraska (Fiesta Bonal Champi Southwe Georgia (4/NR) S Tennesse Kentucke CBS (R) Arkansas LSU (Ga Auburn (Georgia (Vanderbi South Ca (1/NR) J Florida S Alabama (SEC Ch Florida S (Sugar Bo (Sugar Bo)	ton Rouge (Auburn) (Athens) in Illinois in arolina (Cespen (N idit (Gaine itate (Gaines itate (Jall itate (Ja	rille) (3/NR re) (3/21) JI (3/7) ABC (3/7) ABC (3/NR) AB (Gainesville) (Gainesville) (3/NR) resville) (4/2) C resville) (1/NR) rille) (1/NR)	(R)	PT 558 Siteve	W W W W W W W W W W W W W W W W W W W	28-10 28-10 49-38 52-17 58-20 63-7 38-7 35-24 34-3 62-24 OP 263 urrier 55-21 62-14 35-29 65-0 42-7 56-13 51-10 47-7 28-21 52-25 24-21 45-30 52-20	

199	<b>97</b>	Stev	e Spurrier
8/30	Southern Mississippi (Gainesville)		
	(%2/NR) ESPN2 (N)		
9/6	Central Michigan (Gainesville) (%2		
9/20	Tennessee (Gainesville) (%3/4) CBS Kentucky (Lexington) (1/NR) CBS (		
9/27 10/4	Arkansas (Gainesville) (1/NR) ESP		
10/1	LSU (Baton Rouge) (1/14) ESPN (N		
10/18	Auburn (Auburn) (7/6) CBS (N)		
11/1	Georgia (Jacksonville) (6/14) CBS (	N)	. L 37-17
11/8	Vanderbilt (Gainesville) (13/NR) H		
11/15	South Carolina (Columbia) (12/NR		
11/22 1/1	Florida State (Gainesville) (10/2*) C Penn State (6/11) ABC (N)		
1/1	(Citrus Bowl, Orlando)		. w 21-0
	G W L T	P	Г ОР
_	12 10 2 0	43	0 203
	da was ranked #1 in the USA Today/ES a State was #1 in the USA Today/ESPN		
	<u> </u>	VIOII	
199	98	Stev	e Spurrier
9/5	The Citadel (Gainesville) (3/NR)		W 49-10
9/12	Northeast Louisiana (Gainesville)	,	W/ /2 10
9/19	(3/NR)		W 42-10 L 20-17(OT)
9/26	Kentucky (Gainesville) (8/25) CBS (		W 51-35
10/3	Alabama (Tuscaloosa) (8/NR) JP (R)		W 16-10
10/10	LSU (Gainesville) (6/11) ESPN (N)		W 22-10
10/17	Auburn (Gainesville) (5/NR) CBS (1		W 24-3
10/31	Georgia (Jacksonville) (5/11) CBS (1		W 38-7
11/7	Vanderbilt (Nashville) (5/NR)		W 45-13
11/14	South Carolina (Gainesville) (4/NR) HC JP (R)		W 33-14
11/21	Florida State (Tallahassee) (4/5) ABC (R)		L 23-12
1/2	Syracuse (Orange Bowl, Miami)		
	(7/18) ABC (N)		W 31-10
	<b>G W L T</b> 12 10 2 0	<b>P</b> 7	
	12 10 2 0		
100	10		
199		Stev	e Spurrier
9/4	Western Michigan (Gainesville) (4/N	Stev	e Spurrier W 55-26
9/4 9/11	Western Michigan (Gainesville) (4/N Central Florida (Gainesville) (4/NR)	Stev	e Spurrier W 55-26 W 58-27
9/4	Western Michigan (Gainesville) (4/N Central Florida (Gainesville) (4/NR) Tennessee (Gainesville) (4/2) CBS (F Kentucky (Lexington) (3/NR)	Stev	e Spurrier W 55-26 W 58-27 W 23-21
9/4 9/11 9/18 9/25	Western Michigan (Gainesville) (4/N Central Florida (Gainesville) (4/NR) Tennessee (Gainesville) (4/2) CBS (F Kentucky (Lexington) (3/NR) ESPN (N).	Stev	e Spurrier W 55-26 W 58-27 W 23-21 W 38-10
9/4 9/11 9/18 9/25 10/2	Western Michigan (Gainesville) (4/N Central Florida (Gainesville) (4/NR) Tennessee (Gainesville) (4/2) CBS (F Kentucky (Lexington) (3/NR) ESPN (N)	Stev	e Spurrier W 55-26 W 58-27 W 23-21 W 38-10 L 40-39(OT)
9/4 9/11 9/18 9/25 10/2 10/9	Western Michigan (Gainesville) (4/NR) Central Florida (Gainesville) (4/NR) Tennessee (Gainesville) (4/2) CBS (F Kentucky (Lexington) (3/NR) ESPN (N)	Stev	e Spurrier W 55-26 W 58-27 W 23-21 W 38-10 L 40-39(OT) W 31-10
9/4 9/11 9/18 9/25 10/2	Western Michigan (Gainesville) (4/N Central Florida (Gainesville) (4/NR) Tennessee (Gainesville) (4/2) CBS (F Kentucky (Lexington) (3/NR) ESPN (N)	Stev	e Spurrier W 55-26 W 58-27 W 23-21 W 38-10 L 40-39(OT) W 31-10
9/4 9/11 9/18 9/25 10/2 10/9 10/16	Western Michigan (Gainesville) (4/NR) Central Florida (Gainesville) (4/NR) Tennessee (Gainesville) (4/2) CBS (F Kentucky (Lexington) (3/NR) ESPN (N)	Stev	e Spurrier W 55-26 W 58-27 W 23-21 W 38-10 L 40-39(OT) W 31-10 W 32-14 W 30-14
9/4 9/11 9/18 9/25 10/2 10/9 10/16 10/30	Western Michigan (Gainesville) (4/NR) Central Florida (Gainesville) (4/NR) Tennessee (Gainesville) (4/2) CBS (F Kentucky (Lexington) (3/NR) ESPN (N). Alabama (Gainesville) (3/21) CBS (F LSU (Baton Rouge) (8/NR) CBS (N Auburn (Auburn) (7/NR) ESPN2 (F Georgia (Jacksonville) (5/10) CBS (F Vanderbilt (Gainesville) (5/10) CBS (F CBS (R) South Carolina (Columbia) (4/NR)	Stev	e Spurrier W 55-26 W 58-27 W 23-21 W 38-10 L 40-39(OT) W 31-10 W 30-14 W 13-6
9/4 9/11 9/18 9/25 10/2 10/9 10/16 10/30 11/6	Western Michigan (Gainesville) (4/NR) Central Florida (Gainesville) (4/NR) Tennessee (Gainesville) (4/2) CBS (F Kentucky (Lexington) (3/NR) ESPN (N) Alabama (Gainesville) (3/21) CBS (F LSU (Baton Rouge) (8/NR) CBS (N Auburn (Auburn) (7/NR) ESPN2 (F Georgia (Jacksonville) (5/10) CBS (F Vanderbilt (Gainesville) (5/NR) HC CBS (R). South Carolina (Columbia) (4/NR) JP (R) Florida State (Gainesville) (3/1)	Steven (NR)	e Spurrier W 55-26 W 58-27 W 23-21 W 38-10 L 40-39(OT) W 31-10 W 32-14 W 30-14 W 13-6 W 20-3
9/4 9/11 9/18 9/25 10/2 10/9 10/16 10/30 11/6	Western Michigan (Gainesville) (4/NR) Central Florida (Gainesville) (4/NR) Tennessee (Gainesville) (4/2) CBS (F Kentucky (Lexington) (3/NR) ESPN (N) Alabama (Gainesville) (3/21) CBS (F LSU (Baton Rouge) (8/NR) CBS (N Auburn (Auburn (7/NR) ESPN2 (F Georgia (Jacksonville) (5/10) CBS (F Vanderbilt (Gainesville) (5/NR) HC CBS (R) South Carolina (Columbia) (4/NR) JP (R)	Stev	e Spurrier W 55-26 W 58-27 W 23-21 W 38-10 L 40-39(OT) W 31-10 W 30-14 W 13-6
9/4 9/11 9/18 9/25 10/2 10/9 10/16 10/30 11/6 11/13 11/18	Western Michigan (Gainesville) (4/NR) Central Florida (Gainesville) (4/NR) Tennessee (Gainesville) (4/2) CBS (F Kentucky (Lexington) (3/NR) ESPN (N). Alabama (Gainesville) (3/21) CBS (F LSU (Baton Rouge) (8/NR) CBS (N Auburn (Auburn) (7/NR) ESPN2 (F Georgia (Jacksonville) (5/10) CBS (F Vanderbilt (Gainesville) (5/NR) HC CBS (R). South Carolina (Columbia) (4/NR) JP (R). Florida State (Gainesville) (3/1) CBS (N). Alabama (SEC Championship Gam (Atlanta) (5/7) ABC (N).	Steven (NR)	e Spurrier W 55-26 W 58-27 W 23-21 W 38-10 L 40-39(OT) W 31-10 W 32-14 W 30-14 W 13-6 W 20-3
9/4 9/11 9/18 9/25 10/2 10/9 10/16 10/30 11/6 11/13	Western Michigan (Gainesville) (4/NR) Central Florida (Gainesville) (4/NR) Tennessee (Gainesville) (4/2) CBS (F Kentucky (Lexington) (3/NR) ESPN (N). Alabama (Gainesville) (3/21) CBS (F LSU (Baton Rouge) (8/NR) CBS (N Auburn (Auburn) (7/NR) ESPN2 (F Georgia (Jacksonville) (5/10) CBS (F Vanderbilt (Gainesville) (5/NR) HC CBS (R). South Carolina (Columbia) (4/NR) JP (R). Florida State (Gainesville) (3/1) CBS (N). Alabama (SEC Championship Gam (Atlanta) (5/7) ABC (N). Michigan State (Citrus Bowl, Orlan	Steven (NR)	e Spurrier W 55-26 W 58-27 W 23-21 W 38-10 L 40-39(OT) W 31-10 W 32-14 W 30-14 W 13-6 W 20-3 L 30-23 L 34-7
9/4 9/11 9/18 9/25 10/2 10/9 10/16 10/30 11/6 11/13 11/18	Western Michigan (Gainesville) (4/NR) Central Florida (Gainesville) (4/NR) Tennessee (Gainesville) (4/2) CBS (F Kentucky (Lexington) (3/NR) ESPN (N). Alabama (Gainesville) (3/21) CBS (F LSU (Baton Rouge) (8/NR) CBS (N Auburn (Auburn) (7/NR) ESPN2 (F Georgia (Jacksonville) (5/10) CBS (F Vanderbilt (Gainesville) (5/NR) HC CBS (R). South Carolina (Columbia) (4/NR) JP (R). Florida State (Gainesville) (3/1) CBS (N). Alabama (SEC Championship Gam (Atlanta) (5/7) ABC (N).	Steven (NR)	e Spurrier W 55-26 W 58-27 W 23-21 W 38-10 L 40-39(OT) W 31-10 W 32-14 W 30-14 W 13-6 W 20-3 L 30-23 L 34-7 L 37-34
9/4 9/11 9/18 9/25 10/2 10/9 10/16 10/30 11/6 11/13 11/18	Western Michigan (Gainesville) (4/NR) Central Florida (Gainesville) (4/NR) Tennessee (Gainesville) (4/2) CBS (F Kentucky (Lexington) (3/NR) ESPN (N). Alabama (Gainesville) (3/21) CBS (F LSU (Baton Rouge) (8/NR) CBS (N Auburn (Auburn) (7/NR) ESPN2 (F Georgia (Jacksonville) (5/10) CBS (F Vanderbilt (Gainesville) (5/10) CBS (F Vanderbilt (Gainesville) (4/NR) JP (R) Florida State (Gainesville) (3/1) CBS (N). Alabama (SEC Championship Gam (Adanta) (5/7) ABC (N). Michigan State (Citrus Bowl, Orlan (10/9) ABC (N).	Steving (1) (1) (1) (1) (1) (1) (1) (1) (1) (1)	e Spurrier W 55-26 W 58-27 W 23-21 W 38-10 L 40-39(OT) W 31-10 W 31-14 W 30-14 W 30-14 L 30-23 L 30-23 L 34-7 L 37-34 C OP
9/4 9/11 9/18 9/25 10/2 10/9 10/16 10/30 11/6 11/13 11/18 12/4	Western Michigan (Gainesville) (4/NR) Central Florida (Gainesville) (4/NR) Tennessee (Gainesville) (4/2) CBS (F Kentucky (Lexington) (3/NR) ESPN (N).  Alabama (Gainesville) (3/21) CBS (F LSU (Baton Rouge) (8/NR) CBS (N Auburn (Auburn) (7/NR) ESPN2 (F Georgia (Jacksonville) (5/10) CBS (F Vanderbilt (Gainesville) (5/NR) HC CBS (R).  South Carolina (Columbia) (4/NR) JP (R).  Florida State (Gainesville) (3/1) CBS (N).  Alabama (SEC Championship Gam (Atlanta) (5/7) ABC (N).  Michigan State (Citrus Bowl, Orlan (10/9) ABC (N).  G W L T 13 9 4 0	Steve	E Spurrier  W 55-26 W 58-27 W 23-21  W 38-10 L 40-39(OT) W 31-10 W 32-14 W 30-14  W 13-6 W 20-3 L 30-23 L 34-7 L 37-34 T OP 3 272
9/4 9/11 9/18 9/25 10/2 10/9 10/16 10/30 11/6 11/13 11/18 12/4	Western Michigan (Gainesville) (4/NR) Central Florida (Gainesville) (4/NR) Tennessee (Gainesville) (4/2) CBS (F Kentucky (Lexington) (3/NR) ESPN (N).  Alabama (Gainesville) (3/21) CBS (F LSU (Baton Rouge) (8/NR) CBS (N Auburn (Auburn) (7/NR) ESPN2 (F Georgia (Jacksonville) (5/10) CBS (F Vanderbilt (Gainesville) (5/NR) HC CBS (R).  South Carolina (Columbia) (4/NR) JP (R).  Florida State (Gainesville) (3/1) CBS (N).  Alabama (SEC Championship Gam (Atlanta) (5/7) ABC (N).  Michigan State (Citrus Bowl, Orlan (10/9) ABC (N).  G W L T 13 9 4 0	Steve	e Spurrier W 55-26 W 58-27 W 23-21 W 38-10 L 40-39(OT) W 31-10 W 31-14 W 30-14 W 30-14 L 30-23 L 30-23 L 34-7 L 37-34 C OP
9/4 9/11 9/18 9/25 10/2 10/9 10/16 10/30 11/6 11/13 11/18 12/4	Western Michigan (Gainesville) (4/NR) Central Florida (Gainesville) (4/NR) Tennessee (Gainesville) (4/2) CBS (F Kentucky (Lexington) (3/NR) ESPN (N).  Alabama (Gainesville) (3/21) CBS (F LSU (Baton Rouge) (8/NR) CBS (R) Auburn (Auburn) (7/NR) ESPN2 (R Georgia (Jacksonville) (5/10) CBS (R) Vanderbilt (Gainesville) (5/NR) HC CBS (R) South Carolina (Columbia) (4/NR) JP (R).  Florida State (Gainesville) (3/1) CBS (N).  Alabama (SEC Championship Gam (Atlanta) (5/7) ABC (N).  Michigan State (Citrus Bowl, Orlan (10/9) ABC (N).  T 13 9 4 0	Steve   Stev	E Spurrier  W 55-26 W 58-27 W 23-21  W 38-10 L 40-39(OT) W 31-10 W 32-14 W 30-14  W 13-6 W 20-3 L 30-23 L 34-7 L 37-34 T OP 3 272
9/4 9/11 9/18 9/25 10/2 10/9 10/16 10/30 11/6 11/13 11/18 12/4 1/1 200 SEC 0 9/2 9/9	Western Michigan (Gainesville) (4/NR) Central Florida (Gainesville) (4/NR) Tennessee (Gainesville) (4/2) CBS (F Kentucky (Lexington) (3/NR) ESPN (N).  Alabama (Gainesville) (3/21) CBS (F LSU (Baton Rouge) (8/NR) CBS (N Auburn (Auburn) (7/NR) ESPN2 (F Georgia (Jacksonville) (5/10) CBS (F Vanderbilt (Gainesville) (5/10) CBS (F Vanderbilt (Gainesville) (5/NR) HC CBS (R).  South Carolina (Columbia) (4/NR) JP (R).  Alabama (SEC Championship Gam (Atlanta) (5/7) ABC (N).  Michigan State (Citrus Bowl, Orlan (10/9) ABC (N).  G W L T 13 9 4 0  Champions  Ball State (Gainesville) (9/NR).  Middle Tennessee (Gainesville) (8/NR)	Stevenson Steven	e Spurrier  W 55-26 W 58-27 W 23-21  W 38-10 L 40-39(OT) W 31-10 W 32-14 W 30-14  W 13-6  W 20-3 L 30-23 L 30-23 L 34-7 L 37-34 C OP 3 272 e Spurrier  W 40-19 W 55-0
9/4 9/11 9/18 9/125 10/2 10/9 10/16 11/13 11/18 12/4 1/1  200 SEC 0 9/9 9/16	Western Michigan (Gainesville) (4/NR) Central Florida (Gainesville) (4/NR) Tennessee (Gainesville) (4/2) CBS (F Kentucky (Lexington) (3/NR) ESPN (N).  Alabama (Gainesville) (3/21) CBS (F LSU (Baton Rouge) (8/NR) CBS (N Auburn (Auburn) (7/NR) ESPN2 (F Georgia (Jacksonville) (5/10) CBS (F Vanderbilt (Gainesville) (5/10) CBS (F Vanderbilt (Gainesville) (5/NR) HC CBS (R).  South Carolina (Columbia) (4/NR) JP (R).  Florida State (Gainesville) (3/1) CBS (N).  Alabama (SEC Championship Gam (Atlanta) (5/7) ABC (N).  Michigan State (Citrus Bowl, Orlan (10/9) ABC (N).  G W L T 13 9 4 0  Champions  Ball State (Gainesville) (9/NR).  Middle Tennessee (Gainesville) (8/N Tennessee (Knoxville) (6/11) CBS (1)	Stevion Stevio	e Spurrier  W 55-26 W 58-27 W 23-21  W 38-10 L 40-39(OT) W 31-10 W 32-14 W 30-14  W 13-6  W 20-3 L 30-23 L 34-7 L 37-34 T OP 3 272 e Spurrier  W 40-19 W 55-0 W 27-23
9/4 9/11 9/18 9/25 10/2 10/9 10/16 10/30 11/6 11/13 11/18 12/4 1/1 200 SEC 0 9/2 9/9	Western Michigan (Gainesville) (4/NR) Central Florida (Gainesville) (4/NR) Tennessee (Gainesville) (4/2) CBS (F Kentucky (Lexington) (3/NR) ESPN (N).  Alabama (Gainesville) (3/21) CBS (F LSU (Baton Rouge) (8/NR) CBS (N Auburn (Auburn) (7/NR) ESPN2 (F Georgia (Jacksonville) (5/10) CBS (F Vanderbilt (Gainesville) (5/10) CBS (F Vanderbilt (Gainesville) (5/NR) HC CBS (R).  South Carolina (Columbia) (4/NR) JP (R).  Alabama (SEC Championship Gam (Atlanta) (5/7) ABC (N).  Michigan State (Citrus Bowl, Orlan (10/9) ABC (N).  G W L T 13 9 4 0  Champions  Ball State (Gainesville) (9/NR).  Middle Tennessee (Gainesville) (8/NR)	Stev(NR)	e Spurrier  W 55-26 W 58-27 W 23-21  W 38-10 L 40-39(OT) W 31-10 W 32-14 W 30-14  W 13-6  W 20-3 L 30-23 L 30-23 L 34-7 L 37-34 C OP 3 272 e Spurrier  W 40-19 W 55-0
9/4 9/11 9/18 9/125 10/2 10/9 10/16 10/30 11/6 11/13 11/18 12/4 1/1 200 SEC 0 9/9 9/16 9/23	Western Michigan (Gainesville) (4/NR) Central Florida (Gainesville) (4/NR) Tennessee (Gainesville) (4/2) CBS (F Kentucky (Lexington) (3/NR) ESPN (N) Alabama (Gainesville) (3/21) CBS (F LSU (Baton Rouge) (8/NR) CBS (N Auburn (Auburn) (7/NR) ESPN2 (N Georgia (Jacksonville) (5/10) CBS (N Vanderbilt (Gainesville) (5/10) CBS (N South Carolina (Columbia) (4/NR) JP (R) Florida State (Gainesville) (3/1) CBS (N) Alabama (SEC Championship Gam (Atlanta) (5/7) ABC (N) Michigan State (Citrus Bowl, Orlan (10/9) ABC (N) G W L T 13 9 4 0  Champions Ball State (Gainesville) (9/NR) Middle Tennessee (Gainesville) (8/N Tennessee (Knoxville) (6/11) CBS (I Kentucky (Gainesville) (3/NR) CBS Mississippi State (Starkville) (3/NR) CBS	Steven	e Spurrier  W 55-26 W 58-27 W 23-21  W 38-10 L 40-39(OT) W 31-10 W 32-14 W 30-14  W 13-6 W 20-3 L 30-23 L 34-7 L 37-34 T OP 3 272 e Spurrier  W 40-19 W 55-0 W 27-23 W 59-31 L 47-35
9/4 9/11 9/18 9/25 10/2 10/9 10/16 10/30 11/6 11/13 11/18 12/4 1/1 200 9/2 9/9 9/16 9/23 9/30 10/7	Western Michigan (Gainesville) (4/NR) Central Florida (Gainesville) (4/NR) Tennessee (Gainesville) (4/2) CBS (F Kentucky (Lexington) (3/NR) ESPN (N) Alabama (Gainesville) (3/21) CBS (F LSU (Baton Rouge) (8/NR) CBS (N Auburn (Aubum) (7/NR) ESPN2 (N Georgia (Jacksonville) (5/10) CBS (N Vanderbilt (Gainesville) (5/10) CBS (N South Carolina (Columbia) (4/NR) JP (R) Florida State (Gainesville) (3/1) CBS (N) Alabama (SEC Championship Gam (Atlanta) (5/7) ABC (N) Michigan State (Citrus Bowl, Orlan (10/9) ABC (N) GWL T 13 9 4 0  Champions Ball State (Gainesville) (9/NR) Middle Tennessee (Gainesville) (8/N Tennessee (Knoxville) (6/11) CBS (I Kentucky (Gainesville) (3/NR) CBS Mississippi State (Starkville) (3/NR) CBS (R) LSU (Gainesville) (12/NR) JP (R) LSU (Gainesville) (12/NR) JP (R)	Steven (R)	E Spurrier  W 55-26 W 58-27 W 23-21  W 38-10 L 40-39(OT) W 31-10 W 32-14 W 30-14  W 13-6  W 20-3 L 30-23 L 34-7 L 37-34 C OP 3 272 E Spurrier  W 40-19 W 55-0 W 27-23 W 59-31 L 47-35 W 41-9
9/4 9/11 9/18 9/125 10/2 10/9 10/16 10/30 11/6 11/13 11/18 12/4 1/1  220 SEC 0 9/2 9/9 9/16 9/23 9/30 10/7 10/14	Western Michigan (Gainesville) (4/NR) Central Florida (Gainesville) (4/NR) Tennessee (Gainesville) (4/2) CBS (F Kentucky (Lexington) (3/NR) ESPN (N).  Alabama (Gainesville) (3/21) CBS (F LSU (Baton Rouge) (8/NR) CBS (N Auburn (Auburn) (7/NR) ESPN2 (F Georgia (Jacksonville) (5/10) CBS (F Vanderbilt (Gainesville) (5/10) CBS (F Vanderbilt (Gainesville) (5/NR) HC CBS (R).  South Carolina (Columbia) (4/NR) JP (R).  Alabama (SEC Championship Gam (Atlanta) (5/7) ABC (N).  Michigan State (Citrus Bowl, Orlan (10/9) ABC (N).  G W L T 13 9 4 0  Champions  Ball State (Gainesville) (9/NR).  Middle Tennessee (Gainesville) (8/N Tennessee (Knoxville) (6/11) CBS (R Kentucky (Gainesville) (3/NR) CBS Mississippi State (Starkville) (3/NR) CBS (R).  LSU (Gainesville) (12/NR) JP (R).  Auburn (Gainesville) (10/19) CBS (10/10) CBS (10	Stevens	E Spurrier  W 55-26 W 58-27 W 23-21  W 38-10 L 40-39(OT) W 31-10 W 32-14 W 30-14  W 13-6  W 20-3 L 30-23 L 34-7 L 37-34 T OP 3 272 E Spurrier  W 40-19 W 55-0 W 27-23 W 59-31 L 47-35 W 41-9 W 38-7
9/4 9/11 9/18 9/125 10/2 10/9 10/16 10/30 11/6 11/13 11/18 12/4 1/1   2200 SEC 0 9/2 9/9 9/16 9/23 9/30 10/7 10/14 10/28	Western Michigan (Gainesville) (4/NR) Central Florida (Gainesville) (4/NR) Tennessee (Gainesville) (4/2) CBS (F Kentucky (Lexington) (3/NR) ESPN (N).  Alabama (Gainesville) (3/21) CBS (F LSU (Baton Rouge) (8/NR) CBS (N Auburn (Auburn) (7/NR) ESPN2 (F Georgia (Jacksonville) (5/10) CBS (F Vanderbilt (Gainesville) (5/10) CBS (F Vanderbilt (Gainesville) (5/NR) HC CBS (R).  South Carolina (Columbia) (4/NR) JP (R).  Alabama (SEC Championship Gam (Atlanta) (5/7) ABC (N).  Michigan State (Citrus Bowl, Orlan (10/9) ABC (N).  G W L T 13 9 4 0  Champions  Ball State (Gainesville) (9/NR).  Middle Tennessee (Gainesville) (8/NR Tennessee (Knoxville) (6/11) CBS (R Kentucky (Gainesville) (3/NR) CBS Mississippi State (Starkville) (3/NR) CBS (R).  LSU (Gainesville) (12/NR) JP (R).  Auburn (Gainesville) (10/19) CBS (Georgia (Jacksonville) (8/13) CBS (Georgia (Jacksonville) (8/13) CBS (G	Stevens	E Spurrier  W 55-26 W 58-27 W 23-21  W 38-10 L 40-39(OT) W 31-10 W 32-14 W 30-14  W 13-6  W 20-3 L 30-23 L 34-7 L 37-34 T OP 3 272 E Spurrier  W 40-19 W 55-0 W 27-23 W 59-31 L 47-35 W 41-9 W 38-7 W 34-23
9/4 9/11 9/18 9/125 10/2 10/9 10/16 10/30 11/6 11/13 11/18 12/4 1/1  220 SEC 0 9/2 9/9 9/16 9/23 9/30 10/7 10/14	Western Michigan (Gainesville) (4/NR) Central Florida (Gainesville) (4/NR) Tennessee (Gainesville) (4/2) CBS (F Kentucky (Lexington) (3/NR) ESPN (N).  Alabama (Gainesville) (3/21) CBS (F LSU (Baton Rouge) (8/NR) CBS (N Auburn (Auburn) (7/NR) ESPN2 (F Georgia (Jacksonville) (5/10) CBS (F Vanderbilt (Gainesville) (5/10) CBS (F Vanderbilt (Gainesville) (5/NR) HC CBS (R).  South Carolina (Columbia) (4/NR) JP (R).  Alabama (SEC Championship Gam (Atlanta) (5/7) ABC (N).  Michigan State (Citrus Bowl, Orlan (10/9) ABC (N).  G W L T 13 9 4 0  Champions  Ball State (Gainesville) (9/NR).  Middle Tennessee (Gainesville) (8/N Tennessee (Knoxville) (6/11) CBS (R Kentucky (Gainesville) (3/NR) CBS Mississippi State (Starkville) (3/NR) CBS (R).  LSU (Gainesville) (12/NR) JP (R).  Auburn (Gainesville) (10/19) CBS (10/10) CBS (10	Stevens	E Spurrier  W 55-26 W 58-27 W 23-21  W 38-10 L 40-39(OT) W 31-10 W 32-14 W 30-14  W 13-6  W 20-3 L 30-23 L 34-7 L 37-34 T OP 3 272 E Spurrier  W 40-19 W 55-0 W 27-23 W 59-31 L 47-35 W 41-9 W 38-7

11/18 12/2	Auburn (	SEC Cha	ahassee) (4 ampionship ABC (N)	Game)		30-7 28-6
1/2			vl, New Or		w	20-0
	(7/2) AB	BC (N)				37-20
	G	W	L	T	PT	OP
	13	10	3	0	468	273
200					Steve	Spurrier
9/1			rille) (1/NF		11/7	(0.1/
0.10						49-14
9/8			e (Gainesvi			55-6
9/22 9/29			ton) (2/NF Gainesville		W	44-10
3123			·····		W	52-0
10/6			e) (2/18) C			44-15
10/0			(1/NR) ES			23-20
10/13			rille) (6/15)			24-10
11/3	-	-	sville) (4/N		w	24-10
11/3					W	71-13
11/10	-		Columbia) (		**	/1-13
11/10					W	54-17
11/17			nesville) (4			37-13
12/1			wille) (2/5)			34-32
1/2			, Orange B		L	J-1-J2
1/2			, Orange D		W	56-23
	G	W	L	Т	PT	OP
	12	10	2	0	538	178
200	<b>]2</b>				R	on Zook
		ninesville	(6/NR)			on Zook
8/31	UAB (Ga		) (6/NR) .		W	51-3
8/31 9/7	UAB (Ga Miami (C	Gainesvill	le) (6/1) CI	3S (N)	W	51-3 41-16
8/31 9/7 9/14	UAB (Ga Miami (C Ohio (Ga	Gainesvill ainesville	le) (6/1) CI ) (12/NR)	3S (N)	W L W	51-3 41-16 34-6
8/31 9/7 9/14 9/21	UAB (Ga Miami (C Ohio (Ga Tennesse	Gainesville ainesville e (Knoxv	le) (6/1) CI ) (12/NR) ille) (10/4)	BS (N) CBS (N)	W L W	51-3 41-16 34-6 30-13
8/31 9/7 9/14 9/21 9/28	UAB (Ga Miami (C Ohio (Ga Tennesse Kentucky	Gainesville ainesville e (Knoxv y (Gaines	le) (6/1) CI ) (12/NR) ille) (10/4) ville) (7/NI	SS (N) CBS (N) R) CBS (N	W L W W	51-3 41-16 34-6 30-13 41-34
8/31 9/7 9/14 9/21 9/28 10/5	UAB (Ga Miami (C Ohio (Ga Tennesse Kentucky Ole Miss	Gainesville ainesville e (Knoxv y (Gaines (Oxford	le) (6/1) CI ) (12/NR) ille) (10/4) ville) (7/NI ) (6/NR) C	SS (N) CBS (N) R) CBS (N CBS (R)	W L W W W	51-3 41-16 34-6 30-13 41-34 17-14
8/31 9/7 9/14 9/21 9/28 10/5 10/12	UAB (Ga Miami (C Ohio (Ga Tennesse Kentucky Ole Miss LSU (Ga	Gainesville ainesville e (Knoxv y (Gaines (Oxford inesville)	le) (6/1) CI ) (12/NR) ille) (10/4) ville) (7/NI ) (6/NR) C (16/18) ES	SS (N) CBS (N) R) CBS (N EBS (R) SPN (N).	W L W W W	51-3 41-16 34-6 30-13 41-34
8/31 9/7 9/14 9/21 9/28 10/5	UAB (Ga Miami (G Ohio (Ga Tennesse Kentucky Ole Miss LSU (Ga Auburn (	Gainesville ainesville e (Knoxv y (Gaines (Oxford inesville) Gainesvi	le) (6/1) CI ) (12/NR) ille) (10/4) ville) (7/NI ) (6/NR) C (16/18) E (16/NR) NR/N	SS (N) CBS (N) R) CBS (N) CBS (R) CBS (R) CBS (R) CBS (R) CBS (R)	W L W W W L L	51-3 41-16 34-6 30-13 41-34 17-14 36-7
8/31 9/7 9/14 9/21 9/28 10/5 10/12 10/19	UAB (Ga Miami (C Ohio (Ga Tennesse Kentucky Ole Miss LSU (Ga Auburn ( ESPN (N	Gainesville ainesville e (Knoxv y (Gaines (Oxford inesville) (Gainesvi	le) (6/1) CI ) (12/NR) ille) (10/4) ville) (7/NI ) (6/NR) C (16/18) ES lle) (NR/N	CBS (N) CBS (N) R) CBS (N CBS (N) C	W L W W W L L	51-3 41-16 34-6 30-13 41-34 17-14
8/31 9/7 9/14 9/21 9/28 10/5 10/12	UAB (Ga Miami (Co Ohio (Ga Tennesse Kentucky Ole Miss LSU (Ga Auburn ( ESPN (N Georgia (	Gainesville ainesville e (Knoxv y (Gaines (Oxford inesville) (Gainesvi V) (Jacksonv	le) (6/1) CI ) (12/NR) ille) (10/4) ville) (7/NI ) (6/NR) C (16/18) ES lle) (NR/N	SS (N)  CBS (N)  R) CBS (N)  CBS (R)	W L W W L L L	51-3 41-16 34-6 30-13 41-34 17-14 36-7 30-23(OT)
8/31 9/7 9/14 9/21 9/28 10/5 10/12 10/19	UAB (Ga Miami (C Ohio (Ga Tennesse Kentucky Ole Miss LSU (Ga Auburn ( ESPN (N Georgia (	Gainesville ainesville e (Knoxv y (Gaines (Oxford inesville) (Gainesvi V) (Jacksonv V)	le) (6/1) CI (12/NR) (112/NR) (ille) (10/4) ville) (7/NI (16/NR) C (16/18) ES (16/18) ES (16/18) ES (16/18) ES	3S (N) CBS	W W W W L L W	51-3 41-16 34-6 30-13 41-34 17-14 36-7
8/31 9/7 9/14 9/21 9/28 10/5 10/12 10/19	UAB (Ga Miami (G Ohio (Ga Tennesse Kentucky Ole Miss LSU (Ga Auburn ( ESPN (N Georgia I ESPN (N Vanderbi	Gainesville ainesville e (Knoxv y (Gaines (Oxford innesville) (Gainesvill) (Jacksonv J) (Jacksonv J)	le) (6/1) CI ) (12/NR) ille) (10/4) ville) (7/NI ) (6/NR) C (16/18) ES lle) (NR/N	3S (N)	W W W L L L W W L L W	51-3 41-16 34-6 30-13 41-34 17-14 36-7 30-23(OT) 20-13
8/31 9/7 9/14 9/21 9/28 10/5 10/12 10/19 11/2	UAB (Ga Miami (C Ohio (Ga Tennesse Kentucky Ole Miss LSU (Ga Auburn ( ESPN (N Georgia ( ESPN (N Vanderbi S. Carolii	Gainesville ainesville e (Knoxv y (Gaines (Oxford inesville) (Gainesville) (Jacksonv J) It (Nashv na (Gainesvina (Gainesh	le) (6/1) CI (12/NR) (112/NR) (110/4) (110/4) (110/4) (110/4) (110/4) (110/18) (110/	3S (N)	W W W L L L W W L L W	51-3 41-16 34-6 30-13 41-34 17-14 36-7 30-23(OT) 20-13 21-17
8/31 9/7 9/14 9/21 9/28 10/5 10/12 10/19 11/2	UAB (Ga Miami (C Ohio (Ga Tennesse Kentucky Ole Miss LSU (Ga Auburn ( ESPN (N Georgia ( ESPN (N Vanderbi S. Caroli Florida S	Gainesville ainesville e (Knoxv y (Gaines (Oxford inesville) (Gainesvill) (Jacksonv V) (Jacksonv	le) (6/1) CI (12/NR) (112/NR) (118) (10/4) ville) (7/NI) (16/NR) C (16/18) E Ille) (NR/N  ville) (NR/S	CBS (N)	W W W W W W L L W W W W W W W	51-3 41-16 34-6 30-13 41-34 17-14 36-7 30-23(OT) 20-13 21-17
8/31 9/7 9/14 9/21 9/28 10/5 10/12 10/19 11/2	UAB (Ga Miami (C Ohio (Ga Tennesse Kentucky Ole Miss LSU (Ga Auburn ( ESPN (N Georgia ( ESPN (N Vanderbi S. Caroli Florida S ABC (R)	Gainesville ainesville e (Knoxv y (Gaines (Oxford inesville) Gainesvi J) (Jacksonv J) ilt (Nashv na (Gainetate (Tall	le) (6/1) CI (12/NR) (112/NR) (114) (10/4) (114) (10/4) (114) (10/4) (114) (10/4) (114) (114) (114) (114) (114) (114) (114) (114) (114) (114) (114) (114) (114) (114) (114) (1	CBS (N)	W W W W W W L L W W W W W W W	51-3 41-16 34-6 30-13 41-34 17-14 36-7 30-23(OT) 20-13 21-17 28-7
8/31 9/7 9/14 9/21 9/28 10/12 10/19 11/2 11/9 11/16 11/30	UAB (Ga Miami (( Ohio (Ga Tennesse Kentucky Ole Miss LSU (Ga Auburn ( ESPN (N Georgia ( ESPN (N Vanderbi) S. Caroli Florida S ABC (R)	Gainesville ainesville e (Knoxw y (Gaines (Oxford inesville) Gainesvi I) (Jacksonw I) (Jacksonw I) (Jacksonw I)	le) (6/1) CI ) (12/NR) ille) (10/4) ville) (7/NI) ) (6/NR) C (16/18) E3 lle) (NR/N rille) (23/N esville) (20/ ahassee) (1	SS (N) CBS (N) R) CBS (N) RS CBS (N) CBS (	W L W L W W L W W L L W W W W W W W W W	51-3 41-16 34-6 30-13 41-34 17-14 36-7 30-23(OT) 20-13 21-17 28-7
8/31 9/7 9/14 9/21 9/28 10/12 10/19 11/2 11/9 11/16 11/30	UAB (Ga Miami (C Ohio (Ga Tennesse Kentucky Ole Miss LSU (Ga Auburn ( ESPN (N Vanderbi S. Caroli: Florida S ABC (R) Michigar (15/12) I	Gainesville ainesville e (Knoxv y (Gaines (Oxford inesville) (Gainesville) (Jacksonv l) Lilt (Nashv na (Gaine tate (Tall Lilt (Outba	le) (6/1) CI ) (12/NR) ille) (10/4) ville) (10/4) ville) (7/NI) (6/NR) C (16/18) E: lle) (NR/N ville) (23/N cystille) (20/ ahassee) (1: ck Bowl Ta )	CBS (N)	W L W L L W W L L W W L L W	51-3 41-16 34-6 30-13 41-34 17-14 36-7 30-23(OT) 20-13 21-17 28-7 31-14
8/31 9/7 9/14 9/21 9/28 10/12 10/19 11/2 11/9 11/16 11/30	UAB (Ga Miami (C Ohio (Ga Tennesse Kentucky Ole Miss LSU (Ga Auburn ( ESPN (N Vanderbi S. Caroli: Florida S ABC (R) Michigar (15/12) I	Gainesville ainesville e (Knoxv y (Gaines (Oxford inesville) (Gainesville) (Jacksonv l) Lilt (Nashv na (Gaine tate (Tall Lilt (Outba	le) (6/1) CI ) (12/NR) ille) (10/4) ville) (7/NI) ) (6/NR) C (16/18) E3 lle) (NR/N rille) (23/N esville) (20/ ahassee) (1	CBS (N)	W L W L L W W L L W W L L W	51-3 41-16 34-6 30-13 41-34 17-14 36-7 30-23(OT) 20-13 21-17 28-7 31-14 38-30
8/31 9/7 9/14 9/21 9/28 10/12 10/19 11/2 11/9 11/16 11/30	UAB (Ga Miami (( Ohio (Ga Tennesse Kentucky Ole Miss LSU (Ga Auburn ( ESPN (N Georgia ( ESPN (N Vanderbi) S. Caroli Florida S ABC (R) Michigar (15/12) I	Gainesville ainesville e (Knoxv y (Gaines (Oxford inesville) (Gainesville) (Gainesville) (Jacksonv I) Lilt (Nashv na (Gaine tate (Tall Lilt Outbae ESPN (N W	le) (6/1) CI ) (12/NR) ille) (10/4) ville) (10/4) ville) (7/NI) (6/NR) C (16/18) E ille) (NR/N ville) (NR/S esville) (20/ ahassee) (1: ck Bowl Ta )	3S (N) CBS (N) CBS (N) CBS (N) SPN (CBS (R) SPN (N) (R) (NR) T	W L W L L W L L W W L W W W L W	51-3 41-16 34-6 30-13 41-34 17-14 36-7 30-23(OT) 20-13 21-17 28-7 31-14 38-30 <b>OP</b>
8/31 9/7 9/14 9/21 9/28 10/12 10/19 11/2 11/9 11/16 11/30	UAB (Ga Miami (( Ohio (Ga Tennesse Kentucky Ole Miss LSU (Ga Auburn ( ESPN (N Georgia ( ESPN (N Vanderbi) S. Caroli Florida S ABC (R) Michigar (15/12) I	Gainesville ainesville e (Knoxv y (Gaines (Oxford inesville) (Gainesville) (Gainesville) (Jacksonv I) Lilt (Nashv na (Gaine tate (Tall Lilt Outbae ESPN (N W	le) (6/1) CI ) (12/NR) ille) (10/4) ville) (10/4) ville) (7/NI) (6/NR) C (16/18) E ille) (NR/N ville) (NR/S esville) (20/ ahassee) (1: ck Bowl Ta )	3S (N) CBS (N) CBS (N) CBS (N) SPN (CBS (R) SPN (N) (R) (NR) T	W L W L L W L L W W L W W W L W	51-3 41-16 34-6 30-13 41-34 17-14 36-7 30-23(OT) 20-13 21-17 28-7 31-14 38-30 <b>OP</b>
8/31 9/7 9/14 9/21 9/28 10/5 10/12 10/19 11/2 11/9 11/16 11/30	UAB (Ga Miami (Cohio (Ga Tennesse Kentucky Ole Miss LSU (Ga Auburn (ESPN (N Georgia (ESPN (N Vanderbi) S. Caroli Florida S ABC (R) Michigar (15/12) I G	Gainesville e (Knoxv y (Gaines (Oxford inesville) (Gainesville) (Gainesville) (Jacksomv V)  It (Nashnan (Gainette (Tall tate (Tall W  8	le) (6/1) CI ) (12/NR) ille) (10/4) ville) (7/NI) ille) (7/NI) (6/NR) C (16/18) E ille) (NR/N rille) (23/N esville) (20/ ahassee) (1: ck Bowl Ta )	3S (N) CBS	W L W L L W L L W W L W W L W	51-3 41-16 34-6 30-13 41-34 17-14 36-7 30-23(OT) 20-13 21-17 28-7 31-14 38-30 <b>OP</b> 27
8/31 9/7 9/14 9/21 9/28 10/5 10/12 10/19 11/2 11/9 11/16 11/30	UAB (Ga Miami (Cohio (Ga Tennesse Kentucky Ole Miss LSU (Ga Auburn (ESPN (N Georgia (ESPN (N Vanderbi) S. Caroli Florida S ABC (R) Michigar (15/12) I G	Gainesville e (Knoxv y (Gaines (Oxford inesville) (Gainesville) (Gainesville) (Jacksomv V)  It (Nash tate (Tall  Tall  Tall  W  8	le) (6/1) CI ) (12/NR) ille) (10/4) ville) (7/NI) ille) (7/NI) (6/NR) C (16/18) E ille) (NR/N rille) (23/N esville) (20/ ahassee) (1: ck Bowl Ta )	3S (N) CBS	W L W L L W L L W W L W W L W	51-3 41-16 34-6 30-13 41-34 17-14 36-7 30-23(OT) 20-13 21-17 28-7 31-14 38-30 <b>OP</b> 27
8/31 9/7 9/14 9/21 9/28 10/5 10/12 10/19 11/2 11/9 11/16 11/30	UAB (Ga Miami (Cohio (Ga Tennesse Kentucky Ole Miss LSU (Ga Auburn (ESPN (N Georgia (ESPN (N Vanderbi) S. Caroli Florida S ABC (R) Michigar (15/12) I G	Gainesville e (Knoxv y (Gaines (Oxford inesville) (Gainesville) (Gainesville) (Jacksomv V)  It (Nash tate (Tall  Tall  Tall  W  8	le) (6/1) CI ) (12/NR) ille) (10/4) ville) (7/NI) ille) (7/NI) (6/NR) C (16/18) E ille) (NR/N rille) (23/N esville) (20/ ahassee) (1: ck Bowl Ta )	3S (N) CBS	W L W L L W L L W W L W W L W	51-3 41-16 34-6 30-13 41-34 17-14 36-7 30-23(OT) 20-13 21-17 28-7 31-14 38-30 <b>OP</b> 27
8/31 9/7 9/14 9/21 9/28 10/5 10/12 10/19 11/2 11/9 11/16 11/30	UAB (Ga Miami (Cohio (Ga Tennesse Kentucky Ole Miss LSU (Ga Auburn (ESPN (N Georgia (ESPN (N Vanderbi) S. Caroli Florida S ABC (R) Michigar (15/12) I G	Gainesville e (Knoxv y (Gaines (Oxford inesville) (Gainesville) (Gainesville) (Jacksomv V)  It (Nash tate (Tall  Tall  Tall  W  8	le) (6/1) CI ) (12/NR) ille) (10/4) ville) (7/NI) ille) (7/NI) (6/NR) C (16/18) E ille) (NR/N rille) (23/N esville) (20/ ahassee) (1: ck Bowl Ta )	3S (N) CBS	W L W L L W L L W W L W W L W	51-3 41-16 34-6 30-13 41-34 17-14 36-7 30-23(OT) 20-13 21-17 28-7 31-14 38-30 <b>OP</b> 27
8/31 9/7 9/14 9/21 9/28 10/5 10/12 10/19 11/2 11/9 11/16 11/30	UAB (Ga Miami (Cohio (Ga Tennesse Kentucky Ole Miss LSU (Ga Auburn (ESPN (N Georgia (ESPN (N Vanderbi) S. Caroli Florida S ABC (R) Michigar (15/12) I G	Gainesville e (Knoxv y (Gaines (Oxford inesville) (Gainesville) (Gainesville) (Jacksomv V)  It (Nash tate (Tall  Tall  Tall  W  8	le) (6/1) CI ) (12/NR) ille) (10/4) ville) (7/NI) ille) (7/NI) (6/NR) C (16/18) E ille) (NR/N rille) (23/N esville) (20/ ahassee) (1: ck Bowl Ta )	3S (N) CBS	W L W L L W L L W W L W W L W	51-3 41-16 34-6 30-13 41-34 17-14 36-7 30-23(OT) 20-13 21-17 28-7 31-14 38-30 <b>OP</b>

### **GAMES** RECORD CBS 62-25 ABC 36-37-2 **ESPN** 27-24 Raycom Sports 38 (Formerly Lincoln-Financial/Jefferson-Pilot) 34-4 TBS 9-6-1 NBC 3-1 FOX 3-0 Mizlou SEC Network 3-0 PPV 1-0 Sun Sports/FSN SportSouth 1-0 1-0 TOTALS 283 181-99-3

200	03	Ron Zook	2006	Urbai	n Meyer	2009	9	Į	Jrba	n Meyer
8/30	San Jose State (Gainesville) (NR/NR)	W 65-3	National Champions			9/5 (	Charleston Southern (Gaine	esville)		
9/6	Miami (Miami) (21/3) ABC (R)	L 38-33	SEC Champions			(	1/NR) Sun/FSN		W	62-3
9/13	Florida A&M (Gainesville) (19/NR)	W 63-3	9/2 Southern Miss. (Gain	nesville) (7/NR) W	34-7	9/12 T	Troy (Gainesville) (1/NR)			
9/20	Tennessee (Gainesville) (17/12)		9/9 UCF (Gainesville) (7	/NR) W			SEC Network		W	56-6
	CBS (R)	L 24-10		(7/13) CBS (N) W	21-20		Tennessee (Gainesville) (1/N	,		
9/27	Kentucky (Lexington)(25/NR) JP (R)	W 24-21	9/23 Kentucky (Gainesvil	e) (5/NR)			CBS (N)		W	23-13
10/4	Ole Miss (Gainesville) (24/NR) JP (R)	L 20-17		W	26-7		Kentucky (Lexington) (1/N			· -
10/11	LSU (Baton Rouge) (NR/6) CBS (N)	W 19-7	9/30 Alabama (Gainesville				ESPN2 (N)			
10/18	Arkansas (Fayetteville) (NR/11)			W			LSU (Baton Rouge) (1/4) C		W	13-3
	CBS (R)	W 33-28		(9) CBS (N) W	-5		Arkansas (Gainesville) (1/N		107	22.20
11/1	Georgia (Jacksonville) (23/4)			(11) ESPN (N) L			CBS (N)		w	25-20
	CBS (R)	W 16-13	10/28 Georgia (Jacksonville				ESPN (N)		<b>W</b> /	20 10
11/8	Vanderbilt (Gainesville) (17/NR)			W			Georgia (Jacksonville) (1/N		w	23-13
	HC JP (R)	W 35-17	11/4 Vanderbilt (Nashville 11/11 South Carolina (Gair	e) (7/NR) LF (R) W	23-19		CBS (N)		W	41-17
11/15	S. Carolina (Columbia) (15/NR) JP (R)	W 24-22		W	17-16		Vanderbilt (Gainesville) (1/			/
11/30	Florida State (Gainesville) (11/9) CBS (N)	L 38-34		ninesville) (3/NR) W	1/ 10		ESPN2 (N)		W	27-3
1/1	Iowa (Outback Bowl, Tampa)		11/25 Florida State (Tallaha				South Carolina (Columbia)			
	(17/13) ESPN (N)	L 37-17		W	21-14		CBS (N)		W	24-14
	G W L T	PT OP	12/2 Arkansas (SEC Chan			11/21 F	FIU (Gainesville) (1/NR) P	PV	W	62-3
	13 8 5 0 3	390 271		V)	38-28	11/28 F	Florida State (Gainesville) (	1/NR)		
004	-		1/8 Ohio State (BCS Ch			(	CBS (N)		W	37-10
200	Ron Zook (first	11 games)		(N) W	41-14		Alabama (SEC Championsl			
	Charlie Strong (g		G W	L T PT	OP		Game, Atlanta) (1/2) CBS (		L	32-13
0/11	Eastern Michigan (Gainesville)	12 Omj/	14 13	1 0 416			Cincinnati (Sugar Bowl, Ne		_	
9/11	(11/NR)	W 49-10					(5/4) FOX (N)			
9/18	Tennessee (Knoxville) (11/13)	w 1/-1U	2007	Urbai	n Meyer		G W L	T	PT	OP
<i>)</i> /10	ESPN (N)	I 30-28	9/1 Western Kentucky (C	Gainesville) (6/NR)			14 13 1	0	502	174
9/25	Kentucky (Gainesville (16/NR)	L 30-20	•	W	49-3	2010	n	- 1	Irha	n Meyer
J, 2J	ESPN2 (R)	W 20-3	9/8 Troy (Gainesville) (4	NR) W	59-31				JIDa	i ivieyei
10/2	Arkansas (Gainesville) (16/NR)	= 0	9/15 Tennessee (Gainesvil	le) (5/22) CBS (N) W	59-20		Miami University (Gainesvi		****	2/12
	CBS (N)	W 45-30	9/22 Ole Miss (Oxford) (3	/NR) LFS (R) W	30-24		ESPN (N)			
10/9	LSU (Gainesville) (12/24) ESPN (N)		9/29 Auburn (Gainesville)	(4/NR) ESPN (N) L	20-1/		JSF (Gainesville) (8/NR) S			
10/16	Middle Tenn. State (Gainesville)		10/6 LSU (Baton Rouge)	(9/1) CBS (N) L	20-24		Tennessee (Knoxville) (10/N		. w	31-1/
	(22/NR)	W 52-16	10/20 Kentucky (Lexingtor	) (14/8) CBS (N) W	45-37		Kentucky (Gainesville) (9/N		W/	/O 1/
10/23	Mississippi State (Starkville)			) (9/20) CBS (N) L	42-30		ESPNU (N)			
	(19/NR) JP (R)	L 38-31	11/3 Vanderbilt (Gainesvi				LSU (Gainesville) (14/12) F			
10/30	Georgia (Jacksonville) (NR/7)			W	49-22		Mississippi State (Gainesvill			33-27
	CBS (N)	L 31-24	11/10 South Carolina (Col				ESPNU (N)			10-7
11/6	Vanderbilt (Nashville) (NR/NR)	W 34-17		W			Georgia (Jacksonville) (NR)			
11/13	South Carolina (Gainesville)			nesville) (14/NR) W	29-20		Vanderbilt (Nashville) (NR		,	
	(NR/NR) HC ESPN2 (R)	W 48-14	11/24 Florida State (Gaines		<i>(5.</i> 10	S	SEC Network (N)		W	55-14
11/20	Florida State (Tallahassee) (NR/10)	W/ 20 12		no Royal Orlando)	45-12	11/13 S	South Carolina (Gainesville	) (24/22)		
12/21	ESPN (N)	W 20-13		L	/1 35	F	ESPN (N)		L	36-14
12/31	Miami (Peach Bowl, Atlanta)	I 27.10	$\mathbf{G}  \mathbf{W}$	L T PT	OP	11/20 A	Appalachian State (Gainesvi	ille)		
	(19/14) ESPN (N)			4 0 552	331		NR/NR) PPV		W	48-10
		PT OP 382 253		4 0 ))2	551		Florida State (Tallahassee) (I			
		362 233	2008	Urbai	n Meyer		ABC/ESPN (N)		L	31-7
200	<b>05</b> U	rban Meyer	National Champions				Penn State (Outback Bowl,		****	a= a /
			SEC Champions				NR/NR) ABC (N)			
9/3 9/10	Wyoming (Gainesville) (10/NR) Louisiana Tech (Gainesville) (10/NR)			(5/NR) RAYCOM W	56-10		G W L	T	PT	OP
9/17	Tennessee (Gainesville) (6/5) CBS (N)			(5/NR) ESPN W			13 8 5	0	385	277
9/24	Kentucky (Lexington) (5/NR) CBS (N)		9/20 Tennessee (Knoxville							
10/1	Alabama (Tuscaloosa) (5/15) CBS (N)			W	30-6					
10/8	Mississippi State (Gainesville) (13/NR)		9/27 Ole Miss (Gainesville	e) (4/NR)						
	JP (R)	W 35-9	RAYCOM	L	31-30					
10/15	LSU (Baton Rouge) (11/10) CBS (N)		10/4 Arkansas (Fayetteville							
10/29	Georgia (Jacksonville) (16/4) CBS (N)			W						
11/5	Vanderbilt (Gainesville) (13/NR) HC		10/11 LSU (Gainesville) (1		51-21					
	ESPN2 (N)	W 49-422OT	10/25 Kentucky (Gainesvil							
11/12	South Carolina (Columbia) (12/NR)			W						
	JP (R)	L 30-22	£ -	) (5/8) CBS (N) W	49-10					
11/26	Florida State (Gainesville) (19/23)		11/8 Vanderbilt (Nashville		(2.1/					
	CBS (N)	W 34-7		W	42-14					
1/2	Iowa (Outback Bowl, Tampa) (16/25)		11/15 South Carolina (Gain		56.6					
	ESPN (N)	W 31-24		W						
		PT OP	11/22 The Citadel (Gaines		/ U-17					
	12 9 3 0	343 226	11/29 Florida State (Tallaha ABC (R)	ssee) (2/23) W	45-15					
			12/6 Alabama (SEC Chan		1)"1)					
				CBS (N) W	31-20					
			1/8 Oklahoma (BCS Ch		J1-40					
				W	24-14					
			G W	L T PT	OP					
			J 17		~~					

# **Year-by-Year Records**

YEAR	W	L	Т	SEC RECORD	SEC RANK	NATIONAL RANK*	СОАСН	CAPTAINS
1906	5	3	0				James Forsythe	T.G. Hancock
1907	4	1	1				James Forsythe	Roy W. Corbett
1908	5	2	1				James Forsythe	Wm. W. (Gric) Gibbs
1909	6	1	1				G.E. Pyle	
1910	6	1	0				G.E. Pyle	_
1911	5	0	1				G.E. Pyle	
1912	5	2	1				G.E. Pyle	Sam Buie
1913	4	3	0				G.E. Pyle	Louis Tenny
1914	5	2	0				Charles McCoy	•
1915	4	3	0				Charles McCoy	
1916	0	5	0				Charles McCoy	
1917	2	4	0				-	Arthur Fuller, S.A.B. Wilkinson
1918	0	1	0				Al Buser	
1919	5	3	0				Al Buser	
1920	6	3	0				William Kline	- •
1921	6	3	2				William Kline	
1922	7	2	0				William Kline	·
1923	6	1	2				J.A. VanFleet	
1924	6	2	2				J.A. VanFleet	
1925	8	2	0				Tom Sebring	
1926	2	6	2				Tom Sebring	•
1927	7	3	0					
			0				Tom Sebring	
1928	8	1 2					Charles Bachman	·
1929	8		0				Charles Bachman	·
1930	6	3	1 2					
1931	2	6					Charles Bachman	
1932	3		0	2.2	7*		Charles Bachman	
1933	5	3	1	2-3	7*		D.K. Stanley	
1934	6	3	1	2-2-1	6		D.K. Stanley	
1935	3	7	0	1-6	10		D.K. Stanley	
1936	4	6	0	1-5	10		Josh Cody	
1937	4	7	0	3-4	8		Josh Cody	
1938	4	6	1	2-2-1	6		Josh Cody	
1939	5	5	1	0-3-1	8		Josh Cody	
1940	5	5	0	2-3	8		Thomas J. Lieb	
1941	4	6	0	1-3	10		Thomas J. Lieb	
1942	3	7	0	1-3	8		Thomas J. Lieb	Bill Corry, O'Neal Hill
1943				am —				
1944	4	3	0	0-3	9		Thomas J. Lieb	-
1945	4	5	1	1-3-1	8*		Thomas J. Lieb	e
1946	0	9	0	0-5	11		Raymond B. Wolf	
1947	4	5	1	0-3-1	9		Raymond B. Wolf	
1948	5	5	0	1-5	9*		Raymond B. Wolf	
1949	4	5	1	1-4-1	10*		Raymond B. Wolf	Jimmy Kynes
1950	5	5	0	2-4	8		Bob Woodruff	Angus Williams
1951	5	5	0	2-4	6*		Bob Woodruff	Jim French, Carroll McDonald
1952	8	3	0	3-3	6		Bob Woodruff	Bubba Ware, Charlie LaPradd
1953	3	5	2	1-3-2	6		Bob Woodruff	Jack O'Brien, Rick Casares, Sonny May
1954	5	5	0	5-2	3*		Bob Woodruff	Jerry Bilyk Larry Scott
	_		0		-		Dob woodium	Jerry Bhyk, Larry Scott

YEAR	W	L	T	SEC RECORD	SEC RANK	NATIONAL RANK*	COACH	CAPTAINS
1956	6	3	1	5-2	3		Bob Woodruff	John Barrow
1957	6	2	1	4-2-1	3*	(17/NR/NR)	Bob Woodruff	Charlie Mitchell
1958	6	4	1	2-3-1	7*	(14/NR/15)	Bob Woodruff	Don Fleming
1959	5	4	1	2-4	7	(19/NR/NR)	Bob Woodruff	Dave Hudson
1960	9	2	0	5-1	2	(18/NR/16)	Ray Graves	Bill Hood
1961	4	5	1	3-3	5		Ray Graves	Jim Beaver
1962	7	4	0	4-2	5		Ray Graves	Lindy Infante, Bruce Culpepper
1963	6	3	1	3-3-1	7		Ray Graves	Jimmy Morgan
1964	7	3	0	4-2	2*		Ray Graves	Larry Dupree
1965	7	4	0	4-2	3	(NR/NR/12)	Ray Graves	Bruce Bennett, Larry Beckman
1966	9	2	0	5-1	2	(NR/NR/11)	Ray Graves	Bill Carr, Jerry Anderson
1967	6	4	0	4-2	3*		Ray Graves	Graham McKeel, Wayne McCall
1968	6	3	1	3-2-1	4*		Ray Graves	Bill Dorsey, Guy Dennis
1969	9	1	1	3-1-1	4	(14/NR/17)	Ray Graves	Mac Steen, Tom Abdelnour
1970	7	4	0	3-3	5		Doug Dickey	Donny Williams, Mike Kelley
1971	4	7	0	1-6	6*		Doug Dickey	Tommy Durrance, John Reaves, Harvin Clark
1972	5	5	1	3-3-1	6		Doug Dickey	Fred Abbott
1973	7	5	0	3-4	5*	(NR/NR/20)	Doug Dickey	Vince Kendrick, David Hitchcock
1974	8	4	0	3-3	3*	(15/NR/12)	Doug Dickey	Lee McGriff, Ralph Ortega
1975	9	3	0	5-1	2*		Doug Dickey	Jimmy DuBose, Sammy Green
1976	8	4	0	4-2	3		Doug Dickey	Jimmy Fisher, Darrell Carpenter, Alvin Cowans
1977	6	4	1	3-3	5		Doug Dickey	Scott Hutchinson, Wes Chandler, Charlie Williams
1978	4	7	0	3-3	4*		Doug Dickey	Don Swafford, Mike DuPree
1979	0	10	1	0-6	9*		Charley Pell	Bill Bennek, Nap Green, Chuck Hatch
1980	8	4	0	4-2	3*	(NR/NR/19)	Charley Pell	Rod Brooks, Cris Collinsworth, David Little
1981	7	5	0	3-3	3*		Charley Pell	Brian Clark, David Galloway, James Jones
1982	8	4	0	3-3	5*	(NR/25/NR)	Charley Pell	James Jones, Tom Wiegmann, Doug Drew
1983	9	2	1	4-2	3*	(6/9/6)	Charley Pell	Wayne Peace, Fred McCallister, Doug Drew
1984	9	1	1	5-0-1	1#	(3/3/7)	Charley Pell, Galen Hall**	Lomas Brown, Alonzo Johnson, Patrick Miller
1985	9	1	1	5-1	1*%	(5/5/NR)	Galen Hall	Neal Anderson, Alonzo Johnson, Ray Criswell
1986	6	5	0	2-4	4*		Galen Hall	Ricky Nattiel, Scott Armstrong, Dwayne Ferguson
1987	6	6	0	3-3	5		Galen Hall	Kerwin Bell, Clifford Charlton, James Massey
1988	7	5	0	4-3	3*		Galen Hall	David Williams, Louis Oliver, Owen Bartruff
1989	7	5	0	4-3	2*		Galen Hall, Gary Darnell***	Cedric Smith, Pat Moorer, Kerry Watkins
1990	9	2	0	6-1	1%	(12/13/NR)	Steve Spurrier	Chris Bromley, Glenn Neely, Ernie Mills, Huey Richardson, Godfrey Myles
1991	10	2	0	7-0	1	(7/8/7)	Steve Spurrier	Cal Dixon, Brad Culpepper, Tim Paulk

	C	ompo	sit	e Ro	ecc	ord of	f Florida l	Head Coa	aches	;			
Period	Coach	Seasons	W	L	T	Pct.	Period	Coach	Seasons	W	L	T	Pct.
1906-1908	James A. Forsythe	3	14	6	2	.682	1946-1949	Ray Wolf	4	13	24	2	.359
1909-1913	G.E. Pyle	5	26	7	3	.764	1950-1959	Bob Woodruff	10	53	42	6	.556
1914-1916	Charles McCoy	3	9	10	0	.474	1960-1969	Ray Graves	10	70	31	4	.686
1917-1919	Al Buser	3	7	8	0	.467	1970-1978	Doug Dickey	9	58	43	2	.573
1920-1922	William Kline	3	19	8	2	.690	1979-1984	Charley Pell	5+	33	26	3	.549
1923-1924	Gen. VanFleet	2	12	3	4	.737	1984-1989	Galen Hall	5+	40	18	1	.686
1925-1927	Tom Sebring	3	17	11	2	.600	1989	Gary Darnell	1	3	4	0	.429
1928-1932	Charles Bachman	5	27	18	3	.594	1990-2001	Steve Spurrier	12	122	27	1	.817
1933-1935	D.K. Stanley	3	14	13	2	.517	2002-2004	Ron Zook	3	23	14	0	.621
							2004	Charlie Strong	1	0	1	0	.000
1936-1939	Josh Cody	4	17	24	2	.419	2005-2010	Urban Meyer	6	65	15	0	.813
1940-1945	*Tom Lieb	5	20	26	1	.436		Totals	104	662	379	40	.636
							*No team in 19	43					

YEAR	W	L	Т	SEC RECORD	SEC RANK	NATIONAL RANK*	COACH	CAPTAINS
1992	9	4	0	6-2	2, 1E*	(10/11/11)	Steve Spurrier	Shane Matthews, Carlton Miles
1993	11	2	0	7-1	1^, 1E	(5/4/5)	Steve Spurrier	Errict Rhett, William Gaines, Ed Robinson, Harrison Houston
1994	10	2	1	7-1	1^, 1E	(7/7/7)	Steve Spurrier	Aubrey Hill, Terry Dean, Ellis Johnson,
								Henry McMillian, Larry Kennedy
1995	12	1	0	8-0	1^, 1E	(2/3/2)	Steve Spurrier	Chris Doering,Ben Hanks, Reggie Green, Mark Campbell, Jason Odom
1996	12	1	0	8-0	1^, 1E	(1/1)	Steve Spurrier	James Bates, Anthone Lott, Jeff Mitchell,
								Lawrence Wright, Danny Wuerffel
1997	10	2	0	6-2	3*, 2E*	(4/6)	Steve Spurrier	Willie Rodgers, Fred Taylor, Dwayne Thomas, Fred Weary, Elijah Williams
1998	10	2	0	7-1	2, 2E	(5/6)	Steve Spurrier	Terry Jackson, Zach Piller, Ed Chester, Mike Peterson
1999	9	4	0	7-1	2, 1E	(12/14)	Steve Spurrier	Cooper Carlisle, Doug Johnson, Travis Taylor, Keith Kelsey, Eugene McCaslin, Derrick Chambers
2000	10	3	0	7-1	1^, 1E	(10/11)	Steve Spurrier	Alex Brown, Derrick Chambers, Jesse Palmer,
								Gerard Warren, Alex Willis
2001	10	2	0	6-2	3, 2E	(3/3)	Steve Spurrier	Andra Davis, Marquand Manuel, Robert Gillespie, Rob Roberts
2002	8	5	0	6-2	2, 2E	(NR/24)	Ron Zook	Earnest Graham, Rex Grossman, Byron "Bam"
								Hardmon, Taylor Jacobs, Todd Johnson
2003	8	5	0	6-2	3*,1*E	(24/25)	Ron Zook	Daryl Dixon, Keiwan Ratliff, Max Starks, Ben Troupe
2004	7	5	0	4-4	5*, 3*E	(NR/25)	Ron Zook, Charlie Strong****	Channing Crowder, Mike Degory, Ciatrick Fason, Travis Harris
2005	9	3	0	5-3	5*, 2*E	(12/16)	Urban Meyer	Vernell Brown, Mike Degory, Jarvis Herring, Chris Leak, Jeremy Mincey
2006	13	1	0	7-1	1^, 1E	(1/1)	Urban Meyer	Dallas Baker, Jemalle Cornelius, Earl Everett, Billy Latsko, Chris Leak, Ray McDonald
2007	9	4	0	5-3	4*, 3E	(13/16)	Urban Meyer	Andre Caldwell, Derrick Harvey, Tony Joiner, Drew Miller, Phil Trautwein
2008	13	1	0	7-1	1^,1E	(1/1)	Urban Meyer	Louis Murphy, James Smith, Brandon Spikes, Ryan Stamper, Tim Tebow, Phil Trautwein
2009	13	1	0	8-0	2, 1E	(3/3)	Urban Meyer	Brandon James, Joey Sorrentino, Brandon Spikes, Ryan Stamper, Tim Tebow
2010	8	5	0	4-4	7/2E	(NR/NR)	Urban Meyer	Ahmad Black, Duke Lemmens, A.J. Jones, Lawrence Marsh, Mike Pouncey, Justin Trattou

<sup>\*</sup> Rankings: (AP/USA Today/UPI)

- —AP began rankings in 1936
- USA Today began rankings in 1982
- UPI ranked teams from 1950-95

### Starting in 1992, the SEC went to divisional play.

### KEY:

- E Eastern Division
- ^ Won SEC Championship Game
- # Title Vacated
- \* Ti
- % Ineligible for Championship



<sup>\*\*</sup>Charley Pell went 1-1-1, coaching the first three games. Galen Hall went 9-0, coaching the final nine games.

<sup>\*\*\*</sup>Galen Hall went 4-1, coaching the first five games.

Gary Darnell went 3-4, coaching the final seven games.

<sup>\*\*\*\*</sup>Ron Zook went 7-4, coaching the first 11 games.
Charlie Strong went 0-1, coaching the final game.

# **All-Time vs. Opponents**

OPPONENT	GAMES	W	L	T	FIRST GAME	OPPONENT	GAMES	W	L	T	FIRST GAME
Air Force	1	1	0	0	1968	Michigan	2	0	2	0	2003
Akron	1	1	0	0	1990	Michigan State	1	0	1	0	2000
Alabama	36	14	22	0	1916	Middle Tennessee	2	2	0	0	2000
American Legion	1	1	0	0	1922	Mississippi	23	10	12	1	1926
Appalachian State	1	1	0	0	2010	Mississippi College	2	1	0	1	1921
Arkansas	9	8	1	0	1982	Mississippi State	54	33	19	2	1923
Army Athens, A.C	3	1	2 0	0	1923 1906	Missouri Montana State	1 1	0	1 0	0	1966 1988
Auburn	82	38	42	2	1900	Nebraska	2	0	2	0	1974
Ball State	1	1	0	0	2000	Newberry	1	1	0	0	1920
Baylor	1	1	0	0	1960	New Mexico	1	1	0	0	1989
Boston College	2	1	1	0	1938	New Mexico State	1	1	0	0	1994
California	2	2	0	0	1974	North Carolina	10	2	7	1	1921
Cal State Fullerton	1	1	0	0	1987	N.C. State	14	9	4	1	1927
Camp Johnson	1	0	1	0	1918	Northwestern	2	2	0	0	1965
Carlstrom Flyers	1	0	1	0	1921	North Texas State	1	0	1	0	1947
Central Florida	2	2	0	0	1999	Northern Illinois	2	2	0	0	1991
Central Michigan	1	1	0	0	1997	Notre Dame	1	0	1	0	1992
Charleston Southern	1 2	1	0	0	2009	Oglethorpe	4	3	1	0	1919
Chicago Cincinnati	2	1 2	1 0	0	1926 1984	Ohio State Ohio	1	1	0	0	2006 2002
The Citadel	14	14	0	0	1910	Oklahoma	1	1	0	0	2002
Clemson	13	9	3	1	1911	Oklahoma State	1	1	0	0	1 990
College of Charleston	3	3	0	0	1910	Olympics	2	2	0	0	1909
Columbia College	3	3	0	0	1908	Oregon	1	1	0	0	1929
Davidson	1	0	1	0	1927	Penn State	3	3	0	0	1962
Drake	1	1	0	0	1924	Pittsburgh	1	0	0	1	1977
Duke	5	3	2	0	1962	Presbyterian	1	1	0	0	1945
Duquesne	1	1	0	0	1950	Randolph Macon	2	2	0	0	1941
East Carolina	1	1	0	0	1983	Rice	8	3	4	1	1953
Eastern Michigan	1	1	0	0	2004	Richmond	2	2	0	0	1963
Florida A&M	1	1	0	0	2003	Rollins	16	13	2	1	1906
Florida Atlantic Florida International Univ.	1	1	0	0	2007	Rutgers	2 2	1 2	0	1 0	1985 1991
Florida Southern	14	13	1	0	2009 1913	San Jose State Savannah, A.C.	2	1	1	0	1906
Florida State	55	33	20	2	1958	Sewanee	9	7	2	0	1914
Furman	8	6	2	0	1922	SMU	4	2	2	0	1964
Gainesville A.C.	3	3	0	0	1906	Southern California	2	1	0	1	1982
Gainesville Guards	1	1	0	0	1910	Southern Miss	5	5	0	0	1973
George Washington	2	2	0	0	1955	South Carolina	31	23	5	3	1911
Georgia	88	40	46	2	1915	Stetson	19	15	2	2	1908
Georgia Southern	2	2	0	0	1986	Syracuse	4	2	2	0	1931
Georgia A&M	2	2	0	0	1910	Tallahassee A.C.	1	1	0	0	1909
Georgia Tech	38	9	23	6	1912	Tampa	5	5	0	0	1938
Hampden-Sydney	2	1	0	1	1925	Tampa, A.C.	1	1	0	0	1912
Harvard	2	0	2	0	1922	Temple	3 40	1 21	2 19	0	1937
Hawaii Houston	1 4	3	0	0	2008 1969	Tennessee Texas A&M	2	1	19	0	1916 1962
Howard College	2	2	0	0	1921	Texas	3	0	2	1	1924
Illinois	2	2	0	0	1967	Troy	2	2	0	0	2007
Indiana	1	0	1	0	1916	Tulane	21	13	6	2	1915
Indiana State	2	2	0	0	1983	Tulsa	5	4	1	0	1948
Iowa	3	2	1	0	1983	UAB	1	1	0	0	2002
Jacksonville A.C	6	6	0	0	1906	UCLA	5	2	3	0	1931
Jax Naval Air Station	2	1	1	0	1942	USF	1	1	0	0	2010
Kansas State	2	2	0	0	1947	U.S. Amphib Navy	1	0	1	0	1945
Kent State	1	1	0	0	1986	U.S. Infantry	2	2	0	0	1921
Kentucky	60	43	17	0	1917	Utah	1 44	33	0	0	1977
Kings College LSU	1 57	30	0 24	3	1914 1937	Vanderbilt Vedada Club (Havana)	1	33 1	9	2	1945 1912
Louisiana-Lafayette	4	4	0	0	1945	Villanova	4	0	4	0	1940
Louisiana-Monroe	2	2	0	0	1998	Virginia	1	1	0	0	1959
Louisiana Tech	2	2	0	0	1989	Virginia Military Institute	1	1	0	0	1929
Louisville	2	2	0	0	1980	Virginia Tech	2	2	0	0	1934
Loyola (La.)	1	1	0	0	1951	Wake Forest	4	4	0	0	1923
Marshall	1	1	0	0	2001	Washington	1	0	1	0	1989
Maryland	18	12	6	0	1927	Washington and Lee	6	5	0	1	1924
Maryville	1	1	0	0	1913	West Texas State	1	1	0	0	1982
Mayport N. Air Station	1	1	0	0	1944	West Virginia	2	1	1	0	1981
Memphis	2	1	1	0	1988	Western Carolina	1	1	0	0	2006
Mercer	17	10	6	1	1906	Western Kentucky	1	1	0	0	2007
Miami (Fla.)	54	26	28	0	1938 1973	Western Michigan Wofford	1	1	0	0	1999 1914
Miami (Ohio)	2	1	1	0	19/3	Wyoming	1 2	1 2	0	0	1914
						wyonning	۷	2	U	U	1771

# Florida Field Records

### **OFFENSIVE TEAM** RECORDS

### Rushina:

- 531 vs. Utah, 1977
- 466 vs. New Mexico, 1989
- 454 vs. Vanderbilt, 1975
- 415 vs. Houston, 1976
- 404 vs. Duke, 1975
- 394 vs. Citadel, 2008
- 394 vs. West Texas, 1982
- 393 vs. Cincinnati, 1984
- 391 vs. Duke, 1974
- 390 vs. Furman, 1950
- 370 vs. Rice, 1976
- 370 vs. Tennessee, 1977
- 369 vs. Charleston Southern, 2009
- 364 vs. Florida State, 1973
- 362 vs. Vanderbilt, 1989
- 356 vs. Florida State, 1975
- 348 vs. Mississippi State, 1987

### Passing:

- 512 vs. SW Louisiana, 1993
- 506 vs. Northern Illinois, 1995
- 471 vs. Northern Illinois, 1991
- 463 vs. Southern Miss., 1994
- 452 vs. Kentucky, 1998
- 449 vs. Mississippi State, 1993
- 443 vs. Florida State, 1995
- 433 vs. UCF. 2006
- 420 vs. South Carolina, 1994
- 414 vs. South Carolina, 1998
- 409 vs. Houston, 1969
- 407 vs. Citadel, 1998
- 403 vs. Vanderbilt, 1995
- 399 vs. New Mexico State, 1994
- 394 vs. Georgia Southern, 1996
- 394 vs. Oklahoma State, 1990

### **Total Offense:**

- 774 vs. West Texas State, 1982
- 708 vs. Central Michigan, 1997
- 705 vs. Citadel, 2008
- 695 vs. Northern Illinois, 1995
- 663 vs. Troy, 2009
- 658 vs. Georgia Southern, 1996
- 642 vs. SW Louisiana, 1993
- 637 vs. UCF, 2006
- 635 vs. LSU, 1996
- 629 vs. Western Michigan, 1999
- 625 vs. Auburn, 1996
- 624 vs. Charleston Southern, 2009
- 619 vs. Mississippi State, 1993
- 618 vs. New Mexico State, 1994
- 615 vs. Houston, 1976
- 604 vs. Northern Illinois, 1991
- 595 vs. Akron, 1990
- 594 vs. Citadel, 1998

# **OFFENSIVE** INDIVIDUAL RECORDS

### Rushing:

- 316 Emmitt Smith, vs. New Mexico,
- 210 Ciatrick Fason, vs. Kentucky, 2004
- 204 Jimmy DuBose, vs. Florida State,
- 202 Emmitt Smith, vs. Vanderbilt, 1989
- 199 Chuck Hunsinger, vs. Furman, 1949

- 193 Errict Rhett, vs. Kentucky, 1992
- 180 Jimmy DuBose, vs. Vanderbilt, 1975
- 179 John L. Williams, vs. West Texas State, 1982
- 177 Bobby Forbes, vs. Jax NAS, 1944
- 175 Emmitt Smith, vs. Temple, 1987
- 173 Emmitt Smith vs. Mississippi State,
- 170 Errict Rhett, vs. Alabama, 1991
- 167 Percy Harvin vs. South Carolina, 2008
- 165 Neal Anderson, vs. Indiana State, 1983
- 164 Emmitt Smith, vs. Mississippi State,
- 162 Fred Taylor, vs. Florida State, 1997
- 160 -Neal Anderson, vs. Tennessee, 1985

### **Longest Rushing Plays:**

- 96 Emmitt Smith, vs. Mississippi State, 1988
- 91 Willie Wilder, vs. Mississippi State, 1976
- 86 John L. Williams, vs. West Texas State, 1982
- 84 Bobby Lance, vs. Auburn, 1954
- 90 Percy Harvin vs. South Carolina, 2008
- 80 Jimmy DuBose, vs. Vanderbilt, 1975
- 76 Chris Rainey vs. Charleston Southern,
- 75 Bob Hoover, vs. Texas A&M, 1962
- 75 Lorenzo Hampton, vs. West Texas State, 1982

### Passing:

- 458 Eric Kresser vs. Northern Illinois,
- 449 Danny Wuerffel vs. Mississippi State, 1993
- 448 Terry Dean vs. SW Louisiana, 1993
- 443 Danny Wuerffel vs. Florida State,
- 381 Danny Wuerffel vs. Tennessee, 1995
- 362 Shane Matthews vs. Kentucky, 1991
- 360 Doug Johnson vs. South Carolina, 1998
- Danny Wuerffel vs. South Carolina, 1994
- 352 Chris Leak vs. UCF, 2006
- 351 Shane Matthews vs. Mississippi State,
- 346 Danny Wuerffel vs. Auburn
- 343 Doug Johnson vs. Tennessee, 1999
- 343 Kerwin Bell vs. Florida State, 1985
- 342 John Reaves vs. Houston, 1969
- 340 Shane Matthews vs. Kentucky, 1992
- 338 Tim Tebow vs. Florida Atlantic, 2007 336 - Shane Matthews vs. Northern Il-

### **Longest Passing Plays:**

96 - Eric Kresser to Jacquez Green vs. Northern Illinois, 1995

linois, 1991

- Kyle Morris to Stacey Simmons vs. Montana State, 1988
- Eric Kresser to Reidel Anthony vs. Southern Miss., 1994
- Kyle Morris to Tony Lomack vs. Louisiana Tech, 1989 - Kerwin Bell to Frankie Neal vs.
- Florida State, 1985 Chris Leak to Chad Jackson vs. Louisiana Tech, 2005
- 77 Kyle Morris to Stacey Simmons vs. Indiana State, 1988

- 77 Tim Tebow to Deonte Thompson vs. Arkansas, 2009
- 77 Danny Wuerffel to Jacquez Green vs. Vanderbilt, 1995
- 76 John Reaves to Carlos Alvarez vs. North Carolina, 1969

### **Consecutive Completions:**

17 - Chris Leak vs. Wyoming, 2005

### Receiving:

- 222 Travis McGriff vs. South Carolina. 1998
- 199 Chris Doering vs. Mississippi State, 1993
- 192 Ike Hilliard vs. Florida State, 1995
- 186 Percy Harvin vs. Ole Miss, 2008
- 185 Jacquez Green vs. Tennessee, 1997 182 - Carlos Alvarez vs. Houston, 1969
- 169 Chris Doering vs. Vanderbilt, 1995
- 168 Jabar Gaffney vs. South Carolina,
- 165 Chris Collinsworth vs. Mississippi State, 1978
- 164 Andre Caldwell vs. Florida Atlantic, 2007
- 163 Wes Chandler vs. Auburn, 1976
- 161 Darrell Jackson vs. Tennessee 1999 161 - Wes Chandler vs. SMU, 1975
- 161 Ricky Nattiel vs. Florida State, 1985
- 156 Ike Hilliard vs. Auburn, 1996
- 153 Jack Jackson vs. SW Louisiana, 1993

### **Total Offense:**

- 460 Eric Kresser vs. Northern Illinois 1995, 458 pass, 2 run
- 428 Danny Wuerffel vs. Mississippi State
- 1993, 449 pass, -21 run 424 - Tim Tebow vs. South Carolina 2007,
- 304 pass, 120 run 418 - Terry Dean vs. SW Louisiana 1993, 448 pass, -30 run
- 407 Danny Wuerffel vs. Florida State 1995, 443 pass, -36 run
- 377 Danny Wuerffel vs. Tennessee 1995, 381 pass, -4 run
- Doug Johnson vs. South Carolina 1998, 360 pass, 15 run
- 369 Tim Tebow vs. Florida Atlantic 2007,
- 338 pass, 31 run 368 - Chris Leak vs. UCF 2006, 352 pass,
- 360 Tim Tebow vs. Tennessee, 299 pass,
- 61 run 358 - Danny Wuerffel vs. South Carolina 1994, 357 pass, 1 run
- 357 Shane Matthews vs. Kentucky 1991, 362 pass, -5 run
- 352 Doug Johnson vs. Tennessee 1999, 343 pass, 9 run
- 351 Tim Tebow vs. Florida State 2007, 262 pass, 89 run 349 – Shane Matthews vs. Mississippi State
- 1990, 351 pass, -2 run 338 - Tim Tebow vs. Western Kentucky
- 2007, 300 pass, 38 run 332 - Shane Matthews vs. Oklahoma State 1990, 332 pass, 0 run

### Florida Football **Swamp Quick Facts:**

**Seasons:** 81 (first season was 1930)

Record: 298-95-13 (.750)

UF vs. SEC: 137-59-7 (.692)

**Capacity:** 88,548

Largest Crowd: 90,907 -

November 28, 2009 vs. Florida State

Longest Winning Streak: 30 games (October 29, 1994 -September 18, 1999)

Largest Margin of Victory: 76 (82-6 vs. Central Michigan, 1997)

### **Longest Home Win Streaks** in Florida History

Games	Started	Ended
30	10/29/1994	10/2/1999
23	9/8/1990	11/27/1993
20	11/28/1909	10/20/1917
18	10/16/2004	9/30/2007
17	9/12/1981	9/8/1984
17	11/17/1973	10/8/1977

### Florida Field **Best Seasonal Average Attendance**

2009 90,635	1997 85,463
2008 90,544	2001 85,432
2010 90,511	1996 85,404
2006 90,409	1998 85,299
2007 90,388	1994 85,284
2005 90,177	2000 85,253
2004 88,409	2002 85,185
1999 85,493	1995 85,139

### **Home Records** Cinco 1000

	3111CE 1330	
1.	FLORIDA 117-16	.880
2.	Nebraska 124-19	.867
3.	Florida State 102-16-1	.861
4.	Kansas State 113-23-1	.828
5.	Texas A&M 105-27-1	.793

### **Current Consecutive Sellouts - National** Rankings

	nankings
١.	Nebraska
2.	Notre Dame
3.	Michigan
	FLORIDA 137

### **2010 College Football Attendance Leaders**

1.	Michigan
2.	Ohio State 105,278
3.	Penn State
4.	Alabama101,821
5.	Texas
6.	Tennessee
7.	Georgia
8.	LSU92,718
9.	FLORIDA90,511
10.	Auburn

# Florida Field Timeline

### 1906-1911

When the Gator football program first started up in 1906 under head coach James Forsythe, prior to the existence of The Swamp, Florida played home football games in Gainesville at the city ballpark. While the name of the park is unknown, the Gators compiled an 18-1-1 record from 1906-11.

### 1912-1929

From 1912-1929, Florida football was played at Fleming Field on the UF campus. Situated just north of the current Ben Hill Griffin Stadium, the Gators went 46-6-1 on Fleming Field prior to playing on Florida Field.

### **April 16, 1930**

Construction begins on original Florida Field.

### October 27, 1930

Construction completed on original Florida Field (capacity 21,769). The original stadium consisted of the lower half of the current stadium.

### November 8, 1930

Dedication of Florida Field as sellout crowd of 21,769 watches Florida vs. Alabama. The legendary Red Barber, a UF student, calls the play-by-play.

### **October 13, 1934**

Florida Field dedicated to memory of servicemen who died in World War I.

### **December 16, 1949**

Plans drawn to add 11,200 seats to west stands. Expansion completed for 1950 season, bringing total capacity, including temporary bleachers, to 40,116.

### **September 23, 1950**

The first night game is played at Florida Field versus The Citadel.

### December 1965

Construction starts on east-side 10,000-seat addition, bringing permanent seating to 56,164. Also temporary bleachers moved to south end zone for total capacity of 62,800 during 1966 season.

### April 1971

Artificial surface installed.

### August 1982

Completion of south end zone, bringing capacity to 72,000. Athletic training center, skybox tower and modern press box also involved in this project.

### September 9, 1989

Football stadium named Ben Hill Griffin Stadium at Florida Field during dedication ceremonies. The stadium is named in honor of Ben Hill Griffin Jr., a life-long Gator supporter and fan who had been extremely benevolent and generous to several sectors at the University of Florida.

### **June 30, 1990**

Natural grass replaces artificial turf at Florida Field.

### September 1991

Construction completed on new north end zone. Capacity now stands at 83,000, making Florida Field one of the eight largest on-campus collegiate football stadiums in the nation and the largest in the state of Florida. The north end zone addition costs \$17 million, but involves no state funding.

### **November 30, 1991**

Ben Hill Griffin Stadium is the site of the largest football crowd (collegiate or professional) in state of Florida history (85,461 vs. FSU). During the 1991 and 1992 seasons, the stadium will be the site of the 12 largest crowds in state history.

### October 12, 1991

The official dedication of the new north end zone is held as Florida meets Tennessee. Red Barber, who called the original dedication game in 1930, is UF's special guest of honor.

### End of 1991 Season

Head Coach Steve Spurrier tags Ben Hill Griffin Stadium at Florida Field "The Swamp". Spurrier says, "The Swamp is where Gators live. We feel comfortable there, but we hope our opponents feel tentative. A swamp is hot and sticky and can be dangerous."

### **Prior to 1998 Season**

Florida completes a \$5 million renovation of the Ben Hill Griffin Training Complex in the south endzone, making the facility one of the nation's elite.

### **Prior to 2003 Season**

Construction completed on a two-year, \$50 million stadium expansion/renovation that includes the addition of 2,900 luxury club seats, expanded press level, renovated and enlarged Bull Gator Deck, enlarged President's Suite and 34 additional suites funded by private support from Gator Boosters and fans.

### Prior to 2004 Season

A high-resolution video board highlights the brand new Daktronics scoreboard in the north end of Ben Hill Griffin Stadium. In addition, a state-ofthe-art sound system is installed throughout the stadium. The project cost is \$2 million.

### February 2007

Construction to the southwest area of the stadium begins, including renovation to the football offices, weight room, training room and team areas.

### August 2008

The \$28 million in construction and renovation to the James W. "Bill" Heavener Football Complex is completed, including an expansion of the strength and conditioning room, a new Gator Room, renovation to the football offices and a trophy complex with a tribute to Gator greats.

### August 2009

Prior to the 2009 season, construction is completed on a \$5.6 million project installing Daktronics HD-16 high resolution screens to replace the old north and south end zone scoreboards.

### **April 2011**

Statues of Florida's three Hesiman winners -- Steve Spurrier, Danny Wuerffel and Tim Tebow – are unveiled on the west side of the stadium at halftime of the spring game.

## Ben Hill Griffin Stadium at Florida Field Top Attendance Games

- 1. 90,907 Nov. 28, 2009 vs. Florida State
- 2. 90,885 Nov. 13, 2010 vs. South Carolina
- 3. 90,833 Sept. 6, 2008 vs. Miami
- 4. 90,721 Oct. 9, 2010 vs. LSU
- 5. 90,716 Sept. 17, 2005 vs. Tennessee
- 6. 90,714 Oct. 7, 2006 vs. LSU
- 7. 90,707 Sept. 15, 2007 vs. Tennessee 90,707 Sept. 3, 2005 vs. Wyoming
- 9. 90,703 Nov. 11, 2006 vs. South Carolina
- 10. 90,685 Sept. 29, 2007 vs. Auburn

# ear-by-Year Offensive Statistics

A		7 9			5 5	11.1	15.8 13	14.8 12	17.1 14	16.9 10	14.4 17	9.7 6	20.4 22	13.0 12	18.1 14	22.1 11	23.8 13	20.1 21	15.1 14	32.9 19	20.4 12	15.8	2 19.8 12	3 16.4 12	4 22.8 19	5 27.5 25	6 28.5 25	7 99.8 18	9 9.6 2	0 20.1 12	1 25.3 13	2 24.7 23	31.0 21	26.0 10	20.3 12	25.7 29	92.1 92	35.2 19	32.8 13	24.0 12	303 18	44.5 24	46.6 25	37.2 20	31.7 9	30.8 17	43.8	25.8 20	30.0 21	31.8 20	28.6 19	90.7 94	43.6 42	35.9 30	29.8	YEAR Game TD	Ruching	
Part	Column   C	157 180 213 125	5 174	7 290	5 700	i   ==	5 158	5 133	17 1-5 171	9 2-6 169	3 4-7 144	6 6-11 97	3 0-2 204	4 2-7 130	7 5-11 181	16 7-13 221	17 7-14 238	7 3-9 201	2 7-10 151	24 6-10 329	15 5-8 224	19 3-8 174	13 6-15 218	12 5-16 180	12-24	16 37-38 9-14 302	14 11-20 314	0 20-20 10-20 248	8 10-10 10-17 106	15-22	18-24	11 29-30 11-17 272	16 34-35 25-30 341	24 27-30 17-24 286	13 22-22 14-17 223	10 34-34 13-17 283	17-9/	15-20	11-18	<del>-</del>	15-10	6-12	10-18	6-11	20-20	20-20	24 56-59 20-24 482	22 33-39 9-15 336	20 41-41 21-27 390	29 49-49 13-19 382	20 40-42 13-16 343	00 F0 F4 B 15 A16	33 81-82 12-13 611	28 58-63 22-31 502	12 47-51 9-15 388		Kirks-	
Columb   C		51 5 25 2	44 5	29 8	2 6	2	87 22 2	91 21 5	91 28 7 1	61 44 6	97 32 10 1	89 37 8 1	84 46 4 1	75 49 6 1	65 58 7 1	89 92 10	81 117 5 2	103 87 19 2	97 58 13 1	87 136 13 2	79 123 15	82 11 9 2	85 75 9	89 60 11	139 48 5	166 43 9		195 53 11	75 65 13		81 116 12 2	114 107 11 2	134 69 13	94 125 8 2	84 99 20 2	105 91 18	03 7/ 11	ಪ	15	ಹ 5	± =	150	167 18	90 133 16 2	143 13	197 91 0		105 168 28	98 135 20 2	101 138 15					122 17	Passing Penalty		
Part	The part   Par	1594 1846 2064 1721	1735	2155	108/	1719			1842		1880	1422	1616	1466										160 1634 630			2617	2603		1454								1781	1635	1239	16/17	2083	2040		1974	1790		301 1771 465	253 1898 454	254 1870 415	245 1761 455				2165 504	Ydg. Attempts		
App.         App.         Intel         App.         Penalties         App.         Penalties         App.         Penalties         App.         Penalties         App.         Penalties         Penalties         Penalties         Penalties         Penalties         Politics         Politics         Politics         Politics         Politics         Penalties         Wild         Refult         Penalties	App         App <td></td> <td>3.5 173.5 957</td> <td>215.5</td> <td>108/</td> <td>171.9</td> <td>157.3</td> <td></td> <td>184.2</td> <td></td> <td></td> <td></td> <td></td> <td>146.6</td> <td>128.0</td> <td>١.</td> <td>136.9</td> <td>171.9</td> <td>176.1</td> <td>133.2</td> <td>108.5</td> <td>102.3</td> <td>155.6</td> <td>148.5</td> <td>271.8</td> <td>302.4</td> <td>237.9</td> <td>9AA 8</td> <td>105.7</td> <td>132.1</td> <td>124.4</td> <td>195.4</td> <td>244.8</td> <td>140.7</td> <td>129.6</td> <td>176.7</td> <td>160.9</td> <td>161.9</td> <td>-</td> <td></td> <td></td> <td></td> <td>170.0</td> <td>145.0 3</td> <td>115.8</td> <td></td> <td></td> <td>3.8 136.2 3519</td> <td></td> <td></td> <td></td> <td></td> <td>5.9 231.1 2995</td> <td>5.6 221.8 3305</td> <td>4.3 166.5 2396</td> <td>Rush Game Ydg.</td> <td>in Por Avn Por Passinn</td> <td></td>		3.5 173.5 957	215.5	108/	171.9	157.3		184.2					146.6	128.0	١.	136.9	171.9	176.1	133.2	108.5	102.3	155.6	148.5	271.8	302.4	237.9	9AA 8	105.7	132.1	124.4	195.4	244.8	140.7	129.6	176.7	160.9	161.9	-				170.0	145.0 3	115.8			3.8 136.2 3519					5.9 231.1 2995	5.6 221.8 3305	4.3 166.5 2396	Rush Game Ydg.	in Por Avn Por Passinn	
Paul   Paul   Paul   Paul   Paul   Cacul   Paul   Cacul   Paul   Cacul   Paul   Cacul   Paul   Paul   Cacul   Paul   Paul   Paul   Cacul   Paul   P	bital         May Palys         Alys         Palys	12.7 16.7 14.0 13.2	12.3	13.0	14.5	13.0	14.2	14.5	13.4	17.5 1	14.4	16.4	164-83-11 11.6 5	166-88-15 11.3 5	151-88-12 13.9 1	309-158-13 12.9 2	328-199-11 11.3 2	284-149-15 13.1 1	254-120-13 10.4 1	413-233-20 12.9 3	396-195-21 13.5 2.	381-205-23 10.9 2	268-129-15 13.1 1	221-108-14 12.1 1	135-63-7 17.4 €	18.3	16.8	176-80-19 1/17 1/	# # # #	13.0	11.3	295-203-10 12.6 2	209-105-8 16.1 1	304-189-11 15.5 2	298-163-15 12.4 1	271-153-13 12.8 1	218-IU/-II I5.2 I	415-246-16 13.0 2	390-235-19 14.4 3	503-209-18 11.9 2	/88_98/_91 1/3 3	1 15.1	6 17.1	14.4	16.0	12/	464-299-13 14.9 4	517-295-18 11.9 2	406-244-14 13.2 1	407-243-12 13.4 2	385-241-7 11.3 2	3b1-24U-b 13.9 2	329-211-5 14.2 2	364-249-5 13.3 2	ł	Att-Comp-Int Comp	Avg.	
Aya, Per         Penalties         Aya, Wish         Kobart         Punkt         Punkt         Punkt         Punkt         Wish         Kobart         Punkt         Aug         Punkt         Punkt         Punkt         Punkt         Punkt         Punkt         Aug         Punkt         Aug <td>App Per         Penaltis – With Board         App Per (Particle – With Board – With Return Edward – Penaltis – With Return Mills – 11–18         App Penaltis – With Return Edward – Penaltis – With Return Mills – 11–18         App Penaltis – With Return Edward – With Return Mills – 11–18         App Penaltis – With Return Mills – With Return Mills – 11–18         App Penaltis – With Return Mills – 11–18         App Penaltis – With Return Mills – With Return Mills – 11–18         App Penaltis – With Return Mills – 11–18         App Penaltis – With Return Mills – With Return Mills – 11–18         App Penaltis – With Return Mills – 11–18         App Penaltis – With Return Mills – With Return Mills – 11–18         App Penaltis – With Return Mills – With Return Mills – 11–18         App Penaltis – With Return Mills – 11–18         App Penaltis – With Return Mills – With Return Mills – 11–18         App Penaltis – With Return Mills – 11–18         App Penaltis – 11–18         App Penaltis – 11–18         App Penaltis – With Return Mills – 11–18         App Penaltis – 11–1</td> <td>2728 2582 2848 2250</td> <td>2692</td> <td>2883</td> <td>2/00</td> <td>2160</td> <td>2056</td> <td>2201</td> <td>2391</td> <td>3 2427</td> <td>2667</td> <td>2439</td> <td>2579</td> <td>2461</td> <td>22.2 2502 588</td> <td>03.3 3376 719</td> <td>2 3611</td> <td>1 3673</td> <td>3014</td> <td>01.6 4348 826</td> <td>38.5 3817 837</td> <td>3358</td> <td>3408</td> <td>2941</td> <td>99.7 4087 806</td> <td>4460</td> <td>4400</td> <td></td> <td>2753</td> <td>3409</td> <td>3600</td> <td>217.3 4540 849</td> <td>00.0 4383 /42</td> <td>65.8 4472 788</td> <td>83.1 3439 733</td> <td>77.6 3898 728</td> <td>4321</td> <td>4978</td> <td>5028</td> <td>86.7 4679 926</td> <td></td> <td>5500</td> <td>6047</td> <td>4634</td> <td>5081</td> <td>780 F</td> <td>U5.2 58U3 /88</td> <td>70.7 5290 982</td> <td>46.0 5088 860</td> <td>71.1 5123 822</td> <td>26.7 4481 840</td> <td>06.1 SEAR 075</td> <td>13.9 6231 874</td> <td>36.1 6410 919</td> <td>84.3 4561 885</td> <td>Ydg. Plays</td> <td>Total Offensive Total</td> <td></td>	App Per         Penaltis – With Board         App Per (Particle – With Board – With Return Edward – Penaltis – With Return Mills – 11–18         App Penaltis – With Return Edward – Penaltis – With Return Mills – 11–18         App Penaltis – With Return Edward – With Return Mills – 11–18         App Penaltis – With Return Mills – With Return Mills – 11–18         App Penaltis – With Return Mills – 11–18         App Penaltis – With Return Mills – With Return Mills – 11–18         App Penaltis – With Return Mills – 11–18         App Penaltis – With Return Mills – With Return Mills – 11–18         App Penaltis – With Return Mills – 11–18         App Penaltis – With Return Mills – With Return Mills – 11–18         App Penaltis – With Return Mills – With Return Mills – 11–18         App Penaltis – With Return Mills – 11–18         App Penaltis – With Return Mills – With Return Mills – 11–18         App Penaltis – With Return Mills – 11–18         App Penaltis – 11–18         App Penaltis – 11–18         App Penaltis – With Return Mills – 11–18         App Penaltis – 11–1	2728 2582 2848 2250	2692	2883	2/00	2160	2056	2201	2391	3 2427	2667	2439	2579	2461	22.2 2502 588	03.3 3376 719	2 3611	1 3673	3014	01.6 4348 826	38.5 3817 837	3358	3408	2941	99.7 4087 806	4460	4400		2753	3409	3600	217.3 4540 849	00.0 4383 /42	65.8 4472 788	83.1 3439 733	77.6 3898 728	4321	4978	5028	86.7 4679 926		5500	6047	4634	5081	780 F	U5.2 58U3 /88	70.7 5290 982	46.0 5088 860	71.1 5123 822	26.7 4481 840	06.1 SEAR 075	13.9 6231 874	36.1 6410 919	84.3 4561 885	Ydg. Plays	Total Offensive Total	
Penalty         Kug         Penalty         Kickoff         Kickoff         Fund         Punt	Paralties- Vals         Kokoff         Kokoff         Punt         Punt         Aug.         Punts-Paralt         Aug.         Punts-Paralt         Aug.         Punts-Paralt         Aug.         Punts-Paralt         Punts-Para	272.8 258.2 284.8 225.0	269.2	288.3	4.4 2/0.0 45-21	4.1 216.0 26-13	3.9 205.6 36-22	4.0 244.6 40-18	4.3 293.1 19	4.4 242.7 28-18	4.4 266.7 30-17	3.9 243.9 29-15	4.3 257.9 29-13	246.1	4.3 250.2 30-18	4.7 337.6 25-14	5.1 361.1 26-16	4.6 243.9 30-17	4.0 301.4 39-23	5.3 434.8 18-7	4.6 347.0 28-16	4.4 305.3 28-14	4.6 309.8 35-17	3.9 267.4 36-20	5.1 371.5 47-22	5.7 405.5 36-18	6.9 400.0 38-15	5.9 251 5 A5-25	3.9 250.2 17-13	4.4 310.0 21-9	4.4 3273 34-13	5.4 412.7 30-15	5.9 398.5 27-12	5.7 406.5 21-11	4.7 312.6 27-17	5.4 354.4 21-10	5.1 392.8 3U-13	5.8 452.6 26-15	6.4 457.1 15-8	5.1 389.9 17-12	6.0 402.8 10-0 6.0 476.6 18-0	6.5 ASO 15.5	7.1 503.9 16-7	421.3	461.9	418.7	527.5	5.4 406.9 21-8	5.9 391.4 19-10	6.2 426.9 20-8	5.3 373.4 20-6	457.2	445.1	457.9	5.2 350.8 34-15	Game	n Por Avn Por	
Kickot         Punt         Punt           Return         Return         Return           Avji.         #Yús.         Avji.           22.4         40.592         14.1           20.5         39.251         1.2           11.5         49.499         10.2           11.6         49.499         10.2           11.2         39.291         9.0           19.2         30.409         10.3           20.5         38.488         12.1           20.5         38.298         10.3           19.2         30.490         15.0           20.3         38.291         13.2           20.3         38.291         13.2           20.3         38.292         18.7           20.2         33.292         18.3           21.2         31.15         5.6           21.1         30.281         8.3           21.2	Kickoff         Punt         Punt         Aug.         #-Vits.         Aug.         Punt-years	45-352 85-522	47-395	43-386	56-464	57-468	49-358	44-360	74-669	52-395	68-612	50-488	38-347	56-551	56-440	64-536	50-429	57-615	50-507	65-616	48-458	40-431	44-422	44-390	39-363	51-463	52-434	A5_A16	70-663	68-629	62-578	69-591	75-649	77-627	68-534	89-804	81-7/0	87-718	101-811	95-795	100-8/16	102-820	125-1095	91-722	99-825	90-796	101-/21	95-712	96-771	106-844	107-783	116 000 CUB-101	102-839	95-735	101-745	Yds		Avg.
Punt Return Avg. 92 92 75 76 76 76 76 76 76 76 76 76 76 76 76 76	Punt Return Return Return Return Return Return Avg. Punts-Warts Pint Avg. Punts-Warts Pint 15. 34-1255 A4.4 14.1 45-1952 43.4 14.1 45-1952 43.4 14.1 45-1952 43.4 16.1 17. 65-2862 42.0 11.2 65-2874 41.0 11.0 55-2863 42.0 11.2 65-2171 43.1 11.8 39-1830 41.8 37 41-1837 41.1 43.3 41-1837 41.1 43.3 41-1837 41.1 43.3 41-1837 41.1 43.3 41-1837 41.1 43.3 41-1837 41.1 43.3 41-1837 41.1 43.3 41-1837 41.1 43.3 41-1837 41.1 43.3 41-1837 41.1 43.3 41-1837 41.1 43.3 41-1837 41.1 43.3 41-1837 41.1 43.3 41-1837 41.1 43.3 41-1837 41.1 43.3 41-1837 41.1 43.3 41-1837 41.1 43.3 41-1837 41.1 43.3 41-1831 41.1 43.3 41-1831 41.1 43.4 47.7 45-143 48.7 48.7 48.7 48.7 48.7 48.7 48.7 48.7	19.2 17.8 21.6 19.8	20.2	19.4	14.6	14.9	15.9	17.7	20.1	20.4	19.7	19.3	21.0	20.0	19.3	16.7	19.4	19.1	19.1	23.2	17.6	18.3	18.6	21.7	18.1	17.9	16.0	170		17.3	19.9	21.1	19.7	16.3	20.9	21.1	23.1	21.2	24.2	21.2	23.0	23.3	20.9	20.5	23.3	21 9	281	18.2	21.5	17.8	29.6	17.5	21.4	26.4	26.3	Avg.	Return	
	Wu. Per Punt 44.2 43.4 44.2 43.4 44.2 43.4 44.2 43.4 44.8 44.8 44.8 44.8 44.8 44.8 44.8	10.4 14.6 17.0 19.7	133	14.6	70 83	13.7	11.3	7.0	8.1	9.8	7.7	12.5	33.1	12.9	12.5	10.9	83	7.8	9.2	8.9	8.7	8.4	9.7	4.7	6.3	14.3	11.0	19.2	1.9	6.2	.2.	8.7	13.8	9.0	6.2	9.6	S./	7.3	7.6	5.0	8.3	11.0	13.0	12.1	8.7	0.0	10.3	10.4	11.2	11.2	7.0	10.1	14.1	7.5	9.2	Avg.		

# **Year-by-Year Defensive Statistics**

20 22.5 23.8 11.4 17.5 29.9 885 883. 4.7 308.5 892 7 (105) 100 (273) 17 (268) 4 29 25.8 30.5 10.4 17.9 39.9 885 8.5 47 25.5 30.5 25.8 40.8 90.8 40.7 7 (268) 116 (10.1) 2 9.8 5.8 11.9 11.9 11.9 11.9 11.9 11.9 11.9 11	1947         15.6         9         0         156         1361         406         3.4         136.1         892         157-76-194.0           1946         29.3         9         0         264         1887         447         4.2         1887         557         84-39-194.0	7 0 206 1693 420 4,0 1693 1	7 0 218 80 31 2 113 1831 462 4.0 183.1	7 2 181 127 33 7 167 2155	10 0 131 66 56 8 130 1108 429 26 1108 1428 1	6 1 100 75 45 5 195 1377 458 30 1	7 9 113 85 44 3 139 1489 453 3.3 148.9 1056	0 0 128 115 27 3 145 2088 401 4.3 5	15 2 1 126 126 20 2 148 2242 5.57 4.0 S	8 143 1739	7 9 1 70 63 96 3 99 1345 387 3.5 1	4 7 1 93 48 60 8 127 948 395 24	12 2 2 107 88 40 4 132 1771	4 4 4-7 571 74 71 47 7 125 1117	12 3 6-11 .545 146 69 45 7 121 1449	11 5 7-13 .538 132 69 73 6 148 1088	10 6 5-9 555 120 53 51 11 115 1019	9 3 7-10 700 98 70 34 3 107 1304 385 3.4 1	.600 129 64 54 9 127 884 408 2.2 88.4 1	10 2 0.14 E71 125 75 E4 0 127 1201 410 2.1	14 / 8-13 .515 1/5 64 56 11 131 124U 464 2./ 1	11 13 4-9 .444 187 82 88 15 185 1262	15 14 7-24 292 256 87 106 13 206 1461		13 7 9-11 .818 1/1 102 48 13 163 1/18	16 8 5-11 .455 184 97 65 12 174 1849	7 5 6-15 .400 104 112 59 11 182 2151	2 17 8 10-14 714 255 140 76 11 227 2539	1977 21.4 18 11 13-21 519 235 125 78 10 213 2334 568 4.1 2122 1666 241-115-	0 10 10-17 500 200 121 40 17 100 2400	8 10 15-23 .652 166 106 89 12 207 1903 8 10 10.17 588 765 171 //5 17 182 7/68	11 8 6-11 .545 140 89 72 11 172 1407	2 13 14 10-13 .769 200 98 92 19 209 1717	1984 15.5 16 14 14-17 824 170 82 103 16 201 1336 406 3.3 121.5 1989 332-183-	14 3 4-9 444 162 73 83 21 177 1353		005 150 97 60 98 194 1444	8 10 9-11 .818 168 60 76 22 158 975	.540 171 63 76 18 157 941	29 202 1103	116 21 225 1334	23 207 1015	24 192 1303	11 177 778		15 220 1597	90 7 209 2121	113 17 253 2061	22 198 1139 17 239 1703	21 216 1015	24 262 1343	21 234 1476	12.4 6 10 17-21 .810 174 84 103 21 208 1397 449 3.1 99.8	107 20 231 1698	THE ALLEMAN SHIP CALL
	11.7 89.2 2253 14.3 61.9 2444	13.0 109.0 2783	12.9 82.8 2659	18.8 94.2 3097	.413 11.3 102.3 2402 040 3.1 2 474 12.9 142.4 2532 632 3.9 3	473 11.5 102.5 2402 646 3.7 2	512 12.9 105.6 2538 613 41 2	13.9 61.9	11 4 42 0 2662	11.8 686 2418	19 9 53 0 1899	11.4 120.7 2155	10.1 73.5 2506	11.0 94.7 2064	12.4 82.0 2269	11.6 141.4 2502	12.1 92.3 1942	11.2 64.0 1944	11.4 113.3 2017	11.0 110.0 2209 1	12.5 142.8 2668 1	12.0 186.3 3125	13.5 216.9 3847 1	14.2 123.6 4224	13.2 85.3 2656	14.1 138.2 3	سام	4028 836 4.8 366.2	151.5 4000 809 4.9 363.6 1068	1227 2200 734 4.0 220.0 020	175.9 3838 806 4.8 348.9 857 26 103.6 3608 754 4.8 398.0 890 98	2826 790 3.6 256.9 1065 37 (-311) 68	3821 784 4.8 347.4 935 14 (-108) 32	3325 738 4.5 302.3 992 28 (-236) 31 (-106)	10.7 159.8 3111 726 4.3 282.8 1008 45 (-318) 22 (-68)	10.8 17.0 3210 744 4.3 291.8 1203 24 (-114) 39 (-98)	2726 710 3.8 247.8 877	11.0 153.3 2661 683 3.9 241.9 845	12.4 172.1 2834 707 4.0 257.6 819 :	12.9 212.3 442b 822 3.4 368.9 1034 3 12.7 207.3 3383 742 4.6 307.6 998 3	11.6 225.4 4039 836 4.8 336.6 1210 3	11.4 220.8 3664 824 4.4 305.3 1097	13.0 172.5 3373 818 4.1 281.1 907	12.6 219.7 3195 754 4.2 290.5 719	3986 876 4.6 332.2 898	2182 878 4.7 346.0 1029 25 (-151) 36 (-83) 61 (-23	11.4 162.4 4232 888 4.8 325.5 1307 20 (-139) 61 (-151) 84 (-27	11.9 208.9 4777 939 5.1 367.5 1175 26 (-155) 42 (-80) 68 (-23)	12.5 204.9 3598 748 4.8 299.8 703 33 (-232) 76 (-337) 109 (56 11 2 203.7 4147 8.59 4.8 34.56 820 23 (-140) 74 (-260) 97 (-40	3576 828 4.3 255.4 767 34 (-258) 79 (-351) 113 (-61	4704 908 5.2 361.8 902 29 (207) 88 (357) 117 (56	3994 896 4.5 285.3 910 34 (217) 72 (308) 106 (52	3536 845 4.2 2526 850 39 (250) 77 (364) 116 (61	21 (115) 100 (273) 121 (38	(raius) (raius

# All-Time Results vs. SE lorida State and

### **AI ARAMA**

	Alabama	leads	22-14
--	---------	-------	-------

	111110		, iciiiio	11
		UF	ALA	
1916	L	0	16	Jacksonville
1921	W	9	2	Tuscaloosa
1923	W	16	2 6	Birmingham
1925	L	0	34	Montgomery
1926	L	0	49	Montgomery
1927	W	13	6	Montgomery
1930	L	0	20	Gainesville
1931	L	0	41	Birmingham
1948	L	28	34	Tuscaloosa
1949	L	13	35	Gainesville
1950	L	13	41	Jacksonville
1951	W	30	21	Tuscaloosa
1963	W	10	6	Tuscaloosa
1964	L	14	17	Tuscaloosa
1970	L	15	46	Tuscaloosa
1971	L	0	38	Gainesville
1972	L	7	24	Tuscaloosa
1973	L	14	35	Gainesville
1978	L	12	23	Tuscaloosa
1979	Ţ	0	40	Gainesville
1986	L	7	21	Gainesville
1987	W	23	14	Birmingham
1990	W	17	13	Tuscaloosa
1991	W	35	0	Gainesville
1992	L	21	28	Birmingham*
1993	W	28	13	Birmingham*
1994	W	24	23	Atlanta*
1996	W	45	30	Atlanta*
1998	W	16	10	Tuscaloosa
1999	L/OT	39	40	Gainesville
1999	Ţ	7	34	Atlanta*
2005	L	3	31	Tuscaloosa
2006	W	28	13	Gainesville
2008	W	31	20	Atlanta*
2009	Ĺ	13	32	Atlanta*
2010	L	6	31	Tuscaloosa

\*SEC Championship Game

### **ARKANSAS**

### Florida leads 8-1

		UF	ARK	
1982	L	24	28	Houston^
1995	W	34	3	Atlanta*
1996	W	42	7	Fayetteville
1997	W	56	7	Gainesville
2003	W	33	28	Fayetteville
2004	W	45	30	Gainesville
2006	W	38	28	Atlanta*
2008	W	38	7	Fayetteville
2009	W	23	20	Gainesville

<sup>\*</sup>SEC Championship Game

### **AUBURN**

### Auburn leads 42-37-2

	лио	urnu	euus 5	t2-J/-2
		UF	AU	
1912	L	13	27	Auburn
1913	L	0	23	Auburn
1914	L	0	20	Jacksonville
1915	L	0	7	Auburn
1916	L	0	20	Jacksonville
1917	L	0	68	Auburn
1927	W	33	6	Auburn
1928	W	27	0	Gainesville
1929	W	19	0	Montgomery
1930	W	7	0	Auburn
1931	W	13	12	Jacksonville
1932	L	6	21	Montgomery
1933	W	14	7	Gainesville
1934	W	11	7	Montgomery
1935	L	6	27	Miami
1936	L	0	13	Columbia
1937	L	0	14	Jacksonville
1938	W	9	7	Jacksonville
1939	T	7	7	Auburn
1940	L	7	20	Columbia
1942	W	6	0	Gainesville
1945	L	0	19	Auburn
1946	L	12	47	Gainesville
1947	L	14	20	Montgomery

1948	W	15	9	Auburn
1949	T	14	14	Mobile
1950	W	27	7	Gainesville
1951	L	13	14	Auburn
1952	W	31	21	Gainesville
1953	L	7	16	Auburn
1954	W	19	13	Gainesville
1955	L	0	13	Auburn
1956	W	20	0	Gainesville
1957	L	0	13	Auburn
1958	Ī	5	6	Gainesville

1747	1	14	14	MODIIC
1950	W	27	7	Gainesville
1951	L	13	14	Auburn
1952	W	31	21	Gainesville
1953	L	7	16	Auburn
1954	W	19	13	Gainesville
1955	L	0	13	Auburn
1956	W	20	0	Gainesville
1957	L	0	13	Auburn
1958	L	5	6	Gainesville
1959	L	0	6	Auburn
1960	L	7	10	Gainesville
1961	L	15	32	Auburn
1962	W	22	2	Gainesville
1963	L	0	19	Auburn
1964	W	14	0	Gainesville
1965	L	17	28	Auburn
1966	W	30	27	Gainesville
1967	L	21	26	Auburn
1968	L	13	24	Gainesville
1969	L	12	38	Auburn
1970	L	14	63	Gainesville
1971	L	7	40	Auburn
1972	L	20	26	Gainesville
1973	W	12	8	Auburn
1974	W	25	14	Gainesville
1975	W	31	14	Auburn
1976	W	24	19	Gainesville
1977	L	14	29	Auburn
1978	W	31	7	Gainesville
1979	L	13	19	Auburn
1980	W	21	10	Gainesville
1981	L	12	14	Auburn
1982	W	19	17	Gainesville
1983	L	21	28	Auburn
1984	W	24	3	Gainesville

1985 XX/ 14 10 Auburn Gainesville 1986 W 18 17 29 1987 L Auburn Gainesville 1988 L 0 16 1989 I. 10 Auburn w 48 Gainesville 1990 W 10 1991 31 24 Auburn w 1992 Gainesville 1993 L 35 38 Auburn 1994 I. 33 36 Gainesville Ŵ 1995 49 38 Auburn w 1996 10 Gainesville 51 w 1997 24 10 Auburn w Gainesville 1998 2.4 3 ŵ 1999 32 14 Auburn Gainesville W 2000 38 ŵ 2000 28 6 Atlanta\*

L L \*SEC Championship Game

17

17

Ι. 2.0 23

W/OT 30 23

2001

2002

2006

2007

### **FLORIDA STATE**

27

20

Auburn

Auburn

Gainesville

Gainesville

### Florida loade 33-20-2

Fioriaa leaas 33-20-2						
		UF	FSU			
1958	W	21	7	Gainesville		
1959	W	18	8	Gainesville		
1960	W	3	0	Gainesville		
1961	T	3	3	Gainesville		
1962	W	20	7	Gainesville		
1963	W	7	0	Gainesville		
1964	L	7	16	Tallahassee		
1965	W	30	17	Gainesville		
1966	W	22	19	Tallahassee		
1967	L	16	21	Gainesville		
1968	W	9	3	Tallahassee		
1969	W	21	6	Gainesville		
1970	W	38	27	Tallahassee		
1971	W	17	15	Gainesville		
1972	W	42	13	Tallahassee		
1973	W	49	0	Gainesville		
1974	W	24	14	Tallahassee		
1975	W	38	8	Gainesville		
1976	W	33	26	Tallahassee		
1977	L	9	37	Gainesville		
1978	L	21	38	Tallahassee		
1979	L	16	27	Gainesville		

L W W Tallahassee 1981 35 Gainesville 1982 13 10 Tallahassee W 1983 53 14 Gainesville 1984 17 Tallahassee W W 1985 38 14 Gainesville 1986 17 13 Tallahassee Gainesville 1987 14 28 1988 L 17 52 Tallahassee 1989 17 24 Gainesville 1990 30 45 Tallahassee W L 1991 14 Gainesville 45 1992 24 Tallahassee 1993 L T 21 33 Gainesville 1994 31 31 Tallahassee Ľ W 1995 17 23 New Orleans^ 1995 35 24 Gainesville 1996 L W W 21 24 Tallahassee 1997 52 20 New Orleans^ 1998 32 29 Tallahassee 1999 L 23 7 30 Gainesville 2000 30 Tallahassee 2001 W 37 13 Gainesville 2002 L 14 31 Tallahassee 2003 34 38 Gainesville L W W W 2004 20 13 Tallahassee 2005 34 Gainesville 14 2006 21 Tallahassee 2007 45 12 Gainesville W W 2008 45 15 Tallahassee 2009 37 10 Gainesville 2010 L Tallahassee

^ Sugar Bowl

### **GEORGIA**

### Georgia leads 50-36-2

Georgia ieaus 50-50-2							
		UF	UGA				
1915	L	0	39	Jacksonville			
1916	L	0	21	Athens			
1919	L	0	16	Tampa			
1920	L	0	56	Athens			
1926	L	9	32	Athens			
1927	L	0	28	Jacksonville			
1928	W	26	0	Savannah			
1929	W	18	6	Jacksonville			
1930	T	0	0	Savannah			
1931	L	6	33	Gainesville			
1932	L	12	33	Athens			
1933	L	0	14	Jacksonville			
1934	L	0	14	Jacksonville			
1935	L	0	7	Jacksonville			
1936	L	8	26	Jacksonville			
1937	W	6	0	Jacksonville			
1938	L	6	19	Jacksonville			
1939	L	2	6	Jacksonville			
1940	W	18	13	Jacksonville			
1941	L	3	19	Jacksonville			
1942	L	0	75	Jacksonville			
1944	L	12	38	Jacksonville			
10/5	T	Λ	24	T 1			

lle lle lle lle 1945 0 Jacksonville 1946 14 33 Jacksonville 1947 L 6 34 Jacksonville L W L 1948 12 20 Jacksonville 1949 2.8 . Jacksonville 1950 0 6 . Iacksonville 1951 6 . Jacksonville L W W L W 1952 0 30 Tacksonville 1953 1954 21 7 14 . Jacksonville 13 Tacksonville 1955 19 13 . Jacksonvill*e* 1956 28 0 Tacksonville 1957 1958 W W 22 0 . Iacksonville 6 . Iacksonville 10 1959 L W 21 Iacksonville 1960 2.2 14 . Iacksonville W W 21 1961 14 Jacksonville 1962 23 15 . Jacksonvill*e* W 21 1963 14 Jacksonville 1964 I. 14 . Jacksonvill*e* W L 14 1965 10 Iacksonville 1966 2.7 Iacksonville W 16 1967 17 Iacksonville 1968 L 0 51 Iacksonville

49

10

10

10

Jacksonville

Jacksonville

Jacksonville

Jacksonville

Jacksonville

1971

1972

1973

1974

1975

W 11

16 17

<b>KENTUCKY</b> Florida leads 44-17						
	200	UF	UK	/		
1917 1926 1927 1931 1935 1936 1937 1948 1949	L W L L W L	0 13 27 2 6 0 6 15 0	52 18 6 7 15 7 0 34 35	Lexington Jacksonville Jacksonville Jacksonville Lexington Lexington Gainesville Lexington Tampa		
1950 1951 1952 1953 1954 1955 1956 1957	L W L W L L	6 6 27 13 21 7 8 14	40 14 0 26 7 10 17 7	Lexington Gainesville Gainesville Lexington Gainesville Lexington Gainesville Lexington		
1967 1968 1969 1970 1971 1972 1973	W W W W W	28 16 31 24 35 40 20	12 14 6 13 24 0 18	Gainesville Lexington Gainesville Tampa Gainesville Gainesville Gainesville		
1974 1975 1976 1977 1978 1979 1980 1981	L W L W L W	24 48 9 7 18 3 17 31	41 7 28 14 16 31 15 12	Lexington Gainesville Lexington Gainesville Lexington Gainesville Lexington Gainesville		
1982 1983 1984 1985 1986 1987 1988 1989	W W W W L W W W	39 24 25 15 3 27 24 38 47	13 7 17 13 10 14 19 28 15	Lexington Gainesville Lexington Gainesville Lexington Gainesville Lexington Gainesville Lexington Gainesville Lexington		

1969

1970

Т

W/

13 13

24

Iacksonville

Jacksonville

1991	W	35	26	Gainesville
1992	W	35	19	Gainesville
1993	W	24	20	Lexington
1994	W	73	7	Gainesville
1995	W	42	7	Lexington
1996	W	65 55	0 28	Gainesville
1997 1998	W	51	26 35	Lexington Gainesville
1999	W	38	10	Lexington
2000	W	59	31	Gainesville
2001	W	44	10	Lexington
2002	W	41	31	Gainesville
2003	W	24	21	Lexington
2004	W	20	3	Gainesville
2005	W	49	28	Lexington
2006 2007	W	26 45	7 37	Gainesville
2007	W	63	5/ 5	Lexington Gainesville
2009	W	41	7	Lexington
2010	W	48	14	Gainesville
			LSU	
	El			0-24-3
	rior			0-24-3
1007	τ.	UF	LSU	D D
1937 1941	L L	0 7	19 10	Baton Rouge
1941	Ť	21	21	Baton Rouge Gainesville
1954	Ĺ	7	20	Baton Rouge
1955	W	18	14	Gainesville
1956	W	21	6	Baton Rouge
1957	W	22	14	Gainesville
1958	L	7	10	Baton Rouge
1959	Ţ	0	9	Gainesville
1960	Ļ	13	10	Baton Rouge
1961	L L	0	23	Gainesville
1962 1963	L L	0	23 14	Baton Rouge Gainesville
1963	W	20	6	Baton Rouge
1701	VV	20	U	Daton Rouge

W 

W 

W 

Ĺ 7

Ŵ 

W 

L

L

L 7 

W 

W 

W 

L 

L 

W 

W

W

W

W

W 

W 

W 

W 

W 

W 

W

W

W 

W 

W 

W

W

W 

W

7

MIAMI

Miami leads 27-25 UF UM

Gainesville

Miami

Miami

Miami

Baton Rouge

W W Gainesville ze Miami w Orlando w 22 Miami ge Ï Gainesville I. ge Miami Gainesville L Gainesville Miami W Gainesville Baton Rouge W Gainesville Gainesville Tampa Baton Rouge W Miami Gainesville

^ Sugar Bowl

L 

W

I.

W 

L 

W 

W 27

W

L L 

L W L

L 

L 

Ŵ 

Ŵ 

W 

Ŵ 

W

W 

W

W W 

w 

15 17

7

Miami

New Orleans^

Gainesville

Gainesville

Gainesville

Gainesville

Gainesville

Gainesville

Gainesville

Gainesville

Jacksonville

Jacksonville

Gainesville

Gainesville

Gainesville

Gainesville

Gainesville

Gainesville

### **OLE MISS**

Ole Miss leads 13-9-1							
		UF	MISS				
1926	L	7	12	Gainesville			
1934	T	13	13	Gainesville			
1935	L	6	27	Oxford			
1944	L	6	26	Jacksonville			
1945	W	26	13	Jacksonville			
1946	L	7	13	Jacksonville			
1947	L	6	14	Jacksonville			
1948	L	0	14	Gainesville			
1958	L	3	7	Jacksonville^			
1964	W	30	14	Gainesville			
1965	W	17	0	Oxford			
1972	W	16	0	Oxford			
1973	L	10	13	Gainesville			
1980	W	15	3	Oxford			
1981	W	49		Gainesville			
1988	W	27	15	Jackson			
1989	L	19	24	Gainesville			
1994	W	38	14	Oxford			
1995	W	28	10	Gainesville			
2002	L	14	17	Oxford			
2003	L	17	20	Gainesville			
2007	W	30	24	Oxford			
2008	L	30	31	Gainesville			
^ Gator	Bowl						

### MISSISSIPPI STATE

Florida leads 33-18-2

	100000000000000000000000000000000000000					
		UF	MSU			
1923	Т	13	13	Jacksonville		
1924	W	27	0	Montgomery		
1925	W	12	0	Tampa		
1936	L	0	7	Gainesville		
1937	L	13	14	Starkville		
1938	L	0	22	Starkville		
1939	L	0	14	Gainesville		

Gainesville Starkville Gainesville Gainesville W W W Ź0 Gainesville Starkville L L 7 Gainesville Gainesville W W T Gainesville Iackson Gainesville W Iackson Gainesville T. W Gainesville Ŵ **Jackson** Gainesville Ŵ W Iackson Ŵ Gainesville Iackson W L Gainesville Jackson Gainesville W W Jackson W W W . Gainesville 22 Jackson . Gainesville Jackson W 7 Gainesville L W W Jackson Ź7 12 Gainesville Starkville W 22 Gainesville 2.7 Starkville L Starkville W Gainesville Ŵ Gainesville W Tampa Gainesville Ŵ 7 W Orlando Starkville W Gainesville Starkville W Gainesville Starkville W Gainesville W Starkville 

### Gainesville **SOUTH CAROLINA**

	Flo	rida i	leads 2	23-5-3
		UF	USC	
1911	Т	6	6	Columbia
1912	W	10	6	Gainesville
1913	L	0	13	Columbia
1917	W	21	13	Gainesville
1919	W	13	0	Columbia
1921	T	7	7	Tampa
1929	W	20	7	Columbia
1931	T	6	6	Tampa
1935	W	22	0	Tampa
1936	L	0	7	Columbia
1939	L	0	6	Columbia
1964	W	37	0	Gainesville
1992	W	14	9	Gainesville
1993	W	37	26	Columbia
1994	W	48	17	Gainesville
1995	W	63	7	Columbia
1996	W	52	25	Gainesville
1997	W	48	21	Columbia
1998	W	33	14	Gainesville
1999	W	20	3	Columbia
2000	W	41	21	Gainesville
2001	W	54	17	Columbia
2002	W	28	7	Gainesville
2003	W	24	22	Columbia
2004	W	48	14	Gainesville
2005	L	22	30	Columbia
2006	W	17	16	Gainesville
2007	W	51	31	Columbia
2008	W	56	6	Gainesville
2009	W L	24 14	14	Columbia Gainesville
2010	L	14	36	Gainesville
		TEMI	HECC	CC

### TENNESSEE Florida Leads, 21-19

W

14 Nashville

	UF	UT	
1916 L	0	24	Tampa
1921 L	0	9	Knoxville
1928 L	12	13	Knoxville

Jacksonville

. Jacksonville

<b>VANDERBILT</b> Florida leads 33-9-2						
	Ū	ΙF	VU			
1945	L	0	7	Gainesville		
1946	L	0	20	Nashville		
1949	L	17	22	Jacksonville		
1950	W	31	27	Nashville		
1951	W	33	13	Gainesville		
1952	L	13	20	Nashville		
1955	L	6	21	Nashville		
1956	W	21	7	Nashville		
1957	W	14	7	Gainesville		
1958	Ţ	6	6	Gainesville		
1959	L W	6	13	Nashville		
1960	W	12 7	0	Gainesville		
1961	W		0	Nashville		
1962	W	42 21	7 0	Gainesville Nashville		
1963 1966	W	13	0	Nashville		
1966	W	27	22	Gainesville		
1967	W T	14	14	Nashville		
1969	W	41	20	Gainesville		
1974	L.	10	24	Nashville		
1975	W	35	0	Gainesville		
1982	Ľ	29	31	Nashville		
1983	W	29	10	Gainesville		
1988	Ë	9	24	Nashville		
1989	W	34	11	Gainesville		
1992	W	41	21	Nashville		
1993	W	52	0	Gainesville		
1994	W	$\overline{24}$	7	Nashville		
1995	W	38	7	Gainesville		
1996	W	28	21	Nashville		
1997	W	20	7	Gainesville		
1998	W	45	13	Nashville		
1999	W	13	6	Gainesville		
2000	W	43	20	Nashville		
2001	W	71	13	Gainesville		
2002	W	21	17	Nashville		
2003	W	35	17	Gainesville		
2004	W	34	17	Nashville		
2005	W/2OT	49	42	Gainesville		
2006	W	25	19	Nashville		
2007	W	49	22	Gainesville		
2008	W	42	14	Nashville		
2009	W	27	3	Gainesville		

# Shutout and Margin of Victory Games

1906 Ca	inesville AC6-0	1930 N.C. State 27-0
		1930 Auburn
		1930 Chicago 19-0
		1930 Clemson 27-0
1906 Jac	ksonville AC 39-0	1931 N.C. State 31-0
1907 Co	lumbia AC 6-0	1932 Sewanee 19-0
		1933 Stetson 28-0
	ksonville AC 17-0	1933 North Carolina 9-0
		1933 Maryland 19-0
-		
	0	1934 N.C. State
-		1934 Stetson 14-0
		1935 Stetson
1909 Rol	llins 14-0	1935 Sewanee 20-0
1909 Oly	ympics11-0	1935 South Carolina 22-0
		1936 Stetson 32-0
		1937 Stetson 18-0
		1937 Sewanee 21-0
	orgia A&M 52-0	
		1937 Georgia 6-0
	llins	1938 Tampa
	arleston	1939 Stetson 21-0
	lumbia	1939 Boston College 7-0
		1939 Tampa 7-0
1911 Ste	etson	1939 Maryland 14-0
1911 Co	llege of Charleston 21-0	1939 Miami 13-0
1912 Co	llege of Charleston 78-0	1940 Tampa 23-0
		1940 Maryland 19-0
		1941 Randolph Macon 26-0
		1941 Miami 14-0
		1942 Randolph Macon 45-0
		1942 Auburn 6-0
		1944 Miami 13-0
		1945 SW Louisiana 45-0
1914 Wo	offord36-0	1945 Presbyterian 41-0
1914 Cit	tadel	1949 The Citadel 13-0
1914 Me	ercer14-0	1951 Wyoming 13-0
		1952 The Citadel
		1952 Georgia 30-0
		1952 Kentucky 27-0
		· · · · · · · · · · · · · · · · · · ·
		1953 Stetson
		1953 The Citadel 60-0
		1954 Mississippi State 7-0
		1954 Tennessee 14-0
1920 Me	ercer 30-0	1955 George Washington 28-0
1920 Ste	etson	1956 Mississippi State 26-0
1920 Ste	etson	1956 Rice 7-0
		1956 Auburn 20-0
	•	1956Georgia
1921 Me	ercer	1957 Wake Forest 27-0
		1957 Georgia
		1957 Miami
	nerican Legion 14-0	1959 Tulane
	oward College 57-0	1960 Florida State 3-0
	ssissippi College 58-0	1960 Vanderbilt 12-0
1922 Og	glethorpe 12-0	1960 Miami 18-0
1923 Rol	llins 28-0	1961 Vanderbilt 7-0
1923 Ste	etson	1963 Vanderbilt 21-0
1923 Sou	uthern 53-0	1963 Florida State 7-0
		1964 South Carolina 37-0
	nke Forest 34-0	1964 Auburn
	orida Southern 27-0	1965 Ole Miss 17-0
	ssissippi State 27-0	1966 Vanderbilt 13-0
		1967 Illinois 14-0
		1967 Tulane
1925 Flo	orida Southern 9-0	1970 Richmond 20-0
1925 Rol	llins65-0	1972 Ole Miss 16-0
	4	1972 Kentucky 40-0
		1973 Florida State 49-0
		1975 Vanderbilt
		1978 Mississippi State 34-0
		1980 Louisville
		1984 Syracuse
		1984 Georgia
	uthern 54-0	1985 LSU 20-0
1929 Au	burn 19-0	1985 SW Louisiana 45-0

1987 Tulsa 52-0
1987 Cal-State Fullerton 65-0
1988 Montana State 69-0
1988 Indiana State 58-0
1988 Mississippi State 17-0
1989 Mississippi State 21-0
1990 Akron 59-0
1991 Alabama
1991 LSU 16-0
1993 Vanderbilt 52-0
1994 Tennessee 31-0
1996 Kentucky 65-0
2000 Middle Tennessee 55-0
2001 Mississippi State 52-0
2006 Central Florida 42-0
2006 Western Carolina 62-0

ı	BY C	)EC/	ADE	
1906-09:				. 16
1910-19:				. 24
1920-29:				. 34
1930-39:				24
1940-49:				. 10
1950-59:				. 17
1960-69:				. 12
1970-79:				. 6
1980-89:				. 11
1990-99:				. 6
2000-09:				. 4
2010-pres	sent:			. 0

### **TOTAL SHUTOUTS: 164**

# Margin of Victory of 40+ Points

1910	Georgia A&M	52-0	1993	SW Louisiana	61-14
1912	College of Charleston	78-0	1993	Vanderbilt	52-0
1912	Tampa AC	44-0	1994	New Mexico State	70-21
1913	Florida Southern	144-0	1994	Kentucky	73-7
1914	Florida Southern	59-0	1995	South Carolina	63-7
1915	Florida Southern	45-0	1996	Georgia Southern	62-14
1919	Mercer	48-0	1996	Kentucky	65-0
1919	Stetson	64-0	1996	LSU	56-13
1922	Howard College	57-0	1996	Auburn	51-10
1922	Mississippi College	58-0	1996	Georgia	47-7
1923	Florida Southern	53-0	1997	Central Michigan	82-6
1924	Rollins	77-0	1997	Arkansas	56-7
1925	Rollins	65-0	2000	Middle Tennessee	55-0
1925	Clemson	42-0	2001	Louisiana-Monroe	55-6
1928	Mercer	73-0	2001	Mississippi State	52-0
1928	Sewanee	71-6	2001	Vanderbilt	71-13
1928	Washington & Lee	60-6	2002	UAB	51-3
1929	Southern	54-0	2003	San Jose State	65-3
1930	Georgia Tech	55-7	2003	Florida A&M	63-3
1940	Miami	46-6	2006	UCF	42-0
1941	Tampa	46-6	2006	Western Carolina	62-0
1942	Randolph Macon	45-0	2007	Western Kentucky	49-3
1945	SW Louisiana	45-0	2008	Hawaii	56-10
1945	Presbyterian	41-0	2008	Kentucky	63-5
1952	Clemson	54-13	2008	South Carolina	56-6
1953	Stetson	45-0	2008	The Citadel	70-19
1953	Citadel	60-0	2009	Charleston Southern	62-3
1958	Arkansas State	51-7	2009	Troy	56-6
1959	Virginia	55-10	2009	FIÚ	62-3
1969	North Carolina	52-2	2010	Vanderbilt	55-14
1972	Kentucky	40-0			
1973	Florida Śtate	49-0	TOTAL 4	40+ POINT WINS: 77	
1975	Kentucky	48-7			
1977	Rice	48-3		BV DEGADE	
1981	Ole Miss	49-3		BY DECADE	
1982	West Texas State	77-14		1906-09: 0	
1984	Tulane	63-21		1910-19: 8	
1985	SW Louisiana	45-0		1920-29:10	
1986	Kent State	52-9		1930-39: 1	
1987	Tulsa	52-0		1940-49:5	
1987	Cal-State Fullerton	65-0		1950-59: 5	
1988	Montana State	69-0		1960-69: 1	
1988	Indiana State	58-0		1970-79: 4	
1990	Oklahoma State	50-7		1980-89: 9	
1990	Akron	59-0		1990-99:16	
1990	Auburn	48-7		2000-09:17	
1993	LSU	58-3		2010-present: 1	
				1	

# **Situational Records**

### Record vs. Defending National Champion

11/13/26	Alabama (Montgomery)	L	0-49
11/12/27	Alabama (Montgomery)	W	13-6
10/19/29	Georgia Tech (Atlanta)	L	6-19
11/15/52	Tennessee (Knoxville)	L	12-26
11/1/58	Auburn (Gainesville)	L	5-6
10/24/59	LSU (Gainesville)	L	0-9
10/8/77	Pittsburgh (Gainesville)	T	17-17
10/13/79	Alabama (Gainesville)	L	0-40
11/7/81	Georgia (Jacksonville)	L	21-26
9/1/84	Miami (Tampa)	L	20-32
12/4/93	Alabama* (Birmingham)	W	28-13
11/26/94	Florida State (Tallahassee)	T	31-31
9/18/99	Tennessee (Gainesville)	W	23-21
11/18/00	Florida State (Tallahassee)	L	7-30
9/7/02	Miami (Gainesville)	L	16-41
10/11/08	LSU (Gainesville)	W	51-21
10/2/10	Alabama (Tuscaloosa)	L	6-31

\*SEC Championship Game

All-Time: 4-11-2 At home: 2-4-1 Away: 1-5-1 Neutral sites: 1-2-0 Vs. SEC teams: 4-7-0

### **Before and After Bye Weeks**

(Since 1990)

Overall after a bye: 28-8 Home after a bye: 8-2 Away after a bye: 8-4 Neutral after a bye: 12-2	Overall before a bye: 25-11 Home before a bye: 17-3 Away before a bye: 8-8
--	--

### **URBAN MEYER**

### Meyer After a Bye Week: 8-0 (2-0 Home, 3-0 Away, 3-0 Neutral)

•	o (= 0 110me, 5 0 11ma), 5	0 1 10000	)
10/29/05	Georgia (Jacksonville)	W	14-10
11/26/05	Florida State (Gainesville)	W	34-7
10/28/06	Georgia (Jacksonville)	W	21-14
10/20/07	Kentucky (Lexington)	W	45-37
9/20/08	Tennessee (Knoxville)	W	30-6
10/25/08	Kentucky (Gainesville)	W	63-5
10/10/09	LSU (Baton Rouge)	W	13-3
10/30/10	Georgia (Jacksonville)	W	34-31/OT

# Meyer Before a Bye Week: 3-5 (2-1 Home, 1-4 Away)

10/15/05	LSU (Baton Rouge)	L	17-21
11/12/05	South Carolina (Columbia)	L	22-30
10/14/06	Auburn (Auburn)	L	17-27
10/06/07	LSU (Baton Rouge)	L	24-28
9/6/08	Miami (Gainesville)	W	26-3
10/11/08	LSU (Gainesville)	W	51-21
	Kentucky (Lexington)	W	41-7
10/16/10	Mississippi St. (Gainesville)	L	7-10

### **RON ZOOK**

### Zook After a Bye Week: 2-2 (0-1 Home, 0-1 Away, 2-0 Neutral)

11/2/02	Georgia (Jacksonville)	W	20-13
11/30/02	Florida State (Tallahassee)	L	14-31
11/1/03	Georgia (Jacksonville)	W	16-13
11/29/03	Florida State (Gainesville)	L	34-38

### Zook Before a Bye Week: 4-0 (2-0 Home, 2-0 Away)

10/19/02	Auburn (Gainesville)	W	30-23
11/16/02	South Carolina (Gainesville)	W	28-7
10/18/03	Arkansas (Fayetteville)	W	33-28
11/15/03	South Carolina (Columbia)	W	24-22

# **Memorable Rain Games**

(Since 1969)

### Rain amounts from weather underground (wunderground.com)

Date	Opponent	Site	Result	Rain
Nov. 9, 1969	Georgia	Jacksonville	L, 51-0	N/A
Nov. 25, 1972	LSU	Gainesville	T, 3-3	1.45 in.
Sept. 19, 1992	Tennessee	Knoxville	L, 31-14	N/A
Oct. 30, 1993	Georgia	Jacksonville	W, 33-26	3.12 in
Sept. 17, 1994	Tennessee	Knoxville	W, 31-0	N/A
Sept. 16, 1995	Tennessee	Gainesville	W, 62-37	N/A
@ Sept. 14, 2002	Ohio	Gainesville	W, 34-6	N/A
Sept. 21, 2002	Tennessee	Knoxville	W, 30-13	1.70 in.
# Sept. 11, 2004	Eastern Michigan	Gainesville	W, 49-10	0.17 in
\$ Sept. 1, 2007	Western Kentucky	Gainesville	W, 49-3	0.08 in
Nov. 29, 2008	Florida State	Tallahassee	W, 45-15	1.34 in

@-46 minute lightning delay

#-104 minute lightning delay

### **STEVE SPURRIER**

### Spurrier After a Bye Week: 18-6 (6-1 Home, 5-3 Away, 7-2 Neutral)

11/3/90	Auburn (Gainesville)	W	48-7
12/1/90	Florida State (Tallahassee)	L	30-45
11/2/91	Auburn (Auburn)	W	31-10
11/30/91	Florida State (Gainesville)	W	14-9
10/1/92	Mississippi State (Starkville)	L	6-30
10/2/93	Mississippi State (Gainesville)	W	38-24
10/30/93	Georgia (Jacksonville)	W	33-26
10/1/94	Ole Miss (Oxford)	W	38-14
10/29/94	Georgia (Gainesville)	W	52-14
9/30/95	Ole Miss (Gainesville)	W	28-10
10/28/95	Georgia (Athens)	W	52-17
10/21/96	Tennessee (Knoxville)	W	35-29
11/2/96	Georgia (Jacksonville)	W	47-7
11/30/96	Florida State (Tallahassee)	L	21-24
9/20/97	Tennessee (Gainesville)	W	33-20
11/1/97	Georgia (Jacksonville)	L	17-37
10/31/98	Georgia (Jacksonville)	W	38-7
10/30/99	Georgia (Jacksonville)	W	30-14
12/4/99	Alabama (Atlanta)*	L	7-34
10/28/00	Georgia (Jacksonville)	W	34-23
12/2/00	Auburn (Atlanta)*	W	28-6
9/22/01	Kentucky (Lexington)	W	44-10
10/27/01	Georgia (Jacksonville)	W	24-10
12/1/01	Tennessee (Gainesville)	L	32-34

\*SEC Championship Game

# Spurrier Before a Bye Week: 18-6 (13-2 Home, 5-4 Away)

	10-0 (13-2 Hollie, 3-4 Awa	Ly)	
10/20/90	Akron (Gainesville)	W	59-0
11/17/90	Kentucky (Lexington)	W	47-15
10/19/91	Northern Illinois (Gainesville)	W	41-10
11/16/91	Kentucky (Gainesville)	W	35-26
9/19/92	Tennessee (Knoxville)	L	14-31
9/18/93	Tennessee (Gainesville)	W	41-34
10/16/93	Auburn (Auburn)	L	35-38
9/17/94	Tennessee (Knoxville)	W	31-0
10/15/94	Auburn (Auburn)	L	33-36
9/16/95	Tennessee (Gainesville)	W	62-37
10/14/95	Auburn (Auburn)	W	49-38
9/7/96	Georgia Southern (Gainesville)	W	62-14
10/19/96	Auburn (Gainesville)	W	51-10
11/16/96	South Carolina (Gainesville)	W	52-25
9/6/97	Central Michigan (Gainesville)	W	82-6
10/18/97	Auburn (Auburn)	W	24-10
10/17/98	Auburn (Gainesville)	W	24-3
10/16/99	Auburn (Auburn)	W	32-14
11/20/99	Florida State (Gainesville)	L	23-30
10/14/00	Auburn (Gainesville)	W	38-7
11/18/00	Florida State (Tallahassee)	L	7-30
9/8/01	Louisiana-Monroe (Gainesville)	W	55-6
10/14/01	Auburn (Gainesville)	L	20-23
11/17/01	Florida State (Gainesville)	W	37-13

<sup>\$ –</sup> Game called with 8:23 left in fourth quarter after 72 minute delay due to lighting

	<b>UF on ES</b>	PN's <i>College Gan</i>	neDay		11/6/10 11/13/10	Vanderbilt South Carolina	White/Blue Blue/Blue	W L	55-14 14-36
11/25/95 1/2/96	Gainesville, Fla. Tempe, Ariz.	Florida (3) vs. Florida State (6) Florida (2) vs. Nebraska (1) (Fies	ta Bowl) I		11/20/10 11/27/10	Appalachian State Florida State	Blue/White White/Blue	W L	48-10 7-31
9/21/96 11/30/96	Knoxville, Tenn. Tallahassee, Fla.	Florida (4) at Tennessee (2) Florida (1) at Florida State (2)	W I	₹ 35-29	1/1/11	Penn State	White/White	W	37-24
1/2/97	New Orleans, La.	Florida (3) vs. Florida State (1) (Sugar Bowl)	V		Date	Opponent	<b>9 Season</b> Top/Pant	W/L	Score
9/20/97	Gainesville, Fla.	Florida (3) vs. Tennessee (4) Florida (1) at LSU (14)	W I	V 33-20	9/5/09 9/12/09	Charleston Southern Troy	Blue/White Blue/White	W W	62-3 56-6
10/11/97 10/18/97	Baton Rouge, Fla. Auburn, Ala.	Florida (7) at Auburn (6)	W	V 24-10	9/19/09	Tennessee	Blue/Blue	W W	23-13 41-7
11/22/97 9/18/99	Gainesville, Fla. Gainesville, Fla.	Florida (10) vs. Florida State (2) Florida (4) vs. Tennessee (2)	Z.	V 23-21	9/26/09 10/10/09	Kentucky LSU	White/Blue Blue/Blue	W	13-3
10/30/99 11/20/99	Jacksonville, Fla. Gainesville, Fla.	Florida (5) vs. Georgia (10) Florida (3) vs. Florida State (1)	W I		10/17/09 10/24/09	Arkansas Mississippi St.	Blue/White White/White	W W	23-20 29-19
9/16/00	Knoxville, Tenn.	Florida (6) at Tennessee (11)	V	V 27-23	10/31/09 11/7/09	Georgia Vanderbilt	Blue/Blue Blue/White	W W	41-17 27-3
11/18/00 11/10/01	Tallahassee, Fla. Columbia, S.C.	Florida (4) at Florida State (3) Florida (4) at South Carolina (14		₹ 54-17	11/14/09	South Carolina	White/White	W	24-14
12/1/01 9/7/02	Gainesville, Fla. Gainesville, Fla.	Florida (2) vs. Tennessee (5) Florida (6) vs. Miami (1)	I I		11/23/09 11/28/09	FIU Florida State	Blue/While Blue/Blue	W W	62-3 37-10
9/21/02 11/2/02	Knoxville, Tenn.	Florida (10) at Tennessee (4)	X	V 30-13	12/5/09 1/1/10	Alabama Cincinnati	White/White Blue/White	L W	32-13 51-24
11/29/03	Jacksonville, Fla. Gainesville, Fla.	Florida (NR) vs. Georgia (5) Florida (11) vs. Florida State (9)	I	38-34	1/1/10		<b>Season</b>	**	71-21
10/29/05 10/7/06	Jacksonville, Fla. Gainesville, Fla.	Florida (16) vs. Georgia (4) Florida (5) vs. LSU (9)	ZX ZX		Date	Opponent	Top/Pant	W/L	Score
10/14/06 1/8/07	Auburn, Ala. Glendale, Ariz.	Florida (2) at Auburn (11) Florida (2) vs. Ohio State (1)	I	27-17	8/30/08 9/6/08	Hawaii Miami	Blue/White Blue/Blue	W W	56-10 26-3
		(BCS Championship)	Ŋ.		9/20/08	at Tennessee	White/Blue	W	30-6
10/6/07 10/20/07	Baton Rouge, La. Lexington, Ky.	Florida (9) at LSU (1) Florida (14) at Kentucky (8)	I W	V 45-37	9/27/08 10/4/08	Ole Miss at Arkansas	Blue/White White/Blue	L W	30-31 38-7
9/6/08 12/6/08	Gainesville, Fla. Atlanta, Ga.	Florida (5) vs. Miami (NR) Florida (2) vs. Alabama (1)	V	V 26-3	10/11/08 10/25/08	LSU Kentucky (HC)	Blue/Blue Blue/White	W W	51-21 63-5
		(SEC Championship)	V	V 31-20	11/1/08 11/8/08	Georgia at Vanderbilt	White/White White/Blue	W	49-10 42-14
1/8/09		. Florida (1) vs. Oklahoma (2) (BCS Championship)	V		11/15/08	South Carolina	Blue/Blue	W	56-6
10/10/09 11/28/09	Baton Rouge, La. Gainesville, Fla.	Florida (1) at LSU (4) Florida (1) vs. Florida State (NR)	)		11/22/08 11/29/08	The Citadel at FSU	Blue/White White/White	W W	70-19 45-15
12/5/09	Atlanta, Ga.	Florida (1) vs. Alabama (2) (SEC Championship)	I	32-13	12/6/08 1/8/09	vs. Alabama vs. Oklahoma	Blue/Blue White/White	W W	31-20 24-14
Appearance		(OLC Championship)	1	32-13	170707		7 Season		2111
	<b>cord:</b> 21-11 8, <i>UF became the first s</i>	chool to have College GameDay on si	te for its spring	g game.	Date	Opponent	Top/Pant	W/L	Score
Times Hos	sted: 11	At LSU: 1-2			9/1/07 9/8/07	Western Kentucky Troy	Blue/White Blue/White	W W	49-3 59-31
Home Reco	ord: 7-4	At South Carolina			9/15/07 9/22/07	Tennessee Ole Miss	Blue/White White/Blue	W W	59-20 30-24
<b>LSU:</b> 1-0		At Tennessee: 3-0 Neutral Site Appe	earances: 9		9/29/07	Auburn	Blue/White	L	17-20
Miami: 1-1 Tennessee:		Neutral Record: 7 BCS National Ch		: 2-0	10/6/07 10/20/07	LSU Kentucky	Blue/White White/Blue	L W	24-28 45-37
True Road Road Reco		Florida-Georgia: Fiesta Bowl: 0-1	3-0		10/27/07 11/3/07	Georgia Vanderbilt	Blue/White Blue/Blue	L W	30-42 49-22
At Auburn	: 1-1	SEC Championsl	nip: 1-1		11/10/07 11/17/07	South Carolina FAU	White/White Blue/White	W W	51-31 59-20
At Florida At Kentuck		Sugar Bowl: 1-0			11/25/07	FSU	Blue/Blue		45-12
								W	2= /-
		a Urriform Oalaak			1/01/08	Michigan	Blue/Blue	L L	35-41
	Florida'	s Uniform Select	ions		1/01/08  Date	Michigan <b>200</b> Opponent	Blue/Blue <b>Season</b> Top/Pant	L W/L	Score
<i></i>		(Since 2005)	ions		1/01/08  Date 9/1/06	Michigan  200 Opponent Southern Miss	Blue/Blue <b>6 Season</b> Top/Pant  Blue/White	W/L W	<b>Score</b> 34-7
	time Florida wore	(Since 2005)		W, 37-24	1/01/08  Date 9/1/06 9/9/06 9/16/06	Michigan  200  Opponent  Southern Miss Central Florida Tennessee	Blue/Blue  5 Season Top/Pant Blue/White Blue/White White/Blue	L W/L W W W	Score 34-7 42-0 21-20
White tops Blue tops as	time Florida wore and white pants nd blue pants	(Since 2005)  vs. Penn State vs. South Carolina  ys. South Carolina  Vov.	1, 2011 13, 2010	L, 14-36	1/01/08  Date 9/1/06 9/9/06 9/16/06 9/23/06 9/30/06	Michigan  200  Opponent  Southern Miss Central Florida Tennessee Kentucky Alabama	Blue/Blue  6 Season Top/Pant Blue/White Blue/White White/Blue Blue/White Blue/White	L W/L W W W W W W	Score  34-7 42-0 21-20 26-7 28-13
White tops Blue tops as Blue tops as White tops	time Florida wore and white pants nd blue pants nd white pants and blue pants	vs. Penn State ys. South Carolina vs. Appalachian State vs. Florida State Nov.	1, 2011 13, 2010 20, 2010 27, 2010	L, 14-36 W, 48-10 L, 7-31	1/01/08  Date 9/1/06 9/9/06 9/16/06 9/23/06	Michigan  200  Opponent  Southern Miss Central Florida Tennessee Kentucky	Blue/Blue  6 Season Top/Pant Blue/White Blue/White White/Blue Blue/White	L W/L W W W W	Score 34-7 42-0 21-20 26-7
White tops Blue tops as Blue tops as White tops White tops	time Florida wore and white pants nd blue pants and white pants and blue pants and orange pants	vs. Penn State vs. South Carolina vs. Appalachian State vs. Florida State vs. Florida State at Alabama Oct.	1, 2011 13, 2010 20, 2010	L, 14-36 W, 48-10 L, 7-31 L, 3-31	1/01/08  Date 9/1/06 9/9/06 9/16/06 9/23/06 9/30/06 10/7/06 10/14/06 10/28/06	Michigan  200  Opponent  Southern Miss Central Florida Tennessee Kentucky Alabama LSU Auburn Georgia	Blue/Blue  Blue/White Blue/White White/Blue Blue/White Blue/White Blue/White Blue/White Blue/White Blue/White Blue/White	L W/L W W W W W L W	34-7 42-0 21-20 26-7 28-13 23-10 17-27 21-14
White tops as Blue tops as White tops White tops Orange top	time Florida wore and white pants nd blue pants nd white pants and blue pants and orange pants so and white pants	vs. Penn State vs. South Carolina vs. Appalachian State vs. Florida State at Alabama vs. LSU  vs. Florida Carolina vs. LSU  oct.	1, 2011 13, 2010 20, 2010 27, 2010 1, 2005	L, 14-36 W, 48-10 L, 7-31	1/01/08  Date 9/1/06 9/9/06 9/16/06 9/23/06 9/30/06 10/7/06 10/14/06 11/28/06 11/4/06 11/11/06	Michigan  Opponent  Southern Miss Central Florida Tennessee Kentucky Alabama LSU Auburn Georgia Vanderbilt South Carolina	Blue/Blue  Blue/White Blue/White White/Blue Blue/White Blue/White Blue/White Blue/White Blue/White Blue/Blue White/Blue White/Blue Blue/White	L W/L W W W W W W W W W W W W U W W W W W	Score  34-7 42-0 21-20 26-7 28-13 23-10 17-27 21-14 25-19 17-16
White tops as Blue tops as White tops White tops Orange top  Since the Uniforms:	time Florida wore and white pants nd blue pants and blue pants and orange pants and orange pants as and white pants	vs. Penn State vs. South Carolina vs. Appalachian State vs. Florida State at Alabama vs. LSU  vs. Florida Carolina vs. LSU  oct.	1, 2011 13, 2010 20, 2010 27, 2010 1, 2005 9, 2010	L, 14-36 W, 48-10 L, 7-31 L, 3-31	1/01/08  Date 9/1/06 9/9/06 9/16/06 9/23/06 9/30/06 10/7/06 10/14/06 10/28/06 11/4/06 11/11/06 11/18/06 11/25/06	Michigan  200  Opponent  Southern Miss Central Florida Tennessee Kentucky Alabama LSU Auburn Georgia Vanderbilt South Carolina Western Carolina Florida State	Blue/Blue  Blue/White Blue/White White/Blue Blue/White Blue/White Blue/White Blue/White Blue/White Blue/White White/Blue White/Blue White/Blue White/Blue Blue/White Blue/White Blue/White	L W/L W W W W W W W W W W W W W W W W W	34-7 42-0 21-20 26-7 28-13 23-10 17-27 21-14 25-19 17-16 62-0 21-14
White tops all Blue tops at Blue tops at White tops White tops Orange top  Since the Uniforms: Blue Tops 8	time Florida wore and white pants and blue pants and blue pants and blue pants and orange pants and orange pants and white pants are 2005 season, UF	vs. Penn State ys. South Carolina Nov. South Carolina Nov. S. Appalachian State Nov. s. Florida State Nov. at Alabama Oct. vs. LSU Oct.  7 is:  Record Points For: Point 30-6 1432 540	1, 2011 13, 2010 20, 2010 27, 2010 1, 2005 9, 2010	L, 14-36 W, 48-10 L, 7-31 L, 3-31	1/01/08  Date 9/1/06 9/9/06 9/16/06 9/16/06 9/23/06 10/7/06 10/14/06 11/14/06 11/11/06 11/18/06	Michigan  Opponent  Southern Miss Central Florida Tennessee Kentucky Alabama LSU Auburn Georgia Vanderbilt South Carolina Western Carolina	Blue/Blue  5 Season Top/Pant  Blue/White Blue/White Blue/White Blue/White Blue/White Blue/White White/Blue White/Blue White/Blue White/Blue White/White Blue/White Blue/White	L W/L W W W W W L W W W W W U W W W W W W W	34-7 42-0 21-20 26-7 28-13 23-10 17-27 21-14 25-19 17-16 62-0
White tops all blue tops and Blue tops and White tops White tops Orange top  Since the Uniforms: Blue Tops & Blue Tops & White Tops & White Tops & White Tops	time Florida wore and white pants and blue pants and blue pants and blue pants and orange pants as and white pants are white pants as a White Pants & White Pants & White Pants	Vs. Penn State vs. South Carolina Nov. Vs. Florida State vs. Florida State Nov. Florida State Nov. St. SU Oct.  Vis:  Record Points For: Point 30-6 1432 540 10-2 421 204 7-2 294 189	1, 2011 13, 2010 20, 2010 27, 2010 1, 2005 9, 2010	L, 14-36 W, 48-10 L, 7-31 L, 3-31	1/01/08  Date 9/1/06 9/9/06 9/16/06 9/23/06 9/30/06 10/7/06 10/14/06 11/14/06 11/11/06 11/18/06 11/15/06	Michigan  200  Opponent  Southern Miss Central Florida Tennessee Kentucky Alabama LSU Auburn Georgia Vanderbilt South Carolina Western Carolina Florida State Arkansas Ohio State	Blue/Blue  Blue/White Blue/White White/Blue Blue/White Blue/White Blue/White Blue/White Blue/White White/Blue White/Blue White/Blue White/Blue Blue/White Blue/White Blue/White Blue/White Blue/White Blue/White Blue/White	L W/L W W W W W W W W W W W W W W W W W	34-7 42-0 21-20 26-7 28-13 23-10 17-27 21-14 25-19 17-16 62-0 21-14 38-28
White tops all Blue tops at Blue tops at Blue tops at White tops Orange top Orange top Since the Uniforms:  Blue Tops & Blue Tops & Blue Tops & White Tops White Tops White Tops White Tops	time Florida wore and white pants and blue pants and blue pants and blue pants and orange pants and orange pants and white pants and white pants and white pants are 2005 season, UF	(Since 2005)  vs. Penn State vs. South Carolina vs. Appalachian State vs. Florida State vs. Florida State vs. LSU Oct.  7 is:  Record Points For: Point 30-6 1432 540 10-2 421 204 7-2 294 189 14-3 464 313 1-1 52 59	1, 2011 13, 2010 20, 2010 27, 2010 1, 2005 9, 2010	L, 14-36 W, 48-10 L, 7-31 L, 3-31	1/01/08  Date 9/1/06 9/9/06 9/16/06 9/16/06 9/23/06 10/7/06 10/14/06 11/4/06 11/14/06 11/11/06 11/18/06 11/25/06 12/2/06 1/8/06  Date	Michigan  200  Opponent  Southern Miss Central Florida Tennessee Kentucky Alabama LSU Auburn Georgia Vanderbilt South Carolina Western Carolina Florida State Arkansas Ohio State  200  Opponent	Blue/Blue  Blue/White Blue/White Blue/White Blue/White Blue/White Blue/White Blue/White Blue/White Blue/White White/Blue White/Blue White/Blue Blue/White Blue/White Blue/White Blue/White Blue/Whoshite	U W / L W W W W W W W W W W W W W W W W W	34-7 42-0 21-20 26-7 28-13 23-10 17-27 21-14 25-19 17-16 62-0 21-14 38-28 41-14  Score
White tops all Blue tops at Blue tops at Blue tops at White tops Orange top Orange top Since the Uniforms:  Blue Tops & Blue Tops & Blue Tops & White Tops White Tops White Tops White Tops	time Florida wore and white pants and blue pants and blue pants and blue pants and orange pants and orange pants and white pants are 2005 season, UF & White Pants & Blue Pants & White Pants & White Pants & White Pants	vs. Penn State vs. South Carolina vs. Appalachian State vs. Florida State at Alabama Oct. Vs. LSU Oct.  7 is:  Record Points For: Point 30-6 1432 540 10-2 421 204 7-2 294 189 14-3 464 313 1-1 52 59 0-1 29 33	1, 2011 13, 2010 20, 2010 27, 2010 1, 2005 9, 2010	L, 14-36 W, 48-10 L, 7-31 L, 3-31	1/01/08  Date 9/1/06 9/9/06 9/16/06 9/23/06 9/30/06 10/7/06 10/14/06 11/11/06 11/11/06 11/18/06 11/25/06 12/2/06 1/8/06	Michigan  200  Opponent  Southern Miss Central Florida Tennessee Kentucky Alabama LSU Auburn Georgia Vanderbilt South Carolina Western Carolina Florida State Arkansas Ohio State	Blue/Blue  B Season Top/Pant  Blue/White Blue/White Blue/White Blue/White Blue/White Blue/White Blue/White White/Blue White/Blue White/Blue White/Blue Blue/White	L  W/L  W W W W W W W W W W W W W W W W	Score  34-7 42-0 21-20 26-7 28-13 23-10 17-27 21-14 25-19 17-16 62-0 21-14 38-28 41-14  Score  32-14 41-3
White tops all Blue tops at Blue tops at Blue tops at White tops Orange top Orange top Since the Uniforms:  Blue Tops & Blue Tops & Blue Tops & White Tops White Tops White Tops White Tops	time Florida wore and white pants and blue pants and blue pants and blue pants and orange pants and orange pants and white pants and white pants and white pants are 2005 season, UF	(Since 2005)  vs. Penn State vs. South Carolina vs. Appalachian State vs. Florida State vs. Florida State vs. LSU Oct.  7 is:  Record Points For: Point 30-6 1432 540 10-2 421 204 7-2 294 189 14-3 464 313 1-1 52 59	1, 2011 13, 2010 20, 2010 27, 2010 1, 2005 9, 2010	L, 14-36 W, 48-10 L, 7-31 L, 3-31	1/01/08  Date 9/1/06 9/9/06 9/16/06 9/13/06 9/13/06 10/7/06 10/14/06 11/11/06 11/18/06 11/18/06 11/25/06 12/2/06 1/8/06  Date 9/3/05 9/10/05 9/17/05	Michigan  Opponent  Southern Miss Central Florida Tennessee Kentucky Alabama LSU Auburn Georgia Vanderbilt South Carolina Western Carolina Florida State Arkansas Ohio State  Opponent  Wyoming Louisiana Tech Tennessee	Blue/Blue  Blue/White Blue/White Blue/White Blue/White Blue/White Blue/White Blue/White Blue/White Blue/White White/Blue White/Blue White/Blue White/Blue Blue/White	L     W / L     W   W   W   W   U   W   W   W   W	34-7 42-0 21-20 26-7 28-13 23-10 17-27 21-14 25-19 17-16 62-0 21-14 38-28 41-14  Score  32-14 41-3 16-7
White tops all Blue tops at Blue tops at Blue tops at White tops Orange top Orange top Since the Uniforms: Blue Tops & Blue Tops & Blue Tops & White Tops White Tops Orange Top Orange Top Date    Date   9/4/10	and white pants and blue pants and blue pants and blue pants and orange pants and orange pants and orange pants and white pants and orange pants and white Pants	vs. Penn State vs. South Carolina vs. Appalachian State vs. Florida State at Alabama vs. LSU  7 is:  Record  Points For:  Record  Points For:  10-2  421  10-2  421  10-2  421  7-2  294  14-3  464  313  1-1  52  59  0-1  29  33  2010 Season  Top/Pant  rsity  Blue/White	1, 2011 13, 2010 20, 2010 27, 2010 1, 2005 9, 2010 s Against:	L, 14-36 W, 48-10 L, 7-31 L, 3-31 L, 29-33	1/01/08  Date 9/1/06 9/9/06 9/16/06 9/30/06 10/7/06 10/14/06 11/4/06 11/11/06 11/18/06 11/25/06 12/2/06 1/8/06  Date 9/3/05 9/10/05 9/17/05 9/24/05 10/1/05	Michigan  200  Opponent  Southern Miss Central Florida Tennessee Kentucky Alabama LSU Auburn Georgia Vanderbilt South Carolina Western Carolina Florida State Arkansas Ohio State  200  Opponent  Wyoming Louisiana Tech Tennessee at Kentucky at Alabama	Blue/Blue  Blue/White	W / L   W   W   W   W   W   W   W   W   W	34-7 42-0 21-20 26-7 28-13 23-10 17-27 21-14 25-19 17-16 62-0 21-14 38-28 41-14  Score  32-14 41-3 16-7 49-28 3-31
White tops all Blue tops are Blue tops are White tops Orange top  Since the Uniforms: Blue Tops & White Tops & White Tops & White Tops White Tops White Tops Orange Top  Date  9/4/10 9/11/10 9/18/10	time Florida wore and white pants and blue pants and blue pants and blue pants and orange pants as and orange pants as a white pants as a white pants a white pants a white Pants as white Pants are opponent	Vs. Penn State vs. South Carolina vs. Appalachian State vs. Florida State vs. Florida State vs. Florida State vs. LSU  Voct.  Vis:  Record Points For: Point 30-6 1432 540 10-2 421 204 7-2 294 189 14-3 464 313 1-1 52 59 0-1 29 33  2010 Season Top/Pant  Tsity  Blue/White Blue/White Blue/White White/Blue	1, 2011 13, 2010 20, 2010 27, 2010 1, 2005 9, 2010 s Against:	L, 14-36 W, 48-10 L, 7-31 L, 3-31 L, 29-33	1/01/08  Date 9/1/06 9/9/06 9/16/06 9/23/06 9/30/06 10/7/06 10/14/06 11/18/06 11/18/06 11/18/06 11/18/06 11/25/06 12/2/06 1/8/06  Date 9/3/05 9/10/05 9/17/05 9/24/05 10/18/05 10/15/05	Michigan  Opponent  Southern Miss Central Florida Tennessee Kentucky Alabama LSU Auburn Georgia Vanderbilt South Carolina Western Carolina Florida State Arkansas Ohio State  Opponent  Wyoming Louisiana Tech Tennessee at Kentucky at Alabama Mississisppi State (HC) at LSU	Blue/Blue  Blue/White	W / L   W   W   W   W   W   W   W   W   W	34-7 42-0 21-20 26-7 28-13 23-10 17-27 21-14 25-19 17-16 62-0 21-14 38-28 41-14  Score  32-14 41-3 16-7 49-28 3-31 35-9 17-21
White tops all blue tops at Blue tops at White tops Orange top Since the Uniforms: Blue Tops & White Tops White Tops White Tops White Tops Orange Top Orange Top Date    Date   Date   D4/10   9/11/10   9/15/10   9/25/10	time Florida wore and white pants and blue pants and blue pants and blue pants and orange pants as and white pants and white pants and brange pants and white Pants beautiful Component  Miami Univer South Florida Tennessee Kentucky	Vs. Penn State vs. South Carolina vs. Appalachian State vs. Florida State vs. Florida State vs. Florida State vs. LSU  Oct.  Vis:  Record Points For: Point  30-6 1432 204 7-2 294 189 14-3 464 313 1-1 52 59 0-1 29 33  2010 Season Top/Pant  Tesity  Blue/White Blue/White Blue/White Blue/White	1, 2011	L, 14-36 W, 48-10 L, 7-31 L, 3-31 L, 29-33 Score  34-12 38-14 31-17 48-14	1/01/08  Date 9/1/06 9/9/06 9/16/06 9/16/06 9/13/06 9/13/06 10/7/06 10/14/06 11/18/06 11/11/06 11/18/06 11/25/06 11/25/06 1/8/06  Date 9/3/05 9/10/05 9/17/05 9/12/05 10/11/05 10/15/05 10/15/05 10/15/05	Michigan  Opponent  Southern Miss Central Florida Tennessee Kentucky Alabama LSU Auburn Georgia Vanderbilt South Carolina Western Carolina Florida State Arkansas Ohio State  Upponent  Wyoming Louisiana Tech Tennessee at Kentucky at Alabama Mississispipi State (HC)	Blue/Blue  Blue/White White/Orange White/Orange Blue/White	L   W / L   W   W   W   W   W   W   W   W   W	34-7 42-0 21-20 26-7 28-13 23-10 17-27 21-14 25-19 17-16 62-0 21-14 38-28 41-14  Score  32-14 41-3 16-7 49-28 3-31 35-9
White tops all blue tops at Blue tops at White tops Orange top White tops Orange top Blue Tops & Blue Tops & White Tops White Tops White Tops White Tops Orange Top Date 9/4/10 9/11/10 9/18/10 9/25/10 10/2/10 10/9/10	time Florida wore and white pants and blue pants and blue pants and orange pants and orange pants and orange pants and white pants and white pants be 2005 season, UF  White Pants Bulue Pants Subue P	(Since 2005)  vs. Penn State vs. South Carolina vs. Appalachian State vs. Florida State at Alabama vs. LSU Oct.  7 is:  Record Points For: Point  30-6 1432 540 10-2 421 204 7-2 294 189 14-3 464 313 1-1 52 59 0-1 29 33  2010 Season Top/Pant  rsity Blue/White White/Blue Blue/White White/Blue Blue/White White/Blue Orange/White	W/L  W W W L L L	L, 14-36 W, 48-10 L, 7-31 L, 3-31 L, 29-33 Score  34-12 38-14 31-17 48-14 6-31 29-33	1/01/08  Date 9/1/06 9/9/06 9/16/06 9/30/06 10/7/06 10/14/06 11/11/06 11/18/06 11/18/06 11/25/06 12/2/06 1/8/06  Date 9/3/05 9/10/05 9/17/05 9/24/05 10/15/05 10/15/05 11/5/05 11/5/05 11/5/05	Michigan  Opponent  Southern Miss Central Florida Tennessee Kentucky Alabama LSU Auburn Georgia Vanderbilt South Carolina Western Carolina Florida State Arkansas Ohio State  Opponent  Wyoming Louisiana Tech Tennessee at Kentucky at Alabama Mississippi State (HC) at LSU Georgia Vanderbilt at South Carolina	Blue/Blue  Blue/White	L   W / L   W   W   W   W   W   W   W   W   W	34-7 42-0 21-20 26-7 28-13 23-10 17-27 21-14 25-19 17-16 62-0 21-14 38-28 41-14  Score  32-14 41-3 16-7 49-28 3-31 35-9 17-21 14-10 49-42 22-30
White tops all Blue tops at Blue tops at Blue tops at White tops Orange top Orange top Since the Uniforms: Blue Tops & Blue Tops & Blue Tops & White Tops White Tops Orange Top Orange Top Orange Top Orange Top Op/11/10 9/11/10 9/11/10 10/2/10	time Florida wore and white pants and blue pants and blue pants and blue pants and orange pants as and white pants as and white pants be 2005 season, UF  & White Pants & Blue Pants & Blue Pants & Blue Pants & White Pants & White Pants  & White Pants  & White Pants  & White Pants  & White Pants  So White Pants  Copponent  Miami Univer  South Florida  Tennessee  Kentucky  Alabama	(Since 2005)  vs. Penn State vs. South Carolina vs. Appalachian State vs. Florida State at Alabama vs. LSU Oct.  7 is:  Record Points For: Point  30-6 1432 540 10-2 421 204 7-2 294 189 14-3 464 313 1-1 52 59 0-1 29 33  2010 Season Top/Pant  rsity Blue/White White/Blue Blue/White White/Blue Blue/White White/Blue Orange/White	W/L  W/L  W/L  L  L  L	L, 14-36 W, 48-10 L, 7-31 L, 3-31 L, 29-33 Score  34-12 38-14 31-17 48-14 6-31	1/01/08  Date 9/1/06 9/9/06 9/16/06 9/16/06 9/16/06 9/16/06 10/7/06 10/7/06 10/14/06 11/18/06 11/11/06 11/18/06 11/15/06 12/2/06 1/8/06  Date 9/3/05 9/10/05 9/17/05 9/16/05 10/18/05 10/18/05 10/15/05 10/15/05 10/15/05 11/5/05	Michigan  Opponent  Southern Miss Central Florida Tennessee Kentucky Alabama LSU Auburn Georgia Vanderbilt South Carolina Western Carolina Florida State Arkansas Ohio State  Opponent  Wyoming Louisiana Tech Tennessee at Kentucky at Alabama Mississippi State (HC) at LSU Georgia Vanderbilt	Blue/Blue  Blue/White	W / L   W   W   W   W   W   W   W   W   W	34-7 42-0 21-20 26-7 28-13 23-10 17-27 21-14 25-19 17-16 62-0 21-14 38-28 41-14  Score  32-14 41-3 16-7 49-28 3-31 35-9 17-21 14-10 49-42

# Overtime Games: Results, Notes and Superlatives

_	All-Time	Superlatives Record: 3-2			
Home: 2-1 • Away: 0-1 • Neutral: 1-0					
Date	Opponent	Result			
<ul><li>The game was pla</li><li>During overtime, field goal and Flo</li></ul>	yed at Tennesee in Ney the game came down rida's Collins Cooper r	L, 17-20 me for both No. 2 Florida and No. 6 Tennessee. yland Stadium before a crowd of 107,653. to field goals. Tennessee's Jeff Hall hit a 42-yard missed a 32-yarder wide left to end the game. th of his first 10 passes.			
October 2, 1999	v. Alabama	L, 40-39			
<ul> <li>The contest had e compared to the 0</li> </ul>	ight lead changes. Ala Gators 17 minutes of p	in 31 games that Florida lost in The Swamp.  Ibama had the ball for just less than 43 minutes cossession.  Ivas the most points scored by a UF team in a loss.			
October 19, 2002	v. Auburn	W, 30-23			
<ul><li>Through three qu back from a 23-7</li><li>Rex Grossman's 2</li></ul>	arters of play, Florida o deficit in the fourth q	vertime victory in school history for the Gators. controlled the game until Auburn began to rally uarter to force the game into overtime. acobs and Auburn quarterback Jason Campbell's for the Gators.			
November 5, 2005	v. Vanderbilt	W, 49-42 (2 OT)			
<ul> <li>bringing its all-tir</li> <li>Both the Gators a Gators scored on</li> <li>On the Gators' se ing the score to 49</li> </ul>	ne record to 2-2. and Commodores score a 9-yard pass from Ch cond possession, Leak 9-42.	ed on their first possessions in overtime. The ris Leak to Chad Jackson. threw a 16-yard pass to Jemalle Cornelius bring- arterback Jay Cutler's pass to end the game.			
October 30, 2010	v. Georgia	W, 34-31			
<ul> <li>Hill tallied an into for the second tin Florida's second p Vandy, 2005). Hi</li> <li>Marked the first-e</li> </ul>	ne in the game and tak layer all-time to intero ll's two INTs against G ever overtime game bet	st overtime drive, picking off Aaron Murray ing it 89 yards to the one-yard line, becoming ept a pass in an overtime game (Reggie Lewis vs. Georgia set a new career high			

# Overtime Period Superlatives Team Superlatives

	icani supenatives
First Downs	
Rushing Yardage	
Passing Yardage	38 yards, vs. Vanderbilt (2005)
Total Offensive Yards	50 v. Vanderbilt (2005)
Passes Intercepted	
*	1, by Will Hill v. Georgia (2010)
Fumbles-Lost	1-0, recovered by Ian Scott v. Auburn (2002)

### **Individual Long Plays**

Rushing	9 yards, Markus Manson v. Vanderbilt (2005)
	v. Auburn (2002)
Reception	25 yards, Taylor Jacobs from Rex Grossman
•	v. Auburn (2002)

### **Individual Superlatives**

IIII	uiviuuai SuperiauveS
Yards Rushing	
Yards Passing	
Yards Receiving	
Receptions	
•	(2002), C. Jackson (2005), J. Cornelius (2005)
TD Passes	
PATs	
Field Goals	
1121 - 1 1	. 'II. N. I'

# **UF's Jacksonville Natives vs. Georgia**

(Since 1998)

October 31, 1998	FLORIDA 3	88 – GEORGIA 7
Travis Taylor Rib	oault HS	5 receptions, 86 yards, TD reception
Jeff Chandler Ma	andarin HS	1-1 FG (24 yards), 4-4 PAT

October 20, 1999 FLO Travis Taylor Ribault HS Jeff Chandler Mandarin HS	RIDA 30 – GEORGIA 14 11 yard TD reception 1-1 FG (40 yards), 3-3 PAT
October 28, 2000 FLO Jabar Gaffney Raines HS  Jeff Chandler Mandarin HS Lito Sheppard Raines HS	RIDA 34- GEORGIA 23 8 receptions, 138 yards, 27 yard TD reception 2-2 FG (37, 54 yards), 2-3 PAT INT (67 yard return to set-up eventual touchdown)
October 27, 2001 FLO Jabar Gaffney Raines HS  Jeff Chandler Mandarin HS	RIDA 24 – GEORGIA 10 9 receptions,143 yards, 21 yard TD reception 1-1 FG, 3-3 PAT
November 2, 2002 FLO Gus Scott Trinity Christian O.J. Small Forrest HS	RIDA 20 – GEORGIA 13
November 1, 2003 FLO O.J. Small Forrest HS Dee Webb Ed White HS	RIDA 16 – GEORGIA 13  1 reception, 18 yards 2 tackles
October 30, 2004 FLO O.J. Small Forrest HS Dee Webb Ed White HS Marcus Thomas Mandarin HS	RIDA 24 – GEORGIA 31 6 receptions, 57 yards 2 tackles 2 tackles
October 29, 2005 FLO  Dee Webb	RIDA 14 – GEORGIA 10 3 tackles 6 tackles, 1 TFL
October 28, 2006 FLO Tim Tebow Nease HS Marcus Thomas Mandarin HS Reggie Lewis First Coast HS	RIDA 21 – GEORGIA 14 6 carries, 36 yards 1 tackle 1 interception
October 27, 2007 Tim Tebow Nease HS  Ryan Stamper First Coast HS Brandon Hicks Nathan Bedford I	RIDA 30 – GEORGIA 42  14-22, 236 yards, 1 TD  13 carries, -15 yards, 2 TD  2 tackles  Forrest 2 tackles
November 1, 2008 FLO Tim Tebow Nease HS  Ryan Stamper First Coast HS	RIDA 49 – GEORGIA 10 10-13, 154 yards, 2 TD 12 carries, 39 yards, 3 TD 2 tackles
Brandon Hicks Nathan Bedford I	Forrest 2 tackles <b>RIDA 41 – GEORGIA 17</b> 15-21, 164 yards, 2 TD
Ryan Stamper First Coast HS Brandon Hicks Nathan Bedford I	18 carries, 85 yards, 2 TD 2 tackles Forrest Reserve LB
October 30, 2010 FLO	RIDA 34 – GEORGIA 31 OT

# Consecutive Games Without Being Shut Out (Active Streaks)

	[คนเทล วเกล	เหอ
NATIONAL	-	_
Michigan	336	10/20/84 vs. Iowa, 26-0
Florida	284	10/29/88 vs. Auburn, 16-0
TCU	230	11/16/91 vs. Texas, 32-0
Air Force	221	12/31/92 vs. Ole Miss, 13-0
Tennessee	210	9/17/94 vs. Florida, 31-0
Virginia Tech	203	9/16/95 vs. Cincinnati, 16-0
SEC		
Florida	284	10/29/88 vs. Auburn, 16-0
		9/17/94 vs. Florida, 31-0
Georgia	194	9/30/95 vs. Alabama, 31-0
Arkansas	189	11/18/95 vs. LSU, 28-0
Ole Miss	143	11/7/98 vs. Arkansas, 34-0
		11/18/00 vs. Auburn, 9-0
LSU	108	11/16/02 vs. Alabama, 31-0
South Carolina	64	9/9/06 vs. Georgia, 18-0
Kentucky	59	10/14/06 vs. LSU, 49-0
Auburn	27	11/29/08 vs. Alabama, 36-0
		11/28/08 vs. Ole Miss, 45-0
		10/16/10 vs. Georgia, 43-0

(37-yarder)

### Florida As A Ranked Team

# Florida Versus Ranked Opponents

Rank	# Times	Wins	Losses	Ties	Bye/PS/F*	Opponent	_		_	_
1	41	26	6	0	9	Rank	# Times	Wins	Losses	Ties
2	22	14	4	0	4	1	11	3	8	0
3	31	20	4	1	6	2	13	4	8	0
4	38	23	7	1	7	3	17	5	9	0
5	48	28	5	0	15	4	14	8	6	0
6	36	20	6	0	10	5	18	7	9	0
7	28	13	7	0	8	6	13	5	7	0
8	17	12	2	0	3	7	14	3	10	1
9	23	9	9	0	5	8	14	8	2	0
10	23	15	4	0	3	9	8	2	4	1
11	20	11	4	0	5	10	14	6	5	0
12	24	17	3	0	4	11	19	10	8	0
13	23	9	7	1	6	12	16	8	8	0
14	21	13	6	0	2	13	8	4	2	0
15	17	9	3	1	4	14	13	4	4	0
16	9	5	2	0	2	15	9	4	2	1
17	19	9	6	1	3	16	7	2	2	1
18	21	5	9	2	5	17	10	2	5	0
19	25	13	7	1	4	18	8	4	2	0
20	24	13	8	1	2	19	9	5	1	0
21	1	0	1	0	0	20	3	1	1	0
22	2	1	1	0	0	21	5	4	1	0
23	5	4	0	0	1	22	3	1	2	0
24	4	1	2	0	1	23	4	3	1	0
25	4	2	0	0	2	24	4	2	2	0
	526	292	113	9	111	25	3	3	0	0
*Bye Wee	ek/Preseason	/Final Ran	nk			Ranked	257	108	109	4

	Florida's Longest Streal	ks Ranked	in the AP Poll
At No. 1		In Top 10	
No. of Polls	Year(s)	No. of Polls	Year(s)
10	1996 (Week 5, Sept. 23 – Week 14, Nov. 25)	82	1992-97 (1992 Final Poll – 1997 Week 10, Oct. 27)
9	2008-09 (Final Poll, 2008 – 2009 Week 6, Oct. 11)	32	2008-10 (2008 Week 7, Oct. 12 - 2010 Week 5, Sept. 26)
6	2009 (Week 8, Oct. 25 – Week 13, Nov. 29)	31	2000-02 (2000 Week 7, Oct. 8 – 2002 Week 2, Sept. 2)
5	1994 (Week 3, Sept. 13 – Week 7, Oct. 11)	28	1997-99 (1997 Week 13, Nov. 17 – 1999 Week 15, Dec. 5)
3	1997 (Week 5, Sept. 22 – Week 7, Oct. 6)	21	2006-07 (2006 Preseason Poll – 2007 Week 5, Sept. 30)
2	2001 (Preseason – Week 1, Aug. 26)	14	1991-92 (1991 Week 6, Oct. 7 – 1992 Week 3, Sept. 15)
1	1994 (Preseason – Week 1, Aug. 31)		•
1	2006 (Final Poll) 1996 (Final Poll)	In Top 25	
	1996 (Pinal Poll) 1985 (Week 10, Nov. 5)	No. of Polls	Year(s)
	1707 (WEEK 10, 1101. ))	210	1990-2002 (1990 Week 2, Sept. 11 – 2002 Week 7, Oct. 6)
In Top 5		88	2005-10 (2005 Preseason Poll – 2010 Week 7, Oct. 10)
No. of Polls	Year(s)	30	1984-86 (1984 Week 6, Oct. 9) – 1986 Week 2, Sept. 16)
43	1995-97 (1995 Preseason, Aug. 15 – 1997 Week 7, Oct. 6)	16	2003-04 (2003 Week 3, Oct. 19 – 2004 Week 7, Oct. 17)
27	2008-10 (2008 Week 7, Oct. 5 – 2010 Preseason Poll)	16	1969-70 (1969 Week 1, Sept. 22 – 1970 Preseason Poll)
15	1993-94 (1993 Final Poll – 1994 Week 13, Nov. 22)		
8	2001 (Preseason Poll – Week 7, Oct. 7)		
6	1998-99 (1998 Final Poll – 1999 Week 5, Sept. 26)		

# Rushing

### **ATTEMPTS**

### **CAREER**

873-Errict Rhett, 1990-93 700-Emmitt Smith, 1987-89 692-Tim Tebow, 2006-09

639-Neal Anderson, 1982-85

603-Earnest Graham, 1999-2002

537-Fred Taylor, 1994-97

520-Larry Smith, 1966-68

468-John L. Williams, 1982-85

466-James Jones, 1979-82

448-Tommy Durrance, 1969-71

### **SEASON**

284-Emmitt Smith, 1989

250-Errict Rhett, 1992

247-Errict Rhett, 1993

240-Earnest Graham, 2002

238–Neal Anderson, 1985

229-Emmitt Smith, 1987

224-Errict Rhett, 1991

222-Ciatrick Fason, 2004 217-Tim Tebow, 2009

217–Walter Mayberry, 1937

BY A SENIOR: 247–Errict Rhett, 1993 BY A JUNIOR: 284-Emmitt Smith, 1989 BY A SOPHOMORE: 224–Errict Rhett,

BY A FRESHMAN: 229-Emmitt Smith, 1987

41-Errict Rhett, vs. Georgia, 1993

39-Emmitt Smith, vs. Alabama, 1987

34-Fred Taylor, vs. Auburn, 1997

33-Errict Rhett, vs. Kentucky, 1992

33-Neal Anderson, vs. Kentucky, 1982

32-Earnest Graham, vs. Kentucky, 2002

32-Emmitt Smith, vs. LSU, 1987

31-Emmitt Smith, vs. New Mexico, 1989

31-Neal Anderson, vs. Kentucky, 1985

31–Larry Dupree, vs. Florida State, 1963 **BY A SENIOR:** 41–Errict Rhett, vs. Georgia,

BY A JUNIOR: 33-Errict Rhett, vs. Kentucky, 1992

BY A SOPHOMORE: 28–Emmitt Smith, vs. Kentucky, 1988

# **Longest Rushing Plays**

### (Touchdowns)

96 – Emmitt Smith, vs. Mississippi State, 1988

91 – Willie Wilder, vs. Mississippi State,

91 - Herb McAnley, vs. Sewanee, 1932

90 - Ken McLean, vs. Georgia, 1944

86 - John L. Williams, vs. West Texas State, 1982

84 - Bobby Lance, vs. Auburn, 1954

80 - Percy Harvin, vs. South Carolina, 2008

80 - Neal Anderson, at Tennessee, 1984

80 – Tony Green, vs. Mississippi State, 1977

80 – Jimmy DuBose, vs. Vanderbilt, 1975

80 - Bobby Forbes, at Auburn, 1947

77 – Buford Long, vs. Georgia, 1952

76 - Chris Rainey, vs. Charleston Southern, 2009

76 - Neal Anderson, vs. LSU, 1983

76 - Jimmy Dunn, vs. Georgia, 1958

75 - Chris Rainey, vs. Arkansas, 2008

75 - Ciatrick Fason, vs. Arkansas, 2003

75 - Lorenzo Hampton, vs. West Texas State, 1982

75 – Bob Hoover, vs. Texas A&M, 1962

BY A FRESHMAN: 39-Emmitt Smith, vs. Alabama, 1987

### **YARDAGE**

### **CAREER**

4,163-Errict Rhett, 1990-93

3,928-Emmitt Smith, 1987-89

3,234-Neal Anderson, 1982-85

3,075-Fred Taylor, 1994-97 3,065-Earnest Graham, 1999-2002

2,947-Tim Tebow, 2006-09

2,590-Tony Green, 1974-77

2,409-John L. Williams, 1982-85

2,186-Larry Smith, 1966-68

2,181-Elijah Williams, 1994-97

### SEASON

1,599-Emmitt Smith, 1989

1,341-Emmitt Smith, 1987

1,307-Jimmy DuBose, 1975

1,292-Fred Taylor, 1997

1.289–Errict Rhett, 1993

1,267-Ciatrick Fason, 2004

1,109-Errict Rhett, 1991

1,085-Earnest Graham, 2002

1,034–Neal Anderson, 1985 988-Emmitt Smith, 1988

BY A SENIOR: 1,307–Jimmy DuBose, 1975 BY A IUNIOR: 1,599–Emmitt Smith, 1989 BY A SOPHOMORE: 1,109-Errict Rhett,

1991 BY A FRESHMAN: 1,341-Emmitt Smith, 1987

### **GAME**

316-Emmitt Smith, vs. New Mexico, 1989

224-Emmitt Smith, vs. Alabama, 1987

218-Red Bethea, vs. Chicago, 1930

210-Ciatrick Fason, vs. Kentucky, 2004

204-Jimmy DuBose, vs. Florida State, 1975

202-Emmitt Smith, vs. Vanderbilt, 1989

199-Chuck Hunsinger, vs. Furman, 1949 197-Neal Anderson, vs. Kentucky, 1982

196-Errict Rhett, vs. Auburn, 1993

193-Errict Rhett, vs. Kentucky, 1992 BY A SENIOR: 218-Red Bethea, vs. Chicago,

BY A JUNIOR: 316–Emmitt Smith, vs. New

Mexico, 1989 BY A SOPHOMORE: 190-Ciatrick Fason,

vs. South Carolina, 2003 BY A FRESHMAN: 224-Emmitt Smith, vs. Alabama, 1987

### AVERAGE PER CARRY

(Min. 400 attempts)

5.8-Tony Green, 1974-77 (445 attempts)

(Min. 300 attempts)

6.4-Elijah Williams, 1994-97 (343 attempts)

### **SEASON**

(Min. 200 attempts) 6.0–Fred Taylor, 1997 (214 attempts)

(Min. 100 attempts)

7.5-Elijah Williams, 1995 (114 attempts)

### **GAME**

(Min. 25 attempts)

10.2–Emmitt Smith, vs. New Mexico, 1989 (31-316)

(Min. 10 attempts)

16.2-Tony Green, vs. Maryland, 1974 (11-178)

(Min. 5 attempts)

22.7-Bo Carroll vs. Central Michigan, 1997

(Min. 4 attempts) 26.0–John L. Williams, vs. Mississippi State, 1983 (4-104)

### **TOUCHDOWNS**

### **CAREER**

\*57-Tim Tebow, 2006-09 36-Emmitt Smith, 1987-89

34-Errict Rhett, 1990-93

33-Earnest Graham, 1999-2002

31-Fred Taylor, 1994-97

30-Neal Anderson, 1982-85

25-DeShawn Wynn, 2003-06

25-Buford Long, 1950-52

24-Larry Smith, 1966-68

19-Percy Harvin, 2006-08 \*SEC Record

### **SEASON**

23–Tim Tebow, 2007

14-Tim Tebow, 2009

14-Emmitt Smith, 1989

14-Buford Long, 1952

13-Fred Taylor, 1997 13-Emmitt Smith, 1987

12-Tim Tebow, 2008

12-Tommy Durrance, 1969

11-Trey Burton, 2010

11-Earnest Graham, 2002

11-Errict Rhett, 1993

5-Trey Burton vs. Kentucky, 2010

5–Tim Tebow vs. South Carolina, 2007

4-Jesse Palmer vs. Kentucky, 2000

4-Fred Taylor vs. Florida State, 1997

4-Rammy Ramsdell, vs. Mercer, 1915 4-Tommy Owens, vs. Mercer, 1928

### **MISCELLANEOUS**

### Average Rushing **Yardage Per Game**

### CAREER

126.7-Emmitt Smith, 1987-89

(3,928 in 31 games)

90.5-Errict Rhett, 1990-93 (4,163 in 46 games)

80.9-Fred Taylor, 1994-97 (3,075 in

# **Rushing Leaders by Year**

		[1955-2010]			
YEAR	LEADER	ATT	YDS	AVG	TD
2010	Jeff Demps	92	591	6.0	3
2009	Tim Tebow	217	910	4.2	14
2008	Tim Tebow	176	673	3.8	12
2007	Tim Tebow	210	895	4.3	23
2006	DeShawn Wynn	143	699	4.9	6
2005	DeShawn Wynn	130	621	4.8	7
2004	* Ciatrick Fason	222	1267	5.7	10
2003	Ran Carthon	119	595	5.0	6
2002	Earnest Graham	240	1085	5.1	11
2001	Earnest Graham	125	650	5.2	9
2000	Robert Gillespie	125	678	5.4	5
1999	Earnest Graham	117	654	5.6	5
1998	Terry Jackson	105	587	5.6	3
1997	Fred Taylor	214	1292	6.0	13
1996	Elijah Williams	106	671	6.3	4
1995	Elijah Williams	114	858	7.5	7
1994	Fred Taylor	171	873	5.1	8
1993	* Errict Rhett	247	1289	5.2	11
1992	Errict Rhett	250	903	3.6	9
1991	* Errict Rhett	224	1109	5.0	10
1990	Errict Rhett	148	845	5.7	4
1989	* Emmitt Smith	284	1599	5.7 5.6	14
		187			9
1988	Emmitt Smith	229	988	5.3	
1987	* Emmitt Smith		1341	5.9	13
1986	Octavius Gould	156	562	3.6	4
1985	Neal Anderson	238	1034	4.3	8
1984	Neal Anderson	157	916	5.8	7
1983	Neal Anderson	162	835	5.2	9
1982	James Jones	150	752	5.0	4
1981	James Jones	166	617	3.7	9
1980	James Jones	150	657	4.4	4
1979	Johnell Brown	104	306	2.9	0
1978	Calvin Davis	126	497	3.9	1
1977	Tony Green	119	696	5.8	3
1976	Willie Wilder	101	654	6.5	9
1975	* Jimmy DuBose	191	1307	6.8	6
1974	Tony Green	133	856	6.4	6
1973	Vince Kendrick	127	516	4.1	5
1972	Nat Moore	145	845	5.8	9
1971	Mike Rich	106	481	4.7	1
1970	Tommy Durrance	167	584	3.5	6
1969	Tommy Durrance	189	731	3.8	12
1968	Larry Smith	152	690	4.6	7
1967	Larry Smith	205	754	3.7	8
1966	* Larry Smith	162	742	4.6	9
1965	Alan Poe	83	366	4.5	3
1964	Larry Dupree	101	376	3.7	9 3 3 4
1963	Larry Dupree	189	745	3.9	
1962	* Larry Dupree	113	604	5.2	7
1961	Don Goodman	111	413	3.7	_
1960	Don Goodman	95	454	4.7	- 5
1959	John MacBeth	59	257	4.3	_
1958	Bob Milby	53	288	5.4	0
1956	Ed Sears	84	370	4.4	_
1955	Jackie Simpson	65	422	6.5	4
	*				
Lec	d SEC in Rushing Yards				

75.2-Neal Anderson, 1982-85 (3,234 in 43 games)

### SEASON

145.4-Emmitt Smith, 1989 (1,599 in

11 games) 121.9–Emmitt Smith, 1987 (1,341 in 11 games)

118.8-Jimmy DuBose, 1975 (1,307 in

11 games) 117.5–Fred Taylor, 1997 (1,292 in 11 games) 109.7–Emmitt Smith, 1988 (988 in 9 games) 107.4–Errict Rhett, 1993 (1,289 in

12 games) BY A SENIOR: 118.8–Jimmy DuBose, 1975 (1,307 in 11 games) **BY A JUNIOR:** 145.4–Emmitt Smith, 1989

(1,599 in 11 games)

BY A SOPHOMORE: 109.7–Emmitt Smith, 1988 (988 in 9 games)

BY A FRESHMAN: 121.9-Emmitt Smith, 1987 (1,341 in 11 games)

### **Rushing Yards By A Wide Receiver**

### **CAREER**

1,852–Percy Harvin, 2006-08 356–Wes Chandler, 1976-77 293–Andre Caldwell, 2003-07

210-Cris Collinsworth, 1977-80 165-Jacquez Green, 1998-99

152-Omarius Hines, 2008-10

147–John Capel, 1998-99 91–Reche Caldwell, 1999-2001

90-Chad Jackson, 2003-2005

### **SEASON**

764-Percy Harvin, 2007

660-Percy Harvin, 2008

428-Percy Harvin, 2006

353-Wes Chandler, 1977 152-Omarius Hines, 2010

109-Brandon James, 2009

102-Andre Caldwell, 2006

93–Jacquez Green, 1995 92–Cris Collinsworth, 1978

89-Chad Jackson, 2005

### **Rushing Yards By** A Quarterback

### **CAREER**

2,947-Tim Tebow, 2006-09

786-Larry Libertore, 1960-62 655-Terry LeCount, 1975-77

582-Jimmy Fisher, 1975-77

513-Don Gaffney, 1973-75

### **SEASON**

910-Tim Tebow, 2009

895–Tim Tebow, 2007

673–Tim Tebow, 2008 628–Terry LeCount, 1977

469-Tim Tebow, 2006

420-Larry Libertore, 1962

349-Trey Burton, 2010

328-Jordan Reed, 2010

288-Jimmy Fisher, 1976

230-Steve Spurrier, 1966

### GAME

166-Tim Tebow vs. Ole Miss, 2007

123-Tim Tebow vs. Kentucky, 2009

120-Tim Tebow vs. South Carolina, 2007

110-Trey Burton vs. Georgia, 2010

109–Tim Tebow vs. Oklahoma, 2008

109-Larry Rentz vs. Tulane, 1967

108-Terry LeCount vs. Georgia, 1977

103–Jimmy Fisher vs. Miami, 1976

### **Rushing TDs By A** Quarterback

### **CAREER**

\*57-Tim Tebow, 2006 - 2009

### **SEASON**

\*23-Tim Tebow, 2007

14-Tim Tebow, 2009 12-Tim Tebow, 2008

11-Trey Burton, 2010

8–Tim Tebow, 2006

8-Jimmy Fisher, 1979

### **GAME**

-Trey Burton vs. Kentucky, 2010 -Tim Tebow vs. South Carolina, 2007 4-Jesse Palmer vs. Kentucky, 2000 \*SEC Record

### 100-Yard Games

### CAREER

23-Emmitt Smith, 1987-89

20-Errict Rhett, 1990-93

14-Fred Taylor, 1994-97

14-Neal Anderson, 1982-85 10-Earnest Graham, 1999-2002

8-John L. Williams, 1982-85

7-Ciatrick Fason, 2002-04

7-Jimmy DuBose, 1973-75 7-Larry Smith, 1966-68

### **SEASON**

9-Emmitt Smith, 1989

8-Fred Taylor, 1997

8-Emmitt Smith, 1987

7-Errict Rhett, 1993

6-Ciatrick Fason, 2004

6-Errict Rhett, 1991

6-Emmitt Smith, 1988

6-Jimmy DuBose, 1975

### **Consecutive 100-yard Games In A Season**

6-Emmitt Smith, 1987 vs. Tulsa (109), Alabama (224), Mississippi State (173), LSU (184), Cal State Fullerton (130), Temple (175)

5-Fred Taylor, 1997 vs. Southern Mississippi (101), Central Michigan, (106), Tennessee (134), Kentucky (126),

Arkansas (103) 5-Emmitt Smith,1988 vs. Montana St. (148), Mississippi (109), Indiana St. (109), Mississippi State (164), LSU (132)

4–Jimmy DuBose, 1975, vs. Vanderbilt (180), Florida State (204), Duke (141), Auburn

4-Errict Rhett, 1991, vs. Auburn (106), Georgia (124), Kentucky (154), Florida State (109)

4-Errict Rhett, 1993, vs. Arkansas State (108), Kentucky (136), Tennessee (147), Mississippi State (122)

### **Most Consecutive 100-Yard Games**

8-Emmitt Smith (last 3 games of 1987 and first 5 games of 1988)

### **Most Yards Rushing In Two Consecutive Games**

518-Emmitt Smith, 1989, vs. Vanderbilt (202), New Mexico (316)

397–Emmitt Smith, 1987, vs. Alabama (224), Mississippi State (173)

### **Most Yards Rushing In Three Consecutive Games**

635-Emmitt Smith, 1989, vs. LSU (117). Vanderbilt (202), New Mexico (316)

### Same Game 100-yard **Rushing Performances**

2008 vs. Oklahoma, Percy Harvin (122) and Tim Tebow (109)

2008 vs. The Citadel, Chris Rainey (142) and Emmanuel Moody (116)

2008 at. Arkansas, Chris Rainey (103) and Jeff Demps (103)

1997 vs. Central Michigan, Bo Carroll (159) and Fred Taylor (106)

1996 vs. LSU, Élijah Williams (109) and Fred Taylor (107)

1996 vs. Auburn, Elijah Williams (116) and Fred Taylor (110)

1984 vs. Cincinnati, James Massey (120), John L. Williams (111), Neal Anderson (105)

1984 vs. Tennessee, Neal Anderson (178) and John L. Williams (100)

1983 vs. East Carolina, John L. Williams (119) and Neal Anderson (118) 1982 vs. Florida State, Lorenzo Hampton

(138) and Neal Anderson (103) 1982 vs. West Texas State, John L. Williams

(179) and Lorenzo Hampton (116) 1967 vs. Tulane, Larry Smith (115) and Larry Rentz (109)

# **Gator Rushers with 100** or More Yards (Game)

316 - Emmitt Smith vs. New Mexico, 1989 (31)

224 - Emmitt Smith vs. Alabama, 1987 (39)

218 - Red Bethea vs. Chicago, 1930

210 - Ciatrick Fason vs. Kentucky, 2004 (31)

204 - Jimmy Dubose vs. Florida State, 1975 (22)

202 - Emmitt Smith vs. Vanderbilt, 1989 (25)

199 - Chuck Hunsinger vs. Furman, 1949

197 - Neal Anderson vs. Kentucky, 1982 (33)

196 - Errict Rhett vs. Auburn, 1993 (22) 193 - Errict Rhett vs. Kentucky, 1992 (33)

190 - Ciatrick Fason vs. South Carolina, 2003

184 - Emmitt Smith vs. LSU, 1987 (32)

183 - Errict Rhett vs. Georgia, 1993 (41)

182 - Earnest Graham vs. UAB, 2002 (18)

182 - Emmitt Smith vs. Memphis State, 1989 (24)

180 - Jimmy DuBose vs. Vanderbilt, 1975 (13)

179 - John L. Williams vs. West Texas State, 1982 (19)

178 - Neal Anderson vs. Tennessee, 1984 (23)

178 - Tony Green vs. Maryland, 1974 (11)

177 - Bobby Forbes vs. Jax NAS, 1944

175 - Emmitt Smith vs. Temple, 1987 (23) 173 - Emmitt Smith vs. Mississippi State, 1987

170 - Ciatrick Fason vs. Vanderbilt, 2004 (26)

170 - Fred Taylor vs. South Carolina, 1997 (24)

170 - Errict Rhett vs. Alabama, 1991 (23) 169 - Percy Harvin vs. Florida State, 2007 (16)

169 - Earnest Graham vs. Auburn (SEC Championship), 2000 (19)

167 - Percy Harvin vs. South Carolina, 2008 (8)

166 - Tim Tebow vs. Ole Miss, 2007 (27) 165 - Percy Harvin vs. Michigan (Capital One Bowl), 2008 (13)

165 - Neal Anderson vs. Indiana State, 1983 (26)

164 – Emmitt Smith vs. Mississippi State, 1988 (13)

162 - Fred Taylor vs. Florida State, 1997 (22)

160 - Neal Anderson vs. Tennessee, 1985 (29) 159 - Bo Carroll vs. Central Michigan, 1997 (7) 158 - Earnest Graham vs. Western Michigan,

1999 (19)

157 - Neal Anderson vs. Tulane, 1984 (15)

154 - Errict Rhett vs. Kentucky, 1991 (26) 154 - Jimmy DuBose vs. Mississippi State, 1975

153 - Emmitt Smith vs. Florida State, 1989 (30)

153 – John L. Williams vs. Virginia Tech, 1985

149 - Neal Anderson vs. LSU, 1983 (15)

149 - Jimmy DuBose vs. Auburn, 1975 (27) 148 - Emmitt Smith vs. Montana State, 1988

147 - Errict Rhett vs. Tennessee, 1993 (30)

146 - James Jones vs. Vanderbilt, 1982 (26)

146 - Nat Moore vs. Kentucky, 1972 (23) 143 - Ciatrick Fason vs. Mississippi State, 2004

(16)

143 - Elijah Williams vs. Georgia, 1995 (15) 143 – Errict Rhett vs. Mississippi State, 1990

(25)143 - Jimmy DuBose vs. Auburn, 1974 (25)

142 - Chris Rainey vs. The Citadel, 2008 (7)

142 - Errict Rhett vs. Mississippi State, 1991 (27)

142 - Errict Rhett vs. Auburn, 1990 (15)

142 - Nat Moore vs. Ole Miss, 1972 (16)

142 - Larry Smith vs. North Carolina, 1968 (24) 141 - Jimmy DuBose vs. Duke, 1975 (26)

140 - Fred Taylor vs. Auburn, 1997 (34) 140 - Fred Taylor vs. Vanderbilt, 1994 (16)

139 - Jeff Demps vs. USF, 2010 (11) 139 - Ciatrick Fason vs. Georgia, 2004 (17) 139 - Fred Taylor vs. South Carolina, 1996 (21)

138 - Terry Jackson vs. Kentucky, 1995 (18)

138 – Lorenzo Hampton vs. Florida State, 1982 (23)

136 - Fred Taylor vs. LSU, 1994 (16)

136 - Errict Rhett vs. Kentucky, 1993 (21)

135 - Terry Jackson vs. Alabama, 1998 (25)

134 - Fred Taylor vs. Tennessee, 1997 (17)

134 - Neal Anderson vs. Kentucky, 1985 (31) 134 – Neal Anderson vs. Mississippi State, 1985 (23)

132 - Emmitt Smith vs. LSU, 1988 (27)

132 - Tony Green vs. Utah, 1977 (10)

131 - Earnest Graham vs. Georgia, 2001 (23)

131 - Vince Kendrick vs. North Carolina, 1972 (19)

130 - Emmitt Smith vs. Cal State Fullerton, 1987 (22)

129 - Jeff Demps vs. LSU, 2008 (10)

129 - Tony Green vs. Tennessee, 1977 (18) 128 - Earnest Graham vs. Kentucky, 2000 (14)

128 - Elijah Williams vs. Vanderbilt, 1995 (9)

127 - Terry Jackson vs. The Citadel, 1998 (10)

127 – Emmitt Smith vs. Kentucky, 1989 (29) 127 - Tommy Durrance vs. Mississippi State,

1969 (21) 126 - Fred Taylor vs. Kentucky, 1997 (14)

126 – Elijah Williams vs. South Carolina, 1995 (14)

126 - Michael Rich vs. Georgia, 1970 (21) 125 - Earnest Graham vs. Vanderbilt, 2002 (24)

124 - Earnest Graham vs. Vanderbilt, 1999 (16) 124 - Errict Rhett vs. Georgia, 1991 (25)

124 - Tony Green vs. Tennessee, 1976 (17) 124 – Willie Wilder vs. Mississippi State, 1976

123 - Tim Tebow vs. Kentucky, 2009 (16) 123 - Neal Anderson vs. LSU, 1985 (22) 122 - Percy Harvin vs. Oklahoma, 2008 (9)

122 – Errict Rhett vs. Mississippi State, 1993

121 - Tim Tebow vs. South Carolina, 2007 (26)

121 - Tom Christian vs. Mississippi State, 1968 (9)

120 - Earnest Graham vs. Michigan, 2002 (22) 120 - Robert Gillespie vs. LSU, 2000 (19)

120 - Errict Rhett vs. South Carolina, 1993 (29) 120 - Errict Rhett vs. Southern Miss, 1992 (21)

120 - James Massey vs. Cincinnati, 1984 (18) 120 - Malcolm Hammack vs. Georgia Tech,

1954 (14) 119 - Terry Jackson vs. Tennessee, 1995 (17)

119 - John L. Williams vs. East Carolina, 1983 (17)

119 - Vince Kendrick vs. Auburn, 1973 (23) 118 - Neal Anderson vs. East Carolina, 1983

(23)

117 - Terry Jackson vs. NE Louisiana, 1998 (16) 117 - Emmitt Smith vs. LSU, 1989 (29)

117 - Emmitt Smith vs. Ole Miss, 1989 (26) 117 - Tommy Durrance vs. Miami, 1969 (21) 116 - Emmanuel Moody vs. The Citadel, 2008

(13)

116 - Terry Jackson vs. Kentucky, 1998 (22) 116 - Elijah Williams vs. Auburn, 1996 (16)

116 - Eugene McCaslin vs. Georgia Southern, 1996 (8)

116 - Lorenzo Hampton vs. West Texas State, 1982 (13)

115 - Elijah Williams vs. Kentucky, 1994 (13)

115 - Larry Smith vs. Tulane, 1968 (23) 115 - Larry Smith vs. Tulane, 1967 (23)

115 - Larry Smith vs. N.C. State, 1966 (26) 113 - Percy Harvin vs. Vanderbilt, 2007 (11)

113 - Bo Carroll vs. Georgia, 1999 (13)

### **Gator Rushers** continued

- 113 Emmitt Smith vs. Kentucky, 1988 (28) 113 – Vince Kendrick vs. Mississippi State, 1972 (12)
- 112 Robert Gillespie vs. Ball State, 2000 (17)
- 112 Emmitt Smith vs. Kentucky, 1987 (24)
- 111 Fred Taylor vs. Auburn, 1995 (17)
- 111 Errict Rhett vs. Kentucky, 1990 (18)
- 111 John L. Williams vs. Cincinnati, 1984 (12)
- 111 James Jones vs. Kentucky, 1980 (22)
- 110 Trey Burton vs. Georgia, 2010 (17)
- 110 Fred Taylor vs. Auburn, 1996 (14)
- 110 John L. Williams vs. Kentucky, 1984 (18)
- 109 Tim Tebow vs. Oklahoma, 2008 (22)
- 109 DeShawn Wynn vs. Georgia, 2005 (19)
- 109 Elijah Williams vs. LSU, 1996 (13)
- 109 Errict Rhett vs. Florida State, 1991 (24)
- 109 Emmitt Smith vs. Indiana State, 1988
- 109 Emmitt Smith vs. Ole Miss, 1988 (20)
- 109 Emmitt Smith vs. Tulsa, 1987 (10)
- 109 Lorenzo Hampton vs. Mississippi State, 1982 (12)
- 109 Jimmy DuBose vs. N.C. State, 1975 (17)
- 109 Nat Moore vs. Florida State, 1973 (15)
- 109 Larry Smith vs. Air Force, 1968 (25)
- 109 Larry Rentz vs. Tulane, 1967 (13)
- 108 Tim Tebow vs. Troy, 2007 (17)
- 108 Ran Carthon vs. Ole Miss., 2003 (15)
- 108 Robert Gillespie vs. LSU, 1999 (21)
- 108 Robert Gillespie vs. Kentucky, 1999 (12)
- 108 Errict Rhett vs. Arkansas State, 1993 (16)
- 108 Neal Anderson vs. Auburn, 1984 (15)
- 108 Calvin Davis vs. Georgia Tech, 1978 (20)
- 108 Terry LeCount vs. Georgia, 1977 (16)
- 108 Nat Moore vs. Alabama, 1972 (11)
- 108 Rick Casares vs. Loyola, 1951 (12)
- 107 Fred Taylor vs. LSU, 1996 (16)
- 107 James Jones vs. Auburn, 1982 (16) 106 - Jeff Demps vs. Florida State, 2009 (7)
- 106 Fred Taylor vs. Central Michigan, 1997 (9)
- 106 Errict Rhett vs. Auburn, 1991 (26)
- 106 Emmitt Smith vs. Georgia, 1989 (22)

6 - Emmitt Smith, 1987 vs. Tulsa, Alabama,

Mississippi State, LSU, Cal State Fullerton,

5 - Fred Taylor, 1997 vs. Southern Miss, Central

Michigan, Tennessee, Kentucky, Arkansas

5 - Emmitt Smith, 1988 vs. Montana State, Ole

4 - Errict Rhett, 1993 vs. Arkansas State,

Kentucky, Tennessee, Mississippi State

3 - Ciatrick Fason, 2004 vs. Mississippi State,

3 - Emmitt Smith, 1989 vs. Georgia, Kentucky,

3 - Emmitt Smith, 1989 vs. LSU, Vanderbilt,

3 – Emmitt Smith, 1989 vs. Ole Miss, Louisiana

3 - Neal Anderson, 1985 vs. Mississippi State,

3 - Neal Anderson, 1982 vs. Kentucky, Tulane,

2 - Percy Harvin, 2007 vs. Florida State, Michigan

2 - Percy Harvin, 2007 vs. Georgia, Vanderbilt

3 - Neal Anderson, 1984 vs. Tennessee,

2 - Jeff Demps, 2008 vs. Arkansas, LSU

4 - Errict Rhett, 1991 vs. Auburn, Georgia,

4 - Jimmy DuBose, 1975 vs. Vanderbilt,

Florida State, Duke, Auburn

Kentucky, Florida State

Georgia, Vanderbilt

Tech, Memphis State

LSU, Tennessee

Cincinnati, Auburn

Florida State

Miss, Indiana State, Mississippi State, LSU

- 106 Tony Green vs. Kentucky, 1974 (9)
- 105 Percy Harvin vs. Arkansas, 2006 (6)
- 105 Ciatrick Fason vs. Eastern Michigan, 2004
- 105 Earnest Graham vs. South Carolina, 1999 (24)
- 105 Willie McClendon vs. Akron, 1990 (18)
- 105 Errict Rhett vs. LSU, 1990 (15)
- 105 Neal Anderson vs. Cincinnati, 1984 (16)
- 105 Larry Smith vs. Vanderbilt, 1967 (23)
- 104 DeShawn Wynn vs. Kentucky, 2006 (14)
- 104 DeShawn Wynn vs. Tennessee, 2006 (22)
- 104 Bo Carroll vs. Auburn, 1999 (11) 104 - Errict Rhett vs. Vanderbilt, 1992 (22)
- 104 John L. Williams vs. Mississippi State,
- 1983 (4) 104 - Derald Williams vs. Tulsa, 1979 (17)
- 103 Jeff Demps vs. Arkansas, 2008 (7)
- 103 Chris Rainey vs. Arkansas, 2008 (10)
- 103 Ciatrick Fason vs. Florida State, 2004 (24)
- 103 Fred Taylor vs. Arkansas, 1997 (13)
- 103 John L. Williams vs. Vanderbilt, 1983 (17)
- 103 Neal Anderson vs. Florida State, 1982 (13)
- 103 Neal Anderson vs. Tulane, 1982 (24)
- 103 James Fisher vs. Miami, 1976 (15)
- 103 Nat Moore vs. Miami, 1972 (18)
- 103 Rick Casares vs. Auburn, 1951 (15)
- 102 Tim Tebow vs. FIU, 2009 (7)
- 102 Earnest Graham vs. Kentucky, 2002 (32)
- 102 Eugene McCaslin vs. Vanderbilt, 1998
- 102 Octavius Gould vs. Rutgers, 1986 (28)
- 102 Willie Wilder vs. Georgia, 1976 (13)
- 102 Larry Smith vs. Auburn, 1966 (22)
- 101 DeShawn Wynn vs. Louisiana Tech, 2005
- 101 Fred Taylor vs. Southern Miss., 1997 (19) 100 - Percy Harvin vs. Georgia, 2007 (10)
- 100 DeShawn Wynn vs. Miami, 2003 (8)
- 100 Emmitt Smith vs. Louisiana Tech, 1989
- 100 Emmitt Smith vs. Florida State, 1987 (20)
- 100 John L. Williams vs. Tennessee, 1984 (13)

**Streaks of 100-Yard** 

**Rushing Games** 

### **Year-By-Year Individual 100-Yard Rushing Games**

1965 7	1989 10
1966 2	1990 5
1967 3	1991 6
1968 4	1992 3
1969 2	1993 8
1970 1	1994 2
1971 0	1995 6
1972 6	1996 6
1973 2	1997 8
1974 3	1998 5
1975 6	1999 7
1976 4	2000 4
1977 3	2001 1
1978 1	2002 4
1979 1	2003 3
1980 1	2004 6
1981 0	2005 2
1982 8	2006 2
1983 6	2007 7
1984 8	2008 8
1985 5	2009 3
1986 1	2010 2
1987 8	TOTAL: 195
1988 6	

### **Multiple 100-Yard Performances in a Game**

- 1967 vs. Tulane, Larry Smith (23-115) and Larry Rentz (13-109)
- 1982 vs. West Texas State, John L. Williams (19-179) and Lorenzo Hampton (13-116)
- 1983 vs. East Carolina, John L. Williams (17-119) and Neal Anderson (23-118)
- 1984 vs. Tennessee, Neal Anderson (23-178) and John L. Williams (13-100)
- 1984 vs. Cincinnati, James Massey (18-120), John L. Williams (12-111) and Neal Anderson (16-105)
- \*1996 vs. LSU, Elijah Williams (13-109) and Fred Taylor (16-107)
- \*1996 vs. Auburn, Elijah Williams (16-116) and Fred Taylor (14-110) 1997 vs. Central Michigan, Bo Carroll (7-159)
- \*1996 vs. LSU and Auburn marks the only time multiple players have rushed for 100 yards in

and Fred Taylor (9-107)

### **Top Year-By-Year Individual 100-Yard Rushing Games**

1989 10	1999 7
2008 8	1996 6
1997 8	1995 6
1993 8	1991 6
1987 8	1988 6
1984 8	1983 6
1982 8	1975 6
2007 7	1972 6

### **Most Career 100-Yard Games**

Emmitt Smith
Errict Rhett
Neal Anderson
Fred Taylor
Earnest Graham
John L. Williams 8
Jimmy DuBose
Ciatrick Fason
Percy Harvin
Larry Smith
Terry Jackson 6
Tim Tebow
Elijah Williams 6
Tony Green
Nat Moore
DeShawn Wynn 5
Jeff Demps 4
Robert Gillespie 4
Bo Carroll
Lorenzo Hampton
James Jones
Vince Kendrick
Rick Casares
Tommy Durrance
Eugene McCaslin
Chris Rainey
Willie Wilder
Red Bethea
Trey Burton
Ran Carthon
Tom Christian
Calvin Davis
James Fisher
Bobby Forbes
Octavius Gould
Malcolm Hammack
Chuck Hunsinger 1
Terry LeCount
James Massey
Willie McClendon 1
Emmanuel Moody
Larry Rentz
Michael Rich
Derald Williams

### 2 - Terry Jackson, 1998 vs. The Citadel, consecutive games NE Louisiana 2 - Fred Taylor, 1997 vs. South Carolina,

Florida State

2 - DeShawn Wynn, 2006 vs. Tennessee,

2 - Earnest Graham, 1999 vs. Vanderbilt,

2 - Terry Jackson, 1998 vs. Kentucky, Alabama

Kentucky

South Carolina

- 2 Fred Taylor, 1996 vs. LSU, Auburn 2 - Elijah Williams, 1996 vs. LSU, Auburn
- 2 Elijah Williams, 1995 vs. South Carolina, Vanderbilt
- 2 Terry Jackson, 1995 vs. Kentucky, Tennessee
- 2 Errict Rhett, 1993 vs. Auburn, Georgia
- 2 Errict Rhett, 1990 vs. Mississippi State, LSU
- 2 Bo Carroll, 1989 vs. Auburn, Georgia
- 2 Emmitt Smith, 1987 vs. Kentucky, Florida State
- 2 John L. Williams, 1984 vs. Tennessee,
- 2 John L. Williams, 1983 vs. Vanderbilt, Fast Carolina
- 2 Jimmy DuBose, 1975 vs. N.C. State, Mississippi State 2 - Nat Moore, 1972 vs. Alabama, Ole Miss
- 2 Larry Smith, 1968 vs. Tulane, North Carolina
- 2 Larry Smith, 1967 vs. Tulane, Vanderbilt
- 2 Rick Casares, 1951 vs. Loyola, Auburn

# 1,000-Yard Rushers (Season)

Player	Year	Yards	Games to 1,000	Carries
Emmitt Smith	1989	1,599	7	176
Emmitt Smith	1987	1,341	7	151
Jimmy DuBose	1975	1,307	8	140
Fred Taylor	1997	1,292	10	192
Errict Rhett	1993	1,289	8	175
Errict Rhett	1991	1,109	10	200
Earnest Graham	2002	1,085	13	240
Neal Anderson	1985	1,034	11	241

# **Passing**

### **ATTEMPTS**

### **CAREER**

1,458-Chris Leak, 2003-06 1,202-Shane Matthews, 1989-92 1,170-Danny Wuerffel, 1993-96 1,128–John Reaves, 1969-71

1,110-Rex Grossman, 2000-02 995–Tim Tebow, 2006-09 991-Wayne Peace, 1980-83

949-Kerwin Bell, 1984-87 907-Doug Johnson, 1996-99 692-Steve Spurrier, 1964-66

### **SEASON**

503-Rex Grossman, 2002 463-Shane Matthews, 1992 399-Chris Leak, 2004 396-John Reaves, 1969 395-Rex Grossman, 2001 378-Shane Matthews, 1990 376-John Reaves, 1970 374-Chris Leak, 2005 365-Chris Leak, 2006 361-Shane Matthews, 1991

66–John Reaves vs. Auburn, 1969 57–Doug Johnson vs. LSU, 1997 54-Larry Ochab vs. FSU, 1979 53-John Reaves vs. Tulane, 1969 52-John Reaves vs. N.C. State, 1970 52-John Reaves vs. Tennessee, 1970 51-Rex Grossman vs. Tennessee, 2001 50-Danny Wuerffel vs. Auburn, 1993 50-John Řeaves vs. Miami, 1971 49-Shane Matthews vs. Alabama, 1992 49-Kerwin Bell vs. Georgia, 1985 49-Steve Spurrier vs. Miami, 1966

### **COMPLETIONS**

### **CAREER**

895-Chris Leak, 2003-06 722-Shane Matthews, 1989-92 708-Danny Wuerffel, 1993-96 677-Rex Grossman, 2000-02 661-Tim Tebow, 2006-09 610-Wayne Peace, 1980-83 603-John Reaves, 1969-71 549-Kerwin Bell, 1984-87 504–Doug Johnson, 1996-99 392–Steve Spurrier, 1964-66

### **SEASON**

287-Rex Grossman, 2002 275-Shane Matthews, 1992 259-Rex Grossman, 2001 238-Chris Leak, 2004 235-Chris Leak, 2005 234-Tim Tebow, 2007 232-Chris Leak, 2006 229-Shane Matthews, 1990 222-John Reaves, 1969 218-Shane Matthews, 1991

### **GAME**

36-Rex Grossman vs. Georgia, 2002 33-Rex Grossman vs. Tennessee, 2001 33-Kerwin Bell vs. Georgia, 1985 33-John Reaves vs. Miami, 1971 33-John Reaves vs. Auburn, 1969 32-Chris Leak vs. Vanderbilt, 2005 32-Doug Johnson vs. LSU, 1997 32-Shane Matthews vs. Louisville, 1992 31-Tim Tebow vs. Cincinnati, 2009 30-Shane Matthews vs. Alabama, 1992 30-Wayne Peace vs. Maryland, 1981

### YARDAGE

### CAREER

11,213-Chris Leak, 2003-06 10,875-Danny Wuerffel, 1993-96 9,287-Shane Matthews, 1989-92 9,285-Tim Tebow, 2006-09 9,164-Rex Grossman, 2000-02 7,585-Kerwin Bell, 1984-87

7,549–John Reaves, 1969-71 7,206–Wayne Peace, 1980-83 7,114-Doug Johnson, 1996-99 4,848-Steve Spurrier, 1964-66

### **SEASON**

3,896-Rex Grossman, 2001 3,625–Danny Wuerffel, 1996 3,402–Rex Grossman, 2002 3,286-Tim Tebow, 2007 3,266–Danny Wuerffel, 1995 3,205–Shane Matthews, 1992 3,197–Chris Leak, 2004 3,130-Shane Matthews, 1991 2,952-Shane Matthews, 1990 2,942-Chris Leak, 2006 BY A SENIOR: 3,625–Danny Wuerffel, 1996 BY A JUNIOR: 3,402–Rex Grossman, 2002 BY A SOPHOMORE: 3,896–Rex Grossman,

BY A FRESHMAN: 2,435-Chris Leak, 2003

2001

**GAME** 482-Tim Tebow vs. Cincinnati, 2009 464-Rex Grossman vs. LSU, 2001 462-Danny Wuerffel vs. Arkansas, 1996 460–Doug Johnson vs. Vanderbilt, 1998 458–Eric Kresser vs. Northern Illinois, 1995 449-Danny Wuerffel vs. Mississippi State, 448-Terry Dean vs. SW Louisiana, 1993 443-Danny Wuerffel vs. Florida State, 1995

408-Kerwin Bell vs. Georgia, 1985 407–Rex Grossman vs. Georgia, 2001 **BY A SENIOR:** 482–Tim Tebow vs. Cincinnati. 2009

BY A JUNIOR: 458-Eric Kresser vs. North-

ern Illinois, 1995 **BY A SOPHOMORE:** 464–Rex Grossman vs. LSU, 2001

BY A FRESHMAN: 449-Danny Wuerffel vs. Mississippi State, 1993

### COMPLETION **PERCENTAGE**

### **CAREER**

(400 or more completions) 66.4-Tim Tebow (661 of 995), 2006-09 61.6-Wayne Peace (610 of 991), 1980-83 61.4-Chris Leak (895 of 1,458), 2003-06 61.1-Rex Grossman (677 of 1,110), 2000-02 60.5–Danny Wuerffel (708 of 1,170), 1993-96

(Min. 150 completions) 70.7-Wayne Peace (174 of 246), 1982 (Min. 200 completions) 67.8-Tim Tebow (213 of 314), 2009 66.9-Tim Tebow (234 of 350), 2007 65.6-Rex Grossman (259 of 395), 2001 64.6-Danny Wuerffel (210 of 325), 1995 63.6-Chris Leak, (232 of 365) 2006 62.8-Chris Leak (235 of 374), 2005 60.8-John Brantley (200 of 329), 2010 60.6-Shane Matthews (229 of 378), 1990

### GAME

(Min. 10 completions) 93.8–Danny Wuerffel (15 of 16) vs. Georgia Southern, 1996 88.6-Tim Tebow (31 of 35) vs. Cincinnati, 2009 88.2-Wayne Peace (15 of 17) vs. West Texas State, 1982

### (Min. 30 completions)

\*88.6-Tim Tebow (31 of 35) vs. Cincinnati, 2009 78.3-Rex Grossman (36 of 46) vs. Georgia, 2002 69.6-Shane Matthews (32 of 46) vs. LSU, 1992 67.3-Kerwin Bell (33 of 49) vs. Georgia, 1985 \* SEC Record (min. 30 completions)

### **TOUCHDOWNS**

### **CAREER**

114-Danny Wuerffel, 1993-96 88-Tim Tebow, 2006-09 88-Chris Leak, 2003-06 77-Rex Grossman, 2000-02 74-Shane Matthews, 1989-92 62-Doug Johnson, 1996-99 56-Kerwin Bell, 1984-87 54-John Reaves, 1969-71 39-Terry Dean, 1991-94 36-Steve Spurrier, 1964-66

SFASON 39–Danny Wuerffel, 1996 35–Danny Wuerffel, 1995 34–Rex Grossman, 2001 32-Tim Tebow, 2007 30-Tim Tebow, 2008 29-Chris Leak, 2004 28-Shane Matthews, 1991 24-John Reaves, 1969 23-Chris Leak, 2006 23-Shane Matthews, 1992 23-Shane Matthews, 1990 BY A SENIOR: 39–Danny Wuerffel, 1996 BY A JUNIOR: 35–Danny Wuerffel, 1995 BY A SOPHOMORE: 34-Rex Grossman,

BY A FRESHMAN: 22-Danny Wuerffel,

### **GAME**

\*7–Doug Johnson vs. Central Michigan, 1997 \*7-Terry Dean vs. New Mexico State, 1994 6-Chris Leak, vs. South Carolina, 2004 6-Danny Wuerffel vs. Alabama, 1996 6-Danny Wuerffel vs. Tennessee, 1995 6-Eric Kresser vs. Northern Illinois, 1995 6-Terry Dean vs. SW Louisiana, 1993 5-11 times, most recent: Tim Tebow vs.

Cincinnati, 2009 \*SEC RECORD

### **EFFICIENCY**

### **CAREER**

(Min. of 500 completions) 170.79-Tim Tebow, 2006-09 163.6 -Danny Wuerffel, 1993-96 146.77-Rex Grossman, 2000-02 140.14-Chris Leak, 2003-06 137.6 -Shane Matthews, 1989-92 136.5 -Kerwin Bell, 1984-87

\*178.4-Danny Wuerffel, 1995 172.5-Tim Tebow, 2007 172.4-Tim Tebow, 2008 170.8-Rex Grossman, 2001 170.6-Danny Wuerffel, 1996 164.2-Tim Tebow, 2009 161.8-Rex Grossman, 2000 159.4-Kerwin Bell, 1985 155.7-Terry Dean, 1994 151.2-Danny Wuerffel, 1994 \*NCAA RECORD

### GAME

(Min. of 10 completions) 289.3–Wayne Peace vs. West Texas, 1982 287.2-Danny Wuerffel vs. Georgia, 1995 282.9-Tim Tebow vs. Western Kentucky, 2007 275.2-Danny Wuerffel vs. Georgia Southern,

1996 254.3-Danny Wuerffel vs. South Carolina, 1995

254.1-Danny Wuerffel vs. LSU, 1993 248.7-Doug Johnson vs. Central Michigan,

248.2-Danny Wuerffel vs. Auburn, 1994 247.0-Shane Matthews vs. San Jose St., 1991

(Min. of 20 completions) 235.9-Rex Grossman vs. LSU, 2001 233.5-Terry Dean vs. LSU, 1993

232.5–Tim Tebow vs. Cincinnati, 2009 230.7–Rex Grossman vs. Mississippi State, 2001

222.2-Danny Wuerffel vs. South Carolina,

### INTERCEPTIONS

### **CAREER**

59-John Reaves, 1969-71 46-Shane Matthews, 1989-92 42-Chris Leak, 2003-06 42-Danny Wuerffel, 1993-96 40-Wayne Peace, 1980-83 36-Rex Grossman, 2000-02 36–Doug Johnson, 1996-99 35–Kerwin Bell, 1984-87 31-Steve Spurrier, 1964-66

### **SEASON**

21-John Reaves, 1971 19-John Reaves, 1970 19-John Reaves, 1969 18-Shane Matthews, 1991 17-Rex Grossman, 2002 16-Shane Matthews, 1992

### **GAME**

\*9–John Reaves vs. Auburn, 1969 5-Shane Matthews vs. Mississippi State, 1992

\*NCAA RECORD

### **MISCELLANEOUS STATISTICS**

### **Consecutive Passes** Without An Interception

203-Tim Tebow, 2007-08 148-Tim Tebow, 2009 121-Danny Wuerffel, 1995-96 118-Rex Grossman, 2002 117-Chris Leak, 2005 117-Wayne Peace, 1981 113-Tim Tebow, 2008 104-Steve Spurrier, 1966

### **Lowest Interception Percentage**

### CAREER

(Min. 500 attempts) 1.61-Tim Tebow, 2006-2009 2.88-Chris Leak, 2003-06 3.24-Rex Grossman, 2000-02 3.59–Danny Wuerffel, 1993-96 3.68-Kerwin Bell, 1984-87

### **Consecutive Passes** Completed

17-Chris Leak (17 vs. Wyoming), 2005 16-Steve Spurrier (9 vs. Florida State, 7 vs. Ñ.C. State), 1966 14-Terry Dean (11 vs. Arkansas State, 3 vs. Kentucky), 1993

### 300-Yard **Passing Games**

### CAREER

17-Rex Grossman, 2000-02 15-Shane Matthews, 1989-92 13–Danny Wuerffel, 1993-96 7–Chris Leak, 2003-06 7-Doug Johnson, 1996-99 6-John Reaves, 1969-71 5-Tim Tebow, 2006-09 3-Kerwin Bell, 1984-87

**SEASON** 10-Rex Grossman, 2001 6-Rex Grossman, 2002 5-Shane Matthews, 1992 5-Shane Matthews, 1991 5-Shane Matthews, 1990 4-Chris Leak, 2004 4-Danny Wuerffel, 1996

- 4-Danny Wuerffel, 1995
- 4-John Reaves, 1969
- 3-four times, most recent: Tim Tebow, 2007

### **Consecutive 300-Yard Passing Games**

9-Rex Grossman, 2001

3-Shane Matthews, 1992 3-Shane Matthews, 1990

### **200-Yard Passing Games**

- 33-Chris Leak, 2003-06
- 31–Danny Wuerffel, 1993-96
- 30-Shane Matthews, 1989-92
- 26-Rex Grossman, 2000-02
- 25-Tim Tebow, 2006-2009
- 23-John Reaves, 1969-71
- 20-Doug Johnson, 1996-99
- 14-Kerwin Bell, 1984-87
- 14-Wayne Peace, 1980-83

### **SEASON**

- 11-Tim Tebow, 2007
- 11-Rex Grossman, 2001
- 11-Danny Wuerffel, 1996
- 11-Shane Matthews, 1991
- 10-Chris Leak, 2004
- 10-Rex Grossman, 2002
- 10–Danny Wuerffel, 1995 10–Shane Matthews, 1992
- 10-John Reaves, 1970
- 9-Doug Johnson, 1999
- 9-Shane Matthews, 1990

### **Consecutive 200-Yard Passing Games**

- 17-Shane Matthews (last five games of 1990, all 11 games in 1991 and Kentucky in 1992
- 13-Rex Grossman, 2000-02 (last game of 2000, all 11 games of 2001 and first game
- 10-John Reaves (last two games of 1969, first eight games of 1970)

### **Most 300-Yard Passing Games**

- 17 Rex Grossman, 2000-02
- 15 Shane Matthews, 1990-92
- 14 Danny Wuerffel, 1993-96
- 7 Chris Leak, 2003-06
- 7 Doug Johnson, 1996-99 6 John Reaves, 1969-71 5 Tim Tebow, 2006-09
- 3 Kerwin Bell, 1984-87
- 2 Jesse Palmer, 1997-2000
- 2 Eric Kresser, 1993-95
- 2 Terry Dean, 1991-94
- 1 Wayne Peace, 1980-83
- 1 David Bowden, 1972-73

### **300-Yard Passing Games** by Opponent

- 7 Auburn 7 – Florida State 7 - South Carolina 6 - Georgia
- 1 Florida Atlantic 1 - Houston
- 6 Kentucky
- 6 Mississippi State 5 – Tennessee 5 - Vanderbilt
- 2 Alabama 2 - Arkansas
- 2 LSU
- 2 Miami 2 - Northern Illinois
- 2 Southern Miss 1 – Ball State 1 - Central Michigan
- 1 Cincinnati 1 – Citadel

- 1 Louisiana-Monroe 1 - Louisville
- 1 Marshall 1 - Maryland Michigan
- 1 Middle Tennessee 1 – Mississippi
- 1 North Ĉarolina 1 – Oklahoma State 1 – SW Louisiana
- 1 Syracuse 1 – ÚAB
- 1 UCF1 - WesternKentucky
- 1 Wyoming

- or More Yards (Game)
- Yds Player vs. Opponent, Year (Cmp-Att, TD)

**Gator Passers with 300** 

- 482 Tim Tebow vs. Cincinnati, 2010 (31-35, 3) 464 - Rex Grossman vs. LSU, 2001 (22-32, 5)
- 462 Danny Wuerffel vs. Arkansas, 1996 (23-39, 4)
- 460 Doug Johnson vs. Vanderbilt, 1998 (24-39, 4) 458 - Eric Kresser vs. Northern Illinois, 1995 (26-42, 6)
- 449 Danny Wuerffel vs. Mississippi State, 1993 (27-41, 3)
- 448 Terry Dean vs. SW Louisiana, 1993 (26-38, 6)
- 443 Danny Wuerffel vs. Florida State, 1995 (25-40, 4)
- 408 Kerwin Bell vs. Georgia, 1985 (33-49, 0)
- 407 Rex Grossman vs. Georgia, 2001 (27-35, 2) 401 - Danny Wuerffel vs. Alabama, 1996 (20-35, 6)
- Rex Grossman vs. Mississippi State, 2001 (22-31, 5)
- 386 Danny Wuerffel vs. Auburn, 1993 (25-50, 3) 381 - Danny Wuerffel vs. Tennessee, 1995
- (29-39, 6)
- 380 Danny Wuerffel vs. Auburn, 1995 (20-34, 4) 375 - Rex Grossman vs. Kentucky, 2002 (28-43, 2)
- 375 Rex Grossman vs. Marshall, 2001 (20-30, 3) 369 - John Reaves vs. Auburn, 1969 (33-66)
- 364 Rex Grossman vs. Auburn, 2001 (25-42, 2) 362 - Rex Grossman vs. Tennessee, 2001 (33-51, 2)
- 362 Danny Wuerffel vs. Florida State, 1996 (23-48, 3)
- 362 Shane Matthews vs. Kentucky, 1991 (26-39, 3)
- 360 Doug Johnson vs. South Carolina, 1998 (23-42, 4)
- 357 Danny Wuerffel vs. South Carolina, 1994 (20-32, 4)
- 352 Chris Leak vs. UCF, 2006 (19-29, 4) 351 - Shane Matthews vs. Mississippi State, 1990 (27-42, 3)
- Shane Matthews vs. Florida State, 1990 (29-48, 2)
- 348 John Reaves vs. Miami, 1971 (33-50)
- 347 Shane Matthews vs. Syracuse, 1991 (27-43, 3)
- 346 Doug Johnson vs. LSU, 1997 (32-57, 0) 346 - Danny Wuerffel vs. Auburn, 1996 (17-30, 3)
- 346 John Reaves vs. Miami, 1969 (30-43)
- 344 Shane Matthews vs. Georgia, 1990 (26-39, 3)
- 343 Doug Johnson vs. Tennessee, 1999 (21-44, 2) 343 - Shane Matthews vs. Vanderbilt, 1992 (28-43, 3)
- 343 Kerwin Bell vs. Florida State, 1985 (17-22, 3)
- 342 John Reaves vs. Houston, 1969 (18-30) 340 - Shane Matthews vs. Kentucky, 1992
- (28-47, 4)339 - Rex Grossman vs. Georgia, 2002 (36-46, 2) 338 - Tim Tebow vs. Florida Atlantic, 2007
- (25-34, 3)Rex Grossman vs. UAB, 2002 (16-26, 2)
- 336 Shane Matthews vs. Northern Illinois, 1991 (21-34, 2)
- 336 Wayne Peace vs. Auburn, 1983 (29-41, 2) 334 - Rex Grossman vs. Vanderbilt, 2000 (21-34, 2)
- 333 Danny Wuerffel vs. South Carolina, 1993 (25-37, 2)
- Shane Matthews vs. Oklahoma State, 1990 (20-29, 1)
- Rex Grossman vs. Louisiana-Monroe, 2001 (23-34,3)
- 329 John Reaves vs. Mississippi State, 1969 (24-33)
- 327 Jesse Palmer vs. Ball State, 2000 (21-46, 3) 324 - Rex Grossman vs. Tennessee, 2002 (20-34, 3) 323 - Rex Grossman vs. Michigan, 2003 (21-41, 2)
- 322 Chris Leak vs. Arkansas, 2004 (23-38, 3) 322 - Shane Matthews vs. Mississippi State, 1991 (22-35, 2)
- 320 Chris Leak vs. Wyoming, 2005 (26-34, 3) 319 - Chris Leak vs. Kentucky, 2005 (25-32, 4) 319 - Chris Leak vs. South Carolina, 2004
- 319 Tim Tebow vs. Mississippi, 2008 (24-38, 1) 319 - David Bowden vs. North Carolina, 1972 (16-37)

(18-31, 6)

317 - Shane Matthews vs. Louisville, 1992 (32-46, 3)

- 317 Shane Matthews vs. Southern Miss, 1992 (22-39, 1)
- 316 Chris Leak vs. Middle Tennessee, 2004 (17-22, 3)
- 310 Doug Johnson vs. Auburn, 1999 (24-43, 1)
- 310 Doug Johnson vs. Central Michigan, 1997 (18-27, 7)
- 309 Doug Johnson vs. Alabama, 1999 (22-31, 4)
- 309 Eric Kresser vs. Southern Miss, 1994 (14-21, 3)
- 307 Chris Leak vs. Vanderbilt, 2004 (22-29, 2)
- 307 John Reaves vs. Maryland, 1971 (23-34)
- 306 Rex Grossman vs. Vanderbilt, 2001 (17-29, 3)
- 306 Danny Wuerffel vs. Florida State, 1997 (18-34, 3)
- 304 Tim Tebow vs. South Carolina, 2007 (22-32, 2)

- 304 Danny Wuerffel vs. South Carolina, 1995 (19-24, 5)
- Danny Wuerffel vs. Florida State, 1994 (21-36, 3)
- Rex Grossman vs. Florida State, 2002 (24-47, 1)
- 303 Terry Dean vs. Tennessee, 1994 (18-26, 2)
- 303 Shane Matthews vs. Georgia, 1991 (22-32, 4) 303 - Shane Matthews vs. Kentucky, 1990 (20-37, 4)
- 302 -- Rex Grossman vs. South Carolina, 2001 (21-33, 3)
- 302 Rex Grossman vs. Kentucky, 2001 (22-36, 4)
- 302 Kerwin Bell vs. Mississippi State, 1985 (15-25, 3)
- Jesse Palmer vs. Citadel, 1998 (18-28, 4)
- 301 Shane Matthews vs. Georgia, 1992 (28-45, 2)
- 300 Tim Tebow vs. Western Kentucky, 2007 (13-17.3)

# **Passing Leaders by Year** (1955-2010)

YEAR	LEADER	PA	PC	INT	YDS	PCT	TD
2010	John Brantley	329	200	10	2,061	.608	9
2009	Tim Tebow	314	213	5	2,895	.678	21
2008	Tim Tebow	298	192	4	2,746	.644	30
2007	Tim Tebow	350	234	6	3,286	.669	32
2006	Chris Leak	365	232	13	2,942	.636	23
2005	Chris Leak	374	235	6	2,639	.628	20
2003	* Chris Leak	399	238	12	3,197	.596	29
2004	Chris Leak	320	190	11	2,435	.594	16
2003	* Rex Grossman	503	287	17	3,402	.571	22
	* Rex Grossman	395	259	12		.656	34
2001					3,896		
2000	Rex Grossman	212	131	7	1,866	.618 .564	21 20
1999	Doug Johnson	337	190	13	2,574		
1998	Doug Johnson	274	154	8	2,346	.562	19
1997	Doug Johnson	269	148	12	2,023	.550	21
1996	* Danny Wuerffel	360	207	13	3,625	.575	39
1995	* Danny Wuerffel	325	210	10	3,266	.646	35
1994	Danny Wuerffel	212	132	9	1,754	.623	18
1993	Danny Wuerffel	273	159	10	2,230	.528	22
1992	* Shane Matthews	463	275	16	3,205	.594	23
1991	* Shane Matthews	361	218	18	3,130	.604	28
1990	* Shane Matthews	378	229	12	2,952	.606	23
1989	Kyle Morris	131	65	6	1,098	.496	9
1988	Kyle Morris	167	84	13	1,217	.503	3
1987	Kerwin Bell	239	140	10	1,769	.586	9
1986	Kerwin Bell	242	131	10	1,515	.541	10
1985	* Kerwin Bell	288	180	8	2,687	.625	21
1984	* Kerwin Bell	184	98	7	1,614	.533	16
1983	Wayne Peace	292	186	10	2,079	.637	10
1982	Wayne Peace	246	174	10	2,053	.707	8
1981	Wayne Peace	273	159	11	1,803	.582	11
1980	Wayne Peace	180	91	9	1,271	.506	5
1979	Larry Ochab	185	98	14	1,169	.529	6
1978	John Brantley	170	85	13	1334	.500	11
1977	Terry LeCount	134	62	9	848	.462	6
1976	* Jimmy Fisher	146	83	8	1,511	.568	10
1975	Don Gaffney	90	42	2	755	.467	8
1974	Don Gaffney	87	37	4	621	.425	7
1973	David Bowden	113	62	8	711	.549	7
1972	* David Bowden	229	198	12	1,480	.471	12
1971	* John Reaves	356	193	21	2,104	.542	17
1970	* John Reaves	376	188	19	2,549	.500	13
1969	* John Reaves	396	222	19	2,896	.561	24
1968	Jackie Eckdahl	125	56	7	572	.448	2
1967	Larry Rentz	140	80	9	1,031	.571	3
1966	* Steve Spurrier	291	179	8	2,012	.615	16
1965	* Steve Spurrier	287	148	13	1,893	.516	14
1964	Steve Spurrier	114	65	10	943	.570	6
1963	Tom Shannon	158	84	13	956	.545	4
1962	Tom Shannon	100	56	8	551	.560	2
1961	Tom Batten	67	30	5	460	.448	3
1960	Bobby Dodd	55	30	3	448	.545	1
1959	Richard Allen	80	31	4	613	.388	5
1958		36	15	4	238	.417	4
1956	Mickey Ellenburg	36 34	15	2	268	.441	4
	Jimmy Dunn Richard Allen	54 56	17	10	268 273	.304	3
1955	Kichard Allen		1/		2/3	.504	3

\*Led SEC in passing (Rankings based on pass efficiency since 1967. Through 1966, passing yards were used.)

# Receiving

### **RECEPTIONS**

### CAREER

185-Andre Caldwell, 2003-07

172-Carlos Alvarez, 1969-71

162-Willie Jackson, 1990-93

153-Errict Rhett, 1990-93

151-Dallas Baker, 2003-06

149-Chris Doering, 1992-95

143-Jack Jackson, 1992-94

141-Reche Caldwell, 1999-2001

138-Jabar Gaffney, 2000-01

133-Percy Harvin, 2006-08

133-Taylor Jacobs, 1999-2002

### **SEASON**

88-Chad Jackson, 2005

88–Carlos Alvarez, 1969

72-Reidel Anthony, 1996

71-Taylor Jacobs, 2002

71-Jabar Gaffney, 2000

70-Travis McGriff, 1998

70-Chris Doering, 1995

68-Aaron Hernandez, 2009

67-Jabar Gaffney, 2001

67-Darrell Jackson, 1999 BY A SENIOR: 71-Taylor Jacobs, 2002

BY A JUNIOR: 88-Chad Jackson, 2005

BY A SOPHOMORE: 88-Carlos Alvarez,

BY A FRESHMAN: 71-Jabar Gaffney, 2000

15-Carlos Alvarez vs. Miami, 1969

13-Percy Harvin vs. Ole Miss, 2008

13-Andre Caldwell vs. Florida Atlantic, 2007 13-Travis McGriff vs. South Carolina, 1998

12-seven times, most recent: Carlos Perez vs. Georgia, 2002

11-nine times, most recent: Andre Caldwell vs. South Carolina, 2007

10-10 times, most recent: Dallas Baker, vs. Iowa, 2006

BY A SENIOR: 13—Andre Caldwell vs. Florida Atlantic, 2007

BY A JUNIOR: 13-Percy Harvin vs. Ole Miss. 2008

BY A SOPHOMORE: 15-Carlos Alvarez vs. Miami, 1969

BY A FRESHMAN: 8-Jabar Gaffney vs. Mississippi State, LSU, 2000 and Reidel Anthony vs. Alabama, 1994

### **YARDS**

### CAREER

2,563-Carlos Alvarez, 1969-71

2,375-Jabar Gaffney, 2000-01

2,349-Andre Caldwell, 2003-07

2,274-Reidel Anthony, 1994-96 2,266-Jack Jackson, 1992-94

2,236-Dallas Baker, 2003-06

2,214-Ike Hilliard, 1994-96

2,181-Jacquez Green, 1995-97

2,172-Willie Jackson, 1990-1993

2,107-Chris Doering, 1992-95

### **SEASON**

\*1,357-Travis McGriff, 1998

1,329-Carlos Alvarez, 1969 1,293-Reidel Anthony, 1996

1,191-Jabar Gaffney, 2001

1,184-Jabar Gaffney, 2000

1,156-Darrell Jackson, 1999

1,088-Taylor Jacobs, 2002

1,059-Reche Caldwell, 2001

1,045–Chris Doering, 1995

1,024-Jacquez Green, 1997

BY A SENIOR: 1,357-Travis McGriff, 1998 BY A JUNIOR: 1,293–Reidel Anthony, 1996 BY A SOPHOMORE: 1,329–Carlos Alvarez, 1969

BY A FRESHMAN: 1,184-Jabar Gaffney, 2000

\*SEC Record

### **GAME**

246-Taylor Jacobs vs. UAB, 2002

237–Carlos Alvarez vs. Miami, 1969

222-Travis McGriff vs. South Carolina, 1998

213-Travis McGriff vs. Alabama, 1998 199-Chris Doering vs. Mississippi State, 1993

193-Reidel Anthony vs. Florida State, 1996

192-Ike Hilliard vs. Florida State, 1995

189-Reidel Anthony vs. Arkansas, 1996 187-Wes Chandler vs. North Carolina, 1976

186-Percy Harvin vs. Ole Miss, 2008 BY A SENIOR: 246-Taylor Jacobs vs. UAB, 2002

BY A JUNIOR: 193-Reidel Anthony vs. Florida State, 1996

BY A SOPHOMORE: 237-Carlos Alvarez vs. Miami, 1969

BY A FRESHMAN: 168-Jabar Gaffney vs. South Carolina, 2000

### **TOUCHDOWN** RECEPTIONS

### **CAREER**

31–Chris Doering, 1992-95 29–Ike Hilliard, 1994-96

29-Jack Jackson, 1992-94

27-Jabar Gaffney, 2000-01

26-Reidel Anthony, 1994-96

24-Willie Jackson, 1990-93

23-Jacquez Green, 1995-97

22-Wes Chandler, 1974-77

21-Dallas Baker, 2003-06

19-Carlos Alvarez, 1969-71

19-Harrison Houston, 1990-93

### **SEASON**

18-Reidel Anthony, 1996

17–Chris Doering, 1995 15–Ike Hilliard, 1995

15-Jack Jackson, 1994 14-Jabar Gaffney, 2000

13-Jabar Gaffney, 2001

12-Carlos Alvarez, 1969

11-Jack Jackson, 1993

10-seven times, most recent: Dallas Baker,

BY A SENIOR: 17–Chris Doering, 1995 BY A JUNIOR: 18—Reidel Anthony, 1996 BY A SOPHOMORE: 15—Ike Hilliard, 1995 BY A FRESHMAN: 14-Jabar Gaffney, 2000\*

\*\*NCAA Record

### **GAME**

4-Ike Hilliard vs. Tennessee, 1995

4-Jack Jackson vs. New Mexico State, 1994 3–23 times, most recent: Riley Cooper vs. Western Carolina, 2006

### **AVERAGE YARDS PER CATCH**

### CAREER

(Min. 75) 21.3–Wes Chandler, 1974-77 (92 for 1,963)

(Min. 100)

19.3-Jacquez Green, 1995-97 (113 for 2,181) 18.0-Reidel Anthony, 1994-96 (126 for 2.274)

17.8-Ricky Nattiel, 1983-86 (117 for 2,086) 17.8-Harrison Houston, 1990-93 (100 for 1.781)

### **SEASON**

(Min. 20)

24.4-Frankie Neal, 1985 (20 for 487) (Min 25)

22.0-Wes Chandler, 1976 (44 for 967) (Min. 50)

19.4-Travis McGriff, 1998 (70 for 1,357) 18.8-Riley Cooper, 2009 (51 for 961) 18.6-Jack Jackson, 1993 (51 for 949)

18.0-Reidel Anthony, 1996 (72 for 1,293)

15.1-Carlos Alvarez, 1969 (88 for 1,329)

### **GAME**

(Min 5) 32.8–Jabar Gaffney vs. LSU, 2001 (5 for 164) 32.2–Ricky Nattiel vs. Florida State, 1985 (5 for 161)

(Min. 8)

30.8-Taylor Jacobs vs. UAB, 2002 (8 for 246)

(Min. 10)

18.3-Tyrone Young vs. Georgia, 1980 (10 for 183)

(Min. 15)

15.9-Carlos Alvarez vs. Miami, 1969 (15 for 238)

# **Reception Leaders by Year** (1955-2010)

YEAR	LEADER	REC	YARDS	AVG	TD
2010	Deonte Thompson	38	570	15.0	1
2009	Aaron Hernandez	68	850	12.5	5
2008	Percy Harvin	40	644	16.1	7
2007	Percy Harvin	59	858	14.5	4
2006	Dallas Baker	60	920	15.3	10
2005	* Chad Jackson	88	900	10.2	9
2004	* O.J. Small	63	719	11.4	4
2003	Ben Troupe	39	638	16.4	5
	Kelvin Kight	39	591	15.2	3
2002	Taylor Jacobs	71	1,088	15.3	8
2001	Jabar Gaffney	67	1,191	17.8	13
2000	Jabar Gaffney	71	1,184	16.7	14
1999	Darrell Jackson	67	1,156	17.3	9
1998	Travis McGriff	70	1,357	19.4	10
1997	Jacquez Green	61	1,024	16.8	9
1996	* Reidel Anthony	72	1,293	18.0	18
1995	Chris Doering	70	1,045	14.9	17
1994	Jack Jackson	57	855	15.0	15
1993	Jack Jackson	51	949	18.6	11
1992	* Willie Jackson	62	772	12.5	8
1991	Willie Jackson	51	725	14.2	10
1990	* Kirk Kirkpatrick	55	770	14.0	7
1989	Emmitt Smith	21	207	9.9	1
1988	Tony Lomack	22	276	12.6	0
1987	Stacey Simmons	25	392	15.7	4
	Emmitt Smith	25	184	7.4	0
1986	Ricky Nattiel	44	679	15.4	8
1985	John L. Williams	44	369	8.4	3
1984	John L. Williams	21	276	13.1	2
1983	Dwayne Dixon	47	596	12.7	2
1982	Dwayne Dixon	45	589	13.1	2
1981	Spencer Jackson	39	449	11.5	5
1980	* Cris Collinsworth	40	599	15.0	3
1979	Cris Collinsworth	41	593	14.5	2
1978	Cris Collinsworth	39	745	19.1	9
1977	Wes Chandler	25	490	19.6	6
1976 1975	Wes Chandler Wes Chandler	44 20	967 457	22.0 22.9	10 5
1973	* Lee McGriff	36	457 698	19.4	7
	Lee McGriff				5
1973 1972	Nat Moore	38 25	703 351	18.5 14.0	4
1972	Carlos Alvarez	40	517	12.8	2
1970	Carlos Alvarez	44	717	16.1	5
1969	* Carlos Alvarez	88	1,329	15.1	12
1968	Guy McTheny	34	347	10.2	0
1967	Richard Trapp	58	708	12.2	1
1966	* Richard Trapp	63	872	13.8	7
1965	* Charles Casey	58	809	13.9	8
1964	* Charles Casey	47	673	14.7	4
1963	Russ Brown	12	113	9.4	0
1962	Russ Brown	15	227	14.1	1
1961	Russ Brown	13	239	18.3	0
1960	Bob Hoover	10	108	10.8	0
1959	Perry McGriff	14	360	25.4	2
1958	Don Hudson	8	118	14.7	1
1957	Jim Roundtree	8	171	21.3	3
1956	Jim Roundtree	9	176	19.5	3
1955	Jim Roundtree	8	110	13.7	1
	d SEC	-		-5.,	_
2500					

### **MISCELLANEOUS** RECORDS

### **100-Yard Games**

### CAREER

- 14-Jabar Gaffney, 2000-01 (6 in 2000 and 8 in 2001)
- 13-Carlos Alvarez, 1969-71 (8 in 1969, 2 in 1970, 3 in 1971)
- 8-Travis McGriff, 1995-98 (8 in 1998) 8-Ike Hilliard, 1994-96 (4 in 1995,
- 4 in 1996) 8-Willie Jackson, 1990-1993 (2 in 1991, 3 in 1992, 3 in 1993)
- 7-Reche Caldwell, 1999-2001 (1 in 2000
- and 6 in 2001) 7-Darrell Jackson, 1997-99 (7 in 1999)
- 7-Jacquez Green, 1995-97 (2 in 1995, 1 in 1996, 4 in 1997)
- 7-Reidel Anthony, 1994-96 (2 in 1994, 5 in 1996)
- 6-five times, most recent: Percy Harvin, 2006-08 (4 in 2007, 2 in 2008)

### **SEASON**

- 8-Jabar Gaffney, 2001
- 8-Travis McGriff, 1998
- 8-Carlos Alvarez, 1969
- 7-Darrell Jackson, 1999
- 6-Reche Caldwell, 2001
- 6-Jabar Gaffney, 2000
- 5-Reidel Anthony, 1996
- 5-Richard Trapp, 1966
- 4-seven times, most recent: Andre Caldwell and Percy Harvin, 2007

### **Consecutive 100-Yard Games**

- 6-Jabar Gaffney, 2000 vs. MSU, LSU, Auburn, Georgia, Vanderbilt, South Carolina
- 6-Darrell Jackson, 1999 vs. Tennessee, Kentucky, Alabama, LSU, Auburn, Georgia
- 6-Carlos Alvarez, 1969 vs. Houston, MSU, FSU, Tulane, North Carolina, Vanderbilt

### **Consecutive Games With A Reception**

25-Carlos Alvarez, 1969-7

### **Consecutive Games** With TD Catch

11–Reidel Anthony, 1996 10–Reche Caldwell, 2000-01 8-Jabar Gaffney, 2000 7-Chris Doering, 1995

### **Most Yards Receiving By A Running Back**

### GAME.

107-Neal Anderson vs. Southwestern Louisiana, 1985

106-Tommy Durrance vs. Miami, 1969

1,230-Errict Rhett, 1990-93 1,091-Robert Gillespie, 1998-01

### **Most Catches By A Running Back**

### **GAME**

12-John L. Williams vs. Georgia, 1985

### **SEASON**

55-Errict Rhett, 1992

44-John L. Williams, 1985

### CAREER

153-Errict Rhett, 1990-93 96-Robert Gillespie, 1998-01 92-John L. Williams, 1982-85

### **Most Catches By A Tight End**

### **GAME**

9-Bill Dowdy vs. Auburn, 1969

9-Chris Faulkner vs. Georiga Tech, 1982 9-Aaron Hernandez vs. Cincinnati, 2009

68-Aaron Hernandez, 2009 55-Kirk Kirkpatrick, 1990

### **CAREER**

111-Aaron Hernandez, 2007-09 82-Kirk Kirkpatrick, 1987-90

# **Longest Passing Plays** (Touchdowns)

- 99-Derrick Gaffney from Cris Collinsworth vs. Rice, 1977 (tied NCAA record)
- 96–Jacquez Green from Eric Kresser vs. Northern Illinois, 1995
- 96-Ricky Nattiel from Kerwin Bell vs. Georgia, 1984
- 93-Stacey Simmons from Kyle Morris vs. Montana State, 1988
- 87-Reidel Anthony from Eric Kresser vs. Southern Mississippi, 1994
- 85-Wes Chandler from Terry LeCount vs. LSU, 1977
- 85-Jacquez Green from Danny Wuerffel vs. Alabama, 1996
- 84-Tony Lomack from Kyle Morris vs. La. Tech, 1989
- 83-Ricky Nattiel from Kerwin Bell vs. Mississippi, 1985
- 82-Frankie Neal from Kerwin Bell vs. Florida State, 1985 81-Chad Jackson from Chris Leak, vs. Tennessee, 2004
- 81-Jim Yancey from John Reaves vs. Florida State, 1970
- 80-Riley Cooper from Tim Tebow vs. Cincinnati, 2009
- 80-Chad Jackson from Chris Leak vs. La. Tech, 2005
- 80-Jabar Gaffney from Rex Grossman vs. Auburn, 2001
- 80-Ray Brown from Richard Allen vs. Tennessee, 1954 77-Deonte Thompson from Tim Tebow vs. Arkansas, 2009
- 77-Stacey Simmons from Kyle Morris vs. Indiana State, 1988
- 76–Jacquez Green from Danny Wuerffel vs. Vanderbilt, 1995
- 76-Carlos Alvarez from John Reaves vs. North Carolina, 1969
- 75-Bo Carroll from Jesse Palmer vs. Ball State, 2000
- 75-Ricky Nattiel from Kerwin Bell vs. Florida State, 1985
- 74-Ike Hilliard from Danny Wuerffel vs. Florida State, 1995
- 74-Fergie Ferguson from Tommy Harrison vs. Miami, 1941
- 74-Carlos Alvarez from John Reaves vs. Houston, 1969

# **TD/Reception Ratio**

(Min. 15 career TD receptions)

	REC.	TDS	RATIO
Wes Chandler (1974-77)	92	22	4.18
Ike Hilliard (1994-96)	126	29	4.34
Riley Cooper (2006-09)	81	18	4.50
Aubrey Hill (1991-94)	86	18	4.78
Chris Doering (1992-95)	149	31	4.81
Reidel Anthony (1994-96)	126	26	4.85
Jacquez Green (1995-97)	113	23	4.91
Jack Jackson (1992-94)	143	29	4.93
Jabar Gaffney (2000-01)	138	27	5.11
Harrison Houston (1990-93)	101	19	5.32

# Same Game 100-Yard **Receiving Performances**

2007 vs. Vanderbilt - Percy Harvin (110) and Andre Caldwell (103)

2007 vs. Western Kentucky – Riley Cooper (122) and Andre Caldwell (103)

2005 vs. Kentucky - Chad Jackson (105) and Jemalle Cornelius (138)

2001 vs. Tennessee – Reche Caldwell (115) and Jabar Gaffney (101)

2001 vs. Vanderbilt – Reche Caldwell (117) and Taylor Jacobs (105)

2001 vs. Auburn – Reche Caldwell (128) and Jabar Gaffney (110)

2001 vs. LSU - Jabar Gaffney (164) and Reche Caldwell (120)

2001 vs. Mississippi State – Jabar Gaffney (159) and Reche Caldwell (101)

2000 vs. Vanderbilt – Reche Caldwell (102) and Jabar Gaffney (101)

1998 vs. South Carolina – Travis McGriff (222) and Travis Taylor (106)

1998 vs. Vanderbilt - Travis McGriff (157) and Nafis Karim (132)

1998 vs. Kentucky – Nafis Karim (145) and Travis McGriff (124)

1996 vs. Alabama (SEC Championship Game) – Reidel Anthony (171) and Jacquez Green (106)

1996 vs. LSU – Ike Hilliard (145) and Reidel Anthony (100)

1996 vs. Arkansas – Reidel Anthony (189) and Ike Hilliard (108)

1995 vs. FSU – Ike Hilliard (192) and Chris Doering (124)

1995 vs. Vanderbilt – Chris Doering (169) and Jacquez Green (155)

1993 vs. FSU – Willie Jackson (140) and Harrison Houston (111)

1993 vs. USL – Jack Jackson (153) and Harrison Houston (112)

1985 vs. FSU - Ricky Nattiel (161) and Frankie Neal (109) 1965 vs. FSU – Jack Harper (111) and Charles Casey (107)

# **Most Career 100-Yard Games**

moot oarour i	oo idid ddiiioo	
Jabar Gaffney	Ricky Nattiel	
Carlos Alvarez	Dwayne Dixon	
Willie Jackson Jr9	Aaron Hernandez 2	
Ike Hilliard 8	Kelvin Kight	
Travis McGriff 8	Kirk Kirkpatrick 2	
Richard Trapp 8	Frankie Neal	
Reidel Anthony 7	Travis Taylor	
Reche Caldwell	Ben Troupe	
Jacquez Green	Neal Anderson 1	
Darrell Jackson	Terry Ash	
Dallas Baker 6	Jemalle Cornelius	
Charles Casey 6	Tommy Durrance	
Wes Chandler 6	Jack Harper	
Percy Harvin 6	Aubrey Hill	
Andre Caldwell 5	Cornélius Ingram	
Cris Collinsworth 5	Willie Jackson Sr	
Jack Jackson 5	Tony Lomack	
Taylor Jacobs5	Perry McGriff	
Lee McGriff 5	Joe Parker	
Tyrone Young	Carlos Perez	
Riley Cooper 4	Stacey Simmons	
Chris Doering4	Tony Stephens	
Harrison Houston	Deonte Thompson	
Chad Jackson 4	Broughton Williams 1	
Tre Everett	John L. Williams	
Nafis Karim	James Yancey	
Ernie Mills	•	

# **Gator Receivers with 100 or More Yards (Game)**

- 246 Taylor Jacobs vs. UAB, 2002 (8)
- 237 Carlos Alvarez vs. Miami, 1969 (15)
- 222 Travis McGriff vs. South Carolina, 1998
- 213 Travis McGriff vs. Alabama, 1998 (9)
- 199 Chris Doering vs. Mississippi State, 1993 (12)
- 193 Reidel Anthony vs. Florida State, 1996 (11)
- 192 Ike Hilliard vs. Florida State, 1995 (6)
- 189 Reidel Anthony vs. Arkansas, 1996 (9)
- 186 Percy Harvin vs. Ole Miss, 2008 (13)
- 187 Wes Chandler vs. North Carolina, 1976 (8)
- 185 Jacquez Green vs. Tennessee, 1997 (8)
- 183 Taylor Jacobs vs. Kentucky, 2002 (12)
- 183 Tyrone Young vs. Georgia, 1980 (10)
- 182 Carlos Alvarez vs. Houston, 1969 (6)
- 181 Riley Cooper vs. Cincinnati (Sugar Bowl), 2009 (4)
- 180 Carlos Alvarez vs. Mississippi State, 1969 (12)
- 176 Travis McGriff vs. Tennessee, 1998 (9)
- 171 Reidel Anthony vs. Alabama, 1996 (11)
- 171 Richard Trapp vs. Georgia, 1967 (9)
- 169 Chris Doering vs. Vanderbilt, 1995 (11)
- 168 Jabar Gaffney vs. South Carolina, 2000 (7)
- 167 Jack Jackson vs. South Carolina, 1993 (6)
- 166 Cris Collinsworth vs. Mississippi State, 1978 (5)
- 166 Broughton Williams vs. North Carolina, 1946
- 164 Andre Caldwell vs. Florida Atlantic, 2007 (13)
- 164 Jabar Gaffney vs. LSU, 2001 (5)
- 164 Lee McGriff vs. Mississippi State, 1973 (7)
- 163 Wes Chandler vs. Auburn, 1976 (5)
- 161 Darrell Jackson vs. Tennessee, 1999 (10) 161 - Ricky Nattiel vs. Florida State, 1985 (5)
- 161 Wes Chandler vs. SMU, 1975 (6)
- 159 Jabar Gaffney vs. Mississippi State,
- 157 Travis McGriff vs. Vanderbilt, 1998 (8)
- 157 Willie Jackson vs. Auburn, 1991 (12)
- 156 Ike Hilliard vs. Auburn, 1996 (6)
- 155 Jacquez Green vs. Vanderbilt, 1995 (5)
- 155 Tony Stephens vs. SMU, 1978 (5)
- 153 Jack Jackson vs. SW Louisiana, 1993 (8)
- 150 Richard Trapp vs. Miami, 1966 (11)
- 149 Reidel Anthony vs. Southern Miss, 1994
- 148 Andre Caldwell vs. South Carolina, 2007 (11)
- 148 Dallas Baker vs. Kentucky, 2006 (7)
- 148 Richard Trapp vs. Auburn, 1967 (12)
- 147 Dallas Baker vs. Iowa, 2005 (10)
- 146 Wes Chandler vs. LSU, 1977 (3) 146 - Carlos Alvarez vs. Tulane, 1969 (11)
- 145 Nafis Karim vs. Kentucky, 1998 (6)
- 145 Jacquez Green vs. Florida State, 1997 (7)
- 145 Ike Hilliard vs. LSU, 1996 (8)
- 143 Jabar Gaffney vs. Georgia, 2001 (9)
- 143 Wes Chandler vs. Miami, 1976 (9)
- 141 Taylor Jacobs vs. Tennessee, 2002 (9)
- 141 Darrell Jackson vs. Georgia, 1999 (6)
- 140 Willie Jackson vs. Florida State, 1993 (7)
- 139 Jacquez Green vs. Kentucky, 1997 (10)
- 138 Jemalle Cornelius vs. Kentucky, 2005 (8)
- 138 Chad Jackson vs. Wyoming, 2005 (10)
- 138 Jabar Gaffney vs. Georgia, 2000 (8)
- 137 Jacquez Green vs. Northern Illinois, 1995
- 137 Charles Casey vs. N.C. State, 1965 (10)
- 136 Ernie Mills vs. Kentucky, 1990 (8)
- 135 Dallas Baker vs. Vanderbilt, 2006 (7)
- 135 Jabar Gaffney vs. Mississippi State, 2000
- 135 Carlos Alvarez vs. Georgia, 1970 (5)
- 134 Carlos Alvarez vs. Maryland, 1971 (10)

- 134 Carlos Alvarez vs. FSU, 1969 (7)
- 132 Kelvin Kight vs. Florida State, 2002 (6)
- 132 Nafis Karim vs. Vanderbilt, 1998 (5)
- 131 Willie Jackson vs. West Virginia, 1993 (9)
- 129 Charles Casey vs. Florida State, 1964 (9)
- 128 Reche Caldwell vs. Auburn, 2001 (9)
- 128 Jabar Gaffney vs. LSU, 2000 (8)
- 128 Charles Casey vs. Auburn, 1965 (9)
- 128 Charles Casey vs. Ole Miss, 1964 (7) 127 - Willie Jackson vs. Northern Illinois, 1991
- 127 Darrell Jackson vs. Auburn, 1999 (8)
- 127 Darrell Jackson vs. Alabama, 1999 (6)
- 126 Reidel Anthony vs. Kentucky, 1996 (5)
- 126 Ernie Mills vs. Florida State, 1990 (7)
- 125 Travis McGriff vs. LSU, 1998 (5)
- 125 Ike Hilliard vs. Arkansas, 1995 (7)
- 125 Chris Doering vs. Houston, 1995 (6) 124 - Andre Caldwell at Florida State, 2006 (8)
- 124 Travis McGriff vs. Kentucky, 1998 (4)
- 124 Chris Doering vs. Florida State, 1995 (7)
- 123 Dallas Baker vs. Southern Miss, 2006 (9)
- 123 Dallas Baker vs. Mississippi State 2005 (7)
- 123 Tre Everett vs. Oklahoma St., 1990 (5)
- 123 Dwayne Dixon vs. Auburn, 1983 (9)
- 122 Riley Cooper vs. Western Kentucky, 2007
- 122 Kirk Kirkpatrick vs. Akron, 1990 (5)
- 122 Carlos Alvarez vs. North Carolina, 1969
- 121 Percy Harvin vs. Ole Miss, 2007 (11)
- 121 Ben Troupe vs. Florida State, 2003 (4)
- 121 Tyrone Young vs. West Texas State, 1982
- 120 Aaron Hernandez vs. Vanderbilt, 2009 (7)
- 120 Percy Harvin vs. Tennessee, 2007 (4)
- 120 Reche Caldwell vs LSU, 2001 (6)
- 120 Jacquez Green vs. Vanderbilt, 1997 (5)
- 120 Jack Jackson vs. Ole Miss, 1994 (6) 120 - Dwayne Dixon vs. Mississippi State, 1983
- 119 Percy Harvin vs. Auburn, 2007 (7) 119 - Dallas Baker vs. Alabama 2005 (6)
- 119 Harrison Houston vs. Kentucky, 1992 (7)
- 118 Ernie Mills vs. Mississippi State, 1990 (4)
- 118 Lee McGriff vs. Mississippi, 1973 (6)
- 118 Richard Trapp vs. Vanderbilt, 1967 (8)
- 117 Reche Caldwell vs. Vanderbilt, 2001 (4)
- 117 Ike Hilliard vs. SW Louisiana, 1996 (7)
- 117 Lee McGriff vs. Georgia, 1974 (6) 117 - Carlos Alvarez vs. Kentucky, 1971 (5)
- 116 Travis McGriff vs. NE Louisiana, 1998 (6)
- 115 Kelvin Kight vs. Georgia, 2002 (9)
- 115 Reche Caldwell vs. Tennessee, 2001 (8)
- 115 Aubrey Hill vs. Florida State, 1994 (5)
- 115 Carlos Alvarez vs. Richmond, 1970 (8)
- 114 Willie Jackson vs. Alabama, 1993 (9)
- 114 Cris Collinsworth vs. Miami, 1980 (8)
- 114 Richard Trapp vs. Tulane, 1966 (6)
- 112 Ike Hilliard vs. Tennessee, 1995 (9)  $112-Harrison\ Houston\ vs.\ SW\ Louisiana,\ 1993$
- 112 Tre Everett vs. Miss. State, 1991 (4)
- 112 Kirk Kirkpatrick vs. Georgia, 1990 (8)
- 112 Cris Collinsworth vs. Auburn, 1980 (6)
- 112 Cris Collinsworth vs. Army, 1978 (6)
- 112 Joe Parker vs. Kentucky, 1972 (7)
- 112 Carlos Alvarez vs. Vanderbilt, 1969 (11) – Aaron Hernandez vs. Cincinnati (Sugar Bowl), 2009 (9)
- 111 Darrell Jackson vs. LSU, 1999 (4)
- 111 Harrison Houston vs. Florida State, 1993 111 - Jack Harper vs. Florida State, 1965 (4)
- 110 Percy Harvin vs. Vanderbilt, 2007 (9) 110 – Taylor Jacobs vs. Auburn, 2002 (11)

- 110 Jabar Gaffney vs. South Carolina, 2001 (6)
- 110 Jabar Gaffney vs. Auburn, 2001 (4)
- 110 Nafis Karim vs. The Citadel, 1998 (6)
- 110 Frankie Neal vs. Kentucky, 1985 (6)
- 110 Richard Trapp vs. LSU, 1966 (8)
- 109 Willie Jackson vs. Georgia, 1992 (7)
- 109 Stacev Simmons vs. Indiana State, 1988 (3)
- 109 Frankie Neal vs. Florida State, 1985 (2)
- 109 Tyrone Young vs. Florida State, 1980 (5)
- 108 Riley Cooper v. South Carolina, 2009 (3) 108 - Percy Harvin vs. LSU, 2008 (6)
- 108 Ike Hilliard vs. Arkansas, 1996 (5)
- 108 Jack Jackson vs. Auburn, 1993 (3)
- 108 Willie Jackson vs. Arkansas State, 1993 (7)
- 108 Tre Everett vs. Kentucky, 1991 (3)
- 108 Ricky Nattiel vs. LSU, 1986 (5)
- 108 Tyrone Young vs. Kentucky, 1980 (6)
- 108 Wes Chandler vs. Houston, 1976 (2)
- 107 Neal Anderson vs. SW Louisiana, 1985 (3)
- 107 Charles Casev vs. Florida State, 1965 (7)
- 106 Ben Troupe vs. Tennessee, 2003 (5) 106 - Travis Taylor vs. South Carolina, 1998 (5)
- 106 Jacquez Green vs. Alabama 1996(3)
- 106 Ricky Nattiel vs. Cincinnati, 1984 (4)
- 106 Tony Lomack vs. Louisiana Tech, 1979 (2)
- 106 Tommy Durrance vs. Miami, 1971 (9) 105 - Riley Cooper vs. Charleston Southern,
- 2009 (2)
- 105 Cornelius Ingram vs. Troy, 2007 (7)
- 105 Chad Jackson vs. Kentucky, 2005 (9)
- 105 Chad Jackson vs. Louisiana Tech, 2005 (5) 105 - Taylor Jacobs vs. Vanderbilt, 2001 (6)
- 105 Reche Caldwell vs. Kentucky, 2001 (5) 105 - Travis Taylor vs. Western Michigan, 1999
- (7)
- 105 Reidel Anthony vs. Alabama, 1994 (8)
- 105 Jack Jackson vs. Auburn, 1994 (5)
- 105 Terry Ash vs. Auburn, 1970 (5) 105 - Willie Jackson, Sr., vs. Mississippi State,
- 1970 (4) 105 - Carlos Alvarez vs. Kentucky, 1969 (10)
- 104 Darrell Jackson vs. Florida State, 1999 (7) 104 - Cris Collinsworth vs. Miami, 1979 (4)
- 103 Andre Caldwell vs. Vanderbilt, 2007 (9) 103 - Andre Caldwell vs. Western Kentucky,
- 2007 (3) 103 - Chad Jackson vs. Middle Tennessee State,
- 103 Darrell Jackson vs. Kentucky, 1999 (6)
- 103 Ike Hilliard vs. LSU, 1995 (6)  $103\,{-}\,\text{John}$  L. Williams vs. Georgia, 1985 (12)
- 103 Perry McGriff vs. Miami, 1959 (5)
- 102 Carlos Perez vs. Kentucky, 2003 (5) 102 - Jabar Gaffney vs. UL-Monroe, 2001 (8)
- 102 Jabar Gaffney vs. Marshall, 2001 (5)
- 102 Reche Caldwell vs. Vanderbilt, 2000 (5) 102 - Willie Jackson vs. Southern Miss, 1992 (4)
- 102 Charles Casey vs. South Carolina, 1964 (7) 101 - Jabar Gaffney vs. Tennessee, 2001 (7)
- 101 Reche Caldwell vs. Mississippi State, 2001
- 101 Jabar Gaffney vs. Vanderbilt, 2000 (7)
- 101 Jabar Gaffney vs. Auburn, 2000 (4) 101 - Tyrone Young vs. Furman, 1981 (7)
- 101 James Yancey vs. Tennessee, 1970 (5) 101 - Richard Trapp vs. Florida State, 1966 (8)
- 100 Deonte Thompson vs. Appalachian State, 2010 (6)
- 100 Jabar Gaffney vs. Tennessee, 2001 (7)
- 100 Travis McGriff vs. Florida State, 1998 (4) 100 - Reidel Anthony vs. LSU, 1996 (7)
- 100 Harrison Houston vs. LSU, 1993 (5) 100 - Willie Jackson vs. Alabama, 1992 (9)
- 100 Lee McGriff vs. LSU, 1974 (3) 100 - Lee McGriff vs. Southern Miss, 1973 (6)
- 100 Richard Trapp vs. Auburn, 1966 (9)

# **Multiple** 100-Yard **Performances** in a Game

- 1965 vs. Florida State, Jack Harper (4-111) and Charles Casey (7-107)
- 1985 vs. Florida State, Ricky Nattiel (5-161) and Frankie Neal (2-109)
- 1993 vs. SW Louisiana, Jack Jackson (8-153) and Harrison Houston (4-112)
- 1993 vs. Florida State, Willie Jackson (7-140) and Harrison Houston (6-111)
- 1995 vs. Vanderbilt, Chris Doering (11-169) and Jacquez Green (5-155)
- 1995 vs. Florida State, Ike Hilliard (6-192) and Chris Doering (7-124)
- 1996 vs. Arkansas, Reidel Anthony (9-189) and Ike Hilliard (5-108) 1996 vs. LSU, Ike Hilliard (8-145) and Reidel
- Anthony (7-100) 1996 vs. Alabama, Reidel Anthony (11-171) and
- Jacquez Green (3-106) 1998 vs. Kentucky, Nafis Karim (6-145) and
- Travis McGriff (4-124) 1998 vs. Vanderbilt, Travis McGriff (8-157) and Nafis Karim (5-132)
- 1998 vs. South Carolina, Travis McGriff (13-222) and Travis Taylor (5-106)
- 2000 vs. Vanderbilt, Reche Caldwell (5-102) and Jabar Gaffney (7-101) 2001 vs. Mississippi State, Jabar Gaffney (9-159)
- and Reche Caldwell (5-101) 2001 vs. LSU, Jabar Gaffney (5-164) and Reche
- Caldwell (6-120) 2001 vs. Auburn, Reche Caldwell (9-128) and Jabar Gaffney (4-110)
- 2001 vs. Vanderbilt, Reche Caldwell (4-117) and Taylor Jacobs (6-105)
- 2001 vs. Tennessee, Reche Caldwell (8-115) and Jabar Gaffney (7-101)
- 2005 vs. Kentucky, Jemalle Cornelius (8-138) and Chad Jackson (9-105) 2007 vs. Western Kentucky, Riley Cooper
- (4-122) and Andre Caldwell (3-103) 2007 vs. Vanderbilt, Percy Harvin (9-110) and Andre Caldwell (9-103) 2009 vs. Cincinnati (Sugar Bowl) - Riley Cooper

# **Consecutive**

(4-181) and Aaron Hernandez (9-111)

- **100-Yard Games** 6 - Darrell Jackson, 1999 vs. Tennessee,
- Kentucky, Alabama, LSU, Auburn, Georgia 6 - Carlos Alvarez, 1969 vs. Houston, MSU, FSU, Tulane, North Carolina, Vanderbilt
- 6 Jabar Gaffney, 2000 vs. Miss. State, LSU, Auburn, Georgia, South Carolina 5 - Travis McGriff, 1998 vs. Northeast Louisiana,
- Tennessee, Kentucky, Alabama, LSU 4 - Andre Caldwell, 2007 vs. Western Kentucky, Vanderbilt, South Carolina, Florida Atlantic
- 4 Reche Caldwell, 2001 vs. Kentucky, Mississippi State, LSU, Auburn 3 - Willie Jackson, 1993 vs. Florida State,

Alabama, West Virginia

- 3 Ike Hilliard, 1996 vs. Arkansas, LSU, Auburn
- 2 Jabar Gaffney, 2001 vs. Auburn, Georgia 2 – Jabar Gaffney, 2001 vs. Marshall, UL-Monroe

# Total Offense

#### **PLAYS**

#### **CAREER**

- 1,687-Tim Tebow, 2006-09 (995 pass, 692 run in 55 games)
- 1,636-Chris Leak, 2003-06 (1,324 pass, 320 run in 51 games)
- 1,397-Shane Matthews, 1989-92 (1,202 pass, 195 run in 34 games)
- 1,355-Danny Wuerffel, 1993-96 (1,170 pass, 185 run in 46 games)
- 1,239-Wayne Peace, 1980-83 (991 pass, 248 run in 43 games)
- 1,238-John Reaves, 1969-71 (1,128 pass, 110 run in 32 games)
- 1,229-Rex Grossman, 2000-02 (1,110 pass, 119 run in 35 games)
- 1,119-Kerwin Bell, 1984-87 (949 pass, 170 run in 42 games)
- 1,007-Doug Johnson, 1996-99 (907 pass, 100 run in 37 games)
- 995–Steve Spurrier, 1964-66 (692 pass, 303 run in 30 games)

#### **SEASON**

- 561-Rex Grossman, 2002 (503 pass, 58 run in 13 games)
- 560-Tim Tebow, 2007 (350 pass, 210 run in 13 games)
- 536-Shane Matthews, 1992 (463 pass, 73 run in 12 games)
- 531–Tim Tebow, 2009 (314 pass, 217 run in 14 games)
- 479-Chris Leak, 2005 (374 pass, 105 run in 12 games)
- 474-Tim Tebow, 2008 (298 pass, 176 run in 14 games)
- 460-Chris Leak, 2004 (399 passes, 61 runs in 12 games)
- 450-Shane Matthews, 1990 (378 pass, 72 run in 11 games)
- 429-Rex Ğrossman, 2001 (395 pass, 34 run in 11 games)
- 428-John Reaves, 1969 (396 pass, 32 run in 10 games)

#### **GAME**

- 68-John Reaves, vs. Auburn, 1969 (66 pass, 2 run)
- 66-Shane Matthews, vs. Florida State, 1990 (48 pass, 18 run)
- 63-Doug Johnson vs. LSU, 1997 (57 pass, 6 run)
- 62-Larry Ochab vs. Florida State, 1979 (54 pass, 8 run)
- 58-Tim Tebow vs. South Carolina, 2007 (32 pass, 26 run)
- 58-Tim Tebow vs. Ole Miss, 2007 (34 pass, 24 run)
- 58-Rex Grossman vs. Tennessee, 2001 (51 pass, 7 run)
- 58-Shane Matthews, vs. Georgia, 1992 (45 pass, 13 run)
- 57-Steve Spurrier, vs. Auburn, 1965 (45 pass, 12 run)
- 57-John Reaves, vs. Tennessee, 1970 (52 pass, 5 run)

#### **YARDS**

#### **CAREER**

- 12,232-Tim Tebow, 2006-09 (9,285 pass, 2,947 run)
- 11,350-Chris Leak, 2003-06 (11,213 pass, 137 run)
- 10,500-Danny Wuerffel, 1993-96 (10,875 pass, -375 run)
- 9,241-Shane Matthews, 1989-92 (9,287 pass, -46 run)
- 9,031-Rex Grossman, 2000-02 (9,164 pass, -133 run in 35 games) 7,283-John Reaves, 1969-71 (7,549 pass,
- –266 run) 7,032-Kerwin Bell, 1984-87 (7,585 pass,
- -553 run) 6,946-Wayne Peace, 1980-83 (7,206 pass, -260 run)

- 6,765-Doug Johnson, 1996-99 (7,114 pass, \_349 run)
- 5,290-Steve Spurrier, 1964-66 (4,848 pass,

#### SEASON

- 4,181-Tim Tebow, 2007 (3,286 pass, 895 run)
- 3,904-Rex Grossman, 2001 (3,896 pass,
- 3,805-Tim Tebow, 2009 (2,895 pass, 910 run)
- 3,525-Danny Wuerffel, 1996 (3,625 pass, -100 run)
- 3,419-Tim Tebow, 2008 (2,746 pass, 673 run)
- 3,337-Rex Grossman, 2002 (3,402 pass, -65 run in 13 games)
- 3,276-Chris Leak, 2004 (3,197 pass, 79 run) 3,176-Shane Matthews, 1992 (3,205 pass, –29 run)
- 3,140-Shane Matthews, 1991 (3,130 pass, 10 run)
- 3,125-Danny Wuerffel, 1995 (3,266 pass,
- BY A SENIOR: 3,805-Tim Tebow, 2009 (2,895 pass, 910 run)
- BY A JUNIOR: 3,419-Tim Tebow, 2008 (2.746 pass, 673 run in 14 games)
- BY A SOPHOMORE: 4,181-Tim Tebow (3,286 pass, 895 run)
- BY A FRESHMAN: 2,382-Chris Leak, 2003 (2,435 pass, -53 rush)
- BY A RUNNING BACK: 1,599-Emmitt Smith, 1989 (1,599 run, 0 pass)

#### GAMF.

- 533-Tim Tebow vs. Cincinnati, 2009 (482 pass, 51 run)
- 466-Danny Wuerffel vs. Arkansas, 1996 (462 pass, 4 run)
- 463-Rex Grossman vs. LSU, 2001 (464 pass, -1 run
- 460-Eric Kresser vs. Northern Illinois, 1995 (458 pass, 2 run)
- 442-Doug Johnson vs. Vanderbilt, 1998 (460 pass, -18 run)
- 428-Danny Wuerffel vs. Mississippi State, 1993 (449 pass, -21 run)
- 427-Tim Tebow vs. Ole Miss (261 pass, 166 run)
- 424-Tim Tebow vs. South Carolina (304 pass, 120 run)
- 418-Terry Dean vs. SW Louisiana, 1993 (448 pass, -30 run)
- 416-Rex Grossman vs. Georgia, 2001 (407 pass, 9 run)
- BY A SENIOR: 533-Tim Tebow vs. Cincinnati, 2009 (482 pass, 51 run)
- BY A JUNIOR: 460-Eric Kresser vs. Northern Illinois, 1995 (458 pass, 2 run)
- BY A SOPHOMORE: 463-Rex Grossman, vs. LSU, 2001 (464 pass, -1 run)
- BY A FRESHMAN: 428-Danny Wuerffel, vs. Mississippi State, 1993 (449 pass, -21 run)
- BY A RUNNING BACK: 316-Emmitt Smith, vs. New Mexico State, 1989 (316 run, 0 pass)

## **TOUCHDOWNS RESPONSIBLE FOR**

#### CAREER

- 145-Tim Tebow, 2006-09 (88 pass, 57 run) 122-Danny Wuerffel, 1993-96 (114 pass, 8 run)
- 101-Chris Leak, 2003-06 (88 pass, 13 run) 83–Rex Grossman, 2000-02 (77 pass, 6 run) 82-Shane Matthews, 1989-92 (74 pass, 7
- run, 1 receiving) 65-Doug Johnson, 1996-99 (62 pass, 2 run, 1 receiving)

60-Kerwin Bell, 1984-87 (56 pass, 4 run) 59-John Reaves, 1969-71 (54 pass, 5 run)

#### **SEASON**

- 55-Tim Tebow, 2007 (32 pass, 23 run) 42-Tim Tebow, 2008 (30 pass, 12 run) 41–Danny Wuerffel, 1996 (39 pass, 2 run) 39-Rex Grossman, 2001 (34 pass, 5 run) 37–Danny Wuerffel, 1995 (35 pass, 2 run) 35-Tim Tebow, 2009 (21 pass, 14 run) 31-Chris Leak, 2004 (29 pass, 2 run)
- 30-Shane Matthews, 1991 (28 pass, 1 run, 1 receiving)
- 27-Shane Matthews, 1990 (23 pass, 4 run) 26-Chris Leak, 2005 (20 pass, 6 rush) 26-Chris Leak, 2006 (23 pass, 2 run)

#### **GAME**

7-Tim Tebow vs. South Carolina, 2007 (2 pass, 5 run)

7-Doug Johnson vs. Central Michigan, 1997 (7 pass)

# **Total Offense Leaders by Year** (1955-2010)

		•	•		
YEAR	LEADER	RUSH	PASS	TOTAL	AVG
2010	John Brantley	-111	2,061	1,950	150.0
2009	Tim Tebow	910	2,895	3,805	271.8
2008	Tim Tebow	673	2,746	3,419	244.2
2007	* Tim Tebow	895	3,286	4,181	321.6
2006	Chris Leak	30	2,942	2,972	212.3
2005	Chris Leak	81	2,639	2,720	226.7
2004	* Chris Leak	79	3,197	3,276	273.0
2003	Chris Leak	-53	2,435	2,382	183.2
2002	Rex Grossman	-65	3,402	3,337	256.7
2001	Rex Grossman	8	3,896	3,904	354.9
2000	Rex Grossman	-76	1,866	1,790	162.7
1999	Doug Johnson	-111	2,574	2,463	223.9
1998	Doug Johnson	-66	2,346	2,280	228.0
1997	Doug Johnson	-185	2,023	1,838	204.2
1996	* Danny Wuerffel	-100	3,625	3,525	293.8
1995	* Danny Wuerffel	-141	3,266	3,125	284.1
1994	Danny Wuerffel	-45	1,754	1,709	142.4
1993	Danny Wuerffel	- 89	2,230	2,141	194.6
1992	* Shane Matthews	- 29	3,205	3,176	264.7
1991	* Shane Matthews	10	3,130	3,140	285.5
1990	* Shane Matthews	- 27	2,952	2,925	265.9
1989	Emmitt Smith	1599	0	1,599	145.4
1988	Kyle Morris	-11	1,217	1,206	120.6
1987	Kerwin Bell	-184	1,769	1,585	144.1
1986	Kerwin Bell	-148	1,515	1,367	151.9
1985	Kerwin Bell	-216	2,687	2,471	224.6
1984	Kerwin Bell	<b>-</b> 5	1,614	1,609	146.3
1983	Wayne Peace	11	2,079	2,090	190.0
1982	Wayne Peace	-158	2,053	1,895	172.3
1981	Wayne Peace	-110	1,803	1693	153.9
1980	Wayne Peace	63	1,271	1,334	148.2
1979	Larry Ochab	-100	1,169	I,069	152.7
1978	John Brantley	7	1,334	1,341	134.1
1977	Terry LeCount	628	848	1,476	134.2
1976	* Jimmy Fisher	288	1,511	1,799	163.5
1975	Jimmy DuBose	1307	0	1,307	118.8
1974	Tony Green	856	31	887	80.6
1973	Don Gaffney	151	609	760	69.1
1972	David Bowden	-180	1,480	1,300	118.2
1971	John Reaves	-104	2,104	2,000	181.8
1970	John Reaves	-118 44	2,549	2,431 2,852	221.0
1969 1968	* John Reaves	174	2,896		285.2
1967	Jackie Ekdahl	194	572	746 1,225	74.6 122.5
1966	* Stave Securior	66	1,031	2,078	207.8
1965	* Steve Spurrier * Steve Spurrier	230	2,012 1,893	2,078	212.3
1964	Steve Spurrier	146	943	1,089	108.9
1963	Tommy Shannon	12	956	968	96.8
1962	Larry Dupree	604	0	604	60.4
1962	Tom Batten	0	460	460	46.0
1960	Larry Libertore	420	293	713	71.3
1959	Dick Allen	14	613	627	62.7
1958	Jimmy Dunn	180	199	379	37.9
1957	Jim Rountree	411	0	411	45.7
1956	Ed Sears	370	0	370	37.0
1955	Jackie Simpson	424	12	436	43.6
	d SEC in total offense	121	12	150	15.0
Lec	a obe in total offense				

- 7-Danny Wuerffel vs. Tennessee, 1995 (6 pass, 1 run)
- 7-Terry Dean vs. New Mexico State, 1994
- 6-Chris Leak vs. South Carolina, 2004 (6 pass)
- 6-Danny Wuerffel vs. Alabama, 1996 (6 pass)
- 6-Eric Kresser vs. Northern Illinois, 1995 (6 pass)
- 6-Terry Dean vs. SW Louisiana, 1993 (6 pass)
- 6-Trey Burton vs. Kentucky, 2010 (5 run, 1 pass)
- 5-16 times, most recent: Tim Tebow vs. Florida State, 2009 (3 pass, 2 run)

### **YARDS GAINED PER GAME**

#### CAREER

264.0-Shane Matthews, 1989-92

258.0-Rex Grossman, 2000-02

228.3-Danny Wuerffel, 1993-96

227.6-John Reaves, 1969-71

222.5-Chris Leak, 2003-06

222.4-Tim Tebow, 2006-09

183.6-Doug Johnson, 1996-99

176.3-Steve Spurrier, 1964-66

167.4-Danny Wuerffel, 1993-96

167.4-Kerwin Bell, 1984-87

#### **SEASON**

354 9-Rex Grossman, 2001

321.6-Tim Tebow, 2007

293.8-Danny Wuerffel, 1996

285.5-Shane Matthews, 1991

285.2-John Reaves, 1969

284.1-Danny Wuerffel, 1995

273.0-Chris Leak, 2004

271.8-Tim Tebow, 2009

265.9-Shane Matthews, 1990

264.7-Shane Matthews, 1992

### **YARDS GAINED PER PLAY**

(Min. 20 Per Game)

#### **CAREER**

7.8-Danny Wuerffel, 1993-96

7.4-Rex Grossman, 2000-02

7.3-Tim Tebow, 2006-09

6.9-Chris Leak, 2003-06

6.8-Doug Johnson, 1996-99

6.7-Terry Dean, 1991-94

6.6-Shane Matthews, 1989-92

6.3-Kerwin Bell, 1984-87

5.8-John Reaves, 1969-71

5.6-Steve Spurrier, 1964-66

5.6-Wayne Peace, 1980-83

#### **SEASON**

9.1-Rex Grossman, 2001

8.4-Danny Wuerffel, 1995

8.3-Danny Wuerffel, 1996

7.6-Shane Matthews, 1991

7.5-Tim Tebow, 2007

7.5-Rex Grossman, 2000

7.5-Doug Johnson, 1998 7.3-Tim Tebow, 2009

7.3-Terry Dean, 1994

7.2-Kerwin Bell, 1985

**ALL-PURPOSE YARDAGE Plays Participated In** (Rushes-Receptions-Returns)

(Since 1965)

#### CAREER

1,026-Errict Rhett, 1990-93

756-Emmitt Smith, 1987-89

688-Neal Anderson, 1982-85 662-Earnest Graham, 1998-02

604-Fred Taylor, 1994-97

573-Larry Smith, 1966-68

569-John L. Williams, 1982-85

546-James Jones, 1979-82 527-Tony Green, 1974-77

#### SEASON

305-Errict Rhett, 1992

305-Emmitt Smith, 1989

283-Errict Rhett, 1993

265-Neal Anderson, 1985

264-Errict Rhett, 1991

262-Earnest Graham, 2002

257-Ciatrick Fason, 2004

254-Emmitt Smith, 1987

238-Fred Taylor, 1997

219-Larry Smith, 1967

### **AVERAGE YARDS PER PLAY**

#### CAREER

(Min. 150)

19.3-Harrison Houston, 1990-93

(2,997 yards in 155 plays)

7–Reidel Anthony, 1994-96

(3,400 yards in 192 plays)

17.6-Jack Jackson, 1992-94 (3,327 in 189 plays)

16.6-Jacquez Green, 1995-97

(3,640 yards in 220 plays)

15.7-Ricky Nattiel, 1983-86 (3,017 yards in 192 plays)

(Min. 200)

16.6-Jacquez Green, 1995-97 (3,640 yards in 220 plays)

14.3-Brandon James, 2006-09

(4,770 yards in 333 plays) 13.1-Cris Collinsworth, 1977-80

(2,940 yards in 225 plays)

11.6-Percy Harvin, 2006-08

(3,781 yards in 327 plays)

(Min. 500)

7.0-Tony Green, 1974-77

(3,652 yards in 521 plays)

#### **SEASON** (Min. 60)

21.0-Jack Jackson, 1993

18.1-Ike Hilliard, 1995

17.8-Jabar Gaffney, 2001

16.7-Jabar Gaffney, 2000

16.7-Reidel Anthony, 1996

16.7-Ricky Nattiel, 1985 16.7-Cris Collinsworth, 1978

(Min. 100)

12.0-Percy Harvin, 2008

11.6-Brandon James, 2009

11.4-Percy Harvin, 2007

## **TOTAL YARDS** GAINED

#### **CAREER**

5,393-Errict Rhett, 1990-93 (4,163 Rush, 1,230 Rec.)

4,770-Brandon James, 2006-09 (302 Rush, 379 Rec., 4,089 Ret.)

4,391-Emmitt Smith, 1987-89 (3,928 Rush, 463 Rec.)

3,792-Fred Taylor, 1994-97 (3,075 Rush, 717 Rec.)

3,785-Neal Anderson, 1982-85 (3,234 Rush, 525 Rec., 26 Ret.)

3,781-Percy Harvin, 2006-08 (1,852 Rush, 1 929 Rec )

3,652-Tony Green, 1974-77 (2,590 Rush, 287 Rec., 775 Ret.)

3,640-Jacquez Green, 1995-97 (165 Rush, 2,181 Rec., 1294 Ret.)

3,468-Earnest Graham, 1998-02 (3,065 Rush, 403 Rec.)

3,444-John L. Williams, 1982-85 (2,409 Rush, 863 Rec., 172 Ret.)

1,806-Emmitt Smith, 1989 (1,599 Rush, 207 Rec.)

1,622-Percy Harvin, 2007 (764 Rush, 858 Rec.)

1,560-Errict Rhett, 1993 (1,289 Rush, 271 Rec.)

1,533-Ciatrick Fason, 2004 (1,267 Rush, 266 Rec.)

1,530-Fred Taylor, 1997 (1,292 Rush, 238 Rec.)

1,525-Emmitt Smith, 1987 (1,341 Rush, 184 Rec )

1,523-Reidel Anthony, 1996 (27 Rush, 1,293 Rec., 203 Ret.)

1,499-Travis McGriff, 1998 (-3 Rush, 1,357 Rec., 145 Ret.)

1,470-Errict Rhett, 1991 (1,109 Rush, 361 Rec.)

1,467-Jacquez Green, 1997 (1,024 Rec., 392 Ret., 51 Rush)

BY A SENIOR: 1,560-Errict Rhett, 1993 BY A JUNIOR: 1,806-Emmitt Smith, 1989 BY A SOPHOMORE: 1,622—Percy

Harvin, 2007 BY A FRESHMAN: 1,525-Emmitt Smith, 1987

# **All-Purpose Yards Leaders By Year**

(1965-2010)											
YEAR	YEAR LEADER YARDS PLAYS RUSH REC RET AVG.										
2010	Jeff Demps	927	118	551	116	260	7.9				
2009	Brandon James	1,324	106	109	215	1,000	11.6				
2008	Brandon James	1,402	94	59	95	1,248	14.9				
2007	Percy Harvin	1,622	83	764	858	0	19.5				
2006	Dallas Baker	920	60	0	920	0	15.3				
2005	Chad Jackson	1,013	109	89	900	24	9.2				
2004	Ciatrick Fason	1,533	257	1,267	266	0	6.0				
2003	Ran Carthon	780	140	595	185	0	5.6				
2002	Earnest Graham	1,178	262	1,085	93	0	4.5				
2001	Jabar Gaffney	1,191	67	0	1,191	0	17.8				
2000	Jabar Gaffney	1,184	71	0	1,184	0	16.7				
1999	Bo Carroll	1,432	133	577	103	752	10.8				
1998	Travis McGriff	1,499	93	-3	1,357	145	16.1				
1997	Fred Taylor	1,530	238	1,292	238	0	6.4				
1996	Reidel Anthony	1,523	91	27	1,293	203	16.7				
1995	Elijah Williams	1,135	136	858	277	0	8.3				
1994	Jack Jackson	1,287	79	42	855	390	16.3				
1993	Errict Rhett	1,560	283	1,289	271	0	5.6				
1992	Errict Rhett	1,303	305	903	400	0	4.3				
1991	Errict Rhett	1,470	264	1,109	361	0	5.6				
1990	Errict Rhett	1,043	170	845	198	0	6.1				
1989	Emmitt Smith	1,806	305	1,599	207	0	5.9				
1988	Emmitt Smith	1,060	197	988	72	0	5.4				
1987	Emmitt Smith	1,525	254	1,341	184	0	6.0				
1986	Octavius Gould	797	177	562	235	0	4.5				
1985	Neal Anderson	1,400	265	1,034	349	17	5.3				
1984	John L. Williams	1,069	166	793	276	0	6.4				
1983	Neal Anderson	919	173	835	75	9	5.3				
1982	Lorenzo Hampton	1,027	156	664	213	150	6.6				
1981	James Jones	799	188	617	182	0	4.3				
1980	Cris Collinsworth	703	66	75 17	599	29	10.7				
1979	Cris Collinsworth	778	62 74	17 100	593	168	12.5				
1978	Cris Collinsworth	1,248			745	403	16.7				
1977	Wes Chandler	1,128	102 59	353	490	285	11.0				
1976	Wes Chandler	1,162		3	967	192	19.7				
1975	Jimmy Dubose	1,315	194	1,307	8 96	162	6.8				
1974	Tony Green Lee McGriff	1,115 704	150 39	856 1	703	163 0	7.4 18.1				
1973				845	705 351						
1972 1971	Nat Moore Willie Jackson	1,426 878	176 58	61	331	230 486	8.1 15.1				
1971	Willie Jackson	990	77	61	439	490	12.8				
1969	Carlos Alvarez	1,329	88	0	1,329	490	15.1				
1969	Larry Smith	861	88 165	690	1,529	14	5.2				
1967	Larry Smith	1,021	219	754	267	0	4.6				
1966	Larry Smith	1,021	189	742	183	85	5.3				
1965	Jack Harper	1,127	115	286	403	438	9.8				
1707	Jack Haipei	1,14/	11)	200	103	7,0	7.0				

# **Career Yardage**

5,000-YAR			ugu		
Years	Name, Positions	Pass	Rush	Rec	Total
2006-09	Tim Tebow, QB	9,285	2,947	0	12,232
2003-06 1993-96	Chris Leak, QB Danny Wuerffel, QB	11,213 10,875	137 -375	30 0	11,350 10,500
1989-92	Shane Matthews, QB	9,287	-375 -46	7	9,248
2000-02	Rex Grossman, QB	9,164	-133	9	9,040
1969-71	John Reaves, QB	7,549	-266	14	7,297
1984-87	Kerwin Bell, QB	7,585 7,206	-553 -260	0 9	7,032 6,955
1980-83 1996-99	Wayne Peace, QB Doug Johnson, QB	7,206 7,114	-260 -349	28	6,793
1990-93	Errict Rhett, RB	0	4,163	1,230	5,393
1964-66	Steve Spurrier, QB	4,848	442	5	5,295
3,000-YAR		0	2.020	162	/ 201
1987-89 1982-85	Emmitt Smith, RB Neal Anderson, RB	0 97	3,928 3,234	463 525	4,391 3,856
1994-97	Fred Taylor, RB	0	3,075	717	3,792
2006-08	Percy Harvin, WR	0	1,852	1,929	3,781
1997-2000	Jesse Palmer, QB	3,755	-124	0	3,631
1991-94 1998-2002	Terry Dean, QB	3,420	85 3.065	50 403	3,555
1998-2002	Earnest Graham, RB John L. Williams, FB	0 0	3,065 2,409	403 863	3,468 3,272
1998-2001	Robert Gillespie, RB	0	1,854	1,091	3,045
1994-97	Elijah Williams, RB	0	2,181	842	3,023
2,000-YAR	D CLUB				
1974-77	Tony Green, RB	113	2,590	287	2,990
1966-68	Larry Smith, RB Jimmy Fisher, QB	141 2,215	2,186 582	607 0	2,934
1974-77 1981-84	Lorenzo Hampton, TB	33	1,993	655	2,797 2,681
1979-82	James Jones, TE-FB	48	2,026	593	2,667
2008-10	John Brantley, QB	2,706	-36	-5	2,665
1969-71	Carlos Alvarez, WR	20	4	2,563	2,587
2003-06 1969-71	DeShawn Wynn, RB Tommy Durrance, RB	0 21	2,077 1,640	376 881	2,543 2,542
1973-75	Don Gaffney, QB	1,985	513	0	2,498
1995-98	Terry Jackson, RB	0	1,794	645	2,439
2000-01	Jabar Gaffney, WR	49	0	2,375	2,424
1988-90	Kyle Morris, QB	2436	–26 165	0	2,410 2,376
1995-97 1994-96	Jacquez Green, WR Reidel Anthony, WR	30 0	16 <i>3</i> 56	2,181 2,274	2,376
1977-80	Cris Collinsworth, WR	174	210	1,937	2,321
1974-77	Wes Chandler, WR	0	356	1,963	2,319
1992-94	Jack Jackson, WR	0	42	2,266	2,308
2002-04 1994-96	Ciatrick Fason, RB Ike Hilliard, WR	0 0	1,877 46	408 2,214	2,285 2,260
1988-91	Willie McClendon, RB	0	1,673	584	2,257
2003-06	Dallas Baker, WR	0	0	2,236	2,236
2008-10	Jeff Demps, RB	0	1,901	309	2,201
1973-75	Jimmy DuBose, RB	0	2,159	32	2,191
1999-2002 1999-2001	Taylor Jacobs, WR Reche Caldwell, WR	0 0	83 91	2,097 2,088	2,180 2,179
1992-95	Chris Doering, WR	70	0	2,107	2,177
1990-93	Willie Jackson, WR	0	5	2,172	2,177
1946-49	Chuck Hunsinger, RB	1 170	2,017	121	2,138
1939-41 1995-98	Tommy Harrison, TB Travis McGriff, WR	1,170 59	963 -3	0 2,057	2,133 2,113
1983-86	Ricky Nattiel, WR	Ő	11	2,086	2,097
1936-38	Walter Mayberry, TB	713	1,306	0	2,019
2008-10	Chris Rainey, RB/WR	2.016	1,603	414	2,017
1950-51	Haywood Sullivan, QB	2,016	-2	0	2,014
<b>1,500-YAR</b> 1966-68	LD CLUB Larry Rentz, WR-QB	1,564	235	160	1,959
1962-64	Larry Dupree, RB	0	1,725	191	1,916
1962-64	Tom Shannon, QB	1,766	137	0	1,903
1972-73	David Bowden, QB	2,191	-291	0	1,900
2003-07 1965-67	Andre Caldwell, WR Richard Trapp, WR	35 0	235 75	1,588 1,783	1,858 1,858
1974-77	Richard Trapp, WR Terry LeCount, WR-QB	849	723	217	1,789
1990-93	Harrison Houston, WR	0	0	1,781	1,781
2003-05	Chad Jackson, WR	0	90	1,586	1,676
1963-65	Charles Casey, WR	0	0 17	1,612	1,612
1987-90 1972-74	Ernie Mills, WR Lee McGriff, WR	0 0	17 28	1,585 1,551	1,602 1,579
1993-95	Eric Kresser, QB	1,572	_1	0	1,571
1974-77	Willie Wilder, RB	0	1,451	117	1,568
1980-83	Dwayne Dixon, WR	28	0	1,520	1,548
1960-62	Larry Libertore, QB	725	786 0	0 1 501	1,511
1997-99	Darrell Jackson, WR	0	0	1,501	1,501

# Returns

## KICKOFF RETURNS MOST KICKOFF RETURNS (Since 1958)

#### **CAREER**

112–Brandon James, 2006-09 57–Willie Jackson, Sr., 1970-72

#### **SEASON**

32–Brandon James, 2008

30-Brandon James, 2007 29-Brandon James, 2009

#### **GAME**

6-Reidel Anthony vs. Tennessee, 1995 6-Bo Carroll vs. Alabama, 1999

#### **YARDAGE**

#### CAREER

2,718–Brandon James, 2006-09 1,248–Willie Jackson, Sr., 1970-72

#### **SEASON**

841-Brandon James, 2007 756-Brandon James, 2009

738–Brandon James, 2008 666–Kerry Watkins, 1986

#### GAME

159–Andre Debose vs. South Carolina, 2010 159–Tony Lomack vs. Kentucky, 1989

154-Andre Debose vs. LSU, 2010

#### **AVERAGE PER RETURN**

#### CAREER (Min. 50)

24.3–Brandon James, 2006-09 (112 for 2.718)

22.5–Harrison Houston, 1990-93 (54 for 1,216)

(Min. 30)

26.1-Jack Jackson, 1992-94 (39 for 1,019)

#### SEASON (Min. 10)

28.2–Jack Jackson, 1993 (17 for 480) 28.0–Andre Debose, 2010 (21 for 587)

#### GAME (Min. 4)

39.8–Andre Debose vs. South Carolina (4 for 159)

37.5-Cris Collinsworth vs. LSU (4 for 150)

#### **TOUCHDOWNS**

#### **CAREER**

2-Andre Debose, 2010

2-Bo Carroll, 1997-2000

2-Stacey Simmons, 1986-88

#### **SEASON**

2-Andre Debose vs. South Carolina 2010

#### GAMI

1-9 times, last by Andre Debose vs. South Carolina, 2010

### PUNT RETURNS Most Punt Returns (Since 1958)

#### **CAREER**

117-Brandon James, 2006-09

76-Keiwan Ratliff, 2000-03

75-Ivory Curry, 1980-82

72–Tyson Sever, 1972-74

#### **SEASON**

41-Wallace Brown, 1934

37-Brandon James, 2008

35-Tyson Sever, 1972

#### **GAME**

7-Tyson Sever vs. North Carolina, 1972

### YARDAGE (Since 1955)

#### CAREER

1,371–Brandon James, 2006-09 860–Keiwan Ratliff, 2000-03 766–Jacquez Green, 1995-97 631–Ivory Curry, 1980-82

589-Ricky Nattiel, 1983-86

#### SEASON

510-Brandon James, 2008 (37 returns) 392-Jacquez Green, 1997 (27 returns)

363–Brandon James, 2006 (33 returns) 354–Tyson Sever, 1972 (35 returns)

346–Ricky Nattiel, 1984 (22 returns)

#### **GAME**

155–Brandon James v. Western Carolina, 2007 (6 returns)

145–Jacquez Green vs. Kentucky, 1996 (2 returns)

#### **AVERAGE PER RETURN**

#### CAREER (Min. 25)

18.6–Hal Griffin, 1946-49 (26 for 484)

SEASON (Min. 10)

26.7-Hal Griffin, 1947 (10 for 267)\*

\*NCAA record for 10 or more

#### **TOUCHDOWNS**

#### **CAREER**

4-Brandon James, 2006-09

4-Jacquez Green, 1995-97

#### **SEASON**

2-Brandon James, 2008

2-Lito Sheppard, 2000

2-Jacquez Green, 1997

2-Jacquez Green, 1996

2–Steve Tannen, 1968

2–Loran Broadus, 1948

#### GAME

2-Jacquez Green vs. Kentucky, 1996

# **Blocked FG Touchdowns**

Player	Date	Opponent	Yards	Location
Reggie Lewis	11/26/05	FSU	52	Н
Totals: Home Away Neutral	1 1 0 0			

K	(icko	ff Retu	rn T	ouc	hdowns
Player	Date	Opponent	Yards	Location	Notes
Harvin Clark	11/15/69	Kentucky	96	Н	
Cris Collinsworth	10/7/78	LSU	97	Н	
Stacey Simmons	11/14/87	Kentucky	94	Н	Opening Kick
Stacey Simmons	9/10/88	Ole Miss	85	N	Jackson, MS
Tony Lomack	11/18/89	Kentucky	99	Н	
Jack Jackson	10/2/93	Miss St	100	Н	
Reidel Anthony	10/14/95	Auburn	90	A	
Bo Carroll	10/4/97	Arkansas	94	Н	Opening Kick
Bo Carroll	10/9/99	LSU	100	A	
Brandon James	9/6/09	Charleston Southern	85	Н	
Andre Debose	10/9/10	LSU	88	Н	
Andre Debose	11/13/10	South Carolina	99	Н	Opening Kick, set UF single-season record for kick return touchdowns
Totals: Home Away Neutral Opening Kick	12 9 2 1 3				

Player	Date	Opponent	Yards	Location	Notes
George Grandy	11/12/66	Tulane	83	Н	
Steve Tannen	9/21/68	Air Force	64	N	(Tampa)
Steve Tannen	10/26/68	Vanderbilt	82	A	-
Carlos Alvarez	9/12/70	Duke	72	N	(Jacksonville)
Harvin Clark	11/27/71	Miami	82	A	
Tyson Sever	11/18/72	Kentucky	71	Н	
Ivory Curry	9/20/80	Georgia	71	A	
Ricky Nattiel	9/29/84	Mississippi State	67	Н	
Fred Weary	10/1/94	Ole Miss	10	A	Blocked Punt
Mike Harris	11/12/94	South Carolina	40	Н	Blocked Punt
Jacquez Green	9/28/96	Kentucky	66	Н	
Jacquez Green	9/28/96	Kentucky	79	Н	
Jacquez Green	9/6/97	Central Michigan	13	Н	Blocked Punt
Jacquez Green	11/15/97	South Carolina	86	A	
Mike Peterson	11/7/98	Vanderbilt	27	A	Blocked Punt
Lito Sheppard	9/9/00	Middle Tennessee State	54	Н	
Lito Sheppard	11/11/00	South Carolina	57	Н	
Tremaine McCollum	1/2/05	Iowa	0	N	Blocked Punt; Outback Bowl, Tampa, Fla.
Terrence Holmes	10/8/05	Mississippi State	0	Н	Blocked Punt
Brandon James	11/18/06	Western Carolina	77	Н	
Brandon James	9/15/07	Tennessee	83	Н	
Marcus Manson	11/17/07	FAU	19	Н	Blocked Punt
Brandon James	8/30/08	Hawaii	74	Н	
Brandon James	9/20/08	Tennessee	78	A	
Chris Rainey	9/26/09	Kentucky	23	A	Blocked & recovered punt
Solomon Patton	11/6/10	Vanderbilt	42	A	Blocked Punt by Chris Rainey
Lerentee McCray	1/1/11	Penn State	27	N	Blocked Punt by Solomon Patton; Outback Bowl, Tampa, Fla.
Totals:	14 10 4				

# Longest <u>Kickoff Retu</u>rns

100-Bo Carroll at LSU, 1999 100-Jack Jackson vs. Mississippi State, 1993 100-Pat Reen at Miami, 1940 99-Andre Debose vs. South Carolina, 2010 99-Tony Lomack vs. Kentucky, 1989 98-Billy Chase vs. Mississippi, 1934 97-Cris Collinsworth vs. LSU, 1978 96-Chuck Hunsinger at Alabama, 1948 96-Harvin Clark vs. Kentucky, 1969 94–Bo Carroll vs. Arkansas, 1997 94-Stacey Simmons vs. Kentucky, 1987 93-Pat Reen at Auburn, 1940 90-Reidel Anthony at Auburn, 1995 90-Jack Nichols vs. Auburn, 1950 88-Andre Debose vs. LSU, 2010 88-Bobby Forbes at Furman, 1947 85-Brandon James vs. Charleston Southern, 2009 85–Jim Roundtree vs. Georgia, 1955

# Longest Punt Returns

85–Stacey Simmons at Mississippi, 1988

97–Hal Griffin vs. Miami, 1946 87–Hal Griffin vs. Villanova, 1946 86–Jacquez Green at South Carolina, 1997 84–Loran Broadus vs. Rollins, 1948 83–Brandon James vs. Tennessee, 2007 83–George Grandy vs. Tulane, 1966 82–Harvin Clark at Miami, 1971 82–Hal Griffin vs. Kansas State, 1947 80-Jack Harper vs. SMU, 1964 80–Hagood Clark at Auburn, 1961 80–Loran Broadus vs. Tulsa, 1948 80–Loran Broadus vs. North Carolina, 1947 79-Jacquez Green vs. Kentucky, 1996 78-Brandon James vs. Hawaii, 2008 78-Jack Nichols vs. The Citadel, 1950 77–Brandon James vs. Western Carolina, 2006 75–Hal Griffin vs. N.C. State, 1946 75–Jimmy Hall vs. The Citadel, 1951

# Punt Return Leaders by Year (1955-2010)

YEAR	LEADER	NO	YARDS	AVG	TD	LR
2010	Janoris Jenkins	18	150	8.3	0	33
2009	Brandon James	33	244	7.4	0	49
2008	Brandon James	37	510	13.8	2	78
2007	Brandon James	14	254	18.1	1	83
2006	Brandon James	33	363	11.0	1	77
2005	Vernell Brown	26	197	7.6	0	29
2004	Vernell Brown	21	161	7.7	0	43
2003	Keiwan Ratliff	30	341	11.1	0	29
2002	Keiwan Ratliff	32	341	10.7	0	41
2001	Lito Sheppard	26	246	9.5	0	28
2000	Lito Sheppard	22	307	14.0	2	57
1999	Bo Carroll	14	153	10.9	0	37
1998	Travis McGriff	21	145	6.9	0	31
1997	Jacquez Green	27	392	14.5	2	86
1996	Jacquez Green	25	324	13.0	2	79
1995	Reidel Anthony	11	122	11.1	0	52
1994	Sorola Palmer	28	276	9.9	0	21
1993	Sorola Palmer	13	129	9.9	0	33
1992	Monty Duncan	17	100	5.9	0	14
1991	Monty Duncan	29	200	6.9	0	25
1990	Terence Barber	27	189	7.0	0	73
1989	Tony Lomack	13	33	2.5	0	14
1988	Stacey Simmons	18	145	8.1	0	17
1987	Jarvis Williams	20	222	11.1	0	49
1986	Ricky Nattiel	12	75	6.3	0	14
1985	Ricky Nattiel	20	182	9.1	0	31
1984	,	20	346	15.7	1	67
	Ricky Nattiel					
1983	Roger Sibbald	13 22	94	7.2	0	13
1982	Ivory Curry		191	8.7	0	44
1981	Ivory Curry	28	263	9.4	0	34
1980	Ivory Curry	25	177	7.1	1	71
1979	Cris Collinsworth	15	29	1.9	0	13
1978	Tony Waters	8	124	15.5	0	26
1977	Wes Chandler	10	140	14.0	0	60
1976	Wes Chandler	13	175	13.5	0	54
1975	Tony Green	13	154	11.8	0	34
1974	Tyson Sever	16	88	5.6	0	18
1973	Tyson Sever	21	97	4.6	0	21
1972	Tyson Sever	35	354	10.1	1	71
1971	Harvin Clark	6	98	16.1	1	82
1970	Carlos Alvarez	9	166	18.4	1	72
1969	Steve Tannen	16	137	8.5	0	24
1968	Steve Tannen	22	255	11.5	2	72
1967	Richard Trapp	27	204	7.6	0	-
1966	George Grandy	27	243	9.0	1	83
1965	Jack Harper	19	252	13.3	0	-
1964	Allen Trammell	10	171	17.1	1	61
1963	Bruce Bennett	10	134	13.4	1	51
1962	Hagood Clarke	10	139	13.9	0	_
1961	Hagood Clarke	4	120	30.0	0	80
1960	Larry Libertore	17	153	9.0	0	_
1959	Jack Westbrook	13	125	9.7	0	_
1958	Jimmy Dunn	11	104	9.4	0	_
1956	Jackie Simpson	6	104	17.3	1	_
1955	Jackie Simpson	17	267	14.6	1	_
1777	Jackie omilpson	1/	20/	14.0	1	_

# Kickoff Return Leaders by Year (1959-2010)

		(	,	)		
YEAR	LEADER	NO	YARDS	AVG	TD	LR
2010	Andre Debose	21	587	28.0	2	99
2009	Brandon James	29	756	26.1	1	85
2008	Brandon James	32	738	23.1	0	52
2007	Brandon James	30	841	28.0	0	61
2006	Brandon James	21	383	18.2	0	38
2005	Markus Manson	16	313	19.6	0	31
2004	Andre Caldwell	11	174	15.8	0	30
2003	Andre Caldwell	22	454	20.6	0	45
2002	Ran Carthon	17	380	22.4	0	39
2001	Lito Sheppard	7	171	24.4	0	40
2000	Lito Sheppard	13	298	22.9	0	39
1999	Bo Carroll	23	599	26.0	1	100
1998	John Capel	10	274	27.4	0	60
1997	Bo Carroll	9	287	31.9	1	94
1996	Jacquez Green	10	216	21.6	0	40
1995	Reidel Anthony	19	472	24.8	1	90
1994	Jack Jackson	15	390	26.0	0	60
1993	Jack Jackson	17	480	28.2	1	100
1992	Harrison Houston	21	487	23.2	0	40
1991	Larry Kennedy	12	331	27.6	0	58
1990	Monty Duncan	12	285	23.8	0	53
1989	Tony Lomack	18	436	24.2	1	99
1988	Tony Lomack	10	253	25.3	0	46
1987	Kerry Watkins	13	262	20.2	0	36
1986	Kerry Watkins	29	666	23.0	0	48
1985	Ricky Nattiel	10	194	19.4	0	30
1984	Ricky Nattiel	5	131	26.2	0	50
1983	Roger Sibbald	6	120	20.0	0	28
1982	John L. Williams	7	156	22.3	0	28
1981	Victor Bradley	10	201	20.1	0	33
1980	Johnell Brown	12	245	20.4	0	33
1979	Darrell Jones	12	212	17.6	0	36
1978	Cris Collinsworth	15	394	26.3	1	97
1977	Cris Collinsworth	9	193	21.4	0	56
1976	Terry LeCount	18	378	21.4	0	73
1975	Tony Green	13	290	22.3	0	56
1974	James Richards	11	220	20.0	0	31
1974	James Richards	11	241	21.9	0	30
1973	Willie Jackson	12	272	22.8	0	37
1972		22	486	22.9	0	68
1971	Willie Jackson Willie Jackson		486		0	34
1969	,	23	263	21.3 23.9	0	54 46
	Andy Cheney	11				46
1968	Jerry Vinesett	14	294	21.0	0	_
1967	Tommy Glenn	10	225	22.5	0	-
1966	Harmon Wages	13	296	24.8	0	-
1965	Jack Harper	12	186	15.5	0	-
1964	Jack Harper	11	249	22.6	0	-
1963	Jack Harper	9	171	19.6	0	-
1962	Bob Hoover	11	253	23.0	0	-
1961	Don Goodman	10	261	26.1	0	-
1960	Don Goodman	6	180	30.0	0	-
1959	Don Deal	9	208	23.2	0	-

# **Kicking**

# FIELD GOALS ATTEMPTED

#### **CAREER**

80–Jeff Chandler, 1997-2001 (made 67) 63–Brian Clark, 1979-81 (made 43) 62–David Posey, 1973-76 (made 33)

#### SEASON

30-Caleb Sturgis, 2009 (made 22) 27-Matt Leach, 2003 (made 21) 26-Bobby Raymond, 1984 (made 23) 24-Jeff Chandler, 1999 (made 21) 24-Brian Clark, 1981 (made 18)

24–David Posey, 1974 (made 12)

24–John David Francis, 1988 (made 17)

### **FIELD GOALS MADE**

#### **CAREER**

67–Jeff Chandler, 1997-2001 (80 att.) 43–Matt Leach, 2001-04 (61 att.) 43–Bobby Raymond, 1983-84 (49 att.) 43–Brian Clark, 1979-81 (63 att.) 33–David Posey, 1973-76 (62 att.) 33–Arden Czyzewski, 1988-91 (44 att.)

#### SEASON

SEASON
23–Bobby Raymond, 1984 (26 att.)
22–Caleb Sturgis, 2009 (30 att.)
21–Matt Leach, 2003 (27 att.)
21–Jeff Chandler, 1999 (24 att.)
20–Bobby Raymond, 1983 (23 att.)
19–Jeff Chandler, 2001 (22 att.)
18–Brian Clark, 1981 (24 att.)
17–Jeff Dawson, 1985 (23 att.)
17–John David Francis, 1988 (24 att.)

#### **GAME**

6–Bobby Raymond vs. Florida State, 1983 6–Bobby Raymond vs. Kentucky, 1984 5–Brian Clark vs. Mississippi, 1980 4–nine times, most recent: Matt Leach vs. Florida State, 2003

#### **FIELD GOAL PERCENTAGE**

#### **CAREER**

CAREER
(Min. - 35 att.)
87.8%—Bobby Raymond, 1983-84
(43 of 49)
82.9%—Berj Yepremian, 1976-78
(29 of 35)
82.1%—Judd Davis, 1992-94 (32 of 39)
78.9%—Jeff Dawson, 1985-86 (30 of 38)
(Min. - 50 att.)
83.8%—Ieff Chandler, 1997-2001 (67 of 80)

70.5%-Matt Leach, 2001-04 (43 of 61)

\*Miss. State missed FG to tie

68.3%-Brian Clark, 1979-81 (43 of 63)

#### **SEASON**

(Min. - 20 atr.) 88.4%—Bobby Raymond, 1984 (23 of 26) 87.5%—Jeff Chandler, 1999 (21 of 24) 86.9%—Bobby Raymond, 1983 (20 of 23)

# MOST CONSECUTIVE FIELD GOALS

#### **SEASON**

17–Bobby Raymond, 1984 16–Jeff Chandler, 2001 13–Jeff Chandler, 2000-01 11–Jonathan Phillips, 2008 11–Berj Yepremian, 1978

#### **PATS ATTEMPTED**

#### CAREER

180–Jeff Chandler, 1997-2001 (made 167) 164–Bart Edmiston, 1992-96 (made 160) 131–Judd Davis, 1992-94 (made 129) 125–Matt Leach, 2001-04 (made 120)

115-David Posey, 1973-76 (made 110)

#### SEASON

79–Jonathan Phillips, 2008 (made 78) 73–Joey Ijjas, 2007 (made 72) 71–Bart Edmiston, 1995 (made 71) 66–Bart Edmiston, 1996 (made 64) 65–Judd Davis, 1994 (made 65) 54–Collins Cooper, 1997 (made 48) 53–Jeff Chandler, 2000 (made 49) 48–Jeff Chandler, 2004 (made 49) 48–Jeff Chandler, 2001 (made 46)

#### **GAME**

11–Collins Cooper vs. Central Michigan, 1997

10–Jonathan Phillips vs. The Citadel, 2008 10–Judd Davis vs. New Mexico State, 1994 10–Judd Davis vs. Kentucky, 1994

9–Jonathan Phillips vs. Charleston Southern, 2009

9–Matt Leach vs Florida A&M, 2003 9–Bart Edmiston vs. South Carolina, 1995 9–Jim Gainey vs. West Texas State, 1982

### **PATS MADE**

#### **CAREER**

167–Jeff Chandler, 1997-2001 160–Bart Edmiston, 1992-96 129–Judd Davis, 1992-94 120–Matt Leach, 2001-04 110–David Posey, 1973-76

#### 95-Arden Czyzewski, 1988-91

83–Jonathan Phillips, 2007-08

81–Chris Hetland, 2005-06 77–Wayne Barfield, 1965-67

72–Joey Ijjas, 2004-07

**SEASON** 78–Jonathan Phillips, 2008 (79 att.)

72–Joey Ijjas, 2007 (73 att.)

71-Bart Edmiston, 1995 (71 att.)

65-Judd Davis, 1994 (65 att.)

64-Bart Edmiston, 1996 (66 att.)

51-Judd Davis, 1993 (53 att.)

49–Matt Leach, 2004 (49 att.) 49–Ieff Chandler, 2000 (53 att.)

49 Collins Cooper 1997 (5/4 att.)

48–Collins Cooper, 1997 (54 att.)

46-Jeff Chandler, 2001 (48 att.)

#### **GAME**

10–Jonathan Phillips vs. The Citadel, 2008 (10 att.)

10-Judd Davis vs. New Mexico State, 1994 (10 att.)

10–Judd Davis vs. Kentucky, 1994 (10 att.)

9-Matt Leach vs. Florida A&M, 2003 (9 att.)

9–Collins Cooper vs. Central Michigan, 1997 (11 att.)

9–Bart Edmiston vs. South Carolina, 1995 (9 att.)

9–Jim Gainey vs. West Texas State,1982 (9 att.)

# PATS PERCENT ACCURACY

## CAREER

(Min. 50)

100%—Brian Clark, 1979-81 (62 of 62) 98.6%—Joey Ijjas, 2004-07 98.2%-Berj Yepremian, 1976-78 (56 of 57)

#### SEASON

(Min. 25)

100%-Matt Leach, 2004 (49 of 49)

100%-Matt Leach, 2003 (41 of 41)

100%-Bart Edmiston, 1995 (71 of 71)

100%–Judd Davis, 1994 (65 of 65)

100%—Arden Czyzewski, 1991 (44 of 44)

100%-Robert McGinty, 1987 (33 of 33)

100%-Brian Clark, 1981 (28 of 28)

100%–Wayne Barfield, 1966 (27 of 27)

#### **CONSECUTIVE PATS MADE**

#### GAME

(Min. 8)

10 of 10–Jonathan Phillips vs. The Citadel, 2008

10 of 10–Judd Davis vs. New Mexico State, 1994

10 of 10-Judd Davis vs. Kentucky, 1994

9 of 9–Jonathan Phillips vs. Kentucky, 2008 9 of 9–Matt Leach vs. Florida A&M, 2003

9 of 9–Bart Edmiston vs. South Carolina, 1995

9 of 9–Jim Gainey vs. West Texas State, 1982 8 of 8–nine times, most recent: Caleb Sturgis vs. FIU, 2009

#### CAREER

114-Bart Edmiston, 1992-96

104-Matt Leach, 2001-04

81-Judd Davis, 1992-94

62-Brian Clark, 1979-81

61-Jonathan Phillips, 2007-08

55-Berj Yepremian, 1976-78

52-Wayne Barfield, 1965-67

# Longest Field Goals

60 - Chris Perkins vs. Tulane, 1984

56 – Caleb Sturgis vs. Georgia, 2009

55 – Brian Clark vs. Kentucky, 1981

54 – Jeff Chandler vs. Georgia, 2000

54 – Berj Yepremian vs. Utah, 1977

54 – David Posey vs. FSU, 1976

53 - Chris Perkins vs. Miami, 1983

53 – John Williams vs. Mississippi, 1973

52 - Matt Leach vs. Georgia, 2004

52 – Jeff Chandler vs. Tennessee, 2001

52 – Judd Davis vs. So Mississippi, 1994

52 – Brian Clark vs. Kentucky, 1979

52 – Berj Yepremian vs. Alabama, 1978

51 – Caleb Sturgis vs. Arkansas, 2009

51 – Robert McGinty vs. Auburn, 1986

51 – Chris Perkins vs. Tennessee, 1984

51 – Berj Yepremian vs. Rice, 1977

51 – David Posey vs. FSU, 1975

50 – Matt Leach vs. Mississippi State, 2004 50 – Matt Leach vs. LSU, 2003

50 – Jeff Chandler vs. Florida State, 1999

50 – Robert McGinty vs. LSU, 1987

50 – Berj Yepremian vs. FSU, 1977

50 – David Posey vs. FSU, 1975

# Florida's Game-Winning Field Goal Kicks

			Kick	Time	Final
Kicker	Date	Opponent	Length	Remaining	Score
Chas Henry	10/30/10	Georgia	37	OT	34-31
Caleb Sturgis	10/17/09	Arkansas	27	0:09	23-20
Matt Leach	11/1/03	Georgia	33	0:33	16-13
Arden Czyzewski	10/7/89	LSU	41	0:00	16-13
Brian Clark	11/15/80	Kentucky	34	N/A	17-15
Wayne Barfield	11/11/67	Georgia	31	N/A	17-16
Steve Spurrier	10/29/66	Auburn	40	2:12	30-27
Bob Lyle	9/26/64	Miss State*	41	0:00	16-13
Billy Cash	10/22/60	LSU	35	N/A	13-10

# Scoring

### **TOTAL POINTS**

#### CAREER

368-Jeff Chandler, 1997-2001 (67 FG, 167 PAT)

342-Tim Tebow, 2006-09 (57 TD)

250-Matt Leach, 2001-04 (43 FG, 120 PAT) 226-Bart Edmiston, 1992-96 (22 FG, 160

225-Judd Davis, 1992-94 (32 FG, 129 PAT) 222–Emmitt Smith, 1987-89 (37 TD)

216-Errict Rhett, 1990-93 (36 TD)

209-David Posey, 1973-76 (33 FG, 110 PAT)

198-Earnest Graham, 1999-2002 (33 TD) 194-Neal Anderson, 1982-85 (32 TD, 1-2

194-Arden Czyzewski, 1988-91 (33 FG, 95 PAT)

#### **SEASON**

138-Tim Tebow, 2007 (23 TD) 110-Caleb Sturgis, 2009 (22 FG, 44 PAT) 110-Reidel Anthony, 1996 (18 TD, 1-2 pt) 110-Tommy Durrance, 1969 (18 TD, 1-2 pt)

108-Edgar Jones, 1925 (16 TD)

107-Judd Davis, 1994 (14 FG, 65 PAT) 104-Matt Leach, 2003 (21 FG, 41 PAT)

103-Jeff Chandler, 2001 (19 FG, 46 PAT)

103-Bobby Raymond, 1984 (23 FG, 34 PAT) 102-three times, most recent: Percy Harvin, 2008 (17 TD)

#### **GAME**

#### By A Kicker

23-Bobby Raymond vs. FSU, 1983 (6 FG,

Established a NCAA single-game scoring record for a kicker

#### By A Non-Kicker

36-Trey Burton vs. Kentucky, 2010 (6 TD) 30-Tim Tebow vs. South Carolina, 2007 (5 TD)

24-DeShawn Wynn vs. Kentucky, 2005 (4 TD)

24-Chad Jackson vs. Wyoming, 2005 (4 TD) 24-DeShawn Wynn vs. Florida A&M, 2003

(4 TD)

24-Jesse Palmer vs. Kentucky, 2000 (4 TD)

24-Fred Taylor vs. Florida State, 1997 (4

24–Ike Hilliard vs. Tennessee, 1995 (4 TD) 24-Jack Jackson vs. New Mexico State, 1994

24-Rammy Ramsdell vs. Mercer, 1915 (4 TD)

24-Tommy Owens vs. Mercer, 1928 (4 TD)

### TOUCHDOWNS

#### **CAREER**

57-Tim Tebow, 2006-09

37-Emmitt Smith, 1987-89

36-Errict Rhett, 1990-93

33-Earnest Graham, 1999-2002

32-Neal Anderson, 1982-85

31-Fred Taylor, 1994-97

31-Chris Doering, 1992-95

31-Jack Jackson, 1992-94

30-Jacquez Green, 1995-97 30-Tommy Durrance, 1969-71

#### **SEASON**

23-Tim Tebow, 2007 (23 rush)

18-Reidel Anthony, 1996 (18 rec.) 18-Tommy Durrance, 1969 (12 rush, 6 rec.)

17–Chris Doering, 1995 (17 rec.) 16–Jack Jackson, 1994 (15 rec., 1 run)

16–Edgar Jones, 1925 (8 rush, 6 rec, 2 KR)

15-Ike Hilliard, 1995 (15 rec.)

15–Emmitt Smith, 1989 (14 rush, 1 rec.)

14-Tim Tebow, 2009 (14 rush)

14-Jabar Gaffney, 2000 (14 rec.) 14-Buford Long, 1952 (13 rush, 1 rec.)

BY A SENIOR: 17-Chris Doering, 1995

BY A JUNIOR: 18-Reidel Anthony, 1996

BY A SOPHOMORE: 23-Tim Tebow, 2007

BY A FRESHMAN: 14-Jabar Gaffney, 2000

# **Punting**

### **ATTEMPTED**

#### **CAREER**

231-Eric Wilbur, 2003-06 209-Buster Morrison, 1972-74

182-Shayne Edge, 1991-94

165-Chas Henry, 2007-10

161-Ray Criswell, 1982-85

154-Fred Montsdeoca, 1948-50

135-Bill Conover, 1978-79 130-Steve Spurrier, 1964-66

#### **SEASON**

83-Buster Morrison, 1972

83-Bud Walton, 1938

76-Bill Conover, 1979

70-Buster Morrison, 1973

66-Eric Wilbur, 2003 63-Joe Borajkiewicz, 1981

62-John James, 1970

62-Fred Montsdeoca, 1949

60-Mark Dickert, 1980

BY A SENIOR: 63-Joe Borajkiewicz, 1981

BY A JUNIOR: 76-Bill Conover, 1979 BY A SOPHOMORE: 83–Buster Morrison, 1972; 83-Bud Walton, 1938

BY A FRESHMAN: 66-Eric Wilbur, 2003

23-Bud Walton vs. Georgia Tech, 1938

#### YARDAGE (AVG.)

#### CAREER (Min. 90 punts)

44.4-Ray Criswell (161 punts), 1982-85 43.0-Chas Henry (165 punts), 2007-10

42.9–Eric Wilbur (231 punts), 2003-06 42.6–Bobby Joe Green (97 punts), 1958-59

42.5-Shayne Edge (145 punts), 1991-94 42.1-Chas Henry (115 punts), 2007-10

41.8–Alan Rhine (94 punts), 1999-2000 41.2–Alan Williams (100 punts), 1976-7 40.7-Robby Stevenson (113 punts), 1995-98

#### 40.3-Steve Spurrier (130 punts), 1964-66 SEASON (Min. 40 punts)

45.1-Chas Henry (50 punts), 2007-2010

44.9-Bobby Joe Green (54 punts), 1959

44.8-Eric Wilbur (66 punts), 2003

44.7-Ray Criswell (55 punts), 1985

43.4-Chas Henry (44 punts), 2008 43.3-Alan Rhine (47 punts), 2000

43.3-Shayne Edge (46 punts), 1991 42.8-Ray Criswell (48 punts), 1982

# **Punt Leaders by Year** (1955-2009)

YEAR	LEADER	NO.	YARDS	AVG	LONG	YEAR	LEADER	NO.	YARDS	AVG	LONG
2010	Chas Henry	50	2,253	45.1	75	1982	Ray Criswell	48	2,053	42.8	73
2009	Chas Henry	34	1,476	43.4	61	1981	Joe Borajkiewicz	63	2,552	40.5	63
2008	Chas Henry	44	1,908	43.4	67	1980	Mark Dickert	60	2,501	41.7	62
2007	Chas Henry	37	1,453	39.3	54	1979	Bill Conover	76	2,869	37.8	53
2006	Eric Wilbur	53	2,244	42.3	64	1978	Bill Conover	59	2,398	40.6	60
2005	Eric Wilbur	59	2,459	41.7	63	1977	Alan Williams	57	2,438	42.8	64
2004	Eric Wilbur	53	2,243	42.3	57	1976	Alan Williams	43	1,681	39.1	57
2003	Eric Wilbur	66	2,954	44.8	75	1975	Tom Dolfi	56	2,160	38.6	55
2002	Ingle Martin	46	1,619	35.2	70	1974	Buster Morrison	56	2,334	39.6	66
2001	Matt Leach	26	1,044	40.2	54	1973	Buster Morrison	70	2,853	40.8	62
2000	Alan Rhine	47	2,035	43.3	65	1972	Buster Morrison	83	3,187	38.4	_
1999	Alan Rhine	47	1,898	40.4	57	1971	John James	57	2,297	40.3	62
1998	David Wasielewski	52	2,100	40.4	53	1970	John James	62	2,296	37.0	56
1997	Robby Stevenson	45	1,865	41.4	58	1969	Hunter Bowen	30	1,069	35.6	45
1996	Robby Stevenson	35	1,475	42.1	64	1968	Larry Rentz	49	1,754	35.7	_
1995	Robby Stevenson	33	1,264	38.3	52	1967	Larry Rentz	33	1,318	39.9	_
1994	Shayne Edge	37	1,614	43.6	55	1966	Steve Spurrier	45	1,836	40.8	_
1993	Shayne Edge	43	1,837	42.7	61	1965	Steve Spurrier	37	1,516	41.0	_
1992	Shayne Edge	56	2,287	40.8	76	1964	Steve Spurrier	48	1,890	39.4	63
1991	Shayne Edge	46	1,991	43.3	62	1963	H. A. Seymour	52	2,114	40.7	_
1990	Arden Czyzewski	32	1,109	34.7	47	1962	Hagood Clarke	46	1,884	41.0	_
1989	Hank Rone	41	1,525	37.2	65	1961	Don Ringgold	50	1,839	36.7	65
1988	Fernando Acosta-Rua	a 23	876	38.1	53	1960	Don Ringgold	34	1,347	39.6	_
1987	Jamie McAndrew	41	1,636	39.9	54	1959	Bobby Joe Green	54	2,424	44.9	65
1986	Jamie McAndrew	57	2,178	38.2	54	1958	Bobby Joe Green	43	1,705	39.6	82
1985	Ray Criswell	55	2,459	44.7	63	1957	Jimmy Dunn	28	930	33.2	_
1984	Ray Criswell	28	1,220	43.6	64	1956	Harry Spears	34	1,295	38.1	_
1983	Ray Criswell	30	1,421	47.4	59	1955	Don Chandler	22	975	44.3	76

42.8-Alan Williams (57 punts), 1977 42.3-Eric Wilbur (53 punts), 2006

**BY A SENIOR:** 45.1–Chas Henry (50), 2010 BY A JUNIOR: 43.4-Chas Henry, 2009

BY A SOPHOMORE:

40.8-Buster Morrison, 1972 (min. 45); 40.8–Shayne Edge, 1992 (min. 45); 47.4–Ray Criswell, 1983 (min. 30)

BY A FRESHMAN: 44.8-Eric Wilbur (66 punts), 2003

GAME (Min. 7 punts)

53.0-Fred Montsdeoca vs. Alabama (7 for 371 yards), 1949 50.7-Eric Wilbur vs. Georgia

(7 for 355), 2003 45.9-Ingle Martin vs. Ole Miss (7 for 321 yards), 2002

45.6–Chas Henry vs. Miami (7 for 319 yards), 2008

#### **YARDAGE**

#### CAREER

9,900–Eric Wilbur (231 punts), 2003-06 8,374-Buster Morrison (209 punts), 1972-74 7,729-Shayne Edge (182 punts), 1991-94

#### **SEASON**

3,187-Buster Morrison (83 punts), 1972

432-Eric Wilbur (10 punts) vs. LSU, 2005 424-Ray Criswell (9 punts) vs. Auburn, 1985 422-Roger Sibbald (10 punts) vs. Georgia Tech, 1980

#### CONSECUTIVE STARTS

#### (Offensive/Defensive Starters)

50–Mike Degory, C, 2001-05 50–Larry Kennedy, CB, 1991-94 45-Jarvis Williams, CB, 1984-87

#### (Special Teams)

54-Chas Henry, P, 2007-2010

# **Longest Punts**

### (Modern)

- 82 Bobby Joe Green vs. Georgia, 1958
- 76 Shayne Edge vs. Vanderbilt, 1992
- 76 Don Chandler vs. Georgia Tech,1955
- 75 Chas Henry vs. Alabama, 2010
- 75 Eric Wilbur vs. Tennessee, 2003
- 73 Ray Criswell vs. LSU, 1982
- 70 Ingle Martin vs. Ole Miss, 2002
- 70 Ray Criswell vs. LSU, 1982
- 67 Chas Henry vs. Mississippi State, 2010
- 67 Chas Henry vs. Florida State, 2008
- 66 Bobby Joe Green vs. Georgia, 1959
- 66 Buster Morrison vs. Florida State,
- 65 Alan Rhine vs. Auburn (SEC), 2000

- 65 Bobby Joe Green vs. Florida State, 1959
- 65 Hank Rone vs. Kentucky, 1989
- 65 Bobby Joe Green vs. Virginia, 1959
- 65 Don Ringgold vs. LSU, 1961
- 64 Robby Stevenson vs. Vanderbilt, 1996
- 64 Alan Williams vs. LSU, 1977
- 64 Ray Criswell vs. Mississippi State,
- 64 Eric Wilbur vs. Florida State, 2006
- 63 Ray Criswell vs. Tennessee, 1985
- 63 Joe Borajkiewicz vs. Miami, 1981
- 63 Steve Spurrier vs. Miami, 1964
- 63 Steve Spurrier vs. LSU, 1964

# **Defense**

#### **TOTAL TACKLES**

#### **CAREER**

475-David Little, ILB, 1977-80 467-Scot Brantley, ILB, 1976-79

457-Sammy Green, ILB, 1972-75 409-Charlie Williams, ILB, 1974-77

- 363-Ed Robinson, ILB, 1990-93
- 357-Ralph Ortega, ILB, 1972-74
- 353-Fernando Jackson, ILB, 1979-82 348-Robin Fisher, MG, 1978-81
- 343-Wilber Marshall, OLB, 1980-83 335-Alonzo Johnson, OLB, 1981-85

- 202-Sammy Green, ILB, 1976 (126 UT, 76 AT)
- 193-Scot Brantley, ILB, 1978
- (115 UT, 78 AT) 185–Glenn Cameron, ILB, 1974 (120 UT, 65 AT)
- 168-Bam Hardmon, ILB, 2002 (104 UT, 64 AT)
- 161-David Little, ILB, 1980 (101 UT, 60 AT)
- 153-Charlie Williams, ILB, 1977 (98 UT, 55 AT)
- 145-Scot Brantley, ILB, 1976 (93 UT, 52 AT)
- 142-Carlton Miles, ILB, 1992 (81 UT, 61 AT)

#### **OB SACKS**

#### **CAREER**

- 33 -Alex Brown, DE, 1998-2001
- -Alonzo Johnson, OLB, 1981-85
- 26.5- Huey Richardson, OLB/DE, 1987-90
- 25 -Clifford Charlton, OLB, 1984-87 23 -Wilber Marshall, OLB, 1980-83
- 21.8- Kevin Carter, DE, 1991-94
- 21 -David Galloway, DT, 1977-81
- -Robin Fisher, MG, 1978-81
- 20.5-Derrick Harvey, DE, 2005-2007
- 19.5-Jermaine Cunningham, DE, 2006-09
- 19.5-Carlos Dunlap, DE, 2007-09

- 13 -Alex Brown, DE, 1999
- 12.5- Huey Richardson, OLB, 1989
- 12 -Alonzo Johnson, OLB, 1985
- 11.8- Kevin Carter, DE, 1994
- 11 -Derrick Harvey, DE, 2006
- 11 -Clifford Charlton, OLB, 1986
- 11 -Alonzo Johnson, OLB, 1984 11 -Wilber Marshall, OLB, 1981
- 10.5- Alex Brown, DE, 2001
- 10 -Rhondy Weston, DT, 1988

### **TOTAL TACKLES FOR LOSS**

#### **CAREER**

- -Wilber Marshall, OLB, 1980-83 (23 QBS, 35 TFL)
- -Alonzo Johnson, OLB, 1981-85 (27 QBS, 28 TFL)
- 51.5-Derrick Harvey, DE. 2004-07
- (20.5 QBS, 31 TFL) 50.5-Huey Richardson, OLB/DE, 1987-90
- (26.5 QBS, 24 TFL) -Clifford Charlton, OLB, 1984-87
- (25 QBS, 24 TFL)
- 47.5–Brad Culpepper, DT, 1988-91 (18 QBS, 29.5 TFL) -Alex Brown, DE, 1998-2001
- (33 QBS, 12 TFL) -Jeff Roth, MG, 1985-88 (17 QBS, 27 TFL)
- 42.3-Kevin Carter, DE, 1991-94 (21.8 QBS, 20.5 TFL)
- -Robin Fisher, MG, 1978-81 (21 QBS, 20 TFL)
- 36.8-Ellis Johnson, DT, 1991-94 (16.3 QBS,

### **SEASON**

- -Wilber Marshall, OLB, 1981 (11 QBS, 16 TFL)
- 25.5-Derrick Harvey, DE, 2007
- (8.5 QBS, 17 TFL) -Clifford Charlton, OLB, 1986
- (11 QBS, 12 TFL) 22.5-Huev Richardson, OLB, 1989
- (12.5 QBS, 10 TFL) 21.5–Brad Culpepper, DT, 1991 (7 QBS, 14.5 TFL)
- 21.3-Kevin Carter, DE, 1994 (11.8 QBS, 9.5 TFL)
- -Alonzo Johnson, OLB, 1985 (12 QBS, 7 TFL)
- -Trace Armstrong, DT, 1988 (7 QBS, 12 TFL)
- 18.5-Jermaine Cunningham, DE, 2007 -Alex Brown, DE, 1999
- (13 QBS, 5 TFL) \*- Indicates bowl game

#### **PASS BREAK UPS**

#### CAREER

- 42-Anthone Lott, 1993-96
- 39-Larry Kennedy, 1991-94
- 35-Fred Weary, 1994-98
- 34-Joe Haden, 2007-09 34-Louis Oliver, 1984-88

# **Tackle Leaders by Year** (1973-2009)

YEAR	LEADER, POSITION	TOTAL	UT	AT
2010	Ahmad Black, S	108	73	35
2009	Ryan Stamper, LB	78	42	36
2008	Brandon Spikes, LB	93	52	41
2007	Brandon Spikes, LB	131	81	50
2006	Earl Everett, LB	85	50	35
2005	Earl Everett, LB	72	39	33
2004	Brandon Siler, LB	77	50	27
2003	Daryl Dixon, DB	115	68	47
2002	Bam Harmon, LB	168	104	64
2001	Andra Davis, LB	107	68	39
2000	Todd Johnson, DB	102	67	35
1999	Marquand Manuel, DB	118	73	45
1998	Mike Peterson, LB	127	73	54
1997	Johnny Rutledge, LB	67	44	23
1996	James Bates, LB	135	58	77
1995	Lawrence Wright, DB	109	72	37
1994	Ben Hanks, NB	93	60	33
1993	Ed Robinson, ILB	117	59	58
1992	Carlton Miles, LB	142	81	61
1991	Carlton Miles, LB	102	46	56
1990	Jerry Odom, LB	85	47	38
1989	Pat Moorer, LB	100	55	45
1988	Pat Moorer, LB	77	49	28
1987	Jarvis Williams, DB	77	55	22
1986	Scott Armstrong, LB	130	61	69
1985	Alonzo Johnson, LB	106	67	39
1984	Alonzo Johnson, LB	90	52	38
1983	Fred McCallister, LB	116	70	46
1982	Wilber Marshall, LB	123	70	53
1981	Wilber Marshall, LB	121	78	43
1980	David Little, LB	161	101	60
1979	Robin Fisher, NG	110	73	37
1978	Scot Brantley, LB	193	115	78
1977	Charlie Williams, LB	153	98	55
1976	Scot Brantley, LB	145	93	52
1975	Sammy Green, LB	202	126	76
1974	Glenn Cameron. LB	185	120	65
1973	Ralph Ortega, LB	113	_	_

Prior to 1973, no tackle stats were kept or are available. Beginning in 2004, tackle stats went by press box totals. 30-Bennie Alexander, 1997-2001

29-Robert Cromartie, 1998-2002

25-Janoris Jenkins, 2008-10

25-Guss Scott, 2000-03

23-Demetrice Webb, 2003-05

22-Lawrence Wright, 1993-96

22–Ben Hanks, 1992-95

#### **SEASON**

19-Louis Oliver, 1987

15-Bennie Alexander, 1999

15-Anthone Lott, 1994

13-Demetrice Webb, 2005 13-Anthone Lott, 1995

12-Joe Haden, 2008

12-Larry Kennedy, 1993

11-five times, most recent: Janoris Jenkins, 2008

By a Senior: 11-Fred Weary, 1997

By a Junior: 19-Louis Oliver, 1987

By a Sophomore: 15-Bennie Alexander,

By a Freshman: 11-Janoris Jenkins, 2008

#### **FORCED FUMBLES**

#### CAREER

15-Clifford Charlton, 1984-87

11-Guss Scott, 2000-03

9-Alex Brown, 1997-2001

7-Lawrence Wright, 1993-96

7–Anthone Lott, 1993-96 7–Ben Hanks, 1992-95

6-Johnny Rutledge, 1995-98

6-Jevon Kearse, 1995-98

6-Ellis Johnson, 1991-94

5-three times, most recent: Jermaine Cunningham, 2006-09

#### SEASON

6-Clifford Charlton, 1986

5-Guss Scott, 2003

5-Alex Brown, 1999

5–Lawrence Wright, 1995

5-Anthone Lott, 1995

5-Ellis Johnson, 1994 4-Major Wright, 2007

4–Jarvis Moss, 2006

4-Johnny Rutledge, 1996

4-Clifford Charlton, 1987

By a Senior: 5-many times, last Guss Scott,

By a Junior: 6-Clifford Charlton, 1986

By a Sophomore: 5-Alex Brown, 1999

By a Freshman: 4-Major Wright, 2007

### **FUMBLE RECOVERIES**

#### CAREER

8-Brandon Siler, 2004-06

8-Todd Johnson, 1999-2002

5-Louis Oliver, 1984-88

5-Kerry Watkins, 1986-89

4-five times, most recent: Brandon Spikes, 2006-09

#### **SEASON**

7-Brandon Siler, 2005

4-Todd Johnson, 2000

3-nine times, most recent: Derrick Harvey, 2006

By a Senior: 2-many times, last Darrell Lee and Daryl Dixon, 2003

By a Junior: 3-many times, last Derrick Harvey, 2006

By a Sophomore: 7-Brandon Siler, 2005 By a Freshman: 1-many times, last Major Wright and Joe Haden, 2007

#### **BLOCKS**

#### CAREER

4–Chris Rainey, 2007-present 4–Tim Paulk, 1987- 1991

4-Sam McCorkle, 1992-95

4-Carlos Dunlap, 2007-09

3-Demetrice Webb, 2003-05

3-Todd Johnson, 1998-2002

3-Jacquez Green, 1995-97

#### **SEASON**

3-Carlos Dunlap, 2008

3-Jacquez Green, 1995

3-Sam McCorkle, 1994

3-Tim Paulk, 1988 2-11 times, most recent: Chris Rainey, 2010

By a Senior: 2-Todd Johnson, 2002

By a Junior: 3-Sam McCorkle, 1994

By a Sophomore: 3-Carlos Dunlap, 2008

By a Freshman: 3-Tim Paulk, 1988 and Jacquez Green, 1995

#### INTERCEPTIONS

#### **CAREER**

15-Fred Weary, 1994-97

14-Teako Brown, 1995-98

14-Will White, 1989-92

13-Ahmad Black, 2007-10

13-Bruce Bennett, 1963-65

12-Keiwan Ratliff, 2000-03

11-Louis Oliver, 1985-88

11-Wayne Fields, 1972-74 11-Steve Tannen, 1967-69

11-Walter Mayberry, 1936-38

10-four times, most recent: Richard Fain, 1987-90

#### SEASON

9-Keiwan Ratliff, 2003

8–Ryan Smith, 2006

7-Ahmad Black, 2008

7–Will White, 1990

7-Randy Talbot, 1974

7-John Clifford, 1970

6-eight times, most recent: Reggie Nelson, 2006

3-Keiwan Ratliff vs. Arkansas, 2003 3-Will White vs. Alabama, 1990

# **Fumble Return Touchdowns** (Since 1980)

Terron Sanders, 45 yards vs. Vanderbilt,

Dustin Doe, 18 yards vs. Tennessee, 2007

Wondy Pierre-Louis, 0 yards (recovered in end zone) vs. Arkansas (SEC Championship Game), 2006

Ray McDonald, 9 yards vs. Georgia,

Kiewan Ratliff, 77 yards vs. Florida State, 2003 Todd Johnson, 76 yards vs. Middle

Tennessee State, 2000 Marquis Westbrook, 0 yards (recovered

in end zone) vs. UCF, 1999 Mike Moten, 23 yards vs. South Carolina, 1997

Lawrence Wright, 12 yards vs. SW Louisiana, 1996 Fred Weary, 64 yards vs. SW Louisiana,

1996 Cameron Davis, 40 yards vs. Georgia

Southern, 1996 Anthone Lott, 27 yards vs. Tennessee,

Ben Hanks, 95 yards vs. Arkansas (SEC Championship Game), Dec. 2, 1995 Michael Gilmore, 59 yards vs. Georgia,

Ed Robinson, 48 yards vs. Vanderbilt,

Darren Mickell, 32 yards vs. Akron, 1990

Ivory Curry, 1980

# **Interception Return Touchdowns** (Since 1980)

Ahmad Black, 80 yards vs. Penn State (Outback Bowl), 2011

Jeremy Brown, 52 yards vs. Kentucky, 2010

Justin Trattou, 35 yards vs. USF, 2010 Janoris Jenkins, 67 yards vs. Miami Univ., 2010

Dustin Doe, 23 yards vs. Mississippi State, 2009

Brandon Spikes, 5 yards vs. Georgia,

Brandon Spikes, 41 yards vs. FIU, 2009 Brandon Spikes, 52 yards vs. LSU, 2008 Ahmad Black, 40 yards vs. Kentucky,

Brandon Spikes, 12 yards vs. South Carolina, 2008

Major Wright, 32 yards, vs. Hawaii,

Ahmad Black, 80 yards vs. Hawaii, 2008 Wondy Pierre-Louis, 25 yards vs. Georgia, 2007

Reggie Nelson, 70 yards vs. Alabama, 2006

Vernell Brown, 60 yards vs. Iowa (Outback Bowl), 2005

Keiwan Ratliff, 52 yards vs. Vanderbilt, Keiwan Ratliff, 44 yards vs. Arkansas,

Tre Orr, 73 yards vs. San Jose State, 2003 Guss Scott, 38 yards vs. San Jose State,

Guss Scott, 47 yards vs. Georgia, 2002 Byron Hardmon, 26 yards vs. Miami

(Fla.), 2002 Keiwan Ratliff, 62 yards vs. Kentucky, 2002

Andra Davis, 25 yards vs. Vanderbilt,

Travis Carroll, 24 yards vs. South Carolina, 2001

3-John Clifford vs. North Carolina State,

3-Bruce Bennett vs. Georgia, 1963 3-Joe Brodsky vs. Mississippi State, 1956

## YARDS RETURNED

**SEASON** 244-Joe Brodsky, 1956 (5 INT)

162-Joe Brodsky vs. Mississippi State, 1956

## **RETURNS FOR** TOUCHDOWNS

#### **CAREER**

4-Brandon Spikes, 2006-09

# **SEASON**

2-Brandon Spikes, 2009

2-Ahmad Black, 2008 2-Brandon Spikes, 2008

2-Keiwan Ratliff, 2003 2-Bennie Alexander, 1999

2-Jack Westbrook, 1959 2-Joe Brodsky, 1956

## **GAME**

2-Joe Brodsky vs. Mississippi State, 1956

Lito Sheppard, 19 yards vs. Tennessee,

Bennie Alexander, 42 yards vs. Alabama,

Bennie Alexander, 43 yards vs. Florida State, 1999

Tony George, 89 yards vs. Tennessee,

Teako Brown, 26 yards vs. SW Louisiana, 1996

Fred Weary, 65 yards vs. SW Louisiana, 1996

Anthone Lott, 88 yards vs. LSU, 1994 Darren Hambrick, 81 yards vs. Georgia,

James Bates, 9 yards vs. Georgia, 1994 Carlton Miles, 14 yards vs. San Jose State, 1991

Larry Kennedy, 44 yards vs. Tennessee, 1991

Darren Mickell, 14 yards vs. Oklahoma State, 1990

Tim Paulk, 36 yards vs. Georgia, 1990 Godfrey Myles, 52 yards vs. Kentucky,

1990 Tim Paulk, 50 yards vs. Memphis State, 1989

Mark Murray, 55 yards vs, Indiana State,

Richard Fain, 32 yards vs. LSU, 1988 Joey Nicoletto, 10 yards vs. Cal State,

Adrian White, 30 yards vs. Mississippi State, 1986

Bruce Vaughan, 33 yards vs. Furman, Sonny Gilliam, 30 yards vs. Ole Miss,

1981 Tim Golden, 10 yards vs. Georgia Tech, 1980

**LONGEST RETURNS** 100-Jackie Simpson vs. Mississippi State,

1955 100–Joe Brodsky vs. Mississippi State, 1956 89–Will Hill vs. Georgia, 2010

89-Tony George vs. Tennessee, 1997

88–Joe Haden vs. Georgia, 2008 88–Anthone Lott vs. LSU, 1994 87-Duke Warren vs. Stetson, 1935

84-Dick Kirk vs. Auburn, 1964 81-Darren Hambrick vs. Georgia, 1994 80-Ahmad Black vs. Penn State, 2010 80-Ahmad Black vs. Hawaii, 2008

#### 79-James Revels vs. Auburn, 1972 75-Walter Mayberry vs. Stetson, 1936 **AVERAGE YARDS**

PER RETURN

**CAREER** (Min. 10) 27.8–Ahmad Black, 2007-10 (13 INT) SEASON (Min. 5)

48.8-Joe Brodsky, 1956 (5 INT)

GAME (Min. 3) 54.0-Joe Brodsky vs. Mississippi State, 1956 (3 for 162)

# **Game Superlatives**

- # In records dating to 1974
- In records dating to 1976
- ^ In records dating to 1979
- @ In records dating to 1980

# FLORIDA

# **OFFENSE (Team)**

# TOP RUSHING YARDAGE

- 531 vs. Utah (1977
- 489 vs. Citadel (1953) 466 vs. New Mexico (1989)
- 454 vs. Vanderbilt (1975)
- 415 vs. Houston (1976)
- 404 vs. Duke (1975)
- 398 vs. Tulane (1967)
- 394 vs. The Citadel (2008)
- 394 vs. West Texas State (1982)
- 393 vs. Cincinnati (1984)

#### TOP PASSING YARDAGE

- 512 vs. SW Louisiana (1993)
- 507 vs. Mississippi State (2001) 506 vs. Northern Illinois (1995)
- 504 vs. LSU (2001)

- 494 vs. Mississippi State (2000) \*482 vs. Cincinnati (2010 Sugar) 471 vs. Northern Illinois (1991)
- 463 vs. Southern Mississippi (1994) 462 vs. Arkansas (1996)

- \*456 vs. Maryland (2002 Orange) 456 vs. Vanderbilt (1998)

#### TOP TOTAL OFFENSIVE **YARDAGE**

- 774 vs. West Texas State (1982)
- 708 vs. Central Michigan (1997)
- 705 vs. The Citadel (2008)
- 695 vs. Northern Illinois (1995)
- 663 vs. Troy (2009)
- \*659 vs. Cincinnati (2010 Sugar)
- \*659 vs. Maryland (2002 Orange)
- 658 vs. Georgia Southern (1996)
- 643 vs. UAB (2002)
- 642 vs. SW Louisiana (1993)

### MOST POINTS SCORED

- 144 vs. Florida Southern (1913)
- 82 vs. Central Michigan (1997)
- 78 vs. College of Charleston (1912)
- 77 vs. Rollins (1924)
- 73 vs. Kentucky (1994)
- 73 vs. Mercer (1928)
- 71 vs. Vanderbilt (2001)
- 71 vs. Sewanee (1928)
- 70 vs. Citadel (2008)
- 69 vs. Montana State (1988)

#### MOST POINTS SCORED (HALF)#

- 56 vs. Central Michigan (1997, 1st)
- 56 vs. New Mexico State (1994, 1st) 49 vs. Citadel (2008, 1st)
- 49 vs. Troy (2007, 1st)
- 49 vs. Kentucky (2005, 1st)
- 48 vs. Central Florida (1999, 1st)
- 45 vs. San Jose State (1991, 1st)
- 42 vs. Kentucky (2008, 1st)
- 42 vs. LSU (1996, 1st)
- 42 vs. South Carolina (1995, 1st)
- 42 vs. Kentucky (1994, 2nd)
- 42 vs. West Texas State (1982, 1st)
- 42 vs. Kentucky (2008, 1st)

#### 42 vs. Charleston Southern (2009, 1st)

- **MOST FIRST DOWNS#** 36 vs. Western Michigan (1999)
- 36 vs. LSU (1996)
- 35 vs. Mississippi State (2001)
- 35 vs. SW Louisiana (1993) 34 vs. Louisiana-Monroe (2001)
- 34 vs. New Mexico State (1994)
- 33 vs. Kentucky (1995) 33 vs. Akron (1990)
- 32 vs. Troy (2009)
- 32 vs. Central Michigan (1997)

- 32 vs. Auburn (1996)
- 32 vs. Mississippi State (1990) 32 vs. Kentucky (1990)

## MOST RUSHING ATTEMPTS^

- 67 vs. Ole Miss (1980)
- 63 vs. New Mexico (1989)
- 61 vs. USC (1983)
- \*59 vs. Penn State (1998 Citrus)
- 59 vs. Kent State (1986)
- 59 vs. Florida State (1983)
- 57 vs. Ole Miss (1981) 56 vs. Cincinnati (1984)
- 56 vs. Kentucky (1984)
- 56 vs. Kentucky (1983) 56 vs. Mississippi State (1982) 56 vs. Vanderbilt (1982)

#### FEWEST RUSHING ATTEMPTS^

- 14 vs. Alabama (2009 SEC Championship)
- 15 vs. Florida State (1993)
- 18 vs. Auburn (2001)
- 20 vs. South Carolina (2010)
- 20 vs. Florida State (2000)
- 20 vs. Miami (2000, Sugar Bowl)
- 20 vs. Alabama (1999 SEC Championship) 20 vs. Florida State (1998)
- 21 vs. Tennessee (2000)
- 21 vs. Alabama (1999)
- 21 vs. Syracuse (1991)

#### MOST RUSHING TOUCHDOWNS

- 8 vs. Montana State (1988)
- 8 vs. The Citadel (1953)
- 7 vs. Florida A&M (2003)
- 6 vs. Appalachian State (2010)
- 6 vs. The Citadel (2008)
- 6 vs. Kentucky (2000) 6 vs. Georgia Southern (1996)
- 6 vs. Auburn (1990)
- 6 vs. Cal State Fullerton (1987)
- 6 vs. West Texas State (1982)
- 6 vs. Vanderbilt (1962) 6 vs. Arkansas State (1958)

## MOST PASSING TOUCHDOWNS@

- 9 vs. Central Michigan (1997
- 8 vs. New Mexico State (1994)
- 7 vs. Kentucky (1998)
- 7 vs. Northern Illinois (1995)
- 7 vs. Georgia (1995)
- 7 vs. SW Louisiana (1993)
- 6 vs. South Carolina (2004)
- 6 vs. Vanderbilt (2001)
- 6 vs. LSU (2001)
- 6 vs. Mississippi State (2001)
- 6 vs. Arkansas (1997)
- 6 vs. Alabama (1996 SEC Championship)
- 6 vs. South Carolina (1995)
- 6 vs. Tennessee (1995)
- 6 vs. Kentucky (1994) 6 vs. Vanderbilt (1993)
- 6 vs. San Jose State (1991)

## MOST PASS ATTEMPTS+

- \*58 vs. Notre Dame (1992 Sugar)
- 57 vs. Mississippi State (2000) 57 vs. LSU (1997)
- 55 vs. Florida State (1999)
- 55 vs. Florida State (1992) 54 vs. Northern Illinois (1995)
- 54 vs. Florida State (1979)
- 53 vs. Tennessee (2001)
- 52 vs. Florida State (1993) 52 vs. Kentucky (1993)

## FEWEST PASS ATTEMPTS+

- 5 vs. Auburn (1989)
- 9 vs. Alabama (1979)
- 9 vs. Utah (1977)
- 10 vs. Ole Miss (1980) 11 vs. New Mexico (1989)
- 11 vs. Miami (1977)
- 11 vs. LSU (1977) 11 vs. Tennessee (1976)
- 12 vs. Georgia (1977)
- 12 vs. Tennessee (1977)

### MOST PASS COMPLETIONS+

- 36 vs. Georgia (2002)
- 34 vs. Tennessee (2001)
- 34 vs. Mississippi State (2000) 34 vs. Northern Illinois (1995)
- 34 vs. Southwestern Louisiana (1993)
- 33 vs. Louisiana-Monroe (2001)
- 33 vs. Georgia (1985) 32 vs. Vanderbilt (2005)
- 32 vs. LSU (1997)
- 32 vs. Louisville (1992)

## FEWEST PASS COMPLETIONS+

- 1 vs. Auburn (1989)
- 1 vs. Alabama (1979)
- 4 vs. Ole Miss (1980)
- 4 vs. Georgia Tech (1979) 4 vs. Tennessee (1977)
- 5 vs. New Mexico (1989)
- 5 vs. Florida State (1989) 5 vs. LSU (1978)
- 5 vs. Pittsburgh (1977) 5 vs. Utah (1977)
- 5 vs. Georgia (1977)

## MOST TOTAL PLAYS@

- 94 vs. Mississippi State (1990)
- 93 vs. Georgia (1992)
- 92 vs. Vanderbilt (1982)
- 89 vs. Kentucky (2002) 89 vs. Florida State (1990)
- 88 vs. Vanderbilt (2010)
- 86 vs. Mississippi (1986)
- \*85 vs. Michigan (2003 Outback) 84–Kentucky (2004)

#### 84-Ball State (2000) 84–Georgia Tech (1980)

- FEWEST TOTAL PLAYS@
- 44 vs. Alabama (1999 SEC Championship)
- 45 vs. Auburn (2006) 49 vs. Alabama (2009 SEC Championship)
- 49 vs. Kentucky (1986)
- 50 vs. Georgia (1987) 50 vs. Florida State (1987)
- 51 vs. Kentucky (1979)
- 52 vs. Alabama (1999) 54 vs. Tennessee (2008) 54 vs. Western Kentucky (2007, weather

# shortened)

#### **DEFENSE (Team)** FEWEST YARDS ALLOWED -

- RUSHING
- -56 vs. Arkansas (1997)
- -36 vs. NE Louisiana (1998)
- -28 vs. Auburn (1997)
- -22 vs. Mississippi (1994) -18 vs. Florida State (1969)
- -14 vs. Auburn (1990)
- -10 vs. LSU (1985)
- -11 vs. Tennessee (2006) - 7 vs. LSU (1999)

#### - 1 vs. Tulane (1965) FEWEST YARDS ALLOWED -

- PASSING
- -1 vs. Vanderbilt (1958)
- 0 vs. Georgia (1964) 0 vs. Georgia Tech (1956)
- 0 vs. Tulane (1968)
- 3 vs. Georgia Tech (1953) 3 vs. Kentucky (1956))
- 5 vs. Rice (1959) 5 vs. Miami (1956)

#### \*6 vs. Miami (Ohio) (1973 Tangerine) 6 vs. Mississippi State (1957) FEWEST YARDS ALLOWED -

- **TOTAL DEFENSE** 59 vs. Western Carolina (2006)
- 66 vs. Tulane (1961)
- 67 vs. Kentucky (1996) 71 vs. Citadel (1949)
- 72 vs. Vanderbilt (1958)

- 77 vs. Citadel (1952)
- \*82 vs. Ohio State (2007
- BCS Championship)
- 84 vs. Akron (1990) 89 vs. Arkansas State (1993)
- 97 vs. Richmond (1970)
- 100 vs. Mississippi State (1965)

#### FEWEST POINTS ALLOWED

#### 0-175 times, last vs. Western Carolina (2006) FEWEST POINTS ALLOWED

0-Many times, last vs. Appalachian State

#### (2010, 1st) FEWEST FIRST DOWNS

- ALLOWED#
- 4 vs. Western Carolina (2006)
- 4 vs. Miami (1974)
- 5 vs. Louisiana-Monroe (2001)
- 5 vs. Kentucky (1996) 7 vs. Tennessee (1998)
- 7 vs. Arkansas State (1993) 7 vs. Akron (1990)
- 7 vs. Tulsa (1987) 8 vs. Troy (2009)
- \*8 vs. Ohio State (2007 BCS National
- Championship)
- 8 vs. Auburn (1990)

#### 8 vs. Ole Miss (1989) 8 vs. Cal State Fullerton (1987)

- **MOST INTERCEPTIONS+**
- \*5 vs. Penn State (2011 Outback) 5 vs. Vanderbilt (2000)
- 4 vs. USF (2010)
- 4 vs. Miami (Ohio) (2010) 4 vs. Georgia (2009) 4 vs. South Carolina (2004)
- 4 vs. Vanderbilt (2003)
- 4 vs. LSU (2000) 4 vs. Tennessee (1996)
- 4 vs. Georgia (1994)
- 4 vs. Mississippi State (1988) 4 vs. Florida State (1985) 4 vs. Florida State (1983)

4 vs. West Texas State (1982)

4 vs. Georgia Tech (1980)

- 4 vs. Auburn (1986)
- 4 vs. South Carolina (2004) 4 vs. Vanderbilt (2003)

#### 4 vs. Kentucky (1978) 4 vs. Rice (1976)

# **SPECIAL TEAMS (Team)**

- MOST KICKOFF RETURN
- YARDS@
- \*268 vs. Nebraska (1996 Fiesta) 218 vs. Florida State (1992)
- 213 vs. South Carolina (2010) 193 vs. New Mexico (1989)
- 185 vs. Troy (2007) 166 vs. Tennessee (1990)

#### 161 vs. Alabama (2009 SEC Championship) 159 vs. Kentucky (1989)

- 154 vs. LSU (2010) 148 vs. Georgia (2010)
- MOST PUNT RETURN YARDS@
- 272 vs. Kentucky (1996) 184 vs. San Jose State (2003)
- 171 vs. Western Carolina (2006) 141 vs. Middle Tennessee (2000)
- 120 vs. Mississippi State 106 vs. Auburn (1990) 100 vs. South Carolina (1994)
- 98 vs. South Carolina (1997) 96 vs. Vanderbilt (2010) 95 vs. Alabama (1993)

#### 95 vs. Hawaii (2008) FEWEST PUNT RETURN YARDS@

- -11 vs. Miami (1986)
- -9 vs. Miami (1982)
- \*-8 vs. Nebraska (1996 Fiesta)

-4 vs. Mississippi State (1986) -4 vs. Indiana State (1983)

-3 vs. Miami (1987)

-2 vs. Vanderbilt (2005)

-2 vs. Alabama (2005) -2 vs. Georgia (1989)

-2 vs. Florida State (1982)

#### HIGHEST PUNTING AVERAGE# (1979 records not available)

76.0 vs. Vanderbilt (1992)

62.3 vs. Alabama (2010)

58.0 vs. Georgia Southern (1996) 58.0 vs. Vanderbilt (1983)

57.0 vs. Tennessee (2008) 56.0 vs. Kentucky (2010)

55.0 vs. South Carolina (1994)

54.0 vs. Mississippi State (1993)

54.0 vs. Tennessee (1991) 53.3 vs. Ole Miss (1994)

## **MISCELLANEOUS (Team)**

#### **MOST FUMBLES#**

8 vs. Miami (Ohio) (2010)

8 vs. Mississippi State (197)

7 vs. West Texas State (1982) 7 vs. Florida State (1974)

6 vs. 10 teams, last Troy (2009)

#### **MOST FUMBLES LOST#**

6 vs. Mississippi State (1977

5 vs. Mississippi State (1979) 4 vs. Arkansas (2009)

4 vs. Tennessee (1998) 4 vs. Kentucky (1988)

4 vs. Miami (1986)

4 vs. Rice (1977 4 vs. Pittsburgh (1977)

4 vs. Texas A&M (1976 Sun Bowl)

4 vs. Southern Methodist (1975)

#### **MOST PENALTIES COMMITTED#**

17 vs. Vanderbilt (1996)

16 vs. Tennessee (1991)

15 vs. Mississippi State (2001) 15 vs. Florida State (1999)

15 vs. Arkansas (1997)

15 vs. Louisiana Tech (1989)

14 vs. 12 teams, last Ole Miss (2007)

#### **FEWEST PENALTIES** COMMITTED#

1 vs. Florida State (1977)

1 vs. Miami (1977)

2 vs. 17 teams, last LSU (2007)

#### **MOST PENALTY YARDS#**

152 vs. Kentucky (1987)

147 vs. Vanderbilt (1996)

144 vs. South Carolina (1996)

136 vs. Temple (1987)

135 vs. Arkansas (1997)

134 vs. Miami (2002)

134 vs. Florida State (1989)

130 vs. LSU (1998)

127 vs. Ole Miss (2007)

127 vs. Mississippi State (1993) 127 vs. Tennessee (1991)

### FEWEST PENALTY YARDS#

5 vs. Florida State (1977)

8 vs. LSU (2007)

10 vs. Alabama (1994)

10 vs. Alabama (1978) 10 vs. Kentucky (1977)

10 vs. Georgia (1975) 10 vs. Maryland (1974)

10 vs. Miami (1974) 13 vs. East Carolina (1983)

15 vs. Florida State (1993)

15 vs. Vanderbilt (1982)

15 vs. Miami (1977)

15 vs. Mississippi State (1977)

# Opponent **OFFENSE (Team)**

#### TOP RUSHING YARDAGE

\*524-Nebraska (1996 Fiesta)

453-Alabama (1979)

14:

432-Georgia (1976)

427-Alabama (1950) 395–Georgia (1982) 385–LSU (1977)

368–Mississippi State (1975) 367–Alabama (1948) 363–Alabama (1971)

\*356-Arkansas (1982 Bluebonnet)

#### TOP PASSING YARDAGE

492-Tennessee (1996)

446-Florida State (1993)

422-Auburn (1970)

421-Florida State (1994)

421-California (1980)

418-Florida State (1970) 415-Kentucky (2007)

406-Kentucky (1998)

405-Western Michigan (1999) 405-Mississippi State (1993)

#### TOP TOTAL OFFENSIVE YARDAGE

\*629–Nebraska (1996 Fiesta)

593-Georgia (1942)

583-Alabama (1950)

578–Florida State (1977)

566-Auburn (1970)

566-Florida State (1993)

556-Auburn (1971)

551–Tennessee (1984) 543-Tennessee (1970)

536-Mississippi State (1993)

#### MOST POINTS SCORED

\*62-Nebraska (1996 Fiesta)

52-Florida State (1987)

47-Mississippi State (2000)

45-Florida State (1992)

45–Tennessee (1990)

45-Florida State (1990)

45-Georgia Tech (1980)

44-Georgia (1982)

42-Georgia (2007) 42-Vanderbilt (2005)

### MOST POINTS SCORED (HALF)\*

38-Florida State (1992, 1st)

38-Tennessee (1990, 2nd)

\*35-Nebraska, Bowl (1996 Fiesta, 1st)

\*32-Notre Dame, Bowl (1992 Sugar, 2nd)

31-Mississippi State (2000, 2nd)

30-Tennessee (1995, 1st)

## **MOST FIRST DOWNS\***

30-Florida State (1993)

30-Georgia (1993) 30-LSU (1977)

29-Kentucky (2007) 29-LSU (2004)

29-Tennessee (1984)

\*28-Michigan (2008 Capital One)

\*28-Miami (2001 Sugar)

28-Tennessee (1991)

28-Georgia (1976)

28-Florida State (1976)

## MOST RUSHING ATTEMPTS^

78-Georgia (1982) 71-Alabama (1979)

\*68–Nebraska (1996 Fiesta)

66-Georgia (1987)

65-Georgia Southern (1996) 65-Mississippi State (1987)

59–Georgia (1981)

59-LSU (1980) 59-Auburn (1980)

58-Tennessee (1992)

58-Furman (1981)

## FEWEST RUSHING ATTEMPTS^

5-Syracuse (1984)

10-Tennessee (1984) 11-Mississippi State (1984)

13-Vanderbilt (1983)

14-Georgia (1993) 16-Georgia (1994)

18-Florida State (2006)

18-Kentucky (1998)

18-Tennessee (1996) 20-Tennessee (1997) \*20-Iowa (2006 Outback)

#### MOST RUSHING TOUCHDOWNS

\*6-Nebraska (1996 Fiesta)

5-Georgia (1997)

5-Florida State (1992)

5-Georgia (1982)

4-South Carolina (2010)

4-South Carolina (2005)

4-Kentucky (2005)

\*4-Michigan (2003 Outback) 4-Mississippi State (2000)

4-Florida State (1990)

4-Auburn (1983)

#### MOST PASSING TOUCHDOWNS@

5-Kentucky (2007)

5-Tennessee (1993)

4-Vanderbilt (2005) 4-Tennessee (1996)

4-Florida State (1993) 4-Florida State (1988)

MOST PASS ATTEMPTS+

65-Tennessee (1996)

65-Georgia (1993)

63-West Texas State (1982) 61-Kentucky (1998)

60-Kentucky (2000)

60-Kentucky (1997)

56-Tennessee (1991) \*55-Iowa (2006 Outback)

55-UCF (1999)

53-Florida State (1994) 53-Florida State (1993)

#### 53-California (1980) FEWEST PASS ATTEMPTS+

4-Ohio (2002)

7-Tulsa (1979)

7-Alabama (1979) 8-Arkansas State (1993)

8-Georgia (1985) 8-Kentucky (1979)

9-Mississippi State (2010)

9-Tennessee (1992) 9-Georgia (1979)

### 10-Auburn (1983)

MOST PASS COMPLETIONS+ 43-California (1980)

40-Kentucky (1998) 40-Florida State (1994)

38-Florida State (1993)

37-Tennessee (1996) 36-Kentucky (1999)

36-Georgia (1993)

35-Kentucky (2007) 35-Kentucky (2000)

#### 34-UCF (1999)

34-Kentucky (1997) FEWEST PASS COMPLETIONS+

2-Ohio (2002)

2-Auburn (1981)

2-Alabama (1979)

2-Georgia (1977) 3-Arkansas State (1993)

3-Tennessee (1992)

3-Georgia (1985)

3-Mississippi State (1981) 3-Mississippi State (1979)

4 – Mississippi State (2010) \*4-Ohio State (2007 BCS National

Championship)

4–Georgia (1987

4-Georgia (1986) 4-Georgia (1982)

#### 4-Tulsa (1979) 4-Auburn (1978)

MOST TOTAL PLAYS@

94-Kentucky (1981) 90-LSU (1984)

90-Georgia (1982) 89-Kentucky (2000)

88-Florida State (1993) 86-Kentucky (1997)

\*86-Michigan (2008 Capital One) 85-Kentucky (2007)

85-Georgia (2000) 85–Tennessee (1991)

85-West Texas State (1985)

#### FEWEST TOTAL PLAYS@

\*37-Ohio State (2007 BCS National

Championship)

40-Western Carolina (2006)

47-Louisiana-Monroe (2001)

47–Mississippi State (1990) 47–LSU (2009)

49-Arkansas State (1993)

50-Syracuse (1984)

51-Tennessee (2009)

51-Mississippi (1989) 51-Georgia (1984)

# **DEFENSE (Team)**

# FEWEST YARDS ALLOWED -

**RUSHING** 

-78-Mississippi State (2000) -36-Auburn (2001)

-33-Florida State (1993)

\*-30-West Virginia (1981 Peach) \*–28–Nebraska (1996 Fiesta)

-17-Syracuse (1991)

-15-SMU (1972) -13-Tennessee (1998)

-13-1ennessee (1998) -10-Mississippi State (1981) -10-Mississippi (1946) - 9-Georgia Tech (1963) - 8-Kentucky (1950)

#### \*- 2-Missouri (1966 Sugar) FEWEST YARDS ALLOWED -

**PASSING** 

0–Mississippi State (1958) 0–Furman (1947)

1-Georgia Tech (1953)

2-Auburn (1955) 3-Mississippi State (1955) 5-Miami (1956) 6-Auburn (1989)

#### 7-Alabama (1979) 10-Kentucky (1951)

FEWEST YARDS ALLOWED -TOTAL DEFENSE

32-Georgia Tech (1963) 60-Vanderbilt (1946) 66-Alabama (1979)

76-Georgia Tech (1953) 83-Auburn (1957)

93-Mississippi State (1956) 94-Georgia Tech (1962)

# 95–Mississippi (1947) 101–Kentucky (1950)

94-Mississippi State (1958)

FEWEST POINTS ALLOWED

0-105 times, last Auburn (1988) FEWEST POINTS ALLOWED

#### (HALF) 0-37 times, last Florida State (2010, 2nd) **FEWEST FIRST DOWNS**

ALLOWED#

3-Alabama (1979) 6-Alabama (1999 SEC Championship)

6-Miami (1975) 7-Auburn (1988)

7-Kentucky (1979)

8-Alabama (1978) 9-Georgia (1988) 9-Kentucky (1986)

## 9–Mississippi State (1981) 9–Pittsburgh (1977) 9-Kentucky (1976)

MOST INTERCEPTIONS+

7-Kentucky (1993) 7–Miami (1978) 5-Auburn (1994)

5-Mississippi State (1992)

5-LSU (1986)

#### 5-Tennessee (1990)

5-Florida State (1979)

### **SPECIAL TEAM (Team)**

#### MOST KICKOFF RETURN YARDS@

- 260-Tennessee (2007)
- 236-Southern Miss (1994)
- 232-Citadel (2008)
- 231-Akron (1990)
- 221-Miami (2003)
- \*226-Cincinnati (2010 Sugar)
- 215-Florida State (2003)
- 213-New Mexico State (1994)
- 209-Florida State (1992)
- 202-Kentucky (1994)

#### MOST PUNT RETURN YARDS@

- 123–LSU (2003) 105–Florida State (1985)
- 92–Kentucky (2002) \*82–Miami (2001 Sugar)
- \*81-Miami (2004 Peach)
- 77-Auburn (1985)
- 74-South Carolina (2003)
- 74–Tennessee (1992) 74–Florida State (1991)
- 73-Mississippi State (2004)

#### FEWEST PUNT RETURN YARDS@

- -10-LSU (2006)
- -8-LSU (1986)
- -7-Florida State
- -5-Arkansas (2004)
- -4-Arkansas (2006 SEC Championship)
- -3-Mississippi State (2005)
- -3-Tennessee (1984)
- -3-Florida State (1980)
- -2-Vanderbilt (2005)
- -2-Alabama (2005)
- -2-Hawaii (2008)

#### HIGHEST PUNTING AVERAGE@ 1979 records not available

- 55.3-Mississippi State (2004)
- 54.8–Florida State (1981) 53.3–Duke (1975)
- 52.7–Tennessee (1996) 52.5–Georgia (2009)
- 52.4-Auburn (1993)
- 51.7–Vanderbilt (2005)
- 51.5–Georgia (2004) 50.3–Florida State (1991)
- 50.0-Georgia (1985)

## **MISCELLANEOUS (Team)**

#### MOST FUMBLES#

- 11–Pittsburgh (1977) 8–Vanderbilt (2010)
- 8-Tennessee (2002)
- 8-Florida State (1984)
- 8–Georgia (1977) 8–Southern Methodist (1975)
- 7–Vanderbilt (1993)
- 7–West Texas State (1982) 7–Auburn (1980)
- 7-Florida State (1975)
- 7-Miami (1974)

#### **MOST FUMBLES LOST#**

- 6-Vanderbilt (1993)
- 6-Pittsburgh (1977) 5-Auburn (1981)
- 5-LSU (1980)
- 5-Georgia (1977)
- 5-Mississippi State (1975)
- 4-Middle Tennessee (2000)
- 4-Tennessee (1995)
- 4-SW Louisiana (1985)
- 4-Miami (1983) 4-California (1980)
- 4-Rice (1977)
- 4-Florida State (1975)

#### MOST PENALTIES COMMITTED#

- 16-Miami (2003)
- 16-Florida State (1998)
- 15-Auburn (2002) 15-Tennessee (1999)
- 15-Florida State (1986) 14-Miami (2002)
- 14–Mississippi State (2001) 14–Miami (1984)
- 13-LSU (2006)
- 13–LSU (1996)

- 13-Ole Miss (1994)
- 13-San Jose State (1991)
- 13–Temple (1987)

# **FEWEST PENALTIES**

- COMMITTED#
- 0-The Citadel (2008)
- 1-12 times, last Vanderbilt (2010)

#### MOST PENALTY YARDS#

- 143-Florida State (1996)
- 134-Miami (2003)
- 134-Miami (2002) 127-Florida State (1998)
- 118 Florida State (2008)
- 118-Arkansas (2003) 116-Florida State (1984)
- 114-Ole Miss (1994)
- 112-Tennessee (1999)
- 111-Florida State (1992) 111-Temple (1987)

#### FEWEST PENALTY YARDS#

- 0-The Citadel (2008)
- 5-Vanderbilt (2010)
- 5-Alabama (2009 SEC Championship)
- 5–Kentucky (2005)
- \*5-Penn State (1998 Citrus)
- 5-Georgia (1983)
- 5–Auburn (1981)
- 5-Georgia (1977)
- 8–Houston (1976) 10-Louisiana-Monroe (2001)
- 10-Kentucky (1999)
- 10-Tennessee (1990)
- 10-Army (1978)

# Opponent

#### **RUSHING YARDS**

- 238-Herschel Walker, Georgia (1980)
- 228–Travis Stephens, Tennessee (2001) 219–Herschel Walker, Georgia (1982)
- 212-Marcus Lattimore, South Carolina
- 204-Willis McGahee, Miami (2002)
- 204-Steve Jones, Duke (1971)
- \*199-Tommie Frazier, Nebraska (1996 Fiesta) 198–Kevin McLee, Georgia (1976)
- 196–Bo Jackson, Auburn (1983) 192–Herschel Walker, Georgia (1981)
- 188-Knowshon Moreno, Georgia (2007)

## **PASSING YARDS**

- 492–Peyton Manning, Tennessee (1996) 446–Charlie Ward, Florida State (1993) 421-Danny Kanell, Florida State (1994)
- 421-Rich Campbell California (1980)
- 415-Andre' Woodson, Kentucky (2007) 406-Tim Couch, Kentucky (1998)
- 405-Tim Lester, Western Michigan (1999)
- 405-Todd Jordan, Mississippi State (1993)
- 394-Victor McGee, West Texas State (1982)
- 392-Andy Kelly, Tennessee (1991)

#### **TOTAL OFFENSE**

- \*524-Chad Henne, Michigan
- (2008 Capital One)
- 475–Peyton Manning, Tennessee (1996) 475–Charlie Ward, Florida State (1993)
- 427-Danny Kanell, Florida State (1994)
- 419–Eric Zeier, Georgia (1993) 411–Victor McGee, West Texas State (1982) 403–Charlie Ward, Florida State (1992)
- 398-Tim Couch, Kentucky (1998)
- 398-Quincy Carter, Georgia (1998) 395-Todd Jordan, Mississipi State (1993)

- **RECEIVING YARDS** 208–Danny Knight, Mississippi State (1982) 206–Craig Yeast, Kentucky (1998)
- 196-David Houser, Rice (1976)
- 187-Marvin Minnis, Florida State (2000) 181-Chauncey Stovall, Florida State (2004)
- 172-Lawrence Dawsey, Florida State (1990)
- 170-Charles Lee, UCF (1999) 166-Steve Neal, Western Michigan (1999)
- 164-Kevin Beard, Miami (2003)
- 161-Peerless Price, Tennessee (1996)

# **Opponent INNGEST PLAYS**

#### RUSHING

- 99–Kelsey Finch, Tennessee (1977) 89–Tim Worley, Georgia (1985)
- 87-Billy Jackson, Alabama (1978)
- 80-Bo Jackson, Auburn (1983)
- 77-Freddie Milons, Alabama (1999 SEC)
- 77-Marcus Rhoden, Mississippi State (1964)
- 76-Jerious Norwood, Mississippi State (2005)
- 76-Keith Henderson, Georgia (1985)
- \*75-Tommie Frazier, Nebraska (1996 Fiesta)
- 74-Willie McClendon, Georgia (1977)

- 97-Tim Couch (Kentucky) to Craig Yeast (1998)
- 94-Freddie Kitchens (Alabama) to
- Michael Vaughn (1996) 93–Buck Belue (Georgia) to Lindsay Scott (1980)
- 87–Brodie Croyle (Alabama) to Tyrone
- Prothro (2005) 87–Tommy Pharr (Mississippi State) to Eric Hogatt (1969) 86–Jevon Snead (Ole Miss) to Shay Hodge
- (2008) 84-Matt Stafford (Georgia) to M. Massaquoi
- (2007) 80-John Bond (Mississippi State) to Danny
- Knight (1982) 80-Larry McCrimmon (Kentucky) to Felix
- Wilson (1978) 80-Richard Appleby (Georgia) to
- Gene Washington (1975) 80–Pat Sullivan (Auburn) to Terry Beasley

#### KICKOFF RETURNS

- 100-Derek Abney, Kentucky (2002)
- 100-Craig Yeast, Kentucky (1998)
- 99-J.W. Brodnax, LSU (1957) 98–Curtis Martin, Air Force (1968)
- 97-Devin Hester, Miami (2003)
- 96–Kentucky (John Bolden 11 yds., lateral
- to Phil Logan 85 yds), 1989 95–Kirby Dar Dar, Syracuse (1991)
- 93-Ted Ginn, Jr., Ohio State (2006)
- 93-John Bahen, Miami (1961)
- 91-Dale Carter, Tennessee (1990) 90-Boo Williams, South Carolina (1997)

## **PUNT RETURNS**

- 89-James Owens, Auburn (1970)
- 80–Skyler Green, LSU (2003) 80–Harold Perry, SMU (1978)
- 73–Jonathan Lowe, Mississippi State (2004) 68–Kris Silverthorn, SMU (1972) 65–Brandon Smith, Vanderbilt (2002)

- 63-Lionel James, Auburn (1982) 63-Scott Woerner, Georgia (1978) 59-Ronnie Barber, LSU (1975) 59-Jake Scott, Georgia (1968)

#### FIELD GOALS

- \*62-Tony Franklin, Texas A &M (1977 Sun)
- 60–Gary Cismesia, Florida State (2007)
- \*55-Scott Bentley, Florida State (1997 Sugar)
- 55-Dan Miller, Miami (1981) -Sebastian Janikowski, Florida State
- (1999)
- 53-Todd Sievers, Miami (2002)
- 53-Derek Schmidt, Florida State (1987) -seven times, most recent: Xavier Beitia,
- Florida State (2004) \*-indicates bowl game

# Florida Opening Day Superlatives

**LONGEST ACTIVE OPENING-DAY WINNING STREAKS** 25 . . . . . Nebraska 21 . . . . . . Florida

14 . . . . . . Wisconsin

# 13 . . . . . USC

- **UF OPENING DAY HIGHS (Since 1982)**

- 2nd Quarter Points . . . . . . . . 28 vs. 5 teams, last Charleston Southern (2009)
- 1st Half Points
   .56 vs. New Mexico (1994)

   3rd Quarter Points
   .28 vs. Hawaii (2008)

   4th Quarter Points
   .35 vs. Montana State (1988)

- Net Yards Passing430 vs. Marshall (2001)Passes Attempted50 vs. Ball State (2000)Passes Completed31 vs. New Mexico (1994)
- Total Offensive Plays . . . . . . . . . . . . . . . . . . 87 vs. 3 teams, last Western Michigan (1999)
- Fumbles . . . . . . . . . . . . . 8 vs. Miami (Ohio) (2010)
- Punts
   6 vs. 4 teams, last Southern Miss (1997)

   Punting Yards
   264 vs. Miami (1983)

   Punting Average
   53.0 vs. Hawaii (2008)
- Kickoff Return Yards . . . . . . . . . . . . . . . . . 29 vs. 2 teams, last Miami (Ohio) (2010) Interceptions . . . . . . . . . . . . . . . . 4 vs. 2 teams, last Miami (Ohio) (2010) Interception Return Yards . . . . . 114 vs. SW Louisiana (1996) Time of Possession...........36:01 vs. Ole Miss (1989)
- Third-Down Conversions . . . . 72.7% vs. Georgia (1986) Fourth-Down Conversions . . . . 100% vs. 7 teams, last Hawaii (2008)

# **Record Holders**

# Individual Record Holders

### SEC

- **YARDS PER PLAY (CAREER):** Danny Wuerffel, 7.75 ypp (1,355 for 10,500), 1993-96
- **YARDS PER PLAY (SEASON):** Rex Grossman, 9.10 ypp (429 for 3,904), 2001
- MOST TDS RESPONSIBLE FOR (GAME): Several with 7, including Terry Dean vs. New Mexico State (1994), Danny Wuerffel vs. Tennessee (1995), Doug Johnson vs. Central Michigan (1997), Tim Tebow vs. South Carolina (2007)
- **MOST TDs RESPONSIBLE FOR (SEASON):** Tim Tebow, 55 (32 passing, 23 rushing), 2007
- MOST TDs RESPONSIBLE FOR (CAREER): Tim Tebow, 145 (88 passing, 57 rushing), 2006-09
- TOTAL OFFENSIVE YARDS GAINED (CAREER): Tim Tebow, 12,232 (9,285 passing, 2,947 rushing), 2006-09
- YARDS GAINED (SEASON): Tim Tebow, 4,181 (3,286 passing, 895 rushing), 2007
- PASSING COMPLETIONS (CAREER): Chris Leak, 895, 2003-06
- COMPLETION PERCENTAGE (GAME, MIN. OF 30 COMP.): Tim Tebow, 88.6 (31 of 35) vs. Cincinnati, 2009
- **PASSING EFFIENCY (CAREER, MIN. OF 300 COMP.):** Tim Tebow, 170.79 (448 of 681), 2006-09
- TD PASSES (GAME): Terry Dean (7 vs. New Mexico State in 1994), Doug Johnson (7 vs. Central Michigan in 1997)
- TD PASSES (CAREER): Danny Wuerffel, 114, 1993-96
- INTERCEPTIONS THROWN (GAME): John Reaves, 9 vs. Auburn, 1969
- LOWEST RATIO OF ATTEMPTS/INTERCEPTIONS (CAREER, MIN. 200 ATT.): Tim Tebow, 1:62.2 (16 in 995), 2006-09
- **LONGEST TD PASS:** Cris Collinsworth to Derrick Gaffney for 99 yards vs. Rice, 1977
- AVERAGE YARDS PER RUSH (GAME, MIN. OF 30 RUSHES): Emmitt Smith, 10.2 ypc (316 yds on 31 carries vs. New Mexico in 1989)
- MOST RUSHING TDs (SEASON): Tim Tebow, 23, 2007
- MOST RUSHING TDs (CAREER): Tim Tebow, 57, 2006-09
- MOST RUSHING YARDS BY A QUARTERBACK (CAREER): Tim Tebow, 2,947, 2006-09
- MOST RUSHING TDs BY A QUARTERBACK (SEASON): Tim Tebow, 23, 2007
- **TD RECEPTIONS (CAREER):** Chris Doering, 31, 1992-95
- **TD CATCHES (SEASON):** Reidel Anthony, 18 (12 games), 1996

- **FG% (CAREER, MIN. 25 MADE):** Bobby Raymond, .877 (43 of 49), 1982-84
- PATs ATTEMPTED (SEASON): Jonathan Phillips, 79, 2008
- PATs MADE (SEASON): Jonathan Phillips, 78, 2008
- TOTAL POINTS SCORED BY KICKING (GAME):
  Bobby Raymond, 23 (6 FG, 5 PAT) vs. Florida State,
  1983
- LONGEST FIELD GOAL: Chris Perkins, 60 yards vs. Tulane in 1984 (one of 3 players in SEC history tied with 60-yarder)
- **KICK RETURNS (CAREER):** Brandon James, 229 (117 PR, 112 KR), 2006-09
- **KICK RETURN YARDS (CAREER):** Brandon James, 4,089 (112 for 2718 KO / 117 for 1,271 PR), 2006-09
- YARDS PER KICK RETURN (CAREER, MIN. 100 ATT.): Brandon James, 21.35 (229 ret. for 4,089 yds.), 2006-09
- KICKOFF RETURN YARDS (CAREER): Brandon James, 2,718 (112 ret.), 2006-09
- KICKOFF RETURNS (CAREER): Brandon James, 112, 2006-09
- KICKOFF YARDS PER RETURN (CAREER, MIN. 100 ATT.): Brandon James, 24.3, 2006-09
- PUNT RETURN AVERAGE (SEASON, MIN. OF 10): Hal Griffin, 26.7 (10 ret.), 1947
- LONGEST KICKOFF RETURN: Several for 100 yards, including Pat Reen vs. Miami (1940), Jack Jackson vs. Mississippi State (1993) and Bo Carroll vs. LSU (1999)
- INTERCEPTIONS RETURN YARDS (GAME): 162, Joe Brodsky (3 int) vs. Mississippi State, 1956
- **INTERCEPTIONS RETURNS FOR TDS (GAME):** Joe Brodsky, 2 vs. Mississippi State, 1956
- YARDS PER INTERCEPTION RETURN (GAME, MIN. 3): Joe Brodsky, 54.0 vs. Mississippi State, 1956
- YARDS PER INTERCEPTION RETURN (SEASON, MIN. 5): Joe Brodsky, 48.8 (5 for 244), 1956
- LONGEST INTERCEPTION RETURN: Several for 100 yards, including Jackie Simpson vs. Mississippi State (1955), Joe Brodsky vs. Mississippi State (1956) and Charlie Britt vs. Georgia (1959)

#### NATIONAL

- HIGHEST AVERAGE GAIN PER PLAY (SEASON) (MIN. 3,000 YARDS): 9.1–Rex Grossman, 2001 (429 for 3,904)
- EARLIEST GAME A FRESHMAN REACHED 1,000 YARDS (SEASON): 7th, Emmitt Smith, 1987 (1,011 vs. Temple, Oct. 17)
- MOST TD PASSES (HALF): 7, several including, Terry Dean vs. New Mexico State, 1994 and Doug Johnson vs. Central Michigan, 1997
- MOST TD PASSES IN COMBINED FRESHMAN AND SOPH. SEASONS: 55, Rex Grossman, 2000-01

- MOST TD PASSES IN FIRST GAME OF CAREER: 5, John Reaves vs. Houston, 1969
- MOST TD CATCHES BY A FRESHMAN (SEASON): 14, Jabar Gaffney, 2000
- TWO PLAYERS, SAME TEAM, EACH GAINING 1,000 RECEIVING YARDS (SEASON): Several duos, including UF's Reidel Anthony (1,045) and Ike Hilliard (1,008) in 1996 and Jabar Gaffney (1,191) and Reche Caldwell (1,059) in 2001

#### MOST TDs SCORED ON PUNT RETURNS

(GAME): 2, several times, including Jacquez Green vs. Kentucky, 1996 (66 and 79 yds on back-to-back returns in 3rd quarter)

- HIGHEST PERCENTAGE OF FIELD GOALS MADE (CAREER, MIN. 45 ATTS.): Bobby Raymond, Florida, 1983-84 (43 of 49 for .877)
- HIGHEST PERCENTAGE OF FIELD GOALS MADE UNDER 40 YARDS (SEASON, MIN. OF 16 MADE): Several, including Bobby Raymond, 1984 (18 of 18)
- HIGHEST PERCENTAGE OF FIELD GOALS MADE, UNDER 40 YARDS (CAREER, MIN. OF 30 MADE): 97%, Bobby Raymond (32 of 33), 1983-84

# **Current Team Record Holders**

## SEC

**TD PASSES (GAME)** – 9, vs. Central Michigan, 1997

**TD PASSES (SEASON)** – 48, 1995

MOST CONSECUTIVE EXTRA POINTS MADE (SEASON) – 71 of 71, 1995

**MOST PLAYS (SEASON) –** 982, 2002

TOTAL OFFENSE (SEASON) - 6,413, 1995

**AVERAGE YARDS PER GAME (SEASON)** – 534.4, 1995

**YARDS PER PLAY (SEASON)** – 7.40, 1995

TOTAL FIRST DOWNS (SEASON) - 327, 1995

MOST PUNT RETURN YARDS (GAME) – 272 vs. Kentucky, 1996

**MOST POINTS (SEASON)** – 611, 2008 (14 games) \*

MOST POINTS PER GAME (SEASON) – 46.6, 1996

MOST TOUCHDOWNS (SEASON) – 82, 2008 (14 games) \*\*

\*First SEC team to score 600 points in a season
\*\*First SEC team to score 80 TDs in a season

#### NATIONAL

- MOST CONSECUTIVE GAMES SCORING A TD ON A PASS – 62 (from Oct. 1, 1992 – Oct. 4, 1997)
- HIGHEST AVERAGE GAIN PER PASS COMPLETION (SEASON, MIN. 225 COMPLETIONS) – 17.1, 1996 (234 for 4,007 yards)
- MOST PASSES HAD INTERCEPTED BY A WINNING TEAM – 7, vs. Kentucky in 1993, won 24-20

# **UF Stat Champions**

# **SEC Stat Champions TEAM**

#### **SCORING OFFENSE** 1952 – 29.0 ppg

1984 – 31.0 ppg 1991 - 32.8 ppg 1994 - 43.4 ppg 1995 – 44.5 ppg 1996 - 46.6 ppg 1997 – 37.2 ppg 2000 – 37.3 ppg 2001 - 43.8 ppg 2007 – 43.1 ppg 2008 – 43.6 ppg

#### **SCORING DEFENSE**

1984 – 15.5 ppg 1998 – 14.1 ppg 2001 – 14.1 ppg 2008 – 12.9 ppg

#### **RUSHING OFFENSE**

1975 – 302.4 ypg 2008 - 231.1 ypg

#### **RUSHING DEFENSE**

1965 - 88.4 ypg 1984 – 121.5 ypg 1989 – 88.6 ypg 1990 – 85.6 ypg 1991 – 100.3 ypg 1994 – 84.6 ypg 1997 – 70.7 ypg 1998 - 90.7 ypg2006 – 72.5 ypg 2007 – 99.3 ypg

#### **PASSING OFFENSE**

1965 - 203.3 ypg 1966 - 224.2 ypg 1967 – 195.4 ypg 1969 – 301.6 ypg 1976 - 162.1 ypg 1985 – 265.8 ypg 1990 – 290.6 ypg 1991 – 308.5 ypg 1992 - 286.7 ypg 1993 – 339.3 ypg 1995 - 360.8 ypg 1996 – 333.9 ypg 2001 – 405.2 ypg 2002 - 270.7 ypg 2004 - 271.1 ypg

### PASSING DEFENSE

1955 – 42.0 ypg 1964 - 64.0 ypg 1973 – 85.3 ypg 1983 – 151.2 ypg 1987 – 137.5 ypg 1988 – 123.6 ypg 2009 – 151.5 ypg

#### PASSING EFFICIENCY

2001 - 170.1 rating 2007 – 170.2 rating 2008 - 170.7 rating 2009 - 167.3 rating

#### PASSING DEFENSE EFFICIENCY

1997 - 100.85 rating 1998 - 100.45 rating 2001 - 100.1 rating 2008 - 96.7 rating

#### **TOTAL OFFENSE**

1965 - 337.6 ypg 1966 – 361.1 ypg 1967 – 367.3 ypg 1969 - 434.8 ypg 1975 – 405.5 ypg 1976 – 400.0 ypg 1990 – 452.6 ypg 1995 – 534.4 ypg 1996 – 503.9 ypg 2001 - 527.6 ypg 2002 – 406.9 ypg 2004 – 426.9 ypg 2007 – 462.0 ypg 2008 – 445.1 ypg 2009 - 442.4 ypg

#### **TOTAL DEFENSE**

1965 – 201.7 ypg 1973 – 202.1 ypg 1981 – 256.9 ypg 1984 – 302.3 ypg 1985 – 282.8 ypg 1987 – 268.7 ypg 1989 – 241.9 ypg 1998 – 286.6 ypg 2001 – 290.2 ypg

#### **TURNOVER MARGIN**

2008 - +1.57 turnovers per game

#### **FIRST DOWNS**

2006 - 285 2008 - 306

#### 3RD DOWN CONVERSIONS

2008 - 51.6% (83 of 161) 2009 - 49.2% (87 of 177)

#### **PUNTING**

2008 - 43.4 yards per punt

#### **KICKOFF RETURNS**

2010 - 26.3 yards per return

#### FIELD GOALS

2008 - 92.3% (12 of 13)

#### **OPPONENT 4TH DOWN CONVERSIONS**

2008 - 33.3% (8 of 24)

#### **RED ZONE DEFENSE**

2008 - 69.2% (27 of 39: 18TDs, 9 FGs)

#### **ON-SIDE KICKS ALLOWED**

2008 - 0 of 3 attempts 2009 - 0 of 0 attempts 2010 - 0 of 0 attempts

#### **INDIVIDUAL RUSHING**

(Beginning in 1970, ranked on yards per game)

1962 – Larry Dupree, 604 yds 1966 - Larry Smith, 742 yds 1975 - Jimmy DuBose, 1307 yds (118.8 ypg)

1987 – Emmitt Smith, 1341 yds (121.9 ypg) 1989 – Emmitt Smith, 1599 yds (145.4 ypg)

1991 – Errict Rhett, 1109 yds (100.8 ypg)

2004 - Ciatrick Fason, 1267 yards

#### **PASSING**

(Beginning in 1967, ranked on efficiency rating)

1965 - Steve Spurrier, 1,893 yds 1966 - Steve Spurrier, 2,012 yds 1976 - Jimmy Fisher, 155.36 rating 1983 - Wayne Peace, 128.00 rating 1984 - Kerwin Bell, 148.00 rating 1991 - Shane Matthews, 148.84 rating 1994 - Terry Dean, 165.8 rating 1995 - Danny Wuerffel, 178.4 rating

1996 - Danny Wuerffel, 170.6 rating 2000 - Rex Grossman, 161.8 rating 2001 - Rex Grossman, 170.8 rating 2004 - Chris Leak, 144.9 rating 2007 - Tim Tebow, 172.5 rating 2008 - Tim Tebow, 172.4 rating 2009 - Tim Tebow, 164.2 rating

#### **RECEIVING**

(Beginning in 1970, ranked on receptions per game) 1964 - Charley Casey, 47 for 673 1965 - Charley Casey, 58 for 809 1969 - Carlos Alvarez, 88 for 1,329 1974 – Lee McGriff, 3.3 rpg (36 for 698) 1980 – Cris Collinsworth, 3.6 rpg (40 for 599) 1990 – Kirk Kirkpatrick, 5.0 rpg (55 for 770) 1992 – Willie Jackson, 5.2 rpg (62 for 722) 1995 – Chris Doering, 5.8 rpg (70 for 1,045) 2000 - Jabar Gaffney, 5.9 rpg (71 for 1,184) 2002 - Taylor Jacobs, 6.4 rpg (71 for 1,088) 2004 – O.J. Small, 5.25 rpg (63 for 719) 2005 - Chad Jackson, 7.33 rpg (88 for 900)

#### **TOTAL OFFENSE**

(Beginning in 1970, ranked on average yards per game)

1965 - Steve Spurrier, 2,123 yds 1966 - Steve Spurrier, 2,095 yds 1969 - John Reaves, 2,852 yds 1976 - Jimmy Fisher, 163.5 ypg 1990 - Shane Matthews, 265.9 ypg 1991 - Shane Matthews, 285.5 ypg 1992 - Shane Matthews, 264.7 ypg 1995 – Danny Wuerffel, 284.1 ypg 1996 – Danny Wuerffel, 293.8 ypg 2001 – Rex Grossman, 354.9 ypg 2002 – Rex Grossman, 256.7 ypg 2004 - Chris Leak, 266.4 ypg 2007 – Tim Tebow, 330.8 ypg

#### **SCORING**

(Beginning in 1970, ranked on points per game) 1947 - Bobby Forbes, 54 points

1969 - Tommy Durrance, 110 points 1983 - Bobby Raymond, 89 pts (8.1 ppg) 1984 - Bobby Raymond, 103 pts (9.4 ppg) 1991 – Arden Czyzewski, 77 pts (7.0 ppg) 1994 - Judd Davis, 107 pts (8.9 ppg) 1996 - Reidel Anthony, 110 pts (9.2 ppg) 2001 - Jeff Chandler, 103 points (10.3 ppg) 2007 - Tim Tebow, 132 points (11 ppg) 2008 - Percy Harvin, 102 points (8.5 ppg)

#### SCORING (TOUCHDOWNS ONLY)

2008 - Percy Harvin, 102 points (8.5 ppg)

#### **SCORING (KICKING ONLY)**

2008 - Jonathan Phillips, 114 points (8.1 ppg)

#### INTERCEPTIONS (SEASON)

2006 - Ryan Smith, 8 2008 - Ahmad Black, 7

# **National Stat** Champions **TEAM**

#### **TEAM SCORING**

1996 - 46.6 ppg

#### PASS OFFENSE

2001 - 405.2 ppg

#### PASSING EFFICIENCY

2001 - 170.1 rating 2009 - 167.3 rating

#### PASS DEFENSE

1954 - 42.0 ypg

#### **TOUCHDOWN PASSES**

1993 - 41 1994 - 431995 – 48 1996 - 42

#### YARDS PER PLAY

1996 - 7.1

#### **TURNOVERS GAINED**

2000 - 40

#### **RUSHING DEFENSE**

2006 - 72.5 ypg

#### PASSES HAD INTERCEPTED

#### PASSES INTERCEPTED

2008 - 26

#### INDIVIDUAL

#### **PASSING**

1969 - John Reaves, 2896 yds 1995 - Danny Wuerffel, 178.4 rating 2001 - Rex Grossman, 170.8 rating 2009 - Tim Tebow, 164.2 rating

#### TOUCHDOWN PASSES

1995 – Danny Wuerffel, 35 1996 - Danny Wuerffel, 39

#### **TOUCHDOWN CATCHES**

1994 - Jack Jackson, 15 1995 - Chris Doering, 17 1996 - Reidel Anthony, 18

#### **TOTAL OFFENSE**

2001 - Rex Grossman, 354.9 ypg

#### **PUNTING**

1955 - Don Chandler, 44.3 avg

#### **PUNT RETURNS**

1984 - Ricky Nattiel, 15.7 avg

#### **EARLIEST GAME BY A** FRESHMAN REACHING 1,000 YARDS (SEASON)

1987 - Emmitt Smith, 7th game, 1,011 vs. Temple, Oct. 17

#### MOST TOUCHDOWN PASSES IN FRESHMAN AND SOPHOMORE **SEASONS**

55 - Rex Grossman, Florida, 2000 (21) and 2001 (34)

#### INTERCEPTIONS

2008 - Ahmad Black, 7

# Team Records

## \*Includes Bowl Games

## **GAME**

#### **SCORING**

**Most points (modern):** 82, Florida 82, Central Michigan 6 (1997)

Fewest points: 0, 105 times, last vs. Auburn (1988)

Most points by an opponent: 62, Nebraska (1995, Fiesta Bowl)

Fewest points by an opponent: 0, 21 times, last vs. Western Carolina (2006)

Most points scored in a half: 56, Central Michigan (1997, 1st)

Most opponent points scored in a half: 38, Florida State (1992, 1st)

Most FGs: 6, Florida State (1983); Kentucky (1984)

Most PATs: 11, West Texas State (1982)

#### **FIRST DOWNS**

Most first downs: 36, LSU (1996), Western Michigan (1999)

Fewest first downs: 6, Alabama (1999 SEC Championship)

**Opponent most first downs:** 30, Florida State (1993), Georgia (1993)

Opponent fewest first downs: 2, South Carolina (1936)

#### **RUSHING**

Most/fewest attempts: Most – 73, Georgia Tech (1954); Fewest – 15, Florida State (1993)

Most/fewest yards: Most – 531, Utah (1977); Fewest – (-78), Mississippi State (2000)

Most/fewest rushing TD's: Most – 8, Montana State (1988), The Citadel (1953); Fewest – 0, 48 times, last vs. Florida State (2010)

Most/fewest opponent attempts: Most -78, Georgia (1982); Fewest - 5, Syracuse (1984)

Most/fewest opponent yards: Most – 524, Nebraska (1995 Fiesta Bowl); Fewest – (-56), Arkansas, 1997

Most/fewest opponent rushing TD's: Most – 6, Nebraska (1995, Fiesta Bowl); Fewest – 0, many times, last vs. Appalachian State (2010)

#### **PASSING**

**Most/fewest attempts:** Most – 66, Auburn (1969); Fewest – 5, Auburn (1989)

Most/fewest completions: Most – 36, Georgia (2002); Fewest – 1, Auburn (1989)

Most/fewest yards: Most – 512, SW Louisiana (1993); Fewest – 0, Mississippi State (1958), Furman (1947)

Most/fewest passing TDs: Most – 9, Central Michigan (1997); Fewest – 0, many times, last vs. Penn State (2011 Outback Bowl)

Most/fewest opponent attempts: Most - 65, Tennessee (1996), Georgia (1993); Fewest - 4, Ohio (2002)

Most/fewest opponent completions: Most - 40, Kentucky (1998), Florida State (1994); Fewest - 2, Ohio (2002), Auburn (1981)

Most/fewest opponent yards: Most – 492, Tennessee (1996); Fewest – (-1), Vanderbilt (1958)

Most/fewest opponent passing TDs: Most – 5, Kentucky (2007); Fewest – 0, many times, last vs. FIU (2009)

Most INTs thrown: 9, Auburn (1969)

#### **TOTAL OFFENSE**

Most/fewest plays: Most – 94, 45 pass, 49 rush, Mississippi State (1990), Fewest – 44, 24 pass, 20 rush, Alabama (1999 SEC Championship)

Most/fewest yards: Most – 774, 394 rush, 380 pass, West Texas State (1982), Fewest – 108, 63 pass, 45 rush, Mississippi (1981)

Most/fewest opponent plays: Most – 94, Kentucky (1981); Fewest – 37, 14 pass, 23 rush, Ohio State (2006 BCS National Championship)

Most/fewest opponent yards: Most – 629, 524 rush, 105 pass, Nebraska (1995 Fiesta Bowl); Fewest – 32, Georgia Tech (1963)

#### **KICK RETURN (SINCE 1982)**

Most/fewest kickoff return yards: Most – 268, Nebraska (1995 Fiesta Bowl); Fewest – 0, many times, last vs. Hawaii (2008)

Most/fewest opponent kickoff return yards: Most – 260, Tennessee (2007); Fewest – 0, three times, last vs. Georgia (1987)

#### **PUNT RETURN (SINCE 1982)**

Most/fewest punt return yards: Most – 272, Kentucky (1996); Fewest – (-11), Miami (1986)

Most/fewest opponent punt return yards: Most – 260, Tennessee (2007); Fewest – 0, four times, last vs. Mississippi State (2010)

#### **PENALTIES**

Most/fewest penalties: Most – 17, Vanderbilt (1996); Fewest – 2, four times, last vs. LSU (2007)

Most/fewest opponent penalties: Most - 16, Miami (2003); Fewest - 0, The Citadel (2008)

Most/fewest penalty yards: Most – 152, Kentucky (1987); Fewest – 8, LSU (2007)

Most/fewest opponent penalty yards: Most – 143, Florida State (1996); Least – 0, The Citadel (2008)

#### **TURNOVERS**

**Most forced:** 10, Florida State (1972) **Most fumbles forced:** 12, LSU (1980)

Most fumbles recovered: 6, Vanderbilt (1993); Pittsburgh (1977); Florida State (1972)

Most INTs: 6, Clemson (1952)

#### **PUNTING**

Most punts: 23, Georgia Tech (1938) Most opponent punts: 21, Georgia Tech (1939)

# TIME OF POSSESSION (SINCE 1982)

Most time of possession: 40:48, Ohio State (2006 BCS National Championship)

**Shortest time of possession:** 17:13, Alabama (1999)

## **SEASON**

#### **SCORING**

Most points scored: 611 (2008) Fewest points scored: 97 (1961) Most PATs attempted: 82 (2008) Most PAT made: 81 (2008)

#### FIRST DOWNS

**Most first downs:** 327 – 133 rush, 181 pass, 13 penalty (1995)

**Fewest first downs:** 102 – 81 rush, 19 pass, 2 penalty (1955)

#### **RUSHING**

**Most attempts:** 648 (11 games in 1975) **Most yards:** 3,326 (11 games in 1975) **Most rushing TDs:** 42 (14 games in 2008)

#### **PASSING**

**Most yards:** 4,330 (12 games in 1995) **Most completions:** 295 (13 games in 2002)

**Most attempts:** 517 (13 games in 2002)

Most TD passes: 48 (12 games in 1995) Highest completion percentage: 68.8%

– 203 of 295 (1982) NCAA RECORD **Most INTs:** 23 (11 games in 1971)

#### **TOTAL OFFENSE**

**Most plays:** 982 - 517 pass, 465 rush (13 games in 2002)

Total yards: 6,413 (12 games in 1995)

#### **TURNOVERS**

Best turnover margin: +24~(2008)

**Most forced in a season:** 50 (1972 and 1975)

Most fumbles recovered: 25 (1972 and 1975)

Most interceptions: 26 (14 games in 2008)

#### **PUNTING**

Most punts: 110 (1937)

 $\textbf{Most opponent punts:}\ 128\ (1939)$ 

**Best return average:** 19.7 (32 returns in 1947)

#### HIGH POINTS, STREAKS

**Most wins (season):** 13 (2006, 2008, 2009)

**Most losses (season):** 10 (1979)

Most consecutive wins: 12 (1995, 2009)

Consecutive conference wins: 9 (1996)

**Most weeks ranked No. 1:** 12 (2009)

Most consecutive weeks ranked No. 1 (AP): 14 (2009)

# STREAKS - MULTIPLE SEASONS

Consecutive games without a loss; 22 (2008-09; last 10 games of 2008 and first 12 games of 2009); third longest in SEC history

Consecutive games without a win: 13 (1978-79; 2 in 1978 and 11 in 1979); 13 (1945-47; 1 in 1945, 9 in 1946 and 3 in 1947)

**SEC regular-season winning streak:** 22 (1994-97; 3 in 1994, 8 in 1995, 8 in 1996 and 3 in 1997)

**Home winning streak:** 30 (1994-99; 3 in 1994, 6 each in 1995-98, 3 in 1999)

**Away winning streak:** 12 (2007-10; 2 in 2007, 5 in 2008, 4 in 2009, 1 in 2010)

Scoring streak: 284 (1988-present)

# **Season Bests**

	OFFENSE		OFFENS	THIRD-DOWN CONVERSIONS			RUSHING TDs ALLOWED		
			982 926	2002 1992		.534 (78-146 .520 (83-161		3 4	1984 1960
RUSI	HING YARL	OS PER GAME	919	2009		.519 (82-158		4	1958
302.4		326 yds. in 11 games	888	1993		.517 (91-176	5) 1983	6	2009
271.8 244.8		990 yds. in 11 games 693 yds. in 11 games	885	2010		.500 (79-158		6	1998
244.8		693 yds. in 11 games	875 874	2006 2008		.497 (72-145 .492 (87-177		7 7	1991 1975
244.8		693 yds. in 11 games	867	1995		.454 (60-132	*	7	1957
237.9	1976 2,6	617 yds. in 11 games	860	2003		.447 (71-159	*	8	2006
231.1		236 yds. in 14 games	855	1990		.443 (74-167	7) 2006	8	1990
221.8 215.5		105 yds. in 14 games 155 yds. in 10 games	FIRST DOWN	IS PER GAME	F	EWEST T	URNOVERS	8	1989
206.4		064 yds. in 10 games	27.3 1995				2008	8	1981 1980
D4.00		, 0	26.5 2001	327 in 12 games 292 in 11 games		13 13	2008	8	1965
		S PER GAME	25.3 1996	303 in 12 games		15	2007	FIDCT DOWN	C DED CAME
405.2		457 yds. in 11 games	24.8 1993	298 in 12 games		16	2009	FIRST DOWN	
368.0 346.1		330 yds. in 12 games 307 yds. in 11 games	24.8 1990 23.7 1994	273 in 11 games		20 20	2004 1984	10.2 11.3	1957 1949
339.3		072 yds. in 12 games	23.7 1994	284 in 12 games 261 in 11 games		21	2000	11.5	1963
333.9	1996 4,0	007 yds. in 12 games	23.6 1969	236 in 10 games		22	1985	12.3	1961
311.7		740 yds. in 12 games	23.5 2007	305 in 13 games		23	1996	12.5	1952
308.5 308.2		393 yds. in 11 games 592 yds. in 12 games	23.2 2002	301 in 13 games		23 23	1987 1957	12.6	1960
301.6		016 yds. in 10 games	PASSING E	EFFICIENCY		23	1937	12.7 13.0	1965 1951
290.6		197 yds. in 11 games	171.8	1995		DEE	LNCL	13.1	1968
TO	TAL VADDO	PER GAME	170.7	2008		UEF	ENSE	13.1	1967
			170.2	2007	DUG	NI IINIA WAI	DDC ALLOWED	RUSHING	2 VADDS
534.4 527.5		413 yds. in 12 games 803 yds. in 11 games	170.1	2001 2009	RUS		RDS ALLOWED		
503.9		047 yds. in 12 games	167.3 164.4	1996		PER	GAME	PER AT	
476.6	1993 5,7	719 yds. in 12 games	161.8	1985	70.7	1997	778 yds. in 11 games	2.1 2.2	1997 1965
462.8		553 yds. in 12 games	156.6	1994	72.5		1,015 yds. in 14 games	2.2	1962
461.9 457.0		081 yds. in 11 games	154.3	1998	84.6 85.6		1,015 yds. in 12 games 941 yds. in 11 games	2.4	1990
457.9 457.2		410 yds. in 14 games 943 yds. in 13 games	150.7	1991	88.4	1965	884 yds. in 10 games	2.4	1958
457.1		028 yds. in 11 games	COMPLETION	PERCENTAGE	88.6		975 yds. in 11 games	2.5	1998
452.6	1990 4,9	978 yds. in 11 games	.688	1982	90.7		998 yds. in 11 games	2.5 2.6	1989 1999
۸۱/FD	VCE DOIN	TS PER GAME	.684	2009	91.6 94.8		1,099 yds. in 12 games 948 yds. in 10 games	2.6	1994
46.6			.665	2007	94.9		1,139 yds. in 12 games	2.6	1951
44.5		9 points in 12 games 4 points in 12 games	.644 .641	2001 2008	D40			AVERAGE YAR	DC DED DI AV
43.8		2 points in 11 games	.639	2006	PAS		RDS ALLOWED		
43.6		1 points in 14 games	.633	1983		PER	GAME	3.3 3.5	1965 1963
43.4 42.5		1 points in 12 games	.628	1995	42.0		420 yds. in 10 games	3.5	1960
39.3		2 points in 13 games 2 points in 12 games	.626 .622	2005 1985	53.0		477 yds. in 9 games	3.5	1958
37.3		8 points in 12 games			61.9 61.9		557 yds. in 9 games 619 yds. in 10 games	3.6	1981
37.2		9 points in 11 games	PASS CON	<b>IPLETIONS</b>	64.0		640 yds. in 10 games	3.6 3.6	1973 1967
35.9	2009 50	2 points in 14 games	295	2002	68.6	1956	686 yds. in 10 games	3.6	1964
TO	TAL POINT	S SCORED	290 287	1992	73.5		735 yds. in 10 games	3.6	1962
	611	2008	284	1995 1993	82.0 82.8		820 yds. in 10 games 828 yds. in 10 games	3.6	1956
	552	2007	267	1994	85.3		938 yds. in 11 games	INTERCE	PTIONS
	514	1996	265	2000	TO	TAL VADI	DS ALLOWED	26	2008
	502 500	2009 1995	255	2006	10			24	2000
	497	1994	249 246	2009 1990		PER	GAME	23	1972
	482	2001	244	2003	194.2		1,942 yds. in 10 games	22	2010 1982
	472	1993	DUCUINO	VADDC DED	194.4 201.7		1,944 yds. in 10 games	22 21	2006
	448 416	2000 2006		YARDS PER	201./		2,017 yds. in 10 games 1,822 yds. in 9 games	21	1970
			ATTI	EMPT	203.7		2,444 yds. in 12 games	21	1952
PAS	SSING TOL	JCHDOWNS	5.9	2008	204.5		2,045 yds. in 10 games	21 20	1951 2009
	48	1995	5.9 5.6	1976 2009	215.5 225.3		2,155 yds. in 10 games 2,253 yds. in 10 games	20	1994
	43	2001	5.3	2007	226.9		2,269 yds. in 10 games	20	1981
	43 42	1994 1996	5.1	1995	235.1		2,351 yds. in 10 games	COMPLETION	DEDCENTACE
	41	1993	5.1	1975	۸\/E	ACE DOI	NTS PER GAME		
	35	1998	5.0 5.0	1989 1984				.357 .364	1950 1957
	34	2000	4.8	1977	7.4 7.8		74 points in 10 games 70 points in 9 games	.380	1964
	33 32	2008 2007	4.7	2006	9.3		93 points in 10 games	.402	1955
	32	1997	4.7	1953	9.5		104 points in 11 games	.413	1963
	32	1991	YARDS I	PER PLAY	9.8		98 points in 10 games	.416 .430	1972 1973
RH	SHING TO	JCHDOWNS	7.4	1995	9.8 10.7	1956 1959	98 points in 10 games 107 points in 10 games	.434	1975
1.00	42	2008	7.1	2008	10.9		109 points in 10 games	.446	1974
	39	2007	7.1	1996	11.3	1953	113 points in 10 games	.446	1961
	31	2010	7.0	2009	12.0	1963	120 points in 10 games	.446	1956
	30	2009	7.0 6.9	2007					
	25 25	1996 1976	6.7	1976 1998					
	25	1975	6.6	1994					
	24	2006	6.4	1993					
	24	1995	6.4	1991					
	23 23	1988 1982							
	23	1702							

# **Bowl Records**

# Individual Records

#### **RUSHING YARDS**

#### FLORIDA

- 234-Fred Taylor (43 carries), 1998 Citrus Bowl
- 187-Larry Smith (23 carries), 1967 Orange Bowl
- 182–Errict Rhett (39 carries), 1992 Gator Bowl
- 165–Percy Harvin (13 carries), 2008 Capital One Bowl
- 159–Emmitt Smith (28 carries), 1988 All-American Bowl
- 149-Earnest Graham (16 carries), 2002 Orange Bowl
- 136-Earnest Graham (15 carries), 2001 Sugar Bowl
- 128-Emmitt Smith (17 carries), 1987 Aloha Bowl
- 122–Percy Harvin (9 carries), 2009 BCS Championship
- 120–Earnest Graham (22 carries), 2003 Outback Bowl

#### **OPPONENT**

- 199-Tommie Frazier (Nebraska, 16 carries), 1996 Fiesta Bowl
- 165–Lawrence Phillips (Nebraska, 25 carries), 1996 Fiesta Bowl
- 161-Gary Anderson (Arkansas, 26 carries), 1982 Bluebonnet Bowl
- 159–Charlie Wysocki (Maryland, 39 carries), 1980 Tangerine Bowl
- 156–Chuck Varner (Miami, Ohio, 28 carries), 1973 Tangerine Bowl
- 150-Fred Rusell (Iowa, 21 carries), 2003 Outback Bowl
- 150-Jerome Bettis (Notre Dame, 16 carries), 1992 Sugar Bowl

### **PASSING YARDS**

#### **FLORIDA**

- $482\text{--}Tim\,Tebow\,(31\,of\,35), 2010\,Sugar\,Bowl^*$
- 394–Danny Wuerffel (28 of 39), 1995 Sugar Bowl
- 370–Shane Matthews (28 of 58), 1992 Sugar Bowl
- 352–Steve Spurrier (27 of 45), 1966 Sugar Bowl 323–Rex Grossman (21 of 41), 2003
- Outback Bowl
- 306–Danny Wuerffel (18 of 34), 1997 Sugar Bowl
- 288–Doug Johnson (24 of 50), 2000 Citrus Bowl 278–Chris Leak (25 for 40), 2006 Outback Bowl
- 271–Wayne Peace (20 of 34), 1980 Tangerine Bowl
- 268–Chris Leak (22 of 41), 2003 Outback Bowl \*UF Record

#### OPPONENT

- 373–Chad Henne (Michigan, 25 of 39), 2008 Capital One Bowl
- 346–Drew Tate (Iowa, 32 of 55), 2006 Outback Bowl
- 319–John Navarre (Michigan, 21 of 36) 2003 Outback Bowl
- 271–Thad Busby (Florida State, 17 of 41), 1997 Sugar Bowl
- 270–Ken Dorsey (Miami, 22 of 40), 2001 Sugar Bowl
- 257–Bill Burke (Michigan State, 21 of 35), 2000 Citrus Bowl
- 257–Shaun Hill (Maryland, 23 of 39), 2002 Orange Bowl

- 256–Sam Bradford (Oklahoma, 26 of 41), 2009 BCS Championship
- 252–Danny Kanell (Florida State, 23 of 40), 1995 Sugar Bowl
- 217–Cary Conklin (Washington, 21 of 39), 1989 Freedom Bowl
- 173–Troy Aikman (UCLA, 19 of 30), 1987 Aloha Bowl

#### TOUCHDOWN PASSES

- 4-Rex Grossman, 2002 Orange Bowl
- 3-Tim Tebow, 2010 Sugar Bowl
- 3-Tim Tebow, 2008 Capital One Bowl
- 3–Doug Johnson, 2000 Citrus Bowl
- 3-Danny Wuerffel, 1997 Sugar Bowl
- 3-Bob Hewko, 1982 Bluebonnet Bowl

#### MOST RECEPTIONS

#### **FLORIDA**

- 11–Travis Taylor (vs. Michigan State), 2000 Citrus Bowl
- 10-Dallas Baker (vs. Iowa), 2006 Outback Bowl
- 10–Taylor Jacobs (vs. Maryland), 2002 Orange Bowl
- 9-Aaron Hernandez (vs. Cincinnati), 2010 Sugar Bowl
- 9–Percy Harvin (vs. Michigan), 2008 Capital One Bowl
- 9–Percy Harvin (vs. Ohio State), 2007 BCS National Championship
- 9–Willie Jackson (vs. West Virginia), 1994 Sugar Bowl
- 9-Barry Brown (vs. Missouri), 1966 Sugar Bowl
- 8–six times, most recent: O.J. Small (vs. Miami), 2004 Peach Bowl

# INDIVIDUAL RECEIVING YARDS

- 181–Riley Cooper (vs. Cincinnati), 2010 Sugar Bowl
- 170–Taylor Jacobs (vs. Maryland), 2002 Orange Bowl
- 166–Cris Collinsworth (vs. Maryland), 1980 Tangerine Bowl
- 159–Travis Taylor (vs. Syracuse), 1999 Orange Bowl
- 156–Travis Taylor (vs. Michigan State), 2000 Citrus Bowl
- 150–Ike Hilliard (vs. Florida State), 1997 Sugar Bowl
- 148–Willie Jackson (vs. Notre Dame), 1992 Sugar
- Bowl 147–Dallas Baker (vs. Iowa), 2006 Outback Bowl
- 131–Willie Jackson (vs. West Virginia), 1994 Sugar Bowl
- 128–Jack Jackson (vs. Florida State), 1995 Sugar Bowl

### **TOTAL OFFENSE**

- 533–Tim Tebow (482 pass, 51 run), vs. Cincinnati, 2010 Sugar Bowl
- 397–Shane Matthews (370 pass, 27 run), vs.
- Notre Dame, 1992 Sugar Bowl 371–Danny Wuerffel (394 pass, -23 run), vs.
- Florida State, 1995 Sugar Bowl 346–Rex Grossman (323 pass, 23 run), vs. Michigan, 2003 Outback Bowl
- 343–Steve Spurrier (352 pass, -9 run), vs. Missouri, 1966 Sugar Bowl
- 340–Tim Tebow (231 Pass, 109 run), vs. Oklahoma, 2009 BCS Championship
- 296–Danny Wuerffel (306 pass, -10 run) vs. Florida State, 1997 Sugar Bowl
- 283–Wayne Peace (271 pass, 12 run), vs. Maryland, 1980 Tangerine Bowl

#### **SCORING**

- 18–Travis Taylor (vs. Michigan State), 2000 Citrus Bowl (3 TDs)
- 18-Ike Hilliard (vs. Florida State), 1997 Sugar Bowl (3 TDs)
- 18–Errict Rhett (vs. West Virginia), 1994 Sugar Bowl (3 TDs)
- 18–Dwayne Dixon (vs. Arkansas), 1982 Bluebonnet Bowl (3 TDs)
- 16–Arden Czyzewski (vs. Notre Dame), 1992 Sugar Bowl (5 FGs-Sugar Bowl record; 1 PAT)

#### LONGEST PLAYS

#### **RUSHING**

94–Larry Smith (vs. Georgia Tech), 1967 Orange Bowl

#### RUSHING (Touchdown)

94–Larry Smith (vs. Georgia Tech), 1967 Orange Bowl

#### PASS (Touchdown)

82–Danny Wuerffel to Ike Hilliard (vs. Florida State), 1995 Sugar Bowl

#### FIELD GOAL

51–Jeff Chandler (vs. Miami), 2001 Sugar Bowl

#### DIINT

69 – Robby Stevenson, 1997 Sugar Bowl

# **Team Records**

### SCORING

- Most Points by Florida: 56 (vs. Maryland), 2002 Orange Bowl
- Most Points by an Opponent: 62 (vs. Nebraska), 1996 Fiesta Bowl
- Most Points (Both teams): 86 (Florida 24, Nebraska 62), 1996 Fiesta Bowl
- Fewest Points by Florida: 0 (vs. Maryland),1975 Gator Bowl
- Fewest Points by an Opponent: 6 (Iowa), 1983 Gator Bowl; (Penn State) 1998 Citrus Bowl
- Fewest Points (Both teams): 10 (Mississippi 7, Florida 3), 1958 Gator Bowl

## RUSHING

- **Most Yards by Florida:** 284 (vs. Georgia Tech), 1967 Orange Bowl
- Most Yards by an Opponent: 524 (Nebraska), 1996 Fiesta Bowl
- Fewest Yards by Florida: –30 (vs. West Virginia), 1981 Peach Bowl
- Fewest Yards by Opponent: 40 (Baylor), 1960 Gator Bowl

#### PASSING

- Most Yards Passing by Florida: 482 (vs. Cincinnati), 2010 Sugar Bowl
- Most Yards Passing by Opponent: 373 (Michigan), 2008 Capital One Bowl
- Fewest Yards Passing by Florida: 28 (vs. Maryland), 1975 Gator Bowl
- Fewest Yards Passing by Opponent: 6 (Miami, Ohio), 1973 Tangerine Bowl
- Most Passes Attempted by Florida: 58 (vs. Notre Dame), 1992 Sugar Bowl
- Most Passes Attempted by Opponent: 55 (Iowa), 2006 Outback Bowl Fewest Passes Attempted by Florida: 8
- (vs. Baylor), 1960 Gator Bowl

  Fewest Passes Attempted by Opponent: 7
  (Mississippi), 1958 Gator Bowl

- Most Passes Completed by Florida: 33 (vs. Maryland), 2002 Orange Bowl
- Most Passes Completed by Opponent: 32 (Iowa), 2006 Outback Bowl
- Fewest Passes Completed by Florida: 3 (vs. Maryland), 1975 Gator Bowl
- Fewest Passes Completed by Opponent: 1 (Miami, Ohio), 1973 Tangerine Bowl

#### **TOTAL OFFENSE**

- Most Yards by Florida: 659 (vs. Cincinnati; 177 run, 482 pass), 2010 Sugar Bowl; (vs. Maryland; 203 run, 456 pass), 2002 Orange Bowl
- **Most Yards by Opponent:** 629 (vs. Nebraska; 524 rush, 105 pass) 1996 Fiesta Bowl
- Most Yards (Both teams): 1,019 (Florida 659, Maryland 360), 2002 Orange Bowl
- Fewest Yards by Florida: 105 (vs. West Virginia; 135 pass, -30 run), 1981 Peach Bowl
- Fewest Yards by Opponent: 82 (Ohio State; 35 pass, 47 run), 2007 BCS National Championship
- Fewest Yards (Both teams): 387 (Florida 248, Penn State 139), 1962 Gator Bowl

# **2010 Sugar Bowl**

Florida set or tied 11 Sugar Bowl records and four BCS game records in the 2010 Sugar Bowl.

#### INDIVIDUAL

Most consecutive completions: 12, Tim Tebow Total offense: 533\*, Tim Tebow (482 pass, 51

Passing yards: 482\*, Tim Tebow Completions: 31, Tim Tebow (ties record) Completion percentage: 88.6\*, Tim Tebow Touchdown responsibility: 4, Tim Tebow (3 pass, 1 rush) (ties record)

I EAM
Total offense: 659\* (484 pass, 177 rush; ties record)
Yards per play: 9.41
Completions: 35

Fewest rushing attempts: 56 (Florida 33,

Cincinnati 23)
Completions: 58 (Florida 31, Cincinnati 27)

\*Also a BCS Bowl record

# Florida Bowl History

# **1953 GATOR BOWL**

Jan. 1, 1953 • Jacksonville, Fla.

FLORIDATULSA		
FLORIDA		

UF - Casares 2 run (Casares kick)

UF - Robinson to Hall 37 pass (Casares kick)

**TUL** – Roberts 3 run (Minor kick)

TUL – Waugh 2 run (Minor kick missed)

	FLORIDA	TULSA
First Downs	20	17
Rushes-Yards	54-233	50-182
Passing Yards	101	132
AttCompInt.	11-7-1	16-10-1
Total Offense	334	314
Punts-Yards	1-38	4-31
Fumbles-Lost	4-4	2-1
Penalty Yards	34	84

#### **INDIVIDUAL LEADERS**

#### **RUSHING:**

**FLORIDA** – Hall 17-94, Casares 21-86, Long 9-32, Haddock 2-30. **TULSA** – Kercher 16-71, Waugh 15-65, Roberts 8-39, Kelly 4-17, Halladay 5-15.

#### **PASSING:**

**FLORIDA** – Dickey 4-5-0-68-0 TD, Robinson 3-6-1-33-0 TD. **TULSA** – Morris 10-16-1-132-0 TD.

#### RECEIVING:

**FLORIDA** – Hall 2-60, Casares 1-7, O'Brien 2-23. **TULSA** – Miney 6-77, Roberts 3-41, Halladay 1-14.

**ATTENDANCE:** 30,000 (Est.)

# **1958 GATOR BOWL**

Dec. 27, 1958 • Jacksonville, Fla.

FLORIDA			
OLE MISS7	0	0	0-7
FLORIDA	0	0	0 - 3

MISS – Anderson 1 run (kick good) UF – Booker 17-yard FG

	OLE MISS	FLORIDA
First Downs	9	12
Rushes-Yards	41-157	42-157
Passing Yards	27	58
AttCompInt.	7-2-0	11-5-5
Total Offense	184	215
Punts-Yards	10-34.4	7-44.1
Fumbles-Lost	5-2	5-3
Penalties-Yards	2-10	3-35

### **INDIVIDUAL LEADERS**

#### **RUSHING:**

MISSISSIPPI – Anderson 9-62, Lovelace 7-28, Flowers 4-20. FLORIDA – Newbern 5-59, Milby 10-35, Giles 3-20, Deal 6-18.

#### PASSING:

MISSISSIPPI – Franklin 2-7-0-27-0 TD. FLORIDA – Dunn 5-11-1-58-0 TD.

#### RECEIVING

MISSISSIPPI – Grantham 1-15, Daniels 1-12. FLORIDA – Hudson 3-32, Dilts 1-3, Partin 1-13.

**ATTENDANCE:** 41,000

## **1960 GATOR BOWL**

Dec. 31, 1960 • Jacksonville, Fla.

FLORIDA			1.	3
BAYLOR			12	2
FLORIDA	0	13	0	0 - 13
BAYLOR	0	0	0	12 – 12

**UF** – Goodman 3 run (Cash kick)

**UF** – Travis fumble recovery in endzone (Cash kick missed)

BAY - Ply to Goodwin 12 pass (Corley kick missed)

BAY - Bull 3 run (Ply pass incomplete)

	FLORIDA	BAYLOR
First Downs	11	15
Rushes-Yards	52-176	37-40
Passing Yards	57	211
AttCompInt.	8-5-0	27-13-0
Total Offense	233	251
Punts-Yards	7-37.0	5-33.0
Fumbles-Lost	3-1	4-3
Penalties-Yards	6-70	1-5

#### **INDIVIDUAL LEADERS**

#### **RUSHING:**

**FLORIDA** – Libertore 14-61, Goodman 10-28, Infante 6-24. **BAYLOR** – Bull 14-53, Ply 14-5, Tate 1-5.

#### **PASSING**

**FLORIDA** – Dodd 3-5-0-21-0 TD, Libertore 2-3-0-36-0 TD. **BAYLOR** – Ply 12-24-0-161-1 TD, Stanley 1-3-0-49-0 TD.

#### RECEIVING:

FLORIDA – Infante 3-47.

BAYLOR - Goodwin 7-129-1 TD, David 3-33.

ATTENDANCE: 50,122

# **1962 GATOR BOWL**

Dec. 30. 1962 • Jacksonville, Fla.

PENN STATE			
FLORIDA	7	0	7 – 17
PENN STATE 0	7	0	0 - 7

**UF** – Lyle 43-yard FG

UF - Shannon to Dupree 1 pass (Hall kick)

PSU – Liske 1 run (Crates kick)

ELODIDA

UF – Shannon to Clarke 19 pass (Hall kick)

	FLORIDA	PENN STATE
First Downs	14	8
Rushing Yards	162	89
Passing Yards	86	50
AttCompInt.	13-18-1	18-6-1
Total Offense	248	139
Punts-Yards	6-33.7	6-40.8
Fumbles	4	3
Penalty Yards	42	43

#### **INDIVIDUAL LEADERS**

#### RUSHING

**FLORIDA** – Dupree 25-66, Mack 10-33, Shannon 12-26. **PENN STATE** – Hayes 10-25, Kochman 6-51.

#### **PASSING**

**FLORIDA** – Shannon 7-9-1-79-2 TD, Batten 1-4-0-7-0 TD. **PENN STATE** – Liske 6-18-1-54-0 TD.

#### RECEIVING:

FLORIDA - Clarke 2-27, Brown 3-25.

**PENN STATE** – Powell 4-40.

ATTENDANCE: 50,286

## **1966 SUGAR BOWL**

Jan. 1, 1966 • New Orleans, La.

MISSOURI FLORIDA		

MIZZOU - Brown 16 run (Bates kick)

MIZZOU - Roland to Denny 1 pass (Bates kick)

MIZZOU – Bates 27-yard FG MIZZOU – Bates 34-yard FG

**UF** – Spurrier to Harper 22 pass (pass failed) **UF** – Spurrier to Casey 21 pass (pass failed)

**UF** – Spurrier 2 run (pass failed)

	MISSOURI	FLORIDA
First Downs	18	18
Rushes-Yards	63-257	16-(-2)
Passing Yards	50	352
AttCompInt.	14-5-1	45-22-1
Total Offense	307	350
Punts-Yards	6-32.0	8-44.0
Fumbles	2	1
Penalty Yards	25	30

#### **INDIVIDUAL LEADERS**

**RUSHING:** 

MISSOURI – Brown 23-121, Lane 19-76.

**FLORIDA** – Poe 2-11, Spurrier 7-(-9).

**PASSING** 

**MISSOURI** – Lane 4-13-1-39-1 TD. **FLORIDA** – Spurrier 27-45-1-352-2 TD.

**RECEIVING:** 

MISSOURI - Phelps 2-11, Walker 1-14.

**FLORIDA** – Casey 5-108, Brown 9-88, Harper 4-66, Trapp 5-53.

**ATTENDANCE:** 67,421

# **1967 ORANGE BOWL**

Jan. 1, 1967 • Miami, Fla.

FLORIDA		2	7
GEORGIA TECH		1	2
FLORIDA			
GEORGIA TECH 6	0	0	6 – 12
GT - King to Bangham 10 pass (run failed)			

UF – McKeel run (Barfield kick)

UF – Smith 94 run (Barfield kick)

UF – McKeel 1 run (Barfield kick)

**GT** – Good 25 run (pass failed)

UF – Wages to Coone 25 pass (pass failed)

	FLORIDA	GEORGIA TECH
First Downs	22	17
Rushing Yards	284	197
Passing Yards	165	122
AttCompInt.	32-15-1	22-8-1
Total Offense	449	319
Punts-Yards	7-36	8-42
Fumbles	1	1
Penalty Yards	32	42

#### INDIVIDUAL LEADERS

**RUSHING:** 

**FLORIDA** – Hall 17-94, Casares 21-86, Smith 23-187, McKeel 13-30, Barfield 3-28, Spurrier 4-14.

**GEORGIA TECH** – Snow 24-110, Good 3-34.

**PASSING** 

**FLORIDA** – Spurrier 30-14-1-160-0 TD, Wages 2-1-0-5-1 TD. **GEORGIA TECH** – King 16-8-3-42-1 TD.

RECEIVING:

FLORIDA - Trapp 5-43, Coone 3-33, Edwards 4-30.

**GEORGIA TECH** – Smith 2-32.

**ATTENDANCE:** 73,426

# **1969 GATOR BOWL**

Dec. 27, 1969 • Jacksonville, Fla.

TENNESSEE	 	– –	
FLORIDA			

**UF** – Kelley 8 fumble return (Franco kick)

FLORIDA

UT - Scott to McClain 63 pass (Hunt kick)

UT - Hunt FG

UF - Reaves to Alvarez 9 pass (Franco kick)

UT - Hunt 26-yard FG

	FLORIDA	TENNESSEE
First Downs	15	23
Rushing Yards	90	213
Passing Yards	161	174
AttCompInt.	26-15-0	34-12-2
Total Offense	251	387
Punts-Yards	7-31.0	2-15.0
Fumbles	1	1
Penalty Yards	58	23

### **INDIVIDUAL LEADERS**

#### RUSHING:

FLORIDA – Durrance 22-62, Walker 10-33, Rich 1-2.

TENNESSEE – Watson 25-121, McLeary 8-23, Scott 10-19, Patterson 8-40

#### **PASSING:**

**FLORIDA** – Reaves 15-26-0-161-1 TD.

**TENNESSEE** – Scott 12-34-2-174-1 TD.

#### RECEIVING:

FLORIDA – Maliska 6-54, Alvarez 4-51 Rich 2-3.

TENNESSEE - Kreis 4-82, McClain 2-58.

ATTENDANCE: 72.248

# **1973 TANGERINE BOWL**

Dec. 22, 1973 • Gainesville, Fla.

MIAMI (OHIO)		10	
FLORIDA		7	
MIAMI (OHIO)	0	10	3 – 16
FLORIDA 0	0	0	7-7

MU - Draught 27-yard FG

MU - Draught 26-yard FG

MU - Varner 3 run (Draught kick)

MU - Draught 45-yard FĞ

UF - Moore 1 run (Posey kick)

	MIAMI (OHIO)	FLORIDA
First Downs	14	12
Rushes-Yards	70-239	37-90
Passing Yards	6	99
AttCompInt.	8-1-0	21-9-4
Total Offense	245	189
Punts-Yards	10-33.0	6-14.0
Fumbles-Lost	2-1	4-3
Penalties-Yards	3-39	3-27

#### **INDIVIDUAL LEADERS**

#### **RUSHING:**

**MIAMI (OHIO)** – Varner 28-156, Hitchins 20-62, Smith 12-47. **FLORIDA** – Moore 16-101, Richards 7-49, Kendrick 6-7.

#### **PASSING**

**MIAMI (OHIO)** – Sanna 1-8-0-6-0 TD.

**FLORIDA** – Gaffney 3-9-2-25-0 TD, Davis 1-3-2-8-0 TD, Bowden 4-9-0-35-0 TD.

#### **RECEIVING:**

MIAMI (OHIO) – Williams 1-6.

FLORIDA – Moore 3-30, Foldberg 2-25, McGriff 2-13..

ATTENDANCE: 37,234

# **1974 SUGAR BOWL**

Dec. 31, 1974 • New Orleans, La.

NEBRASKA		13	
FLORIDA		10	
NEBRASKA0	0	0	13 – 13
FLORIDA 7	3	0	0 - 10

UF - Green 21 run (Posey kick)

UF - Posev 40-vard FG

NU - Anthony 2 run (Coyle kick)

NU – Coyle 37-yard FG NU - Coyle 39-yard FG

	NEBRASKA	FLORIDA
First Downs	18	13
Rushes-Yards	60-304	55-178
Passing Yards	16	97
AttCompInt.	14-2-4	10-5-1
Total Offense	320	275
Fumbles	3-1	3-1
Penalties-Yards	2-17	5-41

#### **INDIVIDUAL LEADERS**

#### **RUSHING:**

NEBRASKA - Davis 17-126, Anthony 15-64, O'Leary 18-50. FLORIDA - Dubose 17-84, Green 14-73, Richards 6-22.

#### **PASSING:**

NEBRASKA - Humm 2-12-4-16-0 TD. **FLORIDA** – Gaffney 5-10-1-97-0 TD.

#### **RECEIVING:**

NEBRASKA – Westbrook 2-16.

FLORIDA - McGriff 2-52, Darby 1-32.

**ATTENDANCE:** 67,890

# **1975 GATOR BOWL**

Dec. 29. 1975 • Jacksonville, Fla.

,,		
MARYLANDFLORIDA		
MARYLAND         .7           FLORIDA         .0		
MD – Dick to Hoover 19 pass (Sochko kick) MD – Sochko 20-yard FG MD – Sochko 27-yard FG		

	MARYLAND	FLORIDA
First Downs	15	14
Rushes-Yards	52-209	54-182
Passing Yards	82	28
AttCompInt.	16-7-0	19-3-3
Total Offense	291	210
Fumbles	0-0	1-1
Penalties-Yards	5-47	6-48

#### **INDIVIDUAL LEADERS**

MARYLAND – Atkins 20-127, Jennings 9-53, Wilson 10-33. **FLORIDA** – Dubose 18-95, Green 13-31, Fisher 6-21, Gaffney 9-13.

MARYLAND - Dick 5-13-0-67-0 TD, Manges 2-3-0-15-0 TD. **FLORIDA** – Gaffney 1-7-2-(-5)-0 TD, Fisher 2-12-1-33-0 TD.

MARYLAND - Hoover 2-24, Wilson 2-12, Jennings 2-15. FLORIDA - LeCount 1-25, Enclade 1-8.

**ATTENDANCE:** 64,012

## 1977 SUN BOWL

Jan. 2, 1977 • El Paso, Texas 

FLORIDA	 .14	
TEXAS A&M	 -	-0 0,
TAMU – Franklin 39-yard FG		

TAMU - Franklin 62-yard FG TAMU - Franklin 33-yard FG

TAMU – Woodard 1 run (Woodard run) UF - Chandler 29 run (Posey kick) TAMU - Woodard 4 run (Franklin kick)

UF - LeCount 1 run (Posey kick) TAMU – Walker to Woodard 15 pass (Franklin kick missed)

	TEXAS A&M	FLORIDA
First Downs	20	14
Rushing Yards	241	172
Passing Yards	122	58
AttCompInt.	19-11-0	24-7-1
Total Offense	363	230
Fumbles-Lost	3-3	6-4
Penalties-Yards	6-33	4-26

#### **INDIVIDUAL LEADERS**

#### **RUSHING:**

TEXAS A&M - Woodard 25-124, Dickey 15-50.

FLORIDA - Bronson 10-64, Chandler 2-38, LeCount 11-35.

TEXAS A&M - Woodard 11-18-0-122-1 TD.

**FLORIDA** – Fisher 5-13-1-42-0 TD.

#### RECEIVING:

TEXAS A&M – Woodard 4-25, Haack 3-42.

FLORIDA - Chandler 2-29.

ELODIDA

**ATTENDANCE:** 33,252

# **1980 TANGERINE BOWL**

Dec. 20. 1980 • Orlando, Fla.

MARYLAND		
FLORIDA 0 MARYLAND 3		

MD - Castro 35-yard FG

UF - Peace to Collinsworth 24 pass (Clark kick)

MD - Castro 27-yard FG UF – Jones 2 run (Clark kick) MD – Wysocki 1 run (Tice run) MD – Castro 43-yard FG

UF - Peace 1 run (Clark kick)

UF - Peace to Collinsworth 21 pass (Clark kick)

UF - Brown 2 run (Clark kick)

	FLORIDA	MARYLAND
First Downs	16	19
Rushes-Yards	35-108	54-181
Passing Yards	271	155
AttCompInt.	34-20-1	26-15-3
Total Offense	379	336
Fumbles-Lost	1-0	4-2
Penalties-Yards	11-108	6-44

#### INDIVIDUAL LEADERS

#### **RUSHING:**

FLORIDA - Brown 16-71, Peace 6-12.

MARYLAND - Wysocki 39-159, Fasano 3-14.

**FLORIDA** – Peace 20-34-1-271-2 TD.

MARYLAND - Tice 11-23-3-129-0 TD.

FLORIDA - Collinsworth 8-166, Young 8-66. MARYLAND - Havener 4-83, Seivers 3-24.

ATTENDANCE: 52,541

## **1981 PEACH BOWL**

Dec. 31, 1981 • Atlanta, Ga.

FLORIDA			
WEST VIRGINIA         .7           FLORIDA         .0	-	_	

WVU - Luck to Walczak 2 pass (Woodside kick)

**WVU** – Woodside 30-yard FG **WVU** – Woodside 42-yard FG

WVU - Woodside 49-yard FG

WVU - Woodside 24-yard FG

**WVU** – Walczak 1 run (Woodside kick)

**UF** – Hewko to Faulkner 22 pass (pass failed)

	WEST VIRGINIA	FLORIDA
First Downs	19	10
Rushes-Yards	51-94	34-(-30)
Passing Yards	107	135
AttCompInt.	23-14-1	20-11-2
Total Offense	201	105
Punts-Yards	5-33	6-40
Penalties-Yards	4-17	4-39

#### **INDIVIDUAL LEADERS**

#### **RUSHING:**

WEST VIRGINIA - Cornwell 26-97, Beck 8-37, Walczak 8-35. FLORIDA - Jones 9-25, Brown 3-8.

WEST VIRGINIA - Luck 14-23-1-107-1 TD.

FLORIDA - Peace 6-13-2-47-0 TD, Hewko 5-7-0-88-1 TD.

#### **RECEIVING:**

WEST VIRGINIA - Walczak 8-75, Hollins 2-18. FLORIDA – Mularkey 2-36, Land 2-28, Jackson 4-25.

**ATTENDANCE: 37,582** 

# **1982 BLUEBONNET BOWL**

Dec. 31, 1982 • Houston, Texas

ARKANSAS FLORIDA		
ARKANSAS         .7           FLORIDA         .7		

**ARK** – Anderson 6 run (Smith kick)

UF - Hewko to Dixon 3 pass (Raymond kick)

UF – Raymond 34-yard FG

UF - Hewko to Dixon 13 pass (Raymond kick)

**ARK** – Anderson 1 run (Smith kick)

UF - Hewko to Dixon 17 pass (Raymond kick)

ARK - Jones to Clark 5 pass (Smith kick)

ARK - Jones 1 run (Smith kick)

	ARKANSAS	FLORIDA
First Downs	28	23
Rushes-Yards	69-356	42-171
Passing Yards	122	234
AttCompInt.	12-7-1	29-19-1
Total Offense	478	405
Punts-Avg.	3-43.3	4-45.8
Fumbles-Lost	1-1	3-2
Penalties-Yards	5-36	6-50

### **INDIVIDUAL LEADERS**

#### **RUSHING:**

**ARKANSAS** – Anderson 26-161, Clark 17-77, Bowles 10-52. FLORIDA – Jones 12-89, Hampton 21-61, Williams 3-21.

ARKANSAS - Taylor 5-7-1-123-0 TD, Jones 2-5-0-1 TD. **FLORIDA** – Hewko 19-28-0-234-3 TD, Jones 0-1-1-0-0 TD.

ARKANSAS - Anderson 3-37, White 1-40.

**FLORIDA** – Dixon 8-106, Hampton 2-37, Faulkner 2-17.

ATTENDANCE: 31,557

# 1983 GATOR BOWL

Dec. 30, 1983 • Jacksonville, Fla. FLORIDA ......14

IOWA		6	
FLORIDA	7	0	0 - 14
IOWA0	3	3	0 - 6

UF - Anderson 1 run (Raymond kick)

UI - Nichol 32-yard FG

UF - Raymond 34-vard FG

UF – Drew fumble recovery in endzone (Raymond kick)

UI - Nichol 31-vard FG

	FLORIDA	IOWA
First Downs	14	16
Rushes-Yards	44-168	40-114
Passing Yards	92	167
AttCompInt.	22-9-2	30-13-4
Total Offense	260	281
Punts-Avg.	7-37.5	2-40.0
Fumbles-Lost	0-0	2-1
Penalties-Yards	12-105	7-44

## **INDIVIDUAL LEADERS**

#### **RUSHING:**

FLORIDA - Anderson 17-84, Williams 10-68. IOWA - Gill 10-83, Granger 9-37.

**FLORIDA** – Peace 9-22-2-92-0 TD.

**IOWA** – Long 13-29-4-167-0 TD.

FLORIDA - Dixon 5-55.

IOWA - Harmon 6-90, Phillips 2-21.

ATTENDANCE: 81,293

# **1987 ALOHA BOWL**

Dec. 25, 1987 • Honolulu, Hawaii

FLORIDA			
UCLA3	7	7	3 – 20
FLORIDA	3	0	6 - 16

UCLA - Velasco 34-yard FG

UF – Bell to Simmons 7 pass (McGinty kick)

UF - McGinty 32-yard FG

UCLA - Brown 1 run (Velasco kick)

UCLA - Aikman to Thompson 5 pass (Velasco kick)

UCLA - Velasco 32-yard FG

UF – Bell to Williams 14 pass (kick blocked)

	UCLA	FLORIDA
First Downs	15	24
Rushes-Yards	41-48	38-188
Passing Yards	173	188
AttCompInt.	30-19-2	38-19-0
Total Offense	221	373
Punts-Avg.	6-35.0	4-18.0
Fumbles-Lost	1-0	3-3
Penalties-Yards	5-35	8-82

#### INDIVIDUAL LEADERS

#### **RUSHING:**

UCLA - Ball 23-49, Brown 10-29.

FLORIDA - Smith 17-128, Williams 8-43.

UCLA - Aikman 19-30-2-173-1 TD.

FLORIDA - Bell 19-38-0-188-2 TD.

UCLA - Anderson 4-52, Pickert 3-37.

FLORIDA - Snead 3-62, Odom 3-32, Simmons 3-20.

ATTENDANCE: 24,839

## **1988 ALL-AMERICAN BOWL**

Dec. 29, 1988 • Birmingham, Ala.

FLORIDAILLINOIS		
FLORIDA		

UF - Smith 55 run (Francis kick) UI - Jones 30 run (Higgins kick)

UI - Higgins 44-yard FG

**UF** – Smith 2 run (Francis kick)

	FLORIDA	ILLINOIS
First Downs	12	17
Rushes-Yards	47-187	33-55
Passing Yards	69	194
AttCompInt.	16-8-2	38-20-2
Total Offense	256	249
Punts-Avg.	4-29.8	7-35.3
Fumbles-Lost	1-1	1-1
Penalties-Yards	5-36	8-59

#### INDIVIDUAL LEADERS

**RUSHING:** 

FLORIDA - Smith 18-159, McClendon 9-34.

ILLINOIS - Jones 18-88.

FLORIDA - Morris 6-12-2-50-0 TD, Perry 2-3-0-19-0 TD.

ILLINOIS - George 20-37-2-194-0 TD.

FLORIDA - Barber 4-29, Smith 2-19.

ILLINOIS - Bellamy 5-49, Williams 5-44.

**ATTENDANCE:** 48,218

# **1989 FREEDOM BOWL**

Dec. 30, 1989 • Anaheim, Calif.

WASHINGTON		 														34
FLORIDA	• •	 	•	 •	 •	•	•	•	• •		•	•	•	•	• •	7

UW - Conklin to Bailey 21 pass (McCallum kick)

UF – Douglas 67 run (Francis kick)

**UW** – McCallum 21-yard FG

UW - Conklin to Riley 10 pass (McCallum kick)

UW - Fields blocked punt recovery (McCallum kick)

UW - McCallum 32-yard FG

**UW** – Brunell 21 run (McCallum kick)

	WASHINGTON	FLORIDA
First Downs	28	10
Rushes-Yards	45-191	25-83
Passing Yards	242	148
AttCompInt.	44-24-0	28-11-1
Total Offense	433	231
Fumbles-Lost	0-0	7-3
Penalties-Yards	9-86	9-85
Possession Time	41:52	18:08

### INDIVIDUAL LEADERS

**RUSHING:** 

**WASHINGTON** – Lewis 27-97, Turner 7-38.

FLORIDA – Douglas 9-65, Smith 7-17.

**PASSING:** 

**WASHINGTON** – Conklin 21-39-0-217-2 TD, Brunell 3-5-0-25-0 TD. **FLORIDA** – Douglas 8-18-1-91-0 TD, L. Smith 3-10-0-57-0 TD.

WASHINGTON - McKay 5-83, Lewis 6-44, Ames 5-29. FLORIDA – Barber 2-41, McClendon 1-36, Mills 3-31.

**ATTENDANCE: 33,858** 

## 1992 SUGAR BOWL

Jan. 1, 1992 • New Orleans, La.

NOTICE DAMLE		• • • • •	
FLORIDA		.28	
NOTRE DAME0	7	10	22 - 39
FLORIDA10	6	0	12 - 28

UF - Matthews to Jackson 15 pass (Czyzewski kick)

UF - Czyzewski 26-yard FG

UF – Czyzewski 24-yard FG

ND - Mirer to Dawson 40 pass (Hentrich kick)

UF – Czyzewski 36-yard FG

ND - Pendergast 32-yard FG

ND - Mirer to I. Smith 4 pass (Hentrich kick)

UF – Czyzewski 37-yard FG UF – Czyzewski 24-yard FG

ND – Bettis 4 run (Mirer pass good)

NOTEE DAME

ND – Bettis 49 run (Pendergast kick)

UF – Matthews to Houston 36 pass (Matthews pass failed)

ND – Bettis 39 run (Pendergast kick)

	NOTRE DAME	FLORIDA
First Downs	23	29
Rushes-Yards	49-279	33-141
Passing Yards	154	370
AttCompInt.	19-14-1	58-28-2
Total Offense	433	511
Fumbles-Lost	4-3	0-0
Penalties-Yards	3-15	4-40
Possession Time	29:00	31:00

#### INDIVIDUAL LEADERS

NOTRE DAME - Bettis 16-150, Culver 13-93, Brooks 13-68.

FLORIDA - Rhett 15-63, McClendon 7-34.

**NOTRE DAME** – Mirer 14-19-1-154-2 TD.

**FLORIDA** – Matthews 28-58-2-370-2 TD.

**RECEIVING:** 

NOTRE DAME - T. Smith 7-75, Dawson 2-49.

FLORIDA - Jackson 8-148, Houston 3-52, Sullivan 4-47.

**ATTENDANCE:** 76,447

# **1992 GATOR BOWL**

Dec. 31, 1992 • Jacksonville, Fla. 

N.C. STATE		.10	
FLORIDA	10	10	7 – 27
N.C. STATE0	0	3	7 - 10

UF - Davis 34-yard FG

**UF** – Matthews 1 run (Davis kick)

UF - Matthews to Jackson 17 pass (Davis kick)

NCST - Videtich 23-yard FG

**UF** – Davis 42-yard FG

NCST - Jordan to Shaw 11 pass (Videtich kick)

UF – Matthews to Houston 34 pass (Davis kick)

	FLORIDA	N.C. STATE
First Downs	26	13
Rushes-Yards	50-198	25-54
Passing Yards	247	213
AttCompInt.	39-19-2	42-22-1
Total Offense	445	267
Fumbles-Lost	3-2	2-1
Penalties-Yards	6-44	1-10
Possession Time	33:43	26:17

#### INDIVIDUAL LEADERS

**RUSHING:** 

FLORIDA - Rhett 39-192, Matthews 8-8.

N.C. STATE - Barbour 11-50, George 1-5.

FLORIDA - Matthews 19-38-0-247-2 TD.

**N.C. STATE** – Jordan 22-42-2-213-1 TD.

FLORIDA - Rhett 7-42, Jackson 3-42.

**N.C. STATE** – Lawrence 5-77, Auer 5-48, Shaw 5-33.

**ATTENDANCE:** 71,233

# **1994 SUGAR BOWL**

Jan. 1, 1994 • New Orleans, La.

WEST VIRGINIA	 	
FLORIDA		

WVU - Kelchner to Kearney 32 pass (Mazzone kick)

UF - Rhett 3 run (Davis kick)

UF - Wright 52 interception return (Davis kick)

UF – Dean to Jackson 39 pass (Davis kick)

UF - Rhett 2 run (Davis kick)

UF - Rhett 1 run (Davis kick)

UF - Davis 43-yard FG

UF - Davis 26-yard FG

	FLORIDA	WEST VIRGINIA
First Downs	30	16
Rushes-Yards	48-201	31-122
Passing Yards	280	143
AttCompInt.	39-24-1	40-16-1
Total Offense	482	265
Fumbles-Lost	2-1	2-1
Penalties-Yards	5-43	8-71
Possession Time	33:22	26:38

#### **INDIVIDUAL LEADERS**

#### **RUSHING:**

**FLORIDA** – Rhett 25-105, Foy 10-50, Bilkie 2-11.

WEST VIRGINIA - Walker 13-59, Woodard 2-18, Kelchner 5-11.

FLORIDA - Dean 22-37-1-244-1 TD, Kresser 2-2-0-26-0 TD.

WEST VIRGINIA - Kelchner 13-27-0-123-1 TD, Studstill 3-11-1-20-0 TD.

#### **RECEIVING:**

FLORIDA - W. Jackson 9-131, Houston 2-38, J. Jackson 3-32.

WEST VIRGINIA - Kearney 4-59, Baker 4-46.

ELODIDA CTATE

ATTENDANCE: 75,437

# **1995 SUGAR BOWL**

Jan. 2. 1995 • New Orleans. La.

FLORIDA		
FLORIDA STATE       .3         FLORIDA       .3	-	

FSU - Mowrey 21-yard FG

UF - Davis 26-yard FG

FSU - Dunn to Ellison 73 pass (Mowrey kick)

FSU – Kanell to McCorvey 16 pass (Mowrey kick)

UF - Wuerffel to Hilliard 82 pass (Davis kick)

FSU - Mowrey 24-yard FG

FSU - Mowrey 45-yard FG

**UF** – Wuerffel 1 run (Davis kick)

	FLORIDA STATE	FLORIDA
First Downs	21	23
Rushes-Yards	30-76	29-5
Passing Yards	325	449
AttCompInt.	41-24-0	43-30-1
Total Offense	401	454
Fumbles-Lost	0-0	2-2
Penalties-Yards	7-62	8-57
Possession Time	27:56	32:04

### **INDIVIDUAL LEADERS**

#### **RUSHING:**

FLORIDA STATE - Dunn 14-58, Crockett 5-19.

FLORIDA - Williams 10-27, Taylor 8-18.

FLORIDA STATE - Kanell 23-40-0-252-1 TD, Dunn 1-1-0-73-1 TD. FLORIDA - Wuerffel 28-39-1-394-1 TD, Kresser 1-2-0-3-0 TD.

#### **RECEIVING:**

41

FLORIDA STATE - Ellison 4-102, McCorvey 4-84, Green 4-74. FLORIDA - Jackson 6-128, Hilliard 3-119, Anthony 8-57.

ATTENDANCE: 76,224

# **1996 FIESTA BOWL**

Jan. 2. 1996 • Tempe. Ariz.

NEBRASKAFLORIDA			
NEBRASKA6	29	14	13 -
62 FLORIDA10	0	8	6-24

UF - Edmiston 23-yard FG

NU – Frazier to Phillips 16 pass (kick blocked)

UF – Wuerffel 1 run (Edmiston kick)

NU – Phillips 42 run (Brown kick)

NU – Wuerffel sacked by Williams for a safety

NU - Green 1 run (Brown kick)

NU - Brown 26-yard FG

NU - Booker 42-yard interception return (Brown kick)

NU - Brown 24-yard FG

NU – Frazier 35 run (Brown kick)

UF - Wuerffel to Hilliard 35 pass (Wuerffel pass good)

**NU** – Frazier 75 run (Brown kick) NU – Phillips 15 run (kick blocked)

NU - Berringer 1 run (Retzlaff kick)

UF - Anthony 93 kickoff return (Wuerffel pass failed)

NEBRASKA	FLORIDA
27	15
68-524	21-(-28)
105	297
15-6-2	38-20-3
629	269
1-0	1-1
4-30	9-78
35:17	24:43
	68-524 105 15-6-2 629 1-0 4-30

#### **INDIVIDUAL LEADERS**

NEBRASKA - Frazier 16-199, Phillips 25-165, Green 9-68.

FLORIDA – Williams 6-6, T. Jackson 4-4.

NEBRASKA - Frazier 6-14-2-105-1 TD, Phillips 0-1-0-0-0 TD.

**FLORIDA** – Wuerffel 17-31-3-255-1 TD, Kresser 3-7-0-42-0 TD.

#### RECEIVING:

NEBRASKA - Johnson 2-43, Holbein 1-33.

FLORIDA - Doering 8-123, Hilliard 6-100, Anthony 2-40.

ATTENDANCE: 79,864

# **1997 SUGAR BOWL**

Jan. 2, 1997 • New Orleans, La. FLORIDA .......52

FLORIDA STATE				
ODIDA	10	1.4	1.4	1/

14 3 0-20

UF - Wuerffel to Hilliard 9 pass (Edmiston kick)

FSU - Bentley 43-yard FG

UF - Edmiston 32-yard FG

**UF** – Taylor 2 run (Edmiston kick)

FSU - Busby to Green 29 pass (Bentley kick)

UF – Wuerffel to Hilliard 31 pass (Edmiston kick)

FSU – Dunn 12 run (Bentley kick)

FSU - Bentley 45-yard FG

UF – Wuerffel to Hilliard 8 pass (Edmiston kick)

UF – Wuerffel 16 run (Edmiston kick)

**UF** – Jackson 42 run (Edmiston kick)

UF - Jackson 1 run (Edmiston kick)

	FLORIDA	FLORIDA STATE
First Downs	26	13
Rushes-Yards	43-168	21-42
Passing Yards	306	271
AttCompInt.	34-18-1	42-17-2
Total Offense	474	313
Fumbles-Lost	1-0	2-0
Penalties-Yards	15-102	14-115
Possession Time	36:27	23:33

#### **INDIVIDUAL LEADERS**

**RUSHING:** 

FLORIDA – Jackson 12-118, Taylor 18-60. FLORIDA STATE – Dunn 9-28, Warrick 1-12.

PASSING

FLORIDA - Wuerffel 18-34-1-306-3 TD.

**FLORDIA STATE** – Busby 17-41-1-271-1 TD, Kendra 0-1-1-0-0 TD.

RECEIVING:

**FLORIDA** – Hilliard 7-150, Green 5-79, Anthony 4-50. **FLORIDA STATE** – Green 3-86, Cooper 4-82, Messam 5-48.

**ATTENDANCE:** 78,344

# **1998 FLORIDA CITRUS BOWL**

Jan. 1, 1998 • Orlando, Fla.

FLORIDA PENN STATE			
FLORIDA	-	-	,

UF – Brindise 1 run (Cooper kick)

UF - Johnson to Green 35 pass (Cooper kick)

**PSU** – Forney 42-yard FG

PSU - Forney 30-yard FG

UF – Palmer to Green 37 pass (Cooper kick)

	FLORIDA	PENN STATE
First Downs	23	9
Rushes-Yards	59-254	29-47
Passing Yards	143	92
AttCompInt.	19-9-2	32-10-3
Total Offense	397	139
Fumbles-Lost	1-1	0-0
Penalties-Yards	5-46	1-5
Possession Time	35:07	24:53

### **INDIVIDUAL LEADERS**

**RUSHING:** 

**FLORIDA** – Taylor 43-234, Carroll 9-28. **PENN STATE** – Eberly 14-53, Watson 4-5.

**PASSING** 

**FLORIDA** – Johnson 5-12-1-77-1 TD, Brindise 3-6-1-29-0 TD, Palmer 1-1-0-37-1 TD.

**PENN STATE** – McQuery 10-32-3-92-0 TD.

RECEIVING:

**FLORIDA** – Green 2-72, McGriff 1-19, Tayor 1-19. **PENN STATE** – Natasi 2-26, Brown 3-25, Watson 2-15.

**ATTENDANCE:** 72,940

# **1999 ORANGE BOWL**

Jan. 2, 1999 • Miami, Fla.

SYRACUSE			
FLORIDA	14	14	3 – 31
SYRACUSE0	3	0	7 – 10

UF - Johnson to Taylor 51 pass (Chandler kick)

UF – Johnson to Taylor 26 pass (Chandler kick)

SYR - Trout 36-yard FG

UF – Palmer to Kinney 4 pass (Chandler kick)

**UF** – Palmer 2 run (Chandler kick)

UF - Chandler 32-vard FG

**SYR** – McNabb to Jackson 62 pass (Trout kick)

	FLORIDA	SYRACUSE
First Downs	18	18
Rushes-Yards	36-133	36-129
Passing Yards	308	192
AttCompInt.	31-22-0	30-14-1
Total Offense	441	321
Fumbles Lost	0	3
Penalties-Yards	11-76	2-20
Possession Time	31:48	28:12

#### INDIVIDUAL LEADERS

**RUSHING:** 

**FLORIDA** – Jackson 21-108, Taylor 2-16. **SYRACUSE** – McNabb 20-72, Brown 5-31.

**PASSING** 

FLORIDA – Johnson 12-17-0-195-2 TD, Palmer 10-14-0-113-1 TD.

**SYRACUSE** – McNabb 14-30-1-192-1 TD.

RECEIVING:

**FLORIDA** – Taylor 7-159, Karim 4-79, Jackson 4-27. **SYRACUSE** – Jackson 1-62, Johnson 4-49, Daniel 4-34.

**ATTENDANCE:** 67,919

## **2000 FLORIDA CITRUS BOWL**

Jan. 1, 2000 • Orlando, Fla.

MICHIGAN STATE		37	<b>,</b>
FLORIDA	• • • •	34	:
MICHIGAN STATE	17	6	11 -

MSU - Edinger 46-yard FG

UF – Johnson to Taylor 12 pass (Chandler kick)

MSU – Burke to Burress 37 pass (Edinger kick)

MSU – Turner 24-yard fumble return (Edinger kick)

UF – Johnson to Taylor 8 pass (Chandler kick)

MSU - Edinger 20-yard FG

UF – Johnson 1 run (Chandler kick)

MSU - Burke to Burress 21 pass (Burke pass failed)

UF - Johnson to Taylor 39 pass (Johnson pass failed)

UF – Gillespie 2 run (Chandler kick)

MSU – Burke to Burress 30 pass (Burke pass good)

MSU - Edinger 39-yard FG

	MICHIGAN STATE	FLORIDA
First Downs	25	27
Rushes-Yards	40-187	30-113
Passing Yards	257	300
AttCompInt.	35-21-2	51-25-0
Total Offense	400	367
Fumbles Lost	1	2
Penalties-Yards	7-80	10-100
Possession Time	32:49	27:11

### INDIVIDUAL LEADERS

**RUSHING:** 

MICHIGAN STATE – Clemons 20-105, Duckett 14-77.

**FLORIDA** – Gillespie 14-74, Carroll 5-14.

PASSING

**MICHIGAN STATE** – Burke 21-35-2-257-3 TD.

**FLORIDA** – Johnson 24-50-0-288-3 TD.

**RECEIVING:** 

MICHIGAN STATE – Burress 13-185, Baker 2-21. FLORIDA – Taylor 11-156, Jackson 5-61, Willis 4-53.

ATTENDANCE: 62,011

## 2001 SUGAR BOWL

Jan. 2, 2001 • New Orleans, La.

	FLOR	`	/													
MIAMI (F	FLA.)		 								1	0	3	3	14	

10 - 373 - 20

UF – Grossman to Wells 23 pass (Chandler kick)

UM - Sievers 44-yard FG

UM – Dorsey to Shockey 8 pass (Sievers kick)

UM - Sievers 29-yard FG

UF - Chandler 51-yard FG

UF – Graham 36 run (Chandler kick)

UM - Dorsey to Williams 19 pass (Sievers kick)

UM - Dorsey to Davenport 2 pass (Sievers kick)

UF - Chandler 26-yard FG

UM - Sievers 29-yard FG

**UM** – Davenport 3 run (Sievers kick)

	MIAMI	FLORIDA
First Downs	28	25
Rushes-Yards	43-198	20-155
Passing Yards	270	312
AttCompInt.	40-22-2	51-24-3
Total Offense	454	452
Fumbles Lost	0	0
Penalties-Yards	11-109	9-79
Possession Time	35:19	24:41

#### INDIVIDUAL LEADERS

#### **RUSHING:**

MIAMI - Portis 18-97, Jackson 12-62, Davenport 6-17.

FLORIDA - Graham 15-136.

**MIAMI** – Dorsey 22-40-2-270-3 TD.

FLORIDA - Grossman 18-41-2-252-1 TD, Palmer 6-10-1-60-0 TD.

MIAMI - Moss 6-89, Wayne 3-49, Shockey 4-47.

FLORIDA - Caldwell 6-110, Gaffney 7-75, Graham 4-43.

**ATTENDANCE:** 64,407

# 2002 ORANGE BOWL

Jan. 2, 2002 • Miami, Fla. FLORIDA ......56

MARYLAND	• • • •	.23	
FLORIDA14	14	21	7-5

56 13 - 23

**UF** – Graham 1 run (Chandler kick)

UF - Berlin to Jacobs 46 pass (Chandler kick)

MD - Hill to Williams 64 pass (Novak kick)

MD - Novak 20-yard FG

UF - Grossman to Jacobs 15 pass (Chandler kick)

UF – Grossman to Gaffney 4 pass (Chandler kick)

**UF** – Gillespie 11 run (Chandler kick)

MD - Riley 1 run (Novak kick)

UF - Grossman to Perez 10 pass (Chandler kick)

MD – Riley 10 run (Hill pass failed)

	FLORIDA	MARYLAND
First Downs	30	19
Rushes-Yards	25-203	40-103
Passing Yards	456	257
AttCompInt.	49-33-2	39-23-1
Total Offense	659	360
Fumbles-Lost	2-1	0-0
Penalties-Yards	6-43	4-20
Possession Time	28:26	31:34

#### **INDIVIDUAL LEADERS**

#### **RUSHING:**

FLORIDA - Graham 16-149, Gillespie 4-63. **MARYLAND** – Hill 11-31, Riley 9-23.

#### **PASSING:**

FLORIDA - Grossman 20-28-0-248-3 TD, Berlin 11-19-2-196-1 TD,

Creveling 2-2-0-12-0 TD.

**MARYLAND** – Hill 23-39-1-257-1 TD.

#### **RECEIVING:**

FLORIDA - Jacobs 10-170, Gaffney 7-118, Caldwell 4-47.

MARYLAND - Williams 4-91, Parson 4-46, Murphy 5-42.

**ATTENDANCE:** 73,640

## 2003 OUTBACK BOWL

Jan. 1, 2003 • Tampa, Fla.

MICHIGAN FLORIDA			
MICHICAN	7	1/ 1/	1

FLORIDA...... 16 7 7-30

**UM** – Perry 4 run (Finley kick)

UF - Graham 2 run (Leach kick)

UF - Graham 1 run (Carthon rush failed)

**UM** – Perry 1 run (Finley kick)

UF - Leach 29-yard FG

**UM** – Navarre to Bellamy 8 pass (Finley kick) **UF** – Grossman to Ratliff 33 pass (Leach kick)

**UM** – Perry 7 run (Finley kick) UM – Perry 12 run (Finley kick)

UF - Grossman to Walker 3 pass (Leach kick)

UM - Finley 33-yard FG

	MICHIGAN	FLORIDA
First Downs	17	28
Rushes-Yards	37-104	43-183
Passing Yards	319	323
AttCompInt.	37-21-0	42-21-1
Total Offense	423	506
Fumbles Lost-Int.	0-0	2-1
Penalties-Yards	3-23	6-38
Possession Time	32:39	27:21

#### **INDIVIDUAL LEADERS**

#### **RUSHING:**

MICHIGAN - Perry 28-85, Bellamy 2-20.

FLORIDA - Graham 22-120, Carthon 6-56.

#### PASSING:

MICHIGAN - Navarre 21-36-0-319-1 TD.

FLORIDA - Grossman 21-41-0-323-2 TD, Brown 0-1-1-0-0 TD.

MICHIGAN - Edwards 4-110, Perry 6-108, Joppru 6-80.

FLORIDA – Jacobs 7-88, Carthon 3-65, Kight 3-52.

**ATTENDANCE:** 65,101

# 2004 OUTBACK BOWL

Jan. 1, 2004 • Tampa, Fla.

IOWA		.37	
FLORIDA		.17	
IOWA7	13	14	3 – 37
FLORIDA	0	3	7 – 17

UF - Leak to Kight 70 pass (Leach kick)

UI - Chandler to Brown 3 pass (Kaeding kick)

UI - Kaeding 47-yard FG

**UI** – Chandler 5 run (Kaeding kick)

UI - Kaeding 32-yard FG

**UI** – Melloy 0-yard blocked punt return (Kaeding kick)

UF - Leach 48-yard FG

UI - Russell 34 run (Kaeding kick)

UI - Kaeding 38-yard FG

UF - Leak to Baker 25 pass (Leach kick)

	IOWA	FLORIDA
First Downs	22	16
Rushes-Yards	49-238	28-57
Passing Yards	170	268
AttCompInt.	26-13-0	41-22-1
Total Offense	408	325
Fumbles-Lost	1-0	1-0
Penalties-Yards	3-15	4-43
Possession Time	34:10	25:50

#### **INDIVIDUAL LEADERS**

**RUSHING:** 

**IOWA** – Russell 21-150, Lewis 12-45. **FLORIDA** – Carthon 10-44, Fason 4-23.

PASSING

**IOWA** – Chandler 13-25-0-170-1 TD. **FLORIDA** – Leak 22-41-1-268-2 TD.

**RECEIVING:** 

**IOWA** – Brown 6-96, Hinkel 3-44.

FLORIDA - Perez 7-70, Small 3-37, Baker 3-36.

**ATTENDANCE:** 65,372

# **2004 CHICK-FIL-A PEACH BOWL**

Dec. 31, 2004 • Atlanta, Ga.

MIAMI (FLA.)FLORIDA		
MIAMI (FLA.)		

UM - Hester 78-yard blocked field goal return (Peattie kick)

UF - Leach 34-yard FG

UM – Peattie 47-yard FG

UM – Parrish 72-yard punt return (Peattie kick) UM – Berlin to Moore 20 pass (Peattie kick) UF – Leak to Cornelius 45 pass (Leach kick)

UM - Peattie 32-yard FG

	MIAMI	FLORIDA
First Downs	16	22
Rushes-Yards	36-106	40-144
Passing Yards	171	262
AttCompInt.	13-24-1	39-19-2
Total Offense	277	406
Fumbles-Lost	2-1	1-0
Penalties-Yards	4-30	8-74
Possession Time	28:51	31:09

#### **INDIVIDUAL LEADERS**

**RUSHING:** 

MIAMI - Gore 25-80, Moss 4-18.

FLORIDA - Fason 17-94, Leak 14-79, Thornton 8-20.

**PASSING** 

**MIAMI** – Berlin 13-24-1-171-1 TD. **FLORIDA** – Leak 19-39-2-262-1 TD.

**RECEIVING**:

FLO

MIAMI – Parrish 4-63, Leggett 2-41, Moore 2-32. FLORIDA – Small 8-92, Fason 4-40, Jackson 2-33.

**ATTENDANCE:** 69,322

# **2006 OUTBACK BOWL**

Jan. 2, 2006 • Tampa, Fla.

FLORIDAIOWA				
RIDA	7	17	7	0 - 31
7∆	0	7	Λ	17 - 24

**UF** – T. McCollum 6-yard blocked punt return (Hetland kick)

UF - Hetland 21-yard FG

UF - Brown 60-yard interception return (Hetland kick)

UI – Tate to Solomon 20 pass (Schicher kick)

UF - Leak to Baker 24 pass (Hetland kick)

UF – Leak to Baker 38 pass (Hetland kick)

UI – Tate to Hinkel 4 pass (Schlicher kick) UI – Tate to Hinkel 14 pass (Schlicher kick)

UI – Schlicher 45-yard FG

	FLORIDA	IOWA
First Downs	26	23
Rushes-Yards	42-169	20-64
Passing Yards	278	346
AttCompInt.	40-25-0	55-32-1
Total Offense	447	410
Fumbles-Lost	1-1	0-0
Penalties-Yards	5-30	8-60
Possession Time	35:25	24:35

#### **INDIVIDUAL LEADERS**

RIISHING:

**FLORIDA** – Moore 13-88, Wynn 8-34, Leak 13-31. **IOWA** – Young 13-34, Tate 3-24.

**PASSING:** 

**FLORIDA** – Leak 25-40-0-278-2 TD. **IOWA** – Tate 32-55-1-346-3 TD.

RECEIVING:

**FLORIDA** – Baker 10-147, Jackson 7-76, Casey 2-27. **IOWA** – Solomon 7-96, Hinkel 9-87, Chandler 7-89.

**ATTENDANCE:** 65,881

# 2007 TOSTITOS BCS NATIONAL CHAMPIONSHIP

Jan. 8, 2007 • Glendale, Ariz.

FLORIDA OHIO STATE		
FLORIDA		

OSU - Ginn, Jr., 93-yard kickoff return (Pettrey kick)

UF - Leak to Baker 14 pass (Hetland kick)

**UF** – Harvin 4 run (Hetland kick) **UF** – Wynn 2 run (Hetland kick)

OSU – Pittman 18 run (Pettrey kick)

**UF** – Hetland 42-yard FG **UF** – Hetland 40-yard FG

UF – Tebow to Caldwell 1 pass (Hetland kick)

**UF** – Tebow 1 run (Hetland kick)

	FLORIDA	OHIO STATE
First Downs	21	8
Rushes-Yards	43-156	23-47
Passing Yards	214	35
AttCompInt.	26-37-0	4-14-1
Total Offense	370	82
Fumbles-Lost	0-0	1-1
Penalties-Yards	6-50	5-50
Possession Time	40:48	19:12

#### **INDIVIDUAL LEADERS**

**RUSHING:** 

**FLORIDA** – Wynn 19-69, Tebow 10-39, Harvin 5-22. **OHIO STATE** – Pittman 10-60, Wells 2-9, Hartline 1-5.

**PASSING** 

**FLORIDA** – Leak 25-36-0-213-1 TD, Tebow 1-1-0-1-1 TD. **OHIO STATE** – Smith 4-14-1-35-0 TD.

**RECEIVING:** 

**FLORIDA** – Harvin 9-60, Cornelius 5-50, Ingram 4-58. **OHIO STATE** – Gonzales 2-11, Hartline 1-13, Pittman 1-11.

**ATTENDANCE:** 74,628

## **2008 CAPITAL ONE BOWL**

FLORIDA		.35	
MICHIGAN	14	7	13 – 41
FLORIDA	7	14	7 – 35

UM – Henne to Manningham 21 pass (Lopata kick)

UF – Tebow to Harvin 10 pass (Ijjas kick)

UF - Tebow to Caldwell 18 pass (Ijjas kick)

**UM** – Hart 3 run (Lopata kick)

UM - Henne to Arrington 1 pass (Lopata kick)

UM - Hart 1 run (Lopata kick)

**UF** – Tebow 1 run (Ijjas kick)

UF – Tebow to Caldwell 14 pass (Ijjas kick)

UM - Lopata 37-yard FG

UF - Harvin 10 run (Ijjas kick)

UM – Henne to Arrington 18 pass (Lopata kick)

UM - Lopata 41-yard FG

	MICHIGAN	FLORIDA
First Downs	28	18
Rushes-Yards	47-151	32-230
Passing Yards	373	169
AttCompInt.	39-25-2	34-18-0
Total Offense	524	399
Fumbles-Lost	4-2	1-0
Penalties-Yards	8-65	9-49
Possession Time	32:18	27:42

#### INDIVIDUAL LEADERS

#### **RUSHING:**

MICHIGAN- Hart 32-129, Manningham 7-53. FLORIDA – Harvin 13-165, Tebow 16-19.

#### DASSING.

MICHIGAN- Henne 25-39-2-373-3 TD.

FLORIDA- Tebow 14-33-0-154-3 TD, Henry 1-1-0-15-0 TD.

#### RECEIVING:

**MICHIGAN** – Arrington 9-153, Matthews 7-62, Manningham 5-78. **FLORIDA** – Harvin 9-77, Caldwell 4-40, Hernandez 3-31.

ATTENDANCE: 69,748

# 2009 FEDEX BCS NATIONAL CHAMPIONSHIP

**Jan. 8, 2009 • Miami, Fla.**FLORIDA .......24

OKLAHOMA	• • • •	14	
FLORIDA	7	7	10 – 24
OKLAHOMA	7	0	7 - 14

UF - Tebow to Murphy 20 pass (Phillips kick)

OU - Bradford to Gresham 6 pass (Stevens kick)

UF – Harvin 2 run (Phillips kick)

OU - Bradford to Gresham 11 pass (Stevens kick)

**UF** – Phillips 27-yard FG

UF - Tebow to Nelson 4 pass (Phillips kick)

	FLORIDA	OKLAHOMA
First Downs	24	25
Rushes-Yards	44-249	29-107
Passing Yards	231	256
AttCompInt.	30-18-2	41-26-2
<b>Total Offense</b>	480	363
Fumbles-Lost	0-0	1-1
Penalties-Yards	8-81	4-31
Possession Time	34:57	25:03

#### INDIVIDUAL LEADERS

#### **RUSHING:**

**FLORIDA** – Harvin 9-122, Tebow 22-109.

OKLAHOMA – Brown 22-110, Madu 4-12

#### PASSING:

**FLORIDA-** Tebow 18-30-2-231-2 TD,

OKLAHOMA - Bradford 26-41-2-256-2 TD

#### **RECEIVING:**

FLORIDA – Hernandez 5-57, Harvin 5-49, Murphy 2-44

OKLAHOMA – Gresham 8-62, Iglesias 5-58, Johnson 4-29

**ATTENDANCE:** 78,468

# **2010 ALLSTATE SUGAR BOWL**

Jan. 1, 2010 • New Orleans, La.

CINCINNATI	.24
FLORIDA	.51

CINCINNATI	)	3	7	14 -	24
FLORIDA9	)	21	14	7 -	51

UF - Tebow to Hernandez 7-yd pass (Sturgis kick failed)

UF - Sturgis 40-yd FG

UF - Tebow to Thompson 7-yd pass (Sturgis kick)

UF – Moody 6-yd run (Sturgis kick)

UC - Rogers 47-yd FG

UF – Tebow to Cooper 80-yd pass (Sturgis kick)

UF - Moody 2-yd run (Sturgis kick)

UC - Pike to Waugh 2-yd pass (Rogers kick)

UF – Tebow 4-yd run (Sturgis kick)

UC – Pike to Binns 3-yd pass (Rogers kick)

UF – Rainey 6-yd run (Sturgis kick)

UC – Pike to Alli 6-yd pass (Rogers kick)

	CINCINNATI	FLORIDA
First Downs	19	28
Rushes-Yards	23-76	34-177
Passing Yards	170	482
AttCompInt.	45-27-0	36-31-0
Total Offense	246	659
Fumbles-Lost	1-0	0-0
Penalties-Yards	3-40	12-90
Possession Time	27:40	32:20

#### **INDIVIDUAL LEADERS**

#### **RUSHING:**

CINCINNATI – Pead 7-48, Kelce 1-19 FLORIDA – Gillislee 5-78, Tebow 14-51

#### **PASSING**

**CINCINNATI** – Pike 27-45-0-170-3 TD **FLORIDA** – Tebow 31-35-0-482-3 TD

#### RECEIVING

CINCINNATI – Gilyard 7-41, Binns 5-29, Guidugli 5-22

FLORIDA – Hernandez 9-11, Cooper 7-181, Rainey 4-71

**ATTENDANCE:** 65,207

# **2011 OUTBACK BOWL**

Jan. 1, 2011 • Tampa, Fla.

ram i, 2011 Tampa, Hai		
FLORIDA PENN STATE		
FLORIDA		
PSU – McGloin to Moye 5-yd pass (Wagner kick) UF – Hines 16-yd run (Henry kick) UF – McCray 27-yd blocked putn return (Henry kick) PSU – Zordich 1-yd run (Wagner kick) PSU – Wagner 20-yd FG UF – Henry 30-yd FG PSU – McGloin 2-yd run (Wagner kick) UF – Henry 47-yd FG UF – Gillislee 1-yd run (Henry kick) UF – Henry 20-yd FG UF – Black 80-yd interception return (Henry kick)		

	FLORIDA	PENN STATE
First Downs	17	17
Rushes-Yards	45-178	36-139
Passing Yards	101	211
AttCompInt.	27-14-1	41-17-5
Total Offense	279	350
Fumbles-Lost	2-1	0-0
Penalties-Yards	5-35	5-29
Possession Time	27:11	32:49

### **INDIVIDUAL LEADERS**

### **RUSHING:**

FLORIDA – Reed 24-68, Rainey 6-66 PENN STATE – Royster 20-98

#### PASSING

**FLORIDA** – Reed 8-13-0-0, Brantley 6-13-1-0 TD

PENN STATE – McGloin 17-41-5-1 TD

#### RECEIVING:

PENN STATE – Moye 5-79, Royster 4-51, Brackett 2-28 FLORIDA – Hines 2-27, Burton 2-22, Thompson 2-22

**ATTENDANCE:** 60,574

	All-Time UF Bowl	Game MVPs
1958	Gator	Dave Hudson
1966	Sugar	Steve Spurrier
1967	Orange	
1975	Gator	Sammy Green
1980	Tangerine	Cris Collinsworth
1982	Bluebonnet	
1987	Aloha	Emmitt Smith
1988	All-American	Emmitt Smith
1989	Freedom	Huey Richadson
1994	Sugar	Errict Rhett
1997	Sugar	Danny Wuerffel
1998	Citrus	Fred Taylor
1999	Orange Bowl	Travis Taylor
2002	Orange	Taylor Jacobs
2006	Outback	Dallas Baker
2007	BCS National Championship .	Chris Leak/ Derrick Harvey
2009	BCS National Championship .	Tim Tebow/ Carlos Dunlap
2010	Sugar	Tim Tebow
2011	Outback	

Most BCS Bowl Game Appearances (1998-2010 Seasons)			
Теат	BCS Appearances	BCS Record	BCS National Championship Record
1. Ohio State	9	6-3	1-2
2. Oklahoma	8	3-5	1-3
3. Southern California	7	*5-1	1-1
4. FLORIDA	6	5-1	2-0
Florida State	6	1-5	1-2
6. Virginia Tech	5	1-4	0-1
7. LSU	4	4-0	2-0
Miami (FL)	4	3-1	1-1
Texas	4	3-1	1-1
Michigan	4	1-3	0-0
*Vacated 2005 Orange Bowl win			

# **All-Time Assistant Coaches**

\*1928 to Present

		-	920
Accesto John	1022 1025	Uunt John	1000 2001
Acosta, John		Hunt, John	
Addazio, Steve		Jenkins, Pete	
Aldridge, Denny		Jones, Dick	
Amedee, Lynn		Jones, Jack	
Amis, L.W	1923	Jordan, Whitey	1989
Anderson, Jerry		Kendrick, Vince	1980-1983
Androve Midrov	2002-2004	Kensler, Edward	
Andrews, Mickey		Kinard, Billy	
Austin, Teryl		Kines, Joe	
Azzanni, Zach		Kirksey, Larry	
Bailey, Charlie	1985	Knotts, Doug	
Bates, Jim		Kokemoor, Roy	
Battista, Mush		Lavin, Chuck	
Beck, E.C.		Lewis, Derek	2011-present
Bedenk, Joe		Locksley, Mike	
Bedford, Vance		Loeffler, Scot	
Brannon, Buster		Lyle, Charlie	
Breaux, Don		Lyle, Sam	
Broadway, Rod		Maggio, Phil	
Brooks, Dan		Mattison, Greg	
Brown, Don		Mauer, John	
Broyles, Frank		McCallister, Sam	
Bugar, Mike			1946-1950
Cara, Mac		McCarney, Dan	
Carter, Kenny		McGeorge, Rich	
Cawthon, Rainey		McGowan, Bubba	
Clemons, Ben		McGraw, Sonny	
Coleman, Tonto	1950-1951	McKinney, George	
Collins, Jim	1990-2001	Miller, Bill	
Coughlin, Dan		Milligan, Mike	
Cowell, Warren		Mooney, Ottis	
Cubit, Bill		Morand, Elroy	1979
Daniels, Jack		Mullen, Dan	
Deal, Don		Mullins, Larry	
Dellastatious, Bill		Niblack, Jim	
Dermondy, Orville	1941	Norris, Rex	
Dickey, Jim	1986-1989	Pancoast, Fred	
Dicks, Wesley		Parker, Jim	
Disch, Dan		Patillo, Pat	
Dixon, Dwayne Dixon, Rand		Pierson, A.P	1928
Donaldson, John		Powell, Jim	1958-1961
Drayton, Stan		Proctor, Carlos	
Dunn, Jimmy		Pruett, Bob	
	1970-1977	Quinn, Dan	
Dupree, Sterling		Reaves, John	
Durkin, D.J	1961-1963 2010-present	Reed, Lambert	
Eibner, John		Robinson, Harvey	
,,,,,,,,,,,,,,,,,,,,,,,,,,,,,,,,,,,,,,,	1960-1965	Robinson, Travaris	2011-present
Ellenson, Eugene		Rodgers, Pepper	1960-1964
Farrior Sr., Rex		Rudgers, Jim	
Fedora, Larry		Ryder, I. E	
Foldberg, Hank		Sanders, Bob	
Fulcher, Bill		Sauer, John	
Fuller, Dave		Scarborough, Earl	
Fulton, Charles		Sebring, Tom	
Gardner, Jeff		Severin, Paul	
Gonzales, Billy		Shanahan, Mike	1980-1983
Green, Jack		Shoemaker, Perron	
Hall, Dale		Slowik, Bob	
Hall, Jack		Smith, Charles "Rabbit"	
Hardage, Lewis		Smith, Ty	
Hatfield, Ken		Spurrier, Steve	
Haynes, Jimmy		Stanley, Dutch	
Heater, Chuck	2005-2010	Stephens, Jimmy Ray	
Heimerdinger, Mike		Stoops, Bob	
Helton, Kim		Strong, Charlie	1988-1989,
Hevesy, John			1991-1994,
Higgins, Nash		Talbot, Randy	2003-2009 1978
Hoke, John		Tate, Charlie	
Holland, Lawson		Teevens, Buddy	
Holliday, John "Doc"		Thompson, Jack	
Holsinger, Joe	1928-1932	Thompson, John	
Hooser, Hobe		Tolbert, Tyke	2002
Hunley, Ricky	2001		

Trammell, Allen 1972-1977
Travis, Larry 1964-1967
Twomey, Ted 1946-1949
Van Fleet, James A 1922-1923
Verducci, Frank 2011-present
Webster, Jim 1974
Weis, Charlie 2011-present
Westbrook, Jack 1968-1969
White, Brian 2009-present

Wickline, Joe 2002-2004
Williams, Harold 1940
Wilson, Barry 1996-1997
Woodford, Mike 2002-2003
Yaralian, Zaven 1983-1987
Yon, Everett
Young, Bryant 2011-present
Zaunbrecher, Ed 2002-2004
Zook, Ron

# **Coordinators Since 1960**

Offen	ise
2011-present	.Charlie Weis
2009-2010	.Steve Addazio
2005-08	.Dan Mullen
2004	.Larry Fedora
2002-03	.Ed Zaunbrech
1990-2001	.Steve Spurrier
1989	.Whitey Jordan

1990-2001 Steve Spurrier
1989 Whitey Jordan
1988 Lynn Amedee
1984
1980-83 Mike Shanahan
1970-77 Jimmy Dunn
1969 Fred Pancoast
1965-68 Ed Kensler
1962-64 Pepper Rodgers
* Co-Coordinator in 2005-07

Ш	FICHSE
2011-present	Dan Quinn
	Teryl Austin
2003-2009	Charlie Strong*
2005-2007	Greg Mattison*
	John Thompson
	Jon Hoke
1996-98	Bob Stoops
	Bob Pruett
1991-93	Ron Zook
1990	Jim Bates
1988-89	Gary Darnell
	Zaven Yaralian
1985	Charlie Bailey
1981-84	Joe Kines
1970-78	Doug Knotts
	Gene Ellenson
1960-62	Jack Green

# NFL Coaching Staffs A Gator Touch

As of June 1, 2011, the following former Gator players and/or coaches are coaching in the NFL.

#### **GEORGE EDWARDS**

UF Graduate Assistant, 1991 Defensive Coordinator, Buffalo Bills

#### **CHAN GAILEY**

UF Player, 1971-73 Head Coach, Buffalo Bills

#### **IKE HILLIARD**

UF Wide Receiver, 1994-1996 Assistant Wide Receivers Coach, Miami Dolphins

#### JON HOKE

UF Defensive Coordinator, 1995-2001

Defensive Backs Coach, Chicago Bears

#### MIKE MULARKEY

UF Player, 1980-82 Offensive Coordinator, Atlanta Falcons

#### **GREG SAPORTA**

UF Assistant Strength Coach, 1981-88

Assistant Strength & Conditioning Coach, Denver Broncos

### **BRIAN SCHOTTENHEIMER**

UF Player, 1995-96

Offensive Coordinator, New York Jets

#### MIKE SHANAHAN

UF Coach, 1980-83

Head Coach, Washington Redskins

#### **BOB SLOWIK**

UF Coach, 1979-82 Defensive Backs Coach,

Washington Redskins

### **CEDRIC SMITH**

UF Player, 1986-89

Strength & Conditioning Coach, Houston Texans

#### TYKE TOLBERT

UF coach, 2002

Wide Receivers Coach, Denver

Broncos

#### **RICH TUTEN**

UF Strength & Conditioning Coach, 1979-88; 1993-94 Strength & Conditioning Coach,

Denver Broncos

# Florida Coaching Staffs

(1932-2010)

n	n.	10
	ш	ш

Addazio, Steve Associate Head Coach, Offensive Coordinator, Offensive Line Austin, Tervl Defensive Coordinator Cornerbacks Azzanni, Zach Wide Receivers Drayton, Stan Running Backs / Recruiting Coordinator Durkin, D.J. Linebackers/Special Teams Heater Chuck Co-Defensive Coordinator/Safeties Loeffler, Scott Quarterbacks Marotti, Mickey Director of Strength & Conditioning McCarney, Dan Assistant Head Coach/ Defensive Line Meyer, Urban Head Coach White, Brian Tight Ends

#### 2009

Addazio, Steve Offensive Coordinator, Offensive Line Bedford, Vance Cornerbacks Running Backs Carter, Kenny Recruiting Coordinator/ Wide Receivers Gonzales, Billy Assistant Defensive Heater, Chuck Coordinator/Safeties Quarterbacks Loeffler, Scot Marotti, Mickey Director of Strength & Conditioning
Assistant Head Coach, McCarney Dan Defense/Defenseive Line Head Coach Meyer, Urban Strong, Charlie Defensive Coordinator, Associate Head Coach, Linebackers White Brian Tight Ends

#### 2008

Assistant Head Coach, Addazio, Steve Offense/Offensive Line Bedford, Vance Cornerbacks Carter, Kenny Running Backs Gonzales, Billy Recruiting Coordinator/ Wide Receivers Heater, Chuck Assistant Defensive Coordinator/Safeties Hevesy, John Tight Ends/Assistant Offensive Line Marotti, Mickey Director of Strength & Conditioning McCarney, Dan Assistant Head Coach, Defense/Defenseive Line Mever, Urban Head Coach Offensive Coordinator/ Mullen, Dan Quarterbacks Strong, Charlie Defensive Coordinator, Associate Head Coach,

#### 2007

Linebackers

Addazio, Steve Offensive Line Drayton, Stan Running Backs Gonzales Billy Wide Receivers Recruiting Coordinator/ Heater, Chuck Cornerbacks Tight Ends/Assistant Hevesy, John Offensive Line Holliday, John "Doc" Associate Head Coach/ Safeties Director of Strength & Marotti, Mickey Conditioning Mattison, Greg Co-Defensive Coordinator/Defensive Line Meyer, Urban Head Coach Mullen, Dan Offensive Coordinator/ Ouarterbacks Strong, Charlie Assistant Head Coach/ Co-Defensive Coordinator/ Linebackers

#### 2006

Addazio, Steve

Drayton, Stan

Gonzales, Billy

Heater, Chuck

Hevesy, John

Marotti, Mickey

Mattison, Greg

Meyer, Urban

Mullen, Dan

Strong, Charlie

Holliday, John "Doc"

Tackles/Tight Ends Running Backs Wide Receivers Recruiting Coordinator/ Cornerbacks Guards/Centers Safeties Director of Strength & Conditioning Co-Defensive Coordinator/Defensive Line Coach Head Coach Offensive Coordinator/ Quarterbacks Co-Defensive Coordinator/ Linebackers

#### 2005

Addazio, Steve Tackles/Tight Ends Drayton, Stan Running Backs Gonzales, Billy Wide Receivers Heater, Chuck Recruiting Coordinator/ Cornerbacks Hevesy, John Guards/Centers Holliday, John "Doc" Safeties Marotti, Mickey Director of Strength & Conditioning Co-Defensive Mattison, Greg Coordinator/Defensive Line Coach Head Coach Meyer Urban Offensive Coordinator Mullen Dan Ouarterbacks Strong, Charlie Co-Defensive Coordinator/ Linebackers

#### 2004

Defensive Line Coach Anderson, Jerry Disch, Dan Secondary Coach Assistant Head Coach/ Dixon, Dwayne Inside Recievers Fedora, Larry Offensive Coordinator Locksley, Mike Running Backs Coach and Recruiting Coordinator Miller, Bill Assistant Coach / Linebackers Coach Strong, Charlie Defensive Coordinator Wickline, Joe Offensive Line / Running Game Coordinator Zaunbrecher, Ed Quarterbacks Coach Zook, Ron Head Coach

#### 2003

Anderson, Jerry Defensive Line Coach Assistant Head Coach Dixon, Dwayne Fedora, Larry Perimeter Offensive Game Coordinator Running Backs Coach and Recruiting Coordinator Locksley, Mike Miller, Bill Assistant Coach / Linebackers Coach Strong, Charlie Defensive Coordinator Wickline, Joe Offensive Line / Running Game Coordinator Woodford, Mike Defense / Special Teams Zaunbrecher, Ed Offensive Coordinator / Quarterbacks Coach Zook, Ron Head Coach

#### 2002

Anderson, Jerry

Dixon, Dwayne

Fedora, Larry

Odom, Jerry

Defensive Line Coach Wide Receivers Coach Run Game Coordinator / Running Backs Coach Outside Linebackers Coach / Special Teams

Thompson, John Defensive Coordinator / Middle Linebackers Coach Recruiting Coordinator / Tight Ends Coach Tolbert, Tyke Offensive Line Coach Wickline, Ioe Woodford, Mike Defensive Backs Coach Zaunbrecher, Ed Offensive Coordinator / Quarterbacks Coach Zook, Ron Head Coach

#### 2001

Brindise, Noah

Dixon, Dwayne

Holland, Lawson

Hunley, Ricky

Hunt, John

Odom, Jerry

Speronis, Iamie

Spurrier, Steve

Teevens, Buddy

Stephens, Jimmy Ray

Glass, Rob

Hoke, Jon

Collins, Jim

Graduate Assistant / Quarterbacks Assistant Outside Linebackers Coach / Special Teams Coordinator / Recruiting Coordinator Wide Recievers Coach Director of Strength and Conditioning Assistant Head Coach / Defensive Coordinator / Secondary Coach Running Backs Coach Defensive Line Coach Offensive Tackles Coach Inside Linebackers Coach Director of Football Administration Head Coach Offensive Line Coach / Run Game Coordinator Assistant Offensive Coordinator / Tight Ends

#### 2000

Defensive Line Coach / Broadway, Rod Defensive Tackles / Extra Point/Field Goal Block Coach Defensive Ends Coach / Collins, Jim Special Teams / Punt/ Punt Return Coach / Recruiting Coordinator Dixon, Dwayne Wide Receivers / Kickoff/Punt Returners Coach / Assistant Passing Game Coordinator Director of Strength and Glass, Rob Conditioning Assistant Head Coach / Hoke, Jon Defensive Coordinator / Secondary Coach Running Backs / Co-Special Teams Coach / Kickoff Teams/Hands Holland, Lawson Team Coach Offensive Tackles Coach Hunt, John Tight Ends - Running Game / Extra Point/ Field Goal Protection Sanders, Bob Assistant Defensive Coordinator / Linebackers Coach Spurrier, Steve Head Coach Stevens, Jimmy Ray Offensive Line / Centers and Guards Coach / Run Game Coordinator / Pass Protection Coord. Passing Game Coordinator / Tight Teevens, Buddy

### 1999

Ends/Wide Receivers /

Kickers/Snappers/ Holders Coach

Broadway, Rod Defensive Tackles Coach Recruiting Coordinator / Weakside and Middle Collins, Jim Linebackers Coach Assistant Head Coach / Dixon, Dwayne Receivers Coach Glass, Rob Director of Strength and Conditioning Hoke, Jon Defensive Coordinator / Secondary Coach

Special Teams Coordinator Offensive Tackles Coach Hunt, John Assistant Head Coach / Sanders Bob Defensive Ends and Strongside Linebackers Coach Head Coach / Offensive Spurrier, Steve Cooordi-nator / Quaterbacks Offensive Line Coach Stevens, Iimmy Ray

Tight Ends Coach /

(Centers and Guards)

Running Backs Coach

Holland, Lawson

Teevens, Buddy

#### 1998

Defensive Tackles Coach Broadway, Rod Collins, Jim Recruiting Coordinator / Weakside and Middle Linebackers Coach Dixon, Dwayne Assistant Coach / Wide Receivers Coach Assistant Offensive Franks, Carl Coordinator / Running Backs Coach Holland, Lawson Special Teams Coordinator / Tight Ends Coach Sanders, Bob Assistant Def. Coordinator / Defensive Ends and Strongside Linebackers Spurrier, Steve Head Coach / Offensive Coordinator Assistant Special Teams Spurrier Ir., Steve Coach / Assistant Offensive Coach Stephens, Jimmy Ray Offensive Line Coach Stoops, Bob Assistant Head Coach / Defensive Coordinator /

#### 1997

Secondary Coach

Broadway, Rod Defensive Tackles Coach Recruiting Coordinator / Weakside and Middle Collins, Jim Linebackers Coach Dixon, Dwayne Assistant Coach / Wide Receivers Coach Franks, Carl Assistant Offensive Coordinator / Running Backs Coach Holland, Lawson Tight Ends Coach / Co-Special Teams Coordinator Sanders, Bob Assistant Defensive Coordinator / Defensive Ends Coach Spurrier, Steve Head Coach Stevens, Jimmy Ray Offensive Line Coach Stoops, Bob Assistant Head Coach / Defensive Coordinator / Secondary Coach

Wilson, Barry

Collins, Jim

Franks, Carl

Stoops, Bob

1996 Defensive Tackles Coach Broadway, Rod Recruiting Coordinator / Weakside and Middle Linebackerss Coach Dixon, Dwayne Assistant Head Coach / Wide Receivers Coach Assistant Offensive Coordinator / Running Backs Coach Holland, Lawson Tight Ends Coach Sanders, Bob Assistant Defensive Coordinator / Defensive Ends Coach Spurrier, Steve Head Coach Stephens, Jimmy Ray Offensive Line Coach Assistant Head Coach / Defensive Coordinator / Secondary Coach Wilson, Barry Special Teams Coordinator / Strongside

Co-Special Teams

LB's Coach

Coordinator / Strongside

Broadway, Rod Defensive Tackles Coach Inside Linebackers Collins, Iim Coach / Recruiting Coordinator Assistant Coach / Wide Dixon, Dwayne Receivers Coach Assistant Offensive Franks, Carl Coordinator / Running Backs Coach Holland, Lawson Tight Ends Coach Pruett, Bob Defensive Coordinator / Defensive Backs Coach Assistant Defensive Sanders, Bob

Ends Coach Spurrier, Steve Head Coach Stephens, Jimmy Ray Offensive Line Coach Zook, Ron Assistant Coach / Special Teams Coordinator / NickelBacks and Strong Safeties Coach

Coordiantor / Defensive

#### 1994

Collins, Jim Recruiting Coordinator / Tight Ends Coach Wide Receiver Coach Dixon, Dwayne Inside Linebackers Franks, Carl Pruett, Bob Defensive Coordinator / Defensive Backs Coach Offensive Backfield Reaves, John Defensive Line Sanders, Bob Coordinator / Defensive Ends Coach Spurrier, Steve Head Coach / Offensive Coordinator / Quarterbacks Coach Stephens, Jimmy Ray Offensive Line Coach Strong, Charlie Assistant Head Coach / Defensive Tackles Coach Zook, Ron Nickelbackers Coach / Special Teams Coordinator

#### 1993

Assistant Head Coach / Anderson, Jerry Defensive Tackles Coach Assistant Defensive Collins, Jim Co-Coordinator / Inside Linebackers Coach Dixon, Dwayne Wide Receiver Coach Franks, Carl Tight Ends Coach / Recruiting Coordinator Sanders, Bob Assistant Defensive Co-Coordinator / Gatorbacks and Banditbacks Coach Head Coach / Offensive Spurrier, Steve Coordinator / Quaterbacks Coach Stephens, Jimmy Ray Runningbacks Coach Strong, Charlie Defensive Ends Coach Zook, Ron Defensive Coordinator /

#### 1992

Defensive Backs Coach

Assistant Head Coach / Defensive Tackles Coach Anderson, Jerry Assistant Defensive Co-Coordinator / Inside Collins, Jim Linebackers Coach Dixon, Dwayne Wide Receiver Coach Franks, Carl Runningbacks Coach / Recruiting Coordinator Offensive Line Coach McGeorge, Rich Tight Ends Coach Reaves, John Sanders, Bob Assistant Defensive Co-Coordinator / Gatorbacks and Banditbacks Coach Head Coach Spurrier, Steve Strong, Charlie Defensive Ends Coach Zook, Ron Defensive Coordiantor / Defensive Backs Coach

#### 1991

Anderson, Jerry

Dixon, Dwayne

McGeorge, Rich

Reaves, John

Sanders, Bob

Spurrier, Steve

Strong, Charlie

Anderson, Jerry

Bates, Jim

Collins, Jim

Dixon, Dwayne

Franks, Carl

Marcum, Tim

Reaves, John

Sanders, Bob

Spurrier, Steve

McGeorge, Rich

Zook, Ron

Franks, Carl

Collins, Iim

Assistant Head Coach / Defensive Tackles Coach Assistant Defensive Co-Coordinator / Inside Linebackers Coach Wide Receivers Coach Recruiting Coordinator and Running Backs Coach Offensive Line Coach Tight Ends Coach Assistant Defensive Co-Coordinator / Outside Linebackers Coach / Gatorbacks Coach Head Coach Defensive Ends Coach Defensive Coordinator / Defensive Backs Coach

#### 1990

Defensive Tackles Coach Defensive Coordinator / Secondary Coach Weakside Linebackers Coach / Strong Safeties Coach Wide Receivers Coach Running Backs Coach Inside Linebackers Coach Offensive Line Coach Tight Ends Coach Defensive Ends Coach Head Coach

Tight Ends and Special Anderson, Jerry Teams Coach Quaterbacks Coach Cubit Bill Darnell, Garv Defensive Coordinator, Inside Linebackers Coach Defensive Backs Coach Dickey, Jim Hall, Galen Head Coach Jordan, Whitey Offensive Coordinator and Runningbacks Coach Wide Receivers Coach Kokemoor, Roy Maggio, Phil Offensive Line Coach Norris, Rex Defensive Line Coach Strong, Charlie Outside Linebackers Coach

### 1988

Amedee, Lynn Offensive Coordiantor / Ouarterbacks Coach Tight Ends Coach / Anderson, Jerry Special Teams Coach Defensive Coordinator / Inside Linebackers Darnell, Gary Coach Defensive Backs Coach Dickey, Jim Hall, Galen Head Coach Kirksey, Larry Running Backs Coach Wide Receivers Coach Kokemoor, Roy Maggio, Phil Offensive Line Coach Norris, Rex Defensive Line Coach Strong, Charlie Outside Linebackers

#### 1987

Tight Ends / Special Anderson, Jerry Teams Coach Brooks, Dan Defensive Line (Middle Guards) Coach Coughlin, Dan Defensive Line Coach Inside Linebackers Dickey, Jim Coach Head Coach Hall, Galen Wide Receivers Coach / Heimerdinger, Mike Quarterbacks Coach Runningbacks Coach Kirksey, Larry Maggio, Phil Offensive Line Coach Smith, Ty Outside Linebackers Coach Defensive Coordinator / Yaralian, Zaven Defensive Backs Coach

#### 1986

Anderson, Jerry

Special Teams Coach

Brooks Dan Defensive Line Coach Coughlin, Dan Defensive Line Coach Dickey, Jim Inside Linebackers Coach Hall Galen Head Coach Heimerdinger, Mike Wide Receivers Coach Running Backs Coach Kirksev, Larry Maggio, Phil Smith, Ty Offensive Line Coach Outside Linebackers Coach Tuten, Rich Strength and Conditioning Coach Yaralian, Zaven Defensive Coordinator and Defensive Backs Coach

#### 1985

Special Teams Coach Anderson, Jerry Bailey, Charlie Defensive Coordinator / Inside Linebackers Brooks, Dan Defensive Line Coach Coughlin, Dan Defensive Line Coach Hall, Galen Head Coach Heimerdinger, Mike Wide Receivers Coach Kirksey, Larry Running Backs Coach Maggio, Phil Offensive Line Coach Smith, Ty Outside Linebackers Coach Strength and Conditioning Coach Defensive Backs Coach Tuten, Rich Yaralian, Zaven

1984 Adams, Dwight Assistant Head Coach for Personnel and Administration (Special Teams) Coughlin, Dan Defensive Line Coach Hall, Galen Offensive Coordinator and Quarterbacks Coach Heimerdinger, Mike Wide Receivers Coach Kines, Joe Assistant Head Coach (Defensive Coordinator, Inside Linebackers Coach) Kirksey, Larry Running Backs Coach Offensive Line Coach Maggio, Phil Pell, Charley Head Coach Outside Linebackers Coach Tuten, Rich Strength and Conditioning Coach Defensive Backs Coach Yaralian, Zaven

### 1983

Smith, Ty

Special Teams and Squad Development Coach Adams, Dwight Coughlin, Dan Defensive Line Coach Heimerdinger, Mike Wide Receivers Coach Kendrick Vince Running Backs Coach Kines, Joe Defensive Coordinator / Inside Linebackers Coach Maggio, Phil Offensive Line Coach Pell, Charley Head Coach Shanahan, Mike Assistant Head Coach / Offensive Coordinator / Quarterbacks Coach Smith, Ty Outside Linebackers Coach Tuten, Rich Strength and Conditioning Coach Yaralian, Zavan Defensive Backs Coach

1982 Adams, Dwight Outside Linebackers / Special Teams Coach Defensive Secondary Andrews, Mickey Coach Bugar, Mike Defensive Line Coach Gardner, Jeff Assisntant Offensive Line Coach Kendrick, Vince Running Backs Coach Kines, Joe Defensive Coordinator / Inside Linebackers Coach Maggio, Phil Offensive Line Coach Administrative Assistant McGraw, Sonny / Head of Recruiting

McGriff, Lee Pell, Charley Shanahan, Mike

Slowik, Bob Tuten, Rich Wide Receivers Coach Head Coach Offensive Coordinator / Quarterbacks Coach Assistant Defensive Backfield Coach Strength Coach

#### 1981

Adams, Dwight Outside Linebackers / Special Teams Coach Andrews, Mickey Defensive Secondary Bugar, Mike Defensive Line Coach Kendrick, Vince Running Backs Coach Defensive Coordinator / Inside Linebackers Kines, Joe Coach Maggio, Phil Offensive Line Coach (Tackles and Tight Ends) Administrative Assistant McGraw, Sonny / Head of Recruiting McGriff, Lee Wide Receivers Coach Pell, Charley Head Coach Rudgers, Jim Offensive Line Coach (Centers and Guards) Shanahan, Mike Offensive Coordinator / Quarterback Coach Slowik, Bob Assistant Defensive Backfield Coach Tuten, Rich Strength Coach

#### 1980

Adams, Dwight

Kendrick, Vince

Bugar, Mike

Kines, Joe

King, Jim

Knight, Virgil

Lyle, Charlie

Maggio, Phil

McGriff, Lee

Parker, Jim

Pell, Charley

Slowik, Bob

Waters, Wright

Brown, Don

Dickey, Doug

Helton, Kim

Knotts, Doug

Lyle, Charlie

McGriff, Lee

Spurrier, Steve

Stephens, Jimmy

Talbot, Randy

Thompson, Jack

Parker, Jim

Shanahan, Mike

McGraw, Sonny

Defensive Ends Coach Defensive Line Coach Running Backs Coach Linebackers Coach Offensive Line Coach Strength Coach Defensive Backs Coach Assistant Offensive Line Coach Administrative Assistant / Head of Recruiting Wide Receivers Coach Administrative Assistant Head Coach Offensive Coordinator Quarterbacks Coach Assistant Defensive Backfield Coach Assistant Athletic Director / Student Life

## 1979

Adams, Dwight Defensive Ends Coach Aldridge, Denny Dicks, Wesley Ouarterbacks Coach Assistant Offensive Line Coach Ienkins, Pete Defensive Line Coach Linebackers Coach Kines, Joe Offensive Line Coach Knight, Virgil Strength Coach Lyle, Charlie Defensive Backs Coach McGraw, Sonny Administrative Assistant / Head of Recruiting McGriff, Lee Wide Receivers Coach Running Backs Coach Morand, Elroy Parker, Jim Administrative Assistant Pell, Charley Head Coach Waters, Wright Academic Counselor

> 1978 Tight End Coach / Chief Recruiter Head Coach Offensive Line Coach Defensive Coordinator / Linebackers Coach Defensive Secondary Coach Wide Receivers Coach Assistant Offensive Backfield Coach Offensive Backfield Coach / Ouaterbacks Coach / Running Backs Coach Offensive Line Coach Recruiting / Alumni Association Assistant Defensive Line Coach

	1977
Brown, Don	Tight End and Tackle Coach / Chief Recruite
Dickey, Doug	Head Coach
Dunn, Jimmy	Offensive Coordinator
Hall, Jack	Kickers and Weights Coach
Hatfield, Ken	Wide Receivers and Running Backs Coach
Helton, Kim	Interior Offensive Line Coach
Knotts, Doug	Defensive Coordinator Defensive Linebackers Coach
Reed, Lambert	Defensive Interior Coach
Thompson, Jack	Defensive Ends Coach
Trammell, Allen	Defensive Secondary Coach

Brown, Don

Brown, Don

Tight Ends and Tackles

Coach / Chief Recruiter Dickey, Doug Head Coach Offensive Coordinator Dunn, Jimmy Kickers and Weights Hall, Jack Coach Hatfield, Ken Wide Receivers Coach / Running Backs Coach Helton, Kim Interior Offensive Line Coach Johnson, Brooks Recruiting / Sprint Coach Knotts, Doug Defensive Coordinator / Defensive Linebackers Coach Niblack, Jim Head Junior Varsity Coach Reed, Lambert Defensive Interior Coach Defensive Ends Coach Thompson, Jack Trammell Allen Defensive Secondary Coach

#### 1975

Tight Ends and Tackles Coach / Administrative Dickey, Doug Head Coach Dunn, Jimmy Offensive Coordinator Fuller Dave Scout Team / Kickers Coach Fulton, Charles Recruiting Coordinator / Scouting / Junior Varsity Coach Hall, Jack Head Freshman Coach Hatfield, Ken Wide Receivers Coach Interior Offensive Helton, Kim Lineman Coach Knotts, Doug Defensive Coordinator / Defensive Linebackers Coach Reed, Lambert Defensive Interior Thompson, Jack Defensive Ends Coach Trammell, Allen Defensive Secondary

#### 1974

Coach

Wide Receivers Coach Breaux, Don Tight Ends and Tackles Brown, Don Coach / Administrative Assistant Carr, Bill Academic Supervisor / Assistant Coach / Scout Head Coach Dickey, Doug Dunn, Iimmy Offensive Coordinator Fuller, Dave Scout Team Coach Fulton, Charles Recruiting Coordinator / Scouting / Freshman Coach Hall, Jack Head Freshman Coach Hatfield, Ken Defensive Secondary Coach Interior Offensive Line Helton, Kim Coach Knotts, Doug Defensive Coordinator / Defensive Linebackers Coach Thompson, Jack Defensive Line Coach Trammell, Allen Defensive Ends Coach

Freshman Defense and

Scouting / Recruiting

Webster, Jim

#### 1973

Breaux, Don

Brown, Don

Carr. Bill

Dickey, Doug

Dunn, Jimmy

Fuller, Dave

Hall, Jack

Hatfield, Ken

Helton, Kim

Knotts, Doug

Thompson, lack

Trammell, Allen

Brown, Don

Carr, Bill

Deal, Don

Dickey, Doug

Dunn, Jimmy

Fuller, Dave

Hall, Jack

Hatfield, Ken

Haynes, Jimmy

Knotts, Doug

Thompson, Jack

Trammell, Allen

Brown, Don

Deal, Don

Dickey, Doug

Dunn, Jimmy

Fuller, Dave

Hatfield, Ken

Havnes, Jimmy

Infante, Lindy

Knotts, Doug

Thompson, Jack

Brown, Don

Deal, Don

Fulcher, Bill

Fuller, Dave

Hall, Jack

Iones, Jack

Hall, Jack

Fulton, Charles

Fulton, Charles

Wide Receivers Coach Tight Ends and Tackles Coach / Administrative Assistant Academic Supervisor / Assistant Coach and Scout Head Coach Offensive Coordinator / Ouarterbacks Coach / Running Backs Coach Scout Team Head Coach Freshman Backfield and Scouting Freshman Team Head Coach Defensive Secondary Coach Interior Offensive Line Coach Defensive Coordinator / Defensive Linebackers Coach Defensive Line Coach Freshman Defensive Coach and Recruiting

### 1972

Tight Ends and Tackles Coach / Administrative Assistant Academic Supervisor / Assistant Coach / Scout Running Backs Coach Head Coach Offensive Coordinator / Ouarterbacks Coach / Split Receivers Coach Scout Team Coach Freshman Backfield and Scouting Head Freshman Coach Defensive Secondary Coach Offensive Line Coach Defensive Coordinator / Defensive Linebackers Coach Defensive Line Coach Freshman Defensive Coach and Recruiting

#### 1971

Tight Ends Coach / Administrative Assistant Head Freshman Coach / Academic Supervisor Head Coach Offensive Coordinator / Quarterbacks Coach / Wide Receivers Coach Scout Team Coach Chief Recruiting Coordinator / Assistant Coach Defensive Secondary Coach Offensive Line Coach Running Backs Coach Defensive Ends Coach Defensive Coordinator / Defensive Linebackers Coach Defensive Interior Coach

l 1970 Defensive Secondary Coach Assistant Scout Team Coach / Academic Supervisor Dickey, Doug Head Coach Offensive Coordinator / Dunn, Jimmy Quarterbacks Coach / Wide Receivers Coach Offensive Line Coach Scout Team Coach Chief Recruiting Coordinator / Assistant Coach Haynes, Jimmy Head Freshman Coach

Infante, Lindy Running Backs Coach Knotts, Doug Defensive Coordinator / Defensive Interior Coach Recruiting Coordinator / Freshman Backs Coach McGowan, Bubba McKinney, George Linebackers Coach

#### 1969

Defensive Ends Coach

Thompson, Jack

Thompson, Jack

Westbrook, Jack

Brown, Don Defensive Backfield Coach Assistant Head Coach / Ellenson, Eugene Head Defensive Coach Fuller, Dave Scout-Team Coach Head Football Coach, Graves, Ray Director of Athletics Havnes, Jimmy Offensive Assistant Infante, Lindy Head Freshman Coach Kensler, Edward Offensive Line Coach McGowan, Bubba Wide Receivers Coach Head Offensive Coach / Pancoast, Fred Offensive Backfield Coach Smith, Charles (Rabbit) Head Recruiter Defensive Interior Thompson, Jack Lineman Coach Westbrook, Jack Freshman Backfield / Scouting / Academic

Supervisor

1968 Brown, Don Defensive Backfield Coach Assistant Head Coach / Ellenson, Eugene Head Defensive Coach Fuller, Dave B-Team Coach Head Coach Graves, Ray Head Freshman Coach Haynes, Jimmy Infante, Lindy B-Team Coach Head Offensive Coach / Kensler, Edward Offensive Line Coach McGowan, Bubba Offensive End Coach Pancoast, Fred Offensive Backfield Coach Smith, Charles (Rabbit) Head Recruiter Defensive Interior Line

Freshman Backfield /

Scouting / Academic Supervisor

1967 Brown, Don Defensive Ends Coach Ellenson, Eugene Assistant Head Coach / Head Defensive Coach Fuller, Dave B-Team Coach Graves, Ray Head Coach / Director of Athletics Kensler, Edward Head Offensive Coach / Offensive Line Coach Kinard, Billy Defensive Backfield Coach Offensive Ends Coach McGowan Bubba Pancoast, Fred Offensive Backfield Coach Smith, Charles (Rabbit) Head Recruiter Thompson III, Jack B-Team Coach Travis, Larry Head Freshman Coach

#### 1966

Brown, Don Defensive End Coach Assistant Head Coach/ Ellenson, Gene Head Defensive Coach Fuller, David B-Team Coach Head Coach Graves, Ray Kensler, Ed Head Offensive Coach/ Offensive Line Coach Kinard, Billy Defensive Backs Coach McGowan, Bubba Offensive Ends Coach Pancoast, Fred Offensive Backfield Coach Smith, Charles (Rabbit) Head Recruiter Thompson III, Jack B-Team Coach Travis, Larry Head Freshman Coach

#### 1965

Defensive End Coach Head B-Team Coach/ Head Scout Assistant Head Coach/ Head Defensive Coach

Fuller, David Head Freshman Coach Graves, Ray Head Coach Kensler, Ed Head Offensive Coach/ Offensive Line Coach Kinard, Billy Defensive Backs Coach McGowan, Bubba Offensive Ends Coach Pancoast, Fred Offensive Backfield Coach Smith Charles (Rabbit) Head Recruiter Assistant B-Team Coach Travis, Larry

#### 1964

Brown, Don

Eibner, John

Fuller, Dave

Graves, Ray

Kensler Ed

Kinard, Billy

Travis, Larry

Brown, Don

Dunn, Jimmy

Eibner, John

Ellenson, Gene

Fuller, Dave

Graves Ray

Green, Jack

Rodgers, Pepper

Donaldson, John

Dunn, Jimmy

Eibner, John

Ellenson, Gene

Fuller, Dave

Graves, Ray

Green, Jack

Mauer, John

Powell, Jim

Rodgers, Pepper

Scarborough, Earl

Pancoast, Fred

Defensive End Coach Head Scout / B-team Coach Ellenson, Gene Defensive Coordinator Freshman Head Coach Head Coach Offensive Line Coach Defensive Backs Coach Offensive Ends Coach Rodgers, Pepper Offensive Coordinator Smith, Charles (Rabbit) Head Recruiter B-Team Assistant

#### 1963

Brown, Don Offensive Line Coach Donaldson, John Head Freshman Coach Dunn, Jimmy Defensive Backfield Coach Head Recruiter Dupree, Sterling Eibner, John Assistant Coach / Head Scout Ellenson, Gene Defensive Coach Fuller, Dave Assistant Varsity Coach Graves, Ray Head Coach / Áthletic Director Mooney, Ottis Assistant Defensive Coach Rodgers, Pepper Offensive Coordinator

#### 1962

Assistant Defensive Line Coach Donaldson, Jack Defensive Backfield Assistant Backfield Coach Dupree, Sterling Head Recruiter Assistant Coach / Head Scout Offensive Line Coach Head Freshman Coach Head Coach / Athletic Director Athletic Director Assistant / Defensive Offensive Coordinator

1961 Donaldson, John Assistant Coach Dunn, Jimmy Assistant Coach Dupree, Sterling Assistant Coach/Head Recruiter Eibner, John Assistant Coach/Head Scout Ellenson, Gene Assistant Coach Fuller, Dave Assistant Coach Graves, Ray Head Coach / Athletic Director Green, Jack Assistant Coach Powell, Jim Assistant Coach Rodgers, Pepper Assistant Coach

1960 Assistant Coach Full Student Assistant Coach Assistant Coach / Head Scout Assistant Coach Freshman Football Coach Head Coach / Athletic Director Assistant Coach Defensive End Coach Offensive End Coach Assistant Coach Linebacker Coach

Brown, Don

Eibner, John

Ellenson, Gene

Cara, Mac Foldberg, Hank Fuller, Dave

Hooser, Hobe Jones, Dick Lyle, Sam Mauer, John

Powell, Jim Robinson, Harvey Scarbrough, Earl Woodruff Bob Offensive Backfield Coach Offensive Line Coach Defensive Backfield Coach Defensive Line Coach Assistant Coach Assistant Coach Defense End Coach / Linebacker Coach Head Freshman Coach

Assistant Coach

Director

Coach

Coach

Head Coach / Athletic

Offensive Backfield

Offensive Line Coach

Defensive Backfield

Defensive Line Coach

Defense End Coach

Head Freshman Coach

Head Backfield Coach

Assistant Coach

Assistant Coach

Assistant Coach

Head Scout / Assistant

Offensive Line Coach

Defensive Line Coach

Defense End Coach

Head Backfield Coach

Head Coach / Athletic

Assistant Coach

Assistant Coach

Assistant Coach

Assistant Coach / Head

Offensive Line Coach

Defensive Line Coach

Defensive Ends Coach

Head Backfield Coach

Head Coach / Athletic Director

Freshman Football

Assistant Backfield

Assistant Coach

Coach

Director

Assistant Backfield

Coach

### 1958

Cara, Mac Foldberg, Hank Fuller, Dave

Hooser, Hobe Jones, Dick Mauer, John Powell, Jim Robinson, Harvey Scarbrough, Earl Woodruff, Bob

Head Coach / Athletic Director

Cara, Mac Eibner, John

Foldberg, Hank Fuller, Dave

Hooser, Hobe Jones, Dick Mauer, John Robinson, Harvey Scarbrough, Earl Woodruff, Bob

1956

Cara, Mac Eibner, John

Foldberg, Hank Fuller, Dave

Hooser, Hobart Jones, Dick Mauer, John Robinson, Harvey Tate, Charlie

Woodruff, Bob

Cara, Mac

Eibner, John
Foldberg, Hank
Fuller, Dave
Hall, Dale
Hooser, Hobe
Jones, Dick
Mauer, John
Robinson, Harvey

Woodruff, Bob

Assistant Coach Head Scout / Assistant Coach Offensive Line Coach

Offensive Line Coach
Freshman Coach
Offensive Backs Coach
Defensive Line Coach
Assistant Coach
Defensive Ends Coach
Defensive Backs Coach
Head Coach / Athletic

#### 1954

Cara, Mac Eibner, John Foldberg, Hank

Fuller, Dave Hall, Dale Hooser, Hobe Jones, Dick Mauer, John

Woodruff, Bob

Backfield Coach Head Scout Offensive Line and Ends Coach Freshmen Coach Offensive Backs Coach Defensive Line Coach

Defensive Backs and Ends Coach Head Coach / Athletic Director

Offensive Line and Ends

Offensive Backs Coach

Defensive Line Coach

Freshmen Coach

#### 1953

Head Scout

Defensive Back

Assistant Coach

Freshmen Coach

Linebackers

Assistant Coach

Head Scout

Coach Assistant Backfield

Director

Defensive Backs and

Quarterbacks Coach

Head Coach / Athletic

Offensive Line and Ends

Defensive Line Coach

Head Backfield

Ends Coach

Director

Freshmen Coach

Assistant Coach

Defensive Backs and

Head Coach / Athletic

Coach

Eibner, John Foldberg, Hank

Fuller, Dave Cara, Mac Hooser, Hobart Lyle, Sam Powell, Jim Mauer, John

Rauch, John Woodruff, Bob

# 1952

Cara, Mac Eibner, John Foldberg, Hank

Fuller, Dave Hooser, Hobe Robinson, Harvey Jones, Dick Mauer, John

Scarbrough, Earl Woodruff, Bob Coleman, Tonto

Dellastatious, Bill Eibner, John Fuller, Dave Hooser, Hobe Kynes, Jimmy Mauer, John Montsdeoca, Fred Sauer, John

Woodruff, Bob

Offensive Ends Coach /

Head B-Team and Freshmen Assistant Coach Offensive Line Coach Assistant Coach Defensive Line Coach Student Assistant Defensive Backs Coach Student Assistant Offensive Backs Coach Head Coach / Athletic

#### 1950

Battista, Mush Broyles, Frank Coleman, Tonto Eibner, John Fuller, Dave Hooser, Hobe McAllister, Sam Sauer, John Woodruff, Bob

Freshman Assistant
Defensive Backs Coach
Head Freshman Coach
Offensive Line Coach
Freshman Assistant
Defensive Line Coach
B-Team Coach
Offensive Backs Coach
Head Coach / Athletic
Director

Freshman Line Coach

Backfield Coach

Coach

Freshman Backfield

Scout Team Coach

#### 1949

Batista, Julius "Mush' Dupree, Sterling Fuller, Dave

McAllister, Sam Severin, Paul Shoemaker, Perron Twomey, Ted Wolf, Raymond "Bear'

Head Freshman Coach End Coach Line Coach Head Coach / Athletic Director

#### 1948

Batista, Julius "Mush" Dupree, Sterling Fuller, Dave

McAllister, Sam Severin, Paul Twomey, Ted Wolf, Raymond "Bear" Freshman Line Coach Backfield Coach Freshman Backfield Coach Head Freshman Coach End Coach Line Coach Head Coach / Athletic Director

## 1947

Batista, Julius "Mush" Brannon, Buster Fuller, Dave McAllister, Sam Severin, Paul Twomey, Ted Wolf, Raymond "Bear' Assistant Coach Backfield Coach Assistant Coach Freshman Coach End Coach Line Coach Head Coach / Athletic

#### 1946

Batista, Julius "Mush" Brannon, Buster McAllister, Sam Fuller, Dave Severin, Paul Twomey, Ted Wolf, Raymond "Bear"

Assistant Coach Backfield Coach Freshman Coach Assistant Coach End Coach Line Coach Head Coach / Athletic

#### 1941

McCallister, Sam Mullins, Larry Leib, Tom Backfield Coach Line Coach Head Coach

#### 1938

Stanley, Dutch McCallister, Stanley Proctor, Carlos Sander, Rod Hardage, Lewis Cody, Josh Assistant Coach Assistant Coach Assistant Coach Assistant Coach Assistant Coach Head Coach

#### 1936

Stanley, Dutch Dixon, Rand Proctor, Carlos Hardage, Lewis Cody, Josh

Assistant Coach Assistant Coach Assistant Coach Assistant Coach Head Coach

#### 1934

Bowyer, Ernest (Goof) Clemons, Ben Stanley, Dennis (Dutch) Assistant Coach Assistant Coach Head Coach

#### 1933

Bowyer, Ernest (Goof) Clemons, Ben Lavin, Chuck Patillo, Pat Stanley, Dennis (Dutch) Assistant Coach Assistant Coach Assistant Coach Assistant Coach Head Coach

#### 1932

Cawthon, Rainey Bowyer, Ernest (Goof) Clemons, Ben Patlillo, Pat Stanley, Dennis (Dutch) Assistant Coach Assistant Coach Assistant Coach Assistant Coach Head Coach

# Letterwinners

Α
Abbott, Frederic M
Abdelnour, Thomas A 1967, 68, 69
Ackerman, Brady
Adams, Andre E
Adams, Lawrence H
Adams, Roger
Adkins, Mitty
Adkins, Robert M
Agee, Joseph R., III
Alajajian, Nick 2010
Albertson, Arthur
Albury, Charles D
Alderman, Tom
Alexander, Bennie 1998, 99, 2000, 0
Alford, Lutrell
Allen, Joseph L
Allen, Richard A 1956, 57, 59
Allen, Tremayne
Allen, William Theo
Alli, Stephen
Alvarez, Carlos
Amelung, Frank A., Jr
Anderson, Anthony L
Anderson, B. G
Anderson, C. A
Anderson, Charlie (Neal) 1982, 83, 84, 85
Anderson, Eric
Anderson, Jerry D 1964, 65, 60
Anderson, Kris H
Anderson, Markihe 2006, 07, 08, 09
Anderson, Myrick R
Anderson, R. T
Anderson, Tom
Anderson, W. F
Anthony, Reidel
Antwine, Brandon
Archie, Pete
Arfaras, Nicholas I 1958, 59, 60
Armstrong, Scott W
Armstrong, Trace
Ash, Terry D
Atkins, Avery
Augustine, Zephrin 2002, 03, 04
Aust Clifton F 1071 72 73
Aust, Clifton E
Asser William 1057.59
Ayers, William
В
Badeaux, Ernie         1990           Baeszler, Marquis C.         1964, 65, 60
baeszler, Marquis C 1964, 65, 60
Bagwell, Archie
Bailey, Cory
Baker, Dallas 2003, 04, 05, 06

Λ

Baker, Jay S
Baker, P. O
Baker, Tyrone
Balas, Leonard C
Baldry, Derek
Baldwin, Gregory S
Ball, Clinton R
Ball, Neiron
Barber, John
Barber, Terence B 1988, 89, 90
Barber, Vernon S 1973, 74, 75, 76
Barchan, Joseph
Barfield, John W
Barker, Allie
Barnard, David 1992, 93, 94, 95
Barnes, Donald L
Barnhart, David L
Barr, Jimmy D
Barrett, Donald James 1964, 65, 66
Barrington, Glenn
Barrow, Gregory John
Barrow, John B
Barrs, Albert
Bartleson, Charles
Bartley, Ephesians 1988, 89, 90, 91
Bartley, Jason 1992, 93, 94, 95
Bartruff, Wm. Owen 1986, 87, 88
Bass, Billy
Bates, James 1993, 94, 95, 96
Batten, Thomas E., Jr 1960, 61
Battista, Julius B
Battle, Ronnie
Beach, James E
Beauchamp, Tim. 1995, 96, 97
Beaver, James E
Beavin, Paul T
Beck, Cecil
Beck, George
Beckman, Lars E
Beckwith, Jack
Beeler, P. R
Beemer, Gary
Belden, Douglas R 1946, 47, 48
Bell, Kerwin D 1984, 85, 86, 87
Bell, Reed
Bell, Steven
Bell, William R
Benjamin, Basil
Bennek, William I
Bennett, Bruce 1963, 64, 65
Bennett, Franklin
Beno, Andy
Benson, James E., Jr 1964, 65, 66
Bentfrou, W
Berlin, Brock
Bernhard, Drayton
,,

Bernhardt, James T., III	1963, 6
Berry, John J	193
Bethea, L. R	1928, 29, 3
Bie, O. A	192
Bilinski, Leo	193
Bilkie, Chris	1991, 92, 93, 9
Billett, Rodney Charles	1982, 83, 8
Billins, Mike V	
Bilyk, Gerald L	1952, 53, 5
Bishop, Homer	192
Bishop, Howard	
Bishop, Thomas W	1946, 4
Black, Ahmad	2007, 08, 09, 1
Blackett, Roderick	2007, 0
Blair, Richard H	195
Blair, Steven S	1975, 76, 7
Blalock, Jack	1937, 3
Blank, Ralph	194
Blackshear, Cheston	1996, 97, 98, 9
Blavi, Richard H	195
Blaylock, Andrew	200
Bludworth, David H	196
Boardman, Hollis C	1971, 72, 7
Boateng, Nyan	200
Boedy, Robert F	1972, 7
Bolduc, Norman	199
Bolton, William O., Jr	1954, 55, 5
Bond, John S., Jr	192
Bond, William B	192
Boney, Clark H., Jr	1955, 56, 5
Bono, Louis	
Booker, William E	1954, 55, 5
Booth, James K	197
Borajkiewicz, Joseph L	198
Bostic, Jonathan	
Bowden, David R	1972, 7
Bowen, Hunter S	1969, 7
Bowen, Paul	199
Bowyer, Ernest J	
Bracken, Andrew J	1941, 4
Bradley, Victor Andrew	
Branch, Harold T	
Brandon, Michael B	
Brannon, C. S	191
Brannon, Hill, Jr	1950, 51, 5
Brantley, John, IV	2008, 09, 1
Brantley, John, III	
Brantley, Scot E	
Brantley, Richard A	
Braun, Chris	
Bray, H. Thompson	194/, 4
Brewer, Rodney L	1984, 85, 8
Bretsch, Kenneth P	1005.06.0
Brindise, Noah	1995, 96, 9
Brinson, Larry S	17/3, /4, /3, /
Dioadus, Loren A	174/, 40, 49, 7

Brock, Paul
Brodsky, Joe 1953, 54, 55, 56
Brodsky, Joseph, Jr
Bromley, Chris R 1987, 88, 89, 90
Bromley, Philip Eugene. III 1981, 82, 83, 84
Brooks, Hubert E
Brooks, Nick
Brooks, Rodney Andrew
Brown, Aaron
Brown, Alex
Brown, Ben
Brown, Donald E
Brown, J. Alton
Brown, J. Henry 1984, 85, 86, 87
Brown, Jeremy
Brown, Johnell 1979, 80, 81, 82
Brown, Joseph B
Brown, Lomas
Brown, Merrell R
Brown, Mike
Brown, Paul
Brown, Ray T 1952, 53, 54, 55
Brown, Richard
Brown, Teako
Brown, Trell
Brown, Vernell, Sr
Brown, Vernell, Jr
Brown, Varoly Agusta 1979, 80, 81, 82
Brown, Wallace
Browne, Richard S 1971, 72, 73
Browning, Pat 1995, 97
Brumbaugh, Carl
Brumby, Robert
Bryan, Joe
Bryan, Scott 1996, 97, 98
Bryan, William E
Bryant, G. K
Bucha, Mike
Buchanan, Richard A
Buck, Shaw
Buie, A. P
Bullard, Thaddeus 1997, 98, 99, 2000
Bullock, Carlos E
Bullock, J. R
Burch, Shannon Leonard
Burden, Gregory H
Burdgess, Derrick E
Burford, Robert R
Burgess, John E 1952, 53, 54, 55
Burgess, Rick
Burke, William C
Burnett, John
Burnett, P. H
Burnett, Webbie D
Burns, Jack C
Burroughs, John




Carlos Alvarez (1969-71)
Selected to Verizon
Academic All-America Hall of
Fame in 1989. Now a lawyer
in Tallahassee.



Neal Anderson (1982-85)
First-round NFL selection by the Chicago Bears in 1986 and now a business executive in Chicago and Florida.



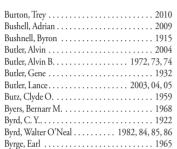
Trace Armstrong (1988)
First-round NFL selection
by the Chicago Bears in 1989.
Former president of NFL Players
Association. Fifteen-year veteran
in the league.




**Tim Aydt (1975-77)** Academic Counselor at the University of Florida.



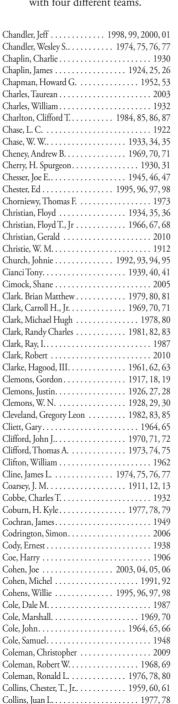
Lomas Brown (1981-84)
First-round NFL selection by Detroit
in 1985. Played 19 years in the NFL.
Played on Tampa Bay's 2002 Super
Bowl-winning team.



byrge, cari	170)
C	
Cahill, Leo	1939 40 41
Cain, Herbert A	
Cain, Hunter	
Cain, John J	
Caldwell, Andre	
Caldwell, Reche	
Calhoun, Kelvin	
Callahan, Melton V	
Cameron, Glenn S	
Cameron, Jeff	
Campbell, Jayme	
Campbell, Mark	
Canova, W. F.	
Cansler, Dale B	
Capel, John	
Cappleman, H.L.	
Carey, Craig	
Carlton, James M	
Card, Jack D	
Carlisle, Cooper	
Carlton, R. A.	
Carlton, T. Hoyt	
Carodine, Miguel	
Carpenter, Darrell	
Carpenter, Darrell F	19/3, /4, /5, /6
Carr, Earl	
Carr, William C	
Carroll, Bo	. 1997, 98, 99, 2000
Carroll, Travis	
Carte, B. S	
Carter, Deshawn	
Carter, Kevin	
Carthon, Ran	
Carver, Corlis R	
Cary, Stanley	
Casares, Richard J	
Case, Lawrence	
Casey, Charles A	
Casey, Tate	
Cash, William K	
Cassidy, Arch W	
Cawen, William	
Cawthon, Rainey	
Chambers, Derrick	
Champlon, Ralph	1925
CI II D C	105/ 55



Kevin Carter (1991-94)
First defensive player selected in 1995 NFL Draft (St. Louis).
Played 14 seasons in the NFL with four different teams.



Collinsworth, A. Cris . . . . . . . 1977, 78, 79, 80



Wes Chandler (1974-77)
First-round NFL Draft selection
in 1978 by New Orleans.

Colon, Jonathan	. 2001, 02, 03, 04
Condon, Thomas F	
Connell, H. R	
Conover, William, L	
Conrad, Gene G	
Cook, Kendall	
Coons, John D	
Cooper, Collins	
Cooper, Riley	
Corbett, Roy	
Corker, Derrick	
Corlew, Reginald R	
Cornelius, Jemalle	. 2003, 04, 05, 06
Cornwall, Sam	
Corry, William W	1940, 41, 42
Council, Keith	1994, 95, 96
Cowans, Alvin J	. 1973, 74, 75, 76
Cowen, J. William	1939, 40, 41
Cowsert, I. T	1914
Cox, Abner	
Cox, Asa J	
Cox, John O'Neal	
Cox, John O'Neal, Jr.,	
Crabtree, Clyde	
Crabtree, John M	
Crawford, Jeff	
Creveling, Jeff	
Criswell, Ray Allen	
Crofoot, John	
Cromartie, Robert	
Cross, William I	
Crouch, Gantt	
Crowder, Channing	
Crum, Brian	
Culler, John	
Culpepper, I. Blair	
Culpepper, J. Broward (Brad)	. 1988, 89, 90, 91
Culpepper, Philip B	
Cummings, Robert C	
Cummings, Rowland,	1983, 84, 85
Cummins, John R	
Cummins, Richard	1951
Cunningham, Jermaine	2007, 08, 09
Curtis, John	2007
Curtis, Reid A	1932
Curry, Ivory	
Cutcliffe, C. Paige	
Czyzewski, Arden	1989, 90, 91
<u></u>	
ח	
D'Agostino, Joe A	
D'Aguile, Frank	
Daniel, Marvin R	
Daniels, Dexter	
Daniels, John	
Daniels, Tracy D	
Darby, Alvis R	
Daty, Arthur	
David, Claude Lee	
D. 11 D D	1056 57 50

Davis, Calvin Jerome
Davis, Cameron
Davis, Clyde
Davis, F. G
Davis, Henry A 1974, 75, 70
Davis, James M 1984, 85, 86, 87
Davis, Joseph P
Davis, Judd
Davis, Nelson P
Davis, Reggie
Davis, Robert G
Davis, Robert S
Davis, Sam F
Davis, Tony
Davis, Torrey
Dawson, Jeffery T
Day, Jeffrey T
Deal, Aaron
Deal, Don Lee
Dean, Charlie
Dean, George R
Dean, Jason
Dean, Terry
Dean, Thomas F
Dearing, William H
Debose, Andre
Dedge, Al
Dee, Steven
Degory, Michael
Deitz, Mike
Delloff, Donald
Delloff, Willie
DeLaney, Paul
DeLaTorre, Stephen J 1952, 53, 54, 55
Demps, Jeff
Dempsey, James F 1946, 47, 48, 49
Dennis, Guy D
Dent, John C
DeVane, O. C
Deveaux, Jamall
Dewell, John
Dewell, John       1937         Dewitt, Barry G       1980
Dewell, John       1937         Dewitt, Barry G       1980
Dewell, John       1937         Dewitt, Barry G.       1980         Diamond, Gregg       1990, 9
Dewell, John       1937         Dewitt, Barry G       1980         Diamond, Gregg       1990, 9         Dickens, Gerold Devan       1983, 84, 85, 87
Dewell, John       1937         Dewitt, Barry G.       1980         Diamond, Gregg       1990, 9         Dickens, Gerold Devan       1983, 84, 85, 87         Dickert, Mark       1980
Dewell, John       1937         Dewitt, Barry G.       1980         Diamond, Gregg       1990, 9         Dickens, Gerold Devan       1983, 84, 85, 87         Dickert, Mark       1980         Dickey, Donald B       1975, 70
Dewell, John     1937       Dewitt, Barry G.     1980       Diamond, Gregg.     1990, 9       Dickens, Gerold Devan.     1983, 84, 85, 87       Dickert, Mark     1980       Dickey, Donald B.     1975, 70       Dickey, Douglas A.     1951, 52, 53
Dewell, John     1937       Dewitt, Barry G.     1980       Diamond, Gregg.     1990, 9       Dickens, Gerold Devan.     1983, 84, 85, 87       Dickert, Mark     1980       Dickey, Donald B.     1975, 70       Dickey, Douglas A.     1951, 52, 53
Dewell, John       1937         Dewitt, Barry G.       1980         Diamond, Gregg.       1990, 9         Dickens, Gerold Devan.       1983, 84, 85, 87         Dickert, Mark       1980         Dickey, Donald B.       1975, 70         Dickey, Douglas A.       1951, 52, 55         Dickey, Gavin       2004, 05         Didio, Nick.       1964, 65, 60
Dewell, John       1937         Dewitt, Barry G.       1980         Diamond, Gregg.       1990, 9         Dickens, Gerold Devan.       1983, 84, 85, 87         Dickert, Mark       1980         Dickey, Donald B.       1975, 76         Dickey, Douglas A.       1951, 52, 55         Dickey, Gavin       2004, 09         Didio, Nick       1964, 65, 60         Dilts, Russell, J.       1958, 55
Dewell, John       1937         Dewitt, Barry G.       1980         Diamond, Gregg.       1990, 9         Dickens, Gerold Devan       1983, 84, 85, 87         Dickert, Mark       1980         Dickey, Donald B.       1975, 76         Dickey, Douglas A.       1951, 52, 55         Dickey, Gavin       2004, 09         Didio, Nick       1964, 65, 60         Dilts, Russell, J.       1958, 59         Dingman, Virgil       1942
Dewell, John       1937         Dewitt, Barry G.       1980         Diamond, Gregg.       1990, 9         Dickens, Gerold Devan       1983, 84, 85, 8         Dickert, Mark       1981         Dickey, Donald B.       1975, 76         Dickey, Douglas A.       1951, 52, 55         Dickey, Gavin       2004, 09         Didio, Nick       1964, 65, 66         Dits, Russell, J.       1958, 55         Dingman, Virgil       1949         Dixon, Cal       1988, 89, 90, 9
Dewell, John       1937         Dewitt, Barry G.       1980         Diamond, Gregg.       1990, 9         Dickens, Gerold Devan       1983, 84, 85, 87         Dickert, Mark       1980         Dickey, Donald B.       1975, 76         Dickey, Douglas A.       1951, 52, 55         Dickey, Gavin       2004, 09         Didio, Nick       1964, 65, 60         Dilts, Russell, J.       1958, 59         Dingman, Virgil       1942
Dewell, John       1937         Dewitt, Barry G.       1980         Diamond, Gregg.       1990, 9         Dickens, Gerold Devan       1983, 84, 85, 8         Dickert, Mark       1981         Dickey, Donald B.       1975, 70         Dickey, Douglas A.       1951, 52, 55         Dickey, Gavin       2004, 09         Didio, Nick       1964, 65, 66         Dilts, Russell, J.       1958, 55         Dingman, Virgil       194         Dixon, Cal       1988, 89, 90, 9         Dixon, Daryl       1999, 2000, 01, 03
Dewell, John       1937         Dewitt, Barry G.       1980         Diamond, Gregg.       1990, 9         Dickens, Gerold Devan       1983, 84, 85, 8         Dickert, Mark       1981         Dickey, Donald B.       1975, 76         Dickey, Douglas A.       1951, 52, 55         Dickey, Gavin       2004, 09         Didio, Nick       1964, 65, 66         Dilts, Russell, J.       1958, 55         Dingman, Virgil       1949         Dixon, Cal       1988, 89, 90, 9         Dixon, Daryl       1999, 2000, 01, 05         Dixon, Dwayne Keith       1980, 81, 82, 83
Dewell, John       1937         Dewitt, Barry G.       1980         Diamond, Gregg.       1990, 9         Dickens, Gerold Devan       1983, 84, 85, 8         Dickert, Mark       1981         Dickey, Donald B.       1975, 70         Dickey, Douglas A.       1951, 52, 55         Dickey, Gavin       2004, 09         Didio, Nick       1964, 65, 66         Dilts, Russell, J.       1958, 55         Dingman, Virgil       194         Dixon, Cal       1988, 89, 90, 9         Dixon, Daryl       1999, 2000, 01, 03
Dewell, John         1937           Dewitt, Barry G.         1980           Diamond, Gregg.         1990, 9           Dickens, Gerold Devan.         1983, 84, 85, 8           Dickert, Mark         1980           Dickey, Donald B.         1975, 70           Dickey, Douglas A.         1951, 52, 52           Dickey, Gavin         2004, 02           Didio, Nick         1964, 65, 60           Dits, Russell, J.         1958, 55           Dingman, Virgil         194           Dixon, Cal         1988, 89, 90, 9           Dixon, Daryl.         1999, 2000, 01, 02           Dixon, Dwayne Keith         1980, 81, 82, 83           Dixon, Ray C.         1922           Doe, Dustin         2006, 07, 08, 09
Dewell, John       1937         Dewitt, Barry G.       1980         Diamond, Gregg.       1990, 9         Dickens, Gerold Devan.       1983, 84, 85, 87         Dickers, Mark       1980         Dickey, Donald B.       1975, 70         Dickey, Douglas A.       1951, 52, 52         Dickey, Gavin       2004, 00         Didio, Nick.       1964, 65, 60         Dilts, Russell, J.       1958, 59         Dingman, Virgil       194         Dixon, Cal       1988, 89, 90, 9         Dixon, Daryl.       1999, 2000, 01, 02         Dixon, Dwayne Keith       1980, 81, 82, 83         Dixon, Ray C.       192         Doe, Dustin       2006, 07, 08, 09         Dodd, Frank       1918
Dewell, John       1937         Dewitt, Barry G.       1980         Diamond, Gregg.       1990, 9         Dickens, Gerold Devan.       1983, 84, 85, 87         Dicker, Mark       1980         Dickey, Donald B.       1975, 70         Dickey, Douglas A.       1951, 52, 52         Dickey, Gavin       2004, 02         Didio, Nick.       1964, 65, 60         Dilts, Russell, J.       1958, 55         Dingman, Virgil       194, 20         Dixon, Cal       1988, 89, 90, 9         Dixon, Daryl.       1999, 2000, 01, 02         Dixon, Dwayne Keith       1980, 81, 82, 83         Dixon, Ray C.       1922         Doe, Dustin       2006, 07, 08, 09         Dodd, Frank       1918         Dodd, Robert L., Jr.       1960, 6
Dewell, John         1937           Dewitt, Barry G.         1980           Diamond, Gregg.         1990, 9           Dickens, Gerold Devan.         1983, 84, 85, 87           Dicker, Mark         1980           Dickey, Donald B.         1975, 70           Dickey, Douglas A.         1951, 52, 55           Dickey, Gavin         2004, 09           Didio, Nick.         1964, 65, 60           Dilts, Russell, J.         1958, 55           Dingman, Virgil         194           Dixon, Cal         1988, 89, 90, 9           Dixon, Daryl.         1999, 2000, 01, 03           Dixon, Davyne Keith         1980, 81, 82, 83           Dixon, Ray C.         1922           Doe, Dustin         2006, 07, 08, 09           Dodd, Frank         1918           Dodd, Robert L., Jr.         1960, 6           Doddridge, Rock E.         1970
Dewell, John         1937           Dewitt, Barry G         1980           Diamond, Gregg         1990, 9           Dickens, Gerold Devan         1983, 84, 85, 85           Dickert, Mark         1980           Dickey, Donald B         1975, 70           Dickey, Douglas A         1951, 52, 55           Dickey, Gavin         2004, 05           Didio, Nick         1964, 65, 60           Dilts, Russell, J         1958, 55           Dingman, Virgil         194           Dixon, Cal         1988, 89, 90, 9           Dixon, Daryl         1999, 2000, 01, 03           Dixon, Dwayne Keith         1980, 81, 82, 83           Dixon, Ray C         1922           Doe, Dustin         2006, 07, 08, 09           Dodd, Frank         1916           Dodd, Robert L., Jr.         1960, 6           Dodds, Frank         1918           Dodds, Frank         1918
Dewell, John         1937           Dewitt, Barry G.         1980           Diamond, Gregg.         1990, 9           Dickens, Gerold Devan.         1983, 84, 85, 8           Dickert, Mark         1980           Dickey, Donald B.         1975, 7           Dickey, Douglas A.         1951, 52, 5           Dickey, Gavin         2004, 02           Didio, Nick         1964, 65, 60           Dilts, Russell, J.         1958, 59           Dingman, Virgil         194           Dixon, Cal         1988, 89, 90, 9           Dixon, Daryl.         1999, 2000, 01, 02           Dixon, Dwayne Keith         1980, 81, 82, 83           Dixon, Ray C.         1922           Doe, Dustin         2006, 07, 08, 09           Dodd, Frank         1918           Dodd, Robert L., Jr.         1960, 6           Doddridge, Rock E.         1970           Dodds, Frank         1918           Doel, Duane P.         1970
Dewell, John         1937           Dewitt, Barry G.         1980           Diamond, Gregg.         1990, 9           Dickens, Gerold Devan.         1983, 84, 85, 85           Dickert, Mark         1980           Dickey, Donald B.         1975, 70           Dickey, Douglas A.         1951, 52, 55           Dickey, Gavin         2004, 05           Didio, Nick         1964, 65, 60           Dits, Russell, J.         1958, 55           Dingman, Virgil         194           Dixon, Cal         1988, 89, 90, 9           Dixon, Daryl         1999, 2000, 01, 05           Dixon, Davyne Keith         1980, 81, 82, 83           Dixon, Davyne Keith         1980, 81, 82, 83           Dixon, Ray C.         1922           Doe, Dustin         2006, 07, 08, 09           Dodd, Frank         1918           Dodd, Robert L., Jr.         1960, 60           Doddridge, Rock E.         1970           Doering, Chris         1993, 94, 99
Dewell, John         1937           Dewitt, Barry G.         1980           Diamond, Gregg.         1990, 9           Dickens, Gerold Devan         1983, 84, 85, 85           Dickert, Mark         1980           Dickey, Donald B.         1975, 70           Dickey, Douglas A.         1951, 52, 55           Dickey, Gavin         2004, 05           Didio, Nick         1964, 65, 60           Dits, Russell, J.         1958, 59           Dingman, Virgil         194           Dixon, Cal         1988, 89, 90, 9           Dixon, Daryl         1999, 2000, 01, 05           Dixon, Davyne Keith         1980, 81, 82, 83           Dixon, Ray C.         1922           Doe, Dustin         2006, 07, 08, 09           Dodd, Frank         1918           Dodd, Robert L., Jr.         1960, 6           Doddridge, Rank         1916           Doel, Duane P.         1970           Doering, Chris         1993, 94, 95           Dolfi, Thomas N.         1972
Dewell, John         1937           Dewitt, Barry G.         1980           Diamond, Gregg.         1990, 9           Dickens, Gerold Devan.         1983, 84, 85, 87           Dickert, Mark         1980           Dickey, Donald B.         1975, 70           Dickey, Douglas A.         1951, 52, 52           Dickey, Gavin         2004, 00           Didio, Nick.         1964, 65, 60           Dits, Russell, J.         1958, 59           Dingman, Virgil         194, 20           Dixon, Cal         1988, 89, 90, 90           Dixon, Daryl.         1999, 2000, 01, 02           Dixon, Davyne Keith         1980, 81, 82, 83           Dixon, Ray C.         1922           Doe, Dustin         2006, 07, 08, 09           Dodd, Frank         1918           Dodd, Robert L., Jr.         1960, 6           Doddridge, Rock E.         1970           Doering, Chris         1939, 94, 95           Dolfi, Thomas N.         1975           Doll, Ronald D.         1972
Dewell, John         1937           Dewitt, Barry G.         1980           Diamond, Gregg.         1990, 9           Dickens, Gerold Devan         1983, 84, 85, 85           Dickert, Mark         1980           Dickey, Donald B.         1975, 70           Dickey, Douglas A.         1951, 52, 55           Dickey, Gavin         2004, 05           Didio, Nick         1964, 65, 60           Dits, Russell, J.         1958, 59           Dingman, Virgil         194           Dixon, Cal         1988, 89, 90, 9           Dixon, Daryl         1999, 2000, 01, 05           Dixon, Davyne Keith         1980, 81, 82, 83           Dixon, Ray C.         1922           Doe, Dustin         2006, 07, 08, 09           Dodd, Frank         1918           Dodd, Robert L., Jr.         1960, 6           Doddridge, Rank         1916           Doel, Duane P.         1970           Doering, Chris         1993, 94, 95           Dolfi, Thomas N.         1972
Dewell, John         1937           Dewitt, Barry G.         1980           Diamond, Gregg.         1990, 9           Dickens, Gerold Devan.         1983, 84, 85, 87           Dickert, Mark         1980           Dickey, Donald B.         1975, 70           Dickey, Douglas A.         1951, 52, 52           Dickey, Gavin         2004, 00           Didio, Nick.         1964, 65, 60           Dits, Russell, J.         1958, 59           Dingman, Virgil         194, 20           Dixon, Cal         1988, 89, 90, 90           Dixon, Daryl.         1999, 2000, 01, 02           Dixon, Davyne Keith         1980, 81, 82, 83           Dixon, Ray C.         1922           Doe, Dustin         2006, 07, 08, 09           Dodd, Frank         1918           Dodd, Robert L., Jr.         1960, 6           Doddridge, Rock E.         1970           Doering, Chris         1939, 94, 95           Dolfi, Thomas N.         1975           Doll, Ronald D.         1972
Dewell, John         1937           Dewitt, Barry G.         1980           Diamond, Gregg.         1990, 9           Dickens, Gerold Devan.         1983, 84, 85, 85           Dickert, Mark         1980           Dickey, Donald B.         1975, 70           Dickey, Douglas A.         1951, 52, 52           Dickey, Gavin         2004, 02           Didio, Nick.         1964, 65, 60           Dilts, Russell, J.         1958, 59           Dingman, Virgil         1988, 89, 90, 9           Dixon, Cal         1988, 89, 90, 9           Dixon, Daryl.         1999, 2000, 01, 02           Dixon, Dwayne Keith         1980, 81, 82, 83           Doe, Dustin         2006, 07, 08, 09           Dod, Frank         1912           Dodd, Robert L., Jr.         1960, 6           Dodds, Frank         1918           Doel, Duane P.         1970           Doering, Chris         1993, 94, 99           Dolft, Thomas N.         197           Donlahoo, Thomas M.         1975           Donigan, Jimb
Dewell, John         1937           Dewitt, Barry G         1980           Diamond, Gregg         1990, 9           Dickens, Gerold Devan         1983, 84, 85, 85           Dickert, Mark         1980           Dickey, Donald B         1975, 70           Dickey, Douglas A         1951, 52, 55           Dickey, Gavin         2004, 05           Didio, Nick         1964, 65, 60           Dilts, Russell, J         1958, 55           Dingman, Virgil         194           Dixon, Cal         1988, 89, 90, 9           Dixon, Daryl         1999, 2000, 01, 03           Dixon, Dwayne Keith         1980, 81, 82, 83           Dixon, Ray C         1922           Doe, Dustin         2006, 07, 08, 05           Dodd, Frank         1911           Dodd, Robert L., Jr.         1960, 6           Dodddridge, Rock E         1970           Doering, Chris         1993, 94, 95           Doering, Chris         1993, 94, 95           Doll, Ronald D         1972           Donlahoo, Thomas M         1975           Dorminey, James Dale         1980, 83, 84
Dewell, John         1937           Dewitt, Barry G.         1980           Diamond, Gregg.         1990, 9           Dickens, Gerold Devan.         1983, 84, 85, 85           Dickert, Mark         1980           Dickery, Donald B.         1975, 70           Dickey, Douglas A.         1951, 52, 55           Dickey, Gavin         2004, 05           Didio, Nick         1964, 65, 60           Dilts, Russell, J.         1958, 55           Dingman, Virgil         1948           Dixon, Cal         1988, 89, 90, 9           Dixon, Daryl         1999, 2000, 01, 03           Dixon, Davyl         1999, 2000, 01, 03           Dixon, Davyl         1990, 81, 82, 83           Dixon, Davyne Keith         1980, 81, 82, 83           Dixon, Ray C.         1922           Doe, Dustin         2006, 07, 08, 09           Dodd, Frank         1918           Dodd, Frank         1918           Dodd, Robert L., Jr.         1960, 65           Doddridge, Rock E.         1970           Dodds, Frank         1918           Doel, Duane P.         1970           Doering, Chris         1993, 94, 99           Doll, Ronald D.         1972      <
Dewell, John         1937           Dewitt, Barry G.         1980           Diamond, Gregg.         1990, 9           Dickens, Gerold Devan.         1983, 84, 85, 85           Dickert, Mark         1980           Dickert, Mark         1980           Dickey, Donald B.         1975, 70           Dickey, Douglas A.         1951, 52, 55           Dickey, Gavin         2004, 05           Didio, Nick         1964, 65, 60           Dilts, Russell, J.         1958, 55           Dingman, Virgil         1948, 89, 90, 9           Dixon, Cal         1988, 89, 90, 9           Dixon, Daryl.         1999, 2000, 01, 03           Dixon, Daryl.         1999, 2000, 01, 03           Dixon, Davyne Keith         1980, 81, 82, 83           Dixon, Davyne Keith         1980, 81, 82, 83           Doe, Dustin         2006, 07, 08, 09           Doe, Dustin         2006, 07, 08, 09           Doed, Frank         1918           Dodd, Frank         1918           Doel, Duane P.         1970           Doel, Duane P.         1970           Doering, Chris         1993, 94, 99           Dolf, Thomas M.         1972           Donnaho, Thomas M.         1972<
Dewell, John         1937           Dewitt, Barry G.         1980           Diamond, Gregg.         1990, 9           Dickens, Gerold Devan.         1983, 84, 85, 85           Dickert, Mark         1980           Dickert, Mark         1980           Dickey, Donald B.         1975, 70           Dickey, Douglas A.         1951, 52, 52           Dickey, Gavin         2004, 02           Didio, Nick         1964, 65, 60           Dits, Russell, J.         1958, 59           Dingman, Virgil         194           Dixon, Cal         1988, 89, 90, 92           Dixon, Daryl         1999, 2000, 01, 02           Dixon, Davyne Keith         1980, 81, 82, 83           Dixon, Davyne Keith         1980, 81, 82, 83           Dixon, Ray C.         1922           Doe, Dustin         2006, 07, 08, 09           Dodd, Frank         1918           Dodd, Robert L., Jr.         1960, 60           Doddridge, Rock E.         1970           Doering, Chris         1993, 94, 99           Doelfi, Thomas N.         1972           Doering, Chris         1993, 94, 99           Donigan, Jimbo         1972           Donahoo, Thomas M.         1975
Dewell, John         1937           Dewitt, Barry G.         1980           Diamond, Gregg.         1990, 9           Dickers, Gerold Devan         1983, 84, 85, 85           Dickert, Mark         1980           Dickert, Mark         1980           Dickey, Donald B.         1975, 70           Dickey, Douglas A.         1951, 52, 55           Dickey, Gavin         2004, 05           Didio, Nick         1964, 65, 60           Dits, Russell, J.         1958, 55           Dingman, Virgil         194           Dixon, Cal         1988, 89, 90, 90           Dixon, Daryl.         1999, 2000, 01, 05           Dixon, Davyne Keith         1980, 81, 82, 83           Dixon, Ray C.         1922           Doe, Dustin         2006, 07, 08, 05           Dodd, Frank         1918           Dodd, Robert L., Jr.         1960, 6           Dodds, Frank         1917           Doel, Duane P.         1970           Doering, Chris         1993, 94, 95           Dolfi, Thomas N.         1977           Doering, Chris         1993, 94, 95           Dorminey, James Dale         1980, 83, 84           Dorminy, Albert C.         1970      <
Dewell, John         1937           Dewitt, Barry G.         1980           Diamond, Gregg.         1990, 9           Dickers, Gerold Devan.         1983, 84, 85, 87           Dickert, Mark         1980           Dicker, Donald B.         1975, 77           Dickey, Douglas A.         1951, 52, 52           Dickey, Gavin         2004, 00           Didio, Nick.         1964, 65, 60           Dits, Russell, J.         1958, 59           Dingman, Virgil         194           Dixon, Cal         1988, 89, 90, 90           Dixon, Daryl.         1999, 2000, 01, 02           Dixon, Davyne Keith         1980, 81, 82, 83           Dixon, Ray C.         1922           Doe, Dustin         2006, 07, 08, 09           Dodd, Frank         1918           Dodd, Robert L., Jr.         1960, 6           Doddridge, Rock E.         1970           Doering, Chris         193, 94, 99           Dolfi, Thomas N.         1972           Doering, Chris         193, 94, 99           Doll, Ronald D.         1972           Donahoo, Thomas M.         1955           Dorminey, James Dale         1980, 83, 80           Dorminy, Albert C.         1972
Dewell, John         1937           Dewitt, Barry G.         1980           Diamond, Gregg.         1990, 9           Dickens, Gerold Devan.         1983, 84, 85, 85           Dickert, Mark         1980           Dickey, Donald B.         1975, 70           Dickey, Douglas A.         1951, 52, 52           Dickey, Gavin         2004, 02           Didio, Nick         1964, 65, 60           Dilts, Russell, J.         1958, 52           Dingman, Virgil         194           Dixon, Cal         1988, 89, 90, 9           Dixon, Daryl         1999, 2000, 01, 02           Dixon, Davyl         1999, 2000, 01, 02           Dixon, Davyl         1999, 2000, 01, 03           Dixon, Davyl         1999, 2000, 01, 03           Dixon, Davyl         1999, 2000, 01, 03           Dixon, Davyl         1999, 200, 01, 03           Dixon, Davyl         1999, 200, 01, 03           Dixon, Davyl         1999, 200, 01, 03           Doe, Dustin         2006, 07, 08, 09           Doe, Dustin         2006, 07, 08, 09           Dodd, Frank         1912           Dodd, Frank         1917           Doel, Robert L., Jr.         1960, 67           Dodddridge, Rock E
Dewell, John         1937           Dewitt, Barry G.         1980           Diamond, Gregg.         1990, 9           Dickens, Gerold Devan.         1983, 84, 85, 85           Dickert, Mark         1980           Dickey, Donald B.         1975, 70           Dickey, Douglas A.         1951, 52, 52           Dickey, Gavin         2004, 02           Didio, Nick         1964, 65, 60           Dilts, Russell, J.         1958, 52           Dingman, Virgil         194           Dixon, Cal         1988, 89, 90, 9           Dixon, Daryl         1999, 2000, 01, 02           Dixon, Daryl         1999, 2000, 01, 02           Dixon, Davyl         1999, 2000, 01, 03           Dixon, Davyl         1999, 2000, 01, 03           Dixon, Davyl         1999, 2000, 01, 03           Dixon, Davyl         1999, 200, 01, 03           Dixon, Davyl         1999, 200, 01, 03           Dixon, Davyl         1999, 200, 01, 03           Doe, Dustin         2006, 07, 08, 09           Doe, Dustin         2006, 07, 08, 09           Dodd, Frank         1912           Dodd, Frank         1917           Doel, Robert L., Jr.         1960, 67           Dodddridge, Rock E
Dewell, John         1937           Dewitt, Barry G         1980           Diamond, Gregg         1990, 9           Dickens, Gerold Devan         1983, 84, 85, 85           Dickert, Mark         1980           Dickery, Donald B         1975, 70           Dickey, Douglas A         1951, 52, 55           Dickey, Gavin         2004, 05           Didio, Nick         1964, 65, 60           Dilts, Russell, J         1958, 55           Dingman, Virgil         194           Dixon, Cal         1988, 89, 90, 9           Dixon, Daryl         1999, 2000, 01, 03           Dixon, Davyl         1999, 2000, 01, 03           Dixon, Davyne Keith         1980, 81, 82, 83           Dixon, Davyne Keith         1980, 81, 82, 83           Dixon, Ray C         1922           Doe, Dustin         2006, 07, 08, 09           Dodd, Frank         1918           Dodd, Frank         1918           Dodd, Robert L., Jr.         1960, 6           Doddridge, Rock E         1970           Dodds, Frank         1918           Doel, Duane P         1970           Doering, Chris         1993, 94, 99           Dolf, Thomas M         1972
Dewell, John         1937           Dewitt, Barry G         1980           Diamond, Gregg         1990, 9           Dickens, Gerold Devan         1983, 84, 85, 85           Dickert, Mark         1980           Dickert, Mark         1980           Dickey, Donald B         1975, 70           Dickey, Douglas A         1951, 52, 52           Dickey, Gavin         2004, 02           Didio, Nick         1964, 65, 60           Dits, Russell, J         1958, 59           Dingman, Virgil         1942           Dixon, Cal         1988, 89, 90, 9           Dixon, Cal         1988, 89, 90, 9           Dixon, Daryl         1999, 2000, 01, 02           Dixon, Davyne Keith         1980, 81, 82, 83           Dixon, Davyne Keith         1980, 81, 82, 83           Dixon, Ray C         1922           Doe, Dustin         2006, 07, 08, 09           Dodd, Frank         1918           Dodd, Frank         1918           Dodd, Frank         1918           Doel, Duane P         197           Doering, Chris         1993, 94, 99           Dolfi, Thomas N         197           Donigan, Jimbo         197           Donigan, Ji
Dewell, John         1937           Dewitt, Barry G.         1980           Diamond, Gregg.         1990, 9           Dickens, Gerold Devan.         1983, 84, 85, 85           Dickert, Mark         1980           Dickery, Donald B.         1975, 70           Dickey, Douglas A.         1951, 52, 55           Dickey, Gavin         2004, 00           Didio, Nick         1964, 65, 60           Dits, Russell, J.         1958, 59           Dingman, Virgil         1942           Dixon, Cal         1988, 89, 90, 90           Dixon, Daryl.         1999, 2000, 01, 00           Dixon, Davyl.         1999, 2000, 01, 00           Dixon, Ray C.         1922           Doe, Dustin         2006, 07, 08, 00           Dodd, Frank         1918           Dodd, Robert L., Jr.         1960, 6           Doddds, Frank         1917           Doerling, Chris         193, 94, 92           Doerling, Chris         193, 94, 92           Doll, Ronald D.         1977           Dorminey, James Dale         1980, 83, 85           Dorminy, Albert C.         1977           Dorsett, Luke M.         1929, 30, 31, 31           Dorsey, William J.         1966, 6
Dewell, John         1937           Dewitt, Barry G         1980           Diamond, Gregg         1990, 9           Dickens, Gerold Devan         1983, 84, 85, 85           Dickert, Mark         1980           Dickery, Donald B         1975, 70           Dickey, Douglas A         1951, 52, 55           Dickey, Gavin         2004, 05           Didio, Nick         1964, 65, 60           Dilts, Russell, J         1958, 55           Dingman, Virgil         194           Dixon, Cal         1988, 89, 90, 9           Dixon, Daryl         1999, 2000, 01, 03           Dixon, Davyl         1999, 2000, 01, 03           Dixon, Davyne Keith         1980, 81, 82, 83           Dixon, Davyne Keith         1980, 81, 82, 83           Dixon, Ray C         1922           Doe, Dustin         2006, 07, 08, 09           Dodd, Frank         1918           Dodd, Frank         1918           Dodd, Robert L., Jr.         1960, 6           Doddridge, Rock E         1970           Dodds, Frank         1918           Doel, Duane P         1970           Doering, Chris         1993, 94, 99           Dolf, Thomas M         1972

Drew, Douglas Edward 1980, 81, 82, 83
Drew, Horace
Driggers, R
DuBose, Dewayne
DuBose, Ernie
DuBose, Jimmy D 1973, 74, 75
Dudley, Craig
Duhart, Paul
Duhart, Thomas
Duncan, Fred H
Duncan, Monty
Dunlap, Carlos
Dunn, James H
Dunn, Henry, H., Jr
Dupree, L. B., Jr
Dupree, Lawrence W 1962, 63, 64
Dupree, Michael D 1976, 77, 78
Durden, John P
Durrance, Thomas L 1969, 70, 71
Dutton, W. Conrad
Duven, Gary G 1966, 67, 68
Dyal, Lawrence E
Dye, Dewey
Dyer, James A
13
Ŀ
Earman, J. G
Easmon, Willie Chas. (Ricky) 1981, 82, 83, 84
Eastman, Ward T
Eckdahl, Jack L
Ecker, Gary
Edge, Dwight
Edge, Shayne 1991, 92, 93, 94
Edgington, Dan T 1957, 58, 59
Edmiston,Bart 1992, 95, 96
Edmonds, Maurice 1950, 51, 52
Edwards, Lorenzo 2008, 09, 10
Eggerton, D. C
Elam, Matt
Ellenburg, James S
Ellis, Brent C
Ellis, Gary Richard
Ellis, Kennard
Ellis, Tracy
Ellison, Melvin Alan 1982, 83, 84
Ellison, Sandy
Ely, Mark M
Ely, Stephen
Embry, W. E
Enclade, Ronald
Entzminger, Percy
Entzminger, Wade D 1961, 62
Eppert, Kenneth
Epps, Troy
Estopinan, Javier 2004, 06, 07, 08
Evans, Frank
Evans, James H
Evans, Jerome
Evans, John
Evans, Josh
Everett, Tre
Ewaldsen, Paul H 1965, 66, 67
Ewell, Cecil D., Jr
Ewing, Steven R
13
Fain, Richard A 1987, 88, 89, 90
Fair, Warren
Fairbanks, John 2008, 09, 10
Faix, John W
Fannin, David E
Farmer, Henry B., Jr
Farrior, J. R., Jr 1913, 14, 15, 16

Fason, Clatrick 2002, 03, 04
Faulkner, Christopher 1979, 80, 81, 82
Favata, John J.,
Fayson, Jarred
Feiber, John K
Ferdinand, Lester
Ferdinand, Lester
Ferguson, Dwayne M
Ferguson, Forest 1939, 40, 41
Ferguson, Joseph
Ferguson, McDonald 1994, 95, 96
Fernald, G. F
Ferrazzi, S. W
Ferrigno, Carmen
Field, Michael S
Fields, Charles
Fields, Wayne G 1972, 73, 74, 75
Fike, Dan C., Jr 1979, 80, 81, 82
Filley, Chad
Finley, Dee
Fiorillo, William S
Fisher, Brian
Fisher, James D
Fisher, Robin Lynn
Elemine Charles
Fleming, Charles
Fleming, Don
Fleming, Dennis W
Fleming, Nick
Fleming, Reid
Flournoy, Melvin A 1976, 77
Flowers, Robert J
Floyd, John P
Floyd, Sharrif
Foldberg, Henry C
Forbes, Robert G
Force, Wilbur H
Ford, Herbert G
Forrester, David D
Forrester, Dennis D 1975, 76, 77
Forsyth, Don
Foster, R. E., III
Fountain, Johnny
Fox, Brian
Foy, Terrence
Francis, John David 1985, 86, 88, 89
Franco, Richard J
Franklin, Jim
Fraser, Ryan Taylor 1980, 81, 82
Frazier, Daryl
Frazier, Edward E
Factor D. 1 1007 00 00 2000
Frazier, Rod 1997, 98, 99, 2000
Freeman, H. E
Freeman, Judson
Freeman, Kevin
Freeman. Wilson
French, James
Fritze, Andrew
Fromang, Vernon B 1976
Fuller, A. H
Fuller, Tom
Fuller, William L
1 unci, willidii 1

Gaffney, Derrick I	1975, 76, 77
Gaffney, Derrick T	1973, 74, 75
Gaffney, Jabar	2000, 01
Gaffney, Johnny Anthony	1980
Gaffney, Warren B	1975, 76, 78
Gagner, Larry	1963, 64, 65
Gailey, Thomas C	1971, 72, 73
Gaines, William	1990, 91, 93
Gainey, James Preston	1981, 82
Gaisford, William J	
Gallon, Russell Alvin	1981, 82
Gallon, Russell Alvin Galloway, David Lawrence	1977, 79, 80, 81
Galloway, Harold	1978
Garcia, Pete	1980
Gardner, Alex	1947, 48, 49
Gardner, Earl	1936
Gardner, Gordon	1937, 38
Garland, Samuel Albert	1983, 84, 85
Garrett, Curtis Lamar	1980
Gatlin, S. Todd	1984, 86, 87, 88
Geiger, Carey H	1971, 72, 73
George, Leonard	1970 71 72
George, Leroy Joseph	1985
George, Tony	1995 96 97 98
Gerber, Myron	1949
Getzen, James G	
Gerzina, Jack Robert	1983 84 85
G'Fransisco, Mark Anthony	
Ghesquiere, G. D., Jr	1967, 68, 69
Gholsen, Davis	
Giannamore, Lawrin F	1957, 58, 59
Gibbs, W. W	1906, 07, 08
Gilbert, John W	1946, 47, 48
Gilbert, Lewis H., Ir	1975, 76, 77
Gilbert, Lewis H., Jr Gilbert, Marcus	2007, 08, 09, 10
Gilbert, Robert W	
Giles, Donald R	
Gill, Charles W., Ir	
Gill, Charles W., Jr	998, 99, 2000, 01
Gilliam, Fendrid (Sonny)	1979, 80, 81, 83
Gillislee, Mike	2009, 10
Gilmartin, W. H., Jr	1944, 45
Gilmore, Michael	1991, 92, 93, 94
Gingeleski, Greg	1993
Giordano, Donald M	1965, 66, 67
Glenn, Kevin	
Glenn, Thomas E	1967
Glover, Dwayne M	1985, 86, 87
Godwin, Russell	
Goff, Clark	1937, 38, 39
Golden, Ben	1936
Golden, Dean	1991, 92, 93, 94
Golden, Timothy George	1978, 79, 80
Goldstein, Goldy	1923, 24, 25
Goldstein, Mark Golsby, Jack K.	1926, 27
Golsby, Jack K	1914, 15, 16, 19
Gooch, Vannez	1999, 2000
Gooch, Vannez	1983
Good, Tim	1972
Goodbread, Royce	1927, 28, 29

Goodyear, E. D
Gordon, Raji B
Gould, Octavius D
Gowland, Jan E 1970, 71, 72
Graddy, Rod 1997, 98
Graham, Earnest 1999, 2000, 01, 02
Graham, Joe G
Graham, Otto
Caralina Danaia I
Gramling, Donnie L
Grandoff, Bert
Grandison, Greg D
Grandy, Stuart G 1964, 65, 66
Graves, Homer E
Gravlee, Russ
Grebe, Daniel E
Green, Bobby Joe
Green, Jacquez 1995, 96, 97
Green, Kaye C
Green, Napoleon, Jr 1976, 77
Green, Reggie 1992, 93, 94, 95
Green, Samuel L
Green, Tom
Green, Tony E
Green, William
Green, Willie
Greene, Harry
Gregory, Leo
Gregory, Thomas R 1960, 61
Grieves, Chris
Griffeth, James K., Jr
Griffin, Bill
Griffin, H. H
Griffin, James
Griffin, Skil
Griffith, Casey 2002, 03, 04
Griffith, Clinton D., Jr 1972, 73, 74
Griffith, Todd W., Jr 1967, 68, 69
Grossman, Rex 2000, 01, 02
Groves, Cecil Timothy
Groves, Cecii Tilliotily
Groves, Fletcher
Grow, Monty R
Gruetzmacher, Robert
Guerro, Anthony
Guido, Christopher 2010
Guido, Michael F 1977
Gurley, Buck
Gunn, Errett F
Gunn, W. W
Gunter, William B 1971
Gunter, William J
Gurkin, Van M
Guziec, Doug
Santo, Doug 200)
m
Ш
Hackney, Robert R
Haddock, Thomas E 1952, 53
Haden, Joe 2007, 08, 09
Hadley, James F

Goodman, Donald E. . . . . . . . . . . 1959, 60, 61



Andy Cheney (1969-70)
President and CEO of
Mercantile Banks.



Cris Collinsworth (1977-80) NFL Sunday Night Football analyst. Inducted into Verizon Academic All-America Hall of Fame in 2001.



Alvin Cowans (1973-76)
President and CEO of
McCoy Federal Credit
Union in Orlando.



Brad Culpepper (1988-91) Recipient of 1991 Draddy Trophy (presented to nation's top scholarathlete) and defensive lineman in the NFL for 10 years.



Chan Gailey (1971-73)
Head Coach with the Dallas Cowboys
(1988-99) and at Georgia Tech
(2002-07). Current head coach
of the Buffalo Bills.



**Lindy Infante (1960-62)** Served as Head Coach of the Green Bay Packers and Indianapolis Colts.



**John James (1970-71)**All-Pro punter with the Atlanta
Falcons and now Executive
Director of Gator Boosters, Inc.

Halapio, Jon
Hall, Brady
Hall, H. E
Hall, James E., Jr 1962, 63, 64
Hall, Joe
Hall, John L., Jr 1950, 51, 52
Hall, Kenneth
Hambrick, Darren
Hamilton, Elton C
Hamilton, Kenneth
Hammock, John E
Hammock, Mac
Hammond, Frankie, Jr
Hampton, Lorenzo Timothy 1981, 82, 83, 84
Hancock, A. Roy
Hancock, Frank
Hand, Randy 2002, 03, 04, 05
Handcock, Tom
Hanks, Ben
Hanna, E. B
Hansenbauer, Edward P
Harden, M. C
Hardmon, Byron 1999, 2000, 01, 02
Hardwick, Joe
Harlow, Joseph G
Harper, Jack R
Harrell, James C
Harrell, Robert S
Harris, Mike
Harris, Roy Elliott
Harris, Steven
Harris, Travis
Harrison, John B
Harrison, Jonotthan
Harrison, P.J
Harrison, Thomas
Harry, Cadillac
Harvey, Derrick
Harvin, Percy
Hassett, Buswell
Haston, Henry
Hatch, Charles E
Hatch, Donald J
Hatch, Lawrence
Hatcher, Edmund (Brad) 1988, 89
Hatcher, F
Haugabrook, Brian 1999, 2000, 01
Haughton, Mal
Hausenbauer, E. P
Hawkins, Joe
Hawkins, Robert A 1958, 59
Haygood, Attice C
Hayman, W. P
Hayman, W. P.       1917         Hazelwood, Harold.       1948, 49         Healey, Michael J.       1967, 68         Heard, Danny       2001         Heckman, Velles A.       1956, 57, 58
Hayman, W. P.       1917         Hazelwood, Harold.       1948, 49         Healey, Michael J.       1967, 68         Heard, Danny.       2001
Hayman, W. P.       1917         Hazelwood, Harold.       1948, 49         Healey, Michael J.       1967, 68         Heard, Danny       2001         Heckman, Velles A.       1956, 57, 58
Hayman, W. P.       1917         Hazelwood, Harold.       1948, 49         Healey, Michael J.       1967, 68         Heard, Danny.       2001         Heckman, Velles A.       1956, 57, 58         Heidt, William S.       1964, 65, 66

icinderson, jack
Henderson, Joseph
Henderson, W. B 1913, 14, 15,16
Hendricks, Ray
Hendricks, T. M
Henry, Chas
Henry, Robert
Henry, Robert
Hergert, Joseph M
Hernandez, Aaron
Herring, Jarvis
Hester, Grant
Hester, H.S
Hetland, Chris 2005, 06
Hewitt, Thomas 1996, 97, 98
Hewko, Alex Robert
Hewko, Eric
Hewko, Robert Todd
Hewko, Robert 10dd 1980, 81, 82
Hewlett, Robert F
Hickenlooper, Walter A 1960, 61, 62
Hickland, A. J
Hicks, Brandon
Hicks, Dashwood
Hicks, Donald H 1955, 56, 57
Hicks, Louis E
Hiers, Brad
Higgins, Tim
Hill, Aubrey
ПIII, Aubrey
Hill, Buster E
Hill, Michael 2004
Hill, O'Neal
Hill, Reynaldo
Hill, Will
Hillard, Tommy
Hilliard, Ike 1994, 95, 96
Hin1es, Omarius
Hinson, William Dewayne 1982, 83, 84
Hinton, Dozyier
Hioti, George Earl
Hipp, Brian
Hipp, Brian
Hires, Leon
Hitchcock, David P 1971, 72, 73
Hobbs, Corey
Hobbs, Harry M
Hobbs, Russell D
Hodges, Eric N
Hodges, G. H
Hoffman, Robert H
Hogan, Fred
Hokenstad, Lloyd
Hokenstad, Lloyd
Holcombe, Eric
Holland, Walter S
Holliday, Cade 2006, 07, 08, 09
Holmes, Terrence 2003, 04, 05
Hontas, Mark J
Hood, Charles H
Hood, William K
,
Hoover Robert R 1960 61 62
Hoover, Robert R
Hoover, Robert R
Hoover, Robert R

Horton, Robert E	
Horvath, Robert D	
Hosack, Robert L	
Hough, Wallace Oliver, Jr 1978, 79, 80	
Houghtaling, Doc	
Houser, M. S	
Houston, Harrison 1990, 91, 92, 93	
Houston, Hubert	
Howard,	
Howard, Jaye 2008, 09, 10	
Howell, E. G	
Howell, W. E	
Hoye, Francis O. (Chip) 1964, 65	
Hudson, William D	
Huerta, Marcelino	
Huggins, Floyd	
Hughes, Carlisle	
Hughes, Jimmie E 1931, 32, 33	
Hull, Milton	
Hungerbuhler, Tom J 1966, 67	
Hunsinger, Charles R 1946, 47, 48, 49	
Hunt, John Stephen 1981, 82, 83	
Hunter, Daniel M	
Hunter, Omar	
Hurbanis, Matt	
Hurm, Mark	
Hurse, William D	
11 M	
Hurt, Maurice	
Hutcherson, Dale L 1969, 70, 71	
Hutchinson, Scott R 1974, 75, 76, 77	
Hutchinson, Scott R 1974, 75, 76, 77	
Hutchinson, Scott R 1974, 75, 76, 77  Iannarelli, Ronald J	
Hutchinson, Scott R 1974, 75, 76, 77  Iannarelli, Ronald J 1972 Ihrig, Elmer 1925	
Hutchinson, Scott R 1974, 75, 76, 77  Iannarelli, Ronald J 1972 Ihrig, Elmer 1925 Ijjas, Joey 2006, 07	
Hutchinson, Scott R 1974, 75, 76, 77  Iannarelli, Ronald J 1972 Ihrig, Elmer 1925	
Hutchinson, Scott R	
Hutchinson, Scott R. 1974, 75, 76, 77  Innarelli, Ronald J. 1972 Ihrig, Elmer. 1925 Ijjas, Joey. 2006, 07 Infante, Gelindo 1960, 61, 62 Ingram, Cornelius. 2006, 07, 08	
Hutchinson, Scott R	
Hutchinson, Scott R. 1974, 75, 76, 77  Iannarelli, Ronald J. 1972 Ihrig, Elmer. 1925 Ijjas, Joey. 2006, 07 Infante, Gelindo 1960, 61, 62 Ingram, Cornelius 2006, 07, 08 Ingrassia, Anthony 1993, 94 Ismail, Hesham. 1988, 89, 90, 91	
Hutchinson, Scott R. 1974, 75, 76, 77  Iannarelli, Ronald J. 1972 Ihrig, Elmer. 1925 Ijjas, Joey. 2006, 07 Infante, Gelindo 1960, 61, 62 Ingram, Cornelius 2006, 07, 08 Ingrassia, Anthony 1993, 94 Ismail, Hesham. 1988, 89, 90, 91	
Hutchinson, Scott R. 1974, 75, 76, 77  Iannarelli, Ronald J. 1972 Ihrig, Elmer. 1925 Ijjas, Joey. 2006, 07 Infante, Gelindo 1960, 61, 62 Ingram, Cornelius 2006, 07, 08 Ingrassia, Anthony 1993, 94 Ismail, Hesham. 1988, 89, 90, 91 Ives, Thomas W. 1952	
Hutchinson, Scott R. 1974, 75, 76, 77  Iannarelli, Ronald J. 1972 Ihrig, Elmer. 1925 Ijjas, Joey. 2006, 07 Infante, Gelindo 1960, 61, 62 Ingram, Cornelius 2006, 07, 08 Ingrassia, Anthony 1993, 94 Ismail, Hesham. 1988, 89, 90, 91	
Hutchinson, Scott R. 1974, 75, 76, 77  Iannarelli, Ronald J. 1972 Ihrig, Elmer. 1925 Ijjas, Joey. 2006, 07 Infante, Gelindo 1960, 61, 62 Ingram, Cornelius 2006, 07, 08 Ingrassia, Anthony 1993, 94 Ismail, Hesham. 1988, 89, 90, 91 Ives, Thomas W. 1952	
Hutchinson, Scott R. 1974, 75, 76, 77  Iannarelli, Ronald J. 1972 Ihrig, Elmer. 1925 Ijjas, Joey. 2006, 07 Infante, Gelindo 1960, 61, 62 Ingram, Cornelius 2006, 07, 08 Ingrassia, Anthony 1993, 94 Ismail, Hesham. 1988, 89, 90, 91 Ives, Thomas W. 1952	
Hutchinson, Scott R. 1974, 75, 76, 77  Iannarelli, Ronald J. 1972 Ihrig, Elmer. 1925 Ijjas, Joey. 2006, 07 Infante, Gelindo 1960, 61, 62 Ingram, Cornelius 2006, 07, 08 Ingrassia, Anthony 1993, 94 Ismail, Hesham 1988, 89, 90, 91 Ives, Thomas W. 1952 Ivey, R. H. 1935, 36	
Hutchinson, Scott R. 1974, 75, 76, 77  Iannarelli, Ronald J. 1972 Ihrig, Elmer. 1925 Ijjas, Joey. 2006, 07 Infante, Gelindo 1960, 61, 62 Ingram, Cornelius 2006, 07, 08 Ingrassia, Anthony 1993, 94 Ismail, Hesham. 1988, 89, 90, 91 Ives, Thomas W. 1952 Ivey, R. H. 1935, 36  Jackson, Chad. 2003, 04, 05	
Hutchinson, Scott R. 1974, 75, 76, 77  Lannarelli, Ronald J. 1972 Ihrig, Elmer. 1925 Ijjas, Joey. 2006, 07 Infante, Gelindo 1960, 61, 62 Ingram, Cornelius 2006, 07, 08 Ingrassia, Anthony 1993, 94 Ismail, Hesham. 1988, 89, 90, 91 Ives, Thomas W. 1952 Ivey, R. H. 1935, 36  Lackson, Chad 2003, 04, 05 Jackson, Chad 1997, 98, 99	
Hutchinson, Scott R. 1974, 75, 76, 77  Iannarelli, Ronald J. 1972 Ihrig, Elmer. 1925 Ijjas, Joey. 2006, 07 Infante, Gelindo 1960, 61, 62 Ingram, Cornelius 2006, 07, 08 Ingrassia, Anthony 1993, 94 Ismail, Hesham. 1988, 89, 90, 91 Ives, Thomas W. 1952 Ivey, R. H. 1935, 36  Jackson, Chad. 2003, 04, 05	
Hutchinson, Scott R. 1974, 75, 76, 77  Iannarelli, Ronald J. 1972 Ihrig, Elmer. 1925 Ijjas, Joey. 2006, 07 Infante, Gelindo 1960, 61, 62 Ingram, Cornelius 2006, 07, 08 Ingrassia, Anthony 1993, 94 Ismail, Hesham. 1988, 89, 90, 91 Ives, Thomas W. 1952 Ivey, R. H. 1935, 36  Jackson, Chad 2003, 04, 05 Jackson, Darrell. 1997, 98, 99 Jackson, Demetric 1993, 94, 95, 96	
Hutchinson, Scott R. 1974, 75, 76, 77    Image: Comparison of Comparison	
Hutchinson, Scott R. 1974, 75, 76, 77    Image: Comparison of Comparison	
Hutchinson, Scott R. 1974, 75, 76, 77    Image: Comparison of Comparison	
Hutchinson, Scott R. 1974, 75, 76, 77    Image: Comparison of Comparison	
Hutchinson, Scott R. 1974, 75, 76, 77    Image: Comparison of Comparison	
Hutchinson, Scott R. 1974, 75, 76, 77    Image: Comparison of Comparison	
Hutchinson, Scott R. 1974, 75, 76, 77  Lannarelli, Ronald J. 1972 Ihrig, Elmer. 1925 Ijjas, Joey. 2006, 07 Infante, Gelindo 1960, 61, 62 Ingram, Cornelius 2006, 07, 08 Ingrassia, Anthony 1993, 94 Ismail, Hesham 1988, 89, 90, 91 Ives, Thomas W. 1952 Ivey, R. H. 1935, 36  Lackson, Chad 2003, 04, 05 Jackson, Darrell 1993, 94, 95, 96 Jackson, Demetric 1993, 94, 95, 96 Jackson, Elliott "Jack" 1992, 93, 94 Jackson, Elliott "Jack" 1992, 93, 94 Jackson, Fernando C 1980, 81, 82 Jackson, James 1949, 50 Jackson, Matt 2000, 01, 02, 03	
Hutchinson, Scott R. 1974, 75, 76, 77  Lannarelli, Ronald J. 1972 Ilhrig, Elmer. 1925 Ijjas, Joey. 2006, 07 Infante, Gelindo 1960, 61, 62 Ingram, Cornelius 2006, 07, 08 Ingrassia, Anthony 1993, 94 Ismail, Hesham. 1988, 89, 90, 91 Ives, Thomas W. 1952 Ivey, R. H. 1935, 36  Lackson, Chad. 2003, 04, 05 Jackson, Darrell. 1997, 98, 99 Jackson, Demetric. 1993, 94, 95, 96 Jackson, Dwright 2000, 01, 02 Jackson, Elliott "Jack" 1992, 93, 94 Jackson, Fernando C. 1980, 81, 82 Jackson, James. 1949, 50 Jackson, Kyle. 2004, 05, 06, 07 Jackson, Matt 2000, 01, 02, 03	
Hutchinson, Scott R. 1974, 75, 76, 77  Lannarelli, Ronald J. 1972 Ilhrig, Elmer. 1925 Ijjas, Joey. 2006, 07 Infante, Gelindo 1960, 61, 62 Ingram, Cornelius 2006, 07, 08 Ingrassia, Anthony 1993, 94 Ismail, Hesham. 1988, 89, 90, 91 Ives, Thomas W. 1952 Ivey, R. H. 1935, 36  Lackson, Chad 2003, 04, 05 Jackson, Darrell. 1997, 98, 99 Jackson, Demetric 1993, 94, 95, 96 Jackson, Dwright 2000, 01, 02 Jackson, Elliott "Jack" 1992, 93, 94 Jackson, James. 1949, 50 Jackson, Kyle. 2004, 05, 06, 07 Jackson, Kyle. 2004, 05, 06, 07 Jackson, Matt 2000, 01, 02, 03 Jackson, Matt 2000, 01, 02, 03 Jackson, R. B. 1964, 65 Jackson, Spencer 1979, 80, 81, 82	
Hutchinson, Scott R. 1974, 75, 76, 77  Lannarelli, Ronald J. 1972 Ilhrig, Elmer. 1925 Ijjas, Joey. 2006, 07 Infante, Gelindo 1960, 61, 62 Ingram, Cornelius 2006, 07, 08 Ingrassia, Anthony 1993, 94 Ismail, Hesham. 1988, 89, 90, 91 Ives, Thomas W. 1952 Ivey, R. H. 1935, 36  Lackson, Chad 2003, 04, 05 Jackson, Darrell. 1997, 98, 99 Jackson, Demetric 1993, 94, 95, 96 Jackson, Dwright 2000, 01, 02 Jackson, Elliott "Jack" 1992, 93, 94 Jackson, James. 1949, 50 Jackson, Kyle. 2004, 05, 06, 07 Jackson, Kyle. 2004, 05, 06, 07 Jackson, Matt 2000, 01, 02, 03 Jackson, Matt 2000, 01, 02, 03 Jackson, R. B. 1964, 65 Jackson, Spencer 1979, 80, 81, 82	
Hutchinson, Scott R. 1974, 75, 76, 77  Lannarelli, Ronald J. 1972 Ilhrig, Elmer. 1925 Ijjas, Joey. 2006, 07 Infante, Gelindo 1960, 61, 62 Ingram, Cornelius 2006, 07, 08 Ingrassia, Anthony 1993, 94 Ismail, Hesham. 1988, 89, 90, 91 Ives, Thomas W. 1952 Ivey, R. H. 1935, 36  Lackson, Chad. 2003, 04, 05 Jackson, Darrell. 1997, 98, 99 Jackson, Demetric. 1993, 94, 95, 96 Jackson, Dwright 2000, 01, 02 Jackson, Elliott "Jack" 1992, 93, 94 Jackson, Fernando C. 1980, 81, 82 Jackson, James. 1949, 50 Jackson, Kyle. 2004, 05, 06, 07 Jackson, Matt 2000, 01, 02, 03	

 Jackson, Willie B.
 1970,71,72

 Jackson, Willie Jr.
 1991,92,93

 Jacobs, Taylor
 1999, 2000,01,02

Jacobsen,
James, Brandon
James, James A
James. J. Wilbur
James, John W., Jr
James, Vernon L
Jamison, W. K
Jenkins, Janoris 2008, 09, 10
Jenkins, Jelani
Jenkins, Joe P
Jenkins, Moses 2007, 08, 09, 10
Jetter, Brian L
Johns, Edwin E
Johnson, Alonzo
Johnson, Carl
Johnson, David J
Johnson, Doug
Johnson, E. Julian, Jr
Johnson, Ellis
Johnson, Ellis
Johnson, Eric
Johnson, Fal L
Johnson, James W
Johnson, John W
Johnson, Kedric
Johnson, Kevin 1993, 94, 95
Johnson, Leslie
Johnson, Philip J
Johnson, R. G
Johnson, Robert F
Johnson, Samuel
Johnson, Thomas W
Johnson, Todd 1999, 2000, 01, 02
Johnston, Kent
Johnston, Pat
Joiner, Tony
Jones, A.J
Jones, A.J
Jones, Alton Marcus
Jones, Anthony (Tony) 1986, 87, 88, 89
Jones, C. Jerome
Jones, Edgar C
Jones, Eugene Van
Jones, Jackie D
Jones, James L
Jones, James R 1979, 80, 81, 82
Jones, Jesse D
Jones, John
Jones, Leroy
Jones, Richard E., III
Jones, Roger D
Jones, Rodney U
Jonsson, Eric
Jordan, Jimmy A
Jorgensen, David 1999, 2000, 01, 02
Jumper, Arlen N

K
Kalamaras, Jimmy S
Kalich, Ryan 1996, 97, 98, 99
Kane, Bobby
Kanter, Jeffrey D 1975, 76, 77
Kaplan, Phillip
Karaphillis, Mike J
Karim, Nafis
Katz, Jack
Kearley, David
Kearse, Jevon
Keefe, Lawrence
Keller, Greg A
Kelley, James M
Kelley, Tommy R
Kellom, Douglas Lee
Kelly, Mikey
Kelly, T. Paine, Jr
Kelly, William J 1970
Kelman, Ralph
Kelsey, Keith 1996, 97, 98, 99
Kendrick, Larry
Kendrick, Preston 1972, 73, 74
Kendrick, Vincent 1971, 72, 73
Kennedy, Jeremy
Kennedy, Larry 1991, 92, 93, 94
Kennedy, Robert A
Kennell, Thomas H 1969
Kenner, David
Kensler, Richard B 1970, 71
Ker, Crawford Francis 1983, 84
Kerr, Mike A
Kicliter, Harry J
Kiefer, Steven R 1976
Kight, Kelvin 2000, 01, 02, 03
Kiley, James M
King, Adam
King, Mark
King, Roswell
King, Sylvester
King, William C
Kinney, Erron
Kirchner, Clarence
Kirk, Dick
Kirk, James
Kirkpatrick, Kirk
Kirkpatrick, Wesley
Kissenberth, Andy
Kitchens, Darrin
Klickovick, Walter
Klutka, Nick
Knapp, Donald O
Knight, Ricky S
Knight, Robert V
Knight, William Kyle 1980, 81, 82
Knowles, Hanford
Kochevar, Matt
Kocsis, Frank
Koehne, Kyle

V

Korff, Mark C
Korn, Josh
Kovak, Brian
Kreis, James D 1977, 78
Krecjeir, Charles
Kresser, Eric 1993, 94, 95
Kruger, Joel 1966, 67, 68
Kruse, Kim P
Kurzu, Robert Wayne 1981, 83
Kuss, Ferdinand
Kynes, James H 1972, 73, 74
Kynes, James W., Jr
Kynes, Matt
Kynes, William L
_

П
Lacer, John B
Laczko, Kevin
LaFavor, Tron
Lager, Willie
Lake, Eddie
Lamar, Johnny
Lamb, Doug
Lamberth, Jason G
Lance, Robert F
Landry, John Adelard
Lane, Benny
Lane, Julian
Lane, Thomas
Lang, Broughton Keith 1981, 82, 83
Lang, William James 1986, 87, 88
Langelier, Kirby
LaPete, Frank L
LaPradd, Charles W 1950, 51, 52
Lasky, Francis J
Lasky, Robert F
Lasmis, H. E
Latsko, Billy 2003, 04, 06
Latsko, William
Laurent, Eugene
Lavin, Charles G
Lawless, Richard B 1972, 73, 74
Lawler, S. W., Jr 1911, 12
Lawrence, Raymond Eugene, Jr 1980
Lay, Kris
Leach, Matt 2001, 02, 03, 04
Leak, Chris 2003, 04, 05, 06
LeCount, Terry
Lee, Darrell 2000, 01, 02, 03
Lee, Eugene O
Lee, Herbert C
Lee, William L., Jr
Lemmens, Duke 2007, 08, 09, 10
Lemon, Samuel
Lenard, Gary W
Lenfesty, Sidney G
Lennon, Steve M
Leon, Anthony Thomas
Lescano, Pepe J
Lewis, Demetrius 1996, 97, 98, 99

Lewis, Lazarous	1947, 48, 49
Lewis, Reggie	
Libertore, L. P., Jr	
Lightbown, Lynn E	1937, 38
Lightsey, Spec	
Lilly, Robert Anthony	
Lingard, Howard	
Link, Art	
Litherland, C. J	1931
Little, David Lamar	1977, 78, 79, 80
Lively, Jonathan	2001
Livingston, Archibald	1925
Lockhart, Welton P	1953, 54
Lockett, Thomas E	1984, 85
Loden, Steve P	1986, 87
Logan, Kevin R	
Long, Buford E	1950, 51, 52
Loomis, H. E	
Loper, Gerald C	1973, 74, 75
Lomack, Tony	1986, 87, 88, 89
Lorenzo, Frank M	1946, 47, 48, 49
Lotspiech, A. A	
Lott, Anthone	1993, 94, 95, 96
Lowe, Pat	1994
Lowman, Kenneth	1978
Lucas, Leonard LaVann	
Lucey, Don T	1958, 59
Luckie, Dock	1977, 78, 79, 80
Luczko, George	$\dots\dots 1975$
Lyle, Robert T., Jr	$\dots 1962, 63, 64$
-	

M
MacBeth, Jon L 1958, 59, 60
Mack, Joe
Mack, Sam H
Mack, Stephon
MacLean, Sydney W
MacInnes, Henry A
Madigan, James
Madison, W
Maggio, Phillip J 1965, 60
Mahood, Jack
Maliska, Paul W 1967, 68, 69
Maloy, Bruce L
Malone, Kedra 1990, 92, 93, 94
Mallory, LeRoy T
Mangus, George
Mann, Thomas D
Manning, Charles H 1952, 53, 54
Manning, C. W
Manning, Ed., Jr 1936, 37, 38
Manry, Daniel S., Jr
Manson, Markus
Manuel, Marquand 1998, 99, 2000, 0
Marks, Chuck
Marsh, Lawrence
Marshall, A. P
Marshall, Scott R 1981, 82, 83
Marshall, Wilber B
Martin, Bruce

Martin, Hubert B., Jr	1952, 53, 54, 55
Martin, Richard C	
Martin, Ingle	
Massey, James Dorsey	1983, 84, 86, 87
Matheny, Charles	
Matthews, Jack	
Matthews, Lynn	
Matthews, Shane	
May, Aurist	
May, Jon M	
Mayberry, Walter	
Maynard, Jack	
Maynard, Zollie	
Maynor, James M	1974, 75, 76
McAndrew, James B	
McAnley, Herbert	
McBride, William A	
McCall, Wayne C	
McCallister, Frederick M	. 1980, 81, 82, 83
McCampbell, George	1932, 33, 34
McCann, George H	1967, 68
McCarron, Pat	1965, 66
McCarthy, Frank Allen	1982, 84, 85, 86
McCarty, John	
McCaslin, Eugene	
McClellan, Broward	
McClendon, Willie A	
McClure, James	
McCollum, Jermaine	
McCollum, Tremaine	
McCord, Guyte	1906
McCorkle, Sam	
McCoun, Joseph C	1071 72 73
McCoun, Matt 1	
McCoy, Tony B	
McCravy, Daniel W	
McCray, Bobby	
McCray, Lerentee	2008, 10
McCray, Xavier	
McCullough, Todd	
McDaniel, Ray	1939
McDonald, Carroll W	
McDonald, Ray	
McDonald, Raymondo	
McEwen, J. Milton	
McGhee, Warren	
McGinty, Robert F	
McGonigal, Elroy, E	1956
McGowan, William A	
McGrady, Willie J	1987, 88
McGrew, Reggie	1996, 97, 98
McGriff, Lee C	1972, 73, 74
McGriff, Mark C	1986, 87, 88
McGriff, Perry C., Jr	1958, 59
McGriff, Travis	
McIntosh, David	1967
McIver, Larry L	
McKeel, Frederick G	
McKeever, Juan Devito	1980, 81, 82, 83



Konesty, Floyd . . . . . . . . . . . . . . . . . 1940, 41, 42


James Jones (1979-82)
First-round NFL selection by
Detroit in 1983 and now a
businessman in Tampa.



Lynn Matthews (1963-65)
Former director of the
New York Times Regional
Newspaper Network.



Nat Moore (1972-73)
Played with the Miami Dolphins, and is now a business executive in Miami and a college football analyst for Sun Sports TV Network.



Mike Mularkey (1980-82) Head Coach of the Buffalo Bills (2004-05) and current offensive coordinator of the Atlanta Falcons.




Gary Rolle (1982-84)
A recipient of a 1984 National Football Foundation and College Hall of Fame Scholar-Athlete Award and now an orthopedic doctor in Tallahassee.



**Tom Shannon (1962-64)** President and CEO for several Outback Steakhouses.

Moore, Kestahn . . . . . . . . . . 2005, 06, 07, 08



Emmitt Smith (1987-89)
A first-round selection in 1990 NFL
Draft by Dallas, rushed for more total
yards and TDs than any player in
NFL history.



Larry Smith (1966-68) A first-round NFL Draft selection by L.A. Rams in 1969 and now a lawyer in Tampa.

Parker, Joseph L. . . . . . . . . . . . . . . . . 1971, 72, 73

McLean, Cecil
McLean, Kenneth
McLellan, Jason
McMillan, Clint 2004, 05, 06, 07
McMillan, R. Wendell 1970
McMillan, Red
McMillian, Henry
McNabb, Dexter E 1988, 89, 90, 91
McNeal, Raymond
McRae, Walter A., Jr
McRae, W. A
McTague, Joseph
McTheny, Guy C
Medder, Carlton 2005, 06, 07
Medigan, James
Medved, George P
Meisch, Edmond
Merrin, George
Merrin, J. F
Merrin, Joe
Merritt, G
Meyers, Glenn S
Mickell, Darren
Midden, Mark B 1977, 78
Midden, Ray E 1955, 56, 57
Middlekauff, Walter 1933, 34, 35
Middlekauff, William 1923, 24, 27
Milby, Robert V
Miles, Carlton
Miller, Drew 2004, 05, 06, 07
Miller, Hugo
Miller, H. M
Miller, Leon Patrick 1982, 83, 84, 85
Miller, Steve
Miller, Waring T
Mills, Bennie
Mills, Ernie L
Mims, William O
Mincey, Jeremy
Miranda, Victor R 1957, 58, 60
Mitchell, Anthony
Mitchell, Carl 1939, 40, 41
Mitchell, Charles F 1955, 56, 57
Mitchell, Clint 2000, 02
Mitchell, Dr. W. H
Mitchell, Fondren 1940, 41, 42
Mitchell, Jeff
Mitchell, Mo
Mitchum, William J
Mitz, Alonzo L
Mobley, Dwayne
Monk, Harold
Montgomery, Brian
Montsdeoca, Fred
Moody, Emmanuel 2008, 09, 10
Moody, John
Moody, Thomas 1999, 2000, 01
Mooney, Ottis A
Moore, Carl 2008, 10

Moore, Michael L
Moore, Nathaniel
Moore, Robert L
Moorer, Patrick J 1986, 87, 88, 89
Morant, Tranell
Morgan, Jimmy S
Morgan, Kyle 2004, 05
Morgan, L. Z
Morgan, Ralph
Morgan, Robert E., II 1974, 75, 76
Morrall, Matthew 1977, 78, 79
Morris, Billy F 1950, 51, 52
Morris, John
Morris, Kyle S
Morris, R. Larry
Morris, Terry E
Morrison, Sherwood C
Mortellaro, Paul 1944, 45, 46, 47
Morton, Sean 2002, 03
Moseley, G. R
Moss, Jarvis
Moten, Mike
Moten, Ronald Edwin 1982, 84, 85, 86
Mounts, Mervin
Moye, George
Moyle, Jon Cameron 1980, 81, 82, 83
Mueth, Robert H
Mularkey, Michael R 1980, 81, 82
Mulberry, Ricky L 1984, 85, 86, 87
Mulcahy, James
Mulliniks, Bruce A
Mullins, L. D
Munroe, Dorian 2006, 07
Muniz, Frank L
Muniz, Frank L
Muniz, Frank L.       1946         Murphy, Alvin D.       1962, 63, 64         Murray, Mark A.       1987, 88, 89, 90
Muniz, Frank L.       1946         Murphy, Alvin D.       1962, 63, 64         Murray, Mark A.       1987, 88, 89, 90         Murphree, John A. H.       1923, 24
Muniz, Frank L.       1946         Murphy, Alvin D.       1962, 63, 64         Murray, Mark A.       1987, 88, 89, 90         Murphree, John A. H.       1923, 24         Murphy, Louis       2005, 06, 07, 08
Muniz, Frank L.       1946         Murphy, Alvin D.       1962, 63, 64         Murray, Mark A.       1987, 88, 89, 90         Murphree, John A. H.       1923, 24
Muniz, Frank L.       1946         Murphy, Alvin D.       1962, 63, 64         Murray, Mark A.       1987, 88, 89, 90         Murphree, John A. H.       1923, 24         Murphy, Louis       2005, 06, 07, 08
Muniz, Frank L.       1946         Murphy, Alvin D.       1962, 63, 64         Murray, Mark A.       1987, 88, 89, 90         Murphree, John A. H.       1923, 24         Murphy, Louis       2005, 06, 07, 08
Muniz, Frank L.       1946         Murphy, Alvin D.       1962, 63, 64         Murray, Mark A.       1987, 88, 89, 90         Murphree, John A. H.       1923, 24         Murphy, Louis       2005, 06, 07, 08         Myles, Godfrey C.       1988, 89, 90
Muniz, Frank L.       1946         Murphy, Alvin D.       1962, 63, 64         Murray, Mark A.       1987, 88, 89, 90         Murphree, John A. H.       1923, 24         Murphy, Louis       2005, 06, 07, 08         Myles, Godfrey C.       1988, 89, 90         Nabavi, David.       1993, 94, 95, 96
Muniz, Frank L.       1946         Murphy, Alvin D.       1962, 63, 64         Murray, Mark A.       1987, 88, 89, 90         Murphree, John A. H.       1923, 24         Murphy, Louis       2005, 06, 07, 08         Myles, Godfrey C.       1988, 89, 90         Nabavi, David.       1993, 94, 95, 96         Nalls, Ronnie       1961, 62
Muniz, Frank L.       1946         Murphy, Alvin D.       1962, 63, 64         Murray, Mark A.       1987, 88, 89, 90         Murphree, John A. H.       1923, 24         Murphy, Louis       2005, 06, 07, 08         Myles, Godfrey C.       1988, 89, 90         Nabavi, David.       1993, 94, 95, 96         Nalls, Ronnie       1961, 62         Nadone, David Michael       1983, 84
Muniz, Frank L.     1946       Murphy, Alvin D.     1962, 63, 64       Murray, Mark A.     1987, 88, 89, 90       Murphree, John A. H.     1923, 24       Murphy, Louis     2005, 06, 07, 08       Myles, Godfrey C.     1988, 89, 90       Nabavi, David.     1993, 94, 95, 96       Nalls, Ronnie     1961, 62       Nadone, David Michael     1983, 84       Nappy, Eric.     2006
Muniz, Frank L.     1946       Murphy, Alvin D.     1962, 63, 64       Murray, Mark A.     1987, 88, 89, 90       Murphree, John A. H.     1923, 24       Murphy, Louis     2005, 06, 07, 08       Myles, Godfrey C.     1988, 89, 90       Nabavi, David.       1993, 94, 95, 96       Nalls, Ronnie     1961, 62       Nadone, David Michael     1983, 84       Nappy, Eric     2006       Nattiel, Mike.     1999, 2000, 01, 02
Muniz, Frank L
Muniz, Frank L.       1946         Murphy, Alvin D.       1962, 63, 64         Murray, Mark A.       1987, 88, 89, 90         Murphree, John A. H.       1923, 24         Murphy, Louis       2005, 06, 07, 08         Myles, Godfrey C.       1988, 89, 90         Nabavi, David.       1993, 94, 95, 96         Nalls, Ronnie       1961, 62         Nadone, David Michael       1983, 84         Nappy, Eric       2006         Nattiel, Mike.       1999, 2000, 01, 02         Nattiel, Ricky R.       1983, 84, 85, 86         Natyshak, John       1948, 49         Neal, Frankie Leon       1983, 84, 85         Neely, Glenn M.       1987, 88, 89, 90         Nelson, David.       2007, 08, 09         Nelson, Reggie       2005, 06         Nelson, William John       1983, 84
Muniz, Frank L.       1946         Murphy, Alvin D.       1962, 63, 64         Murray, Mark A.       1987, 88, 89, 90         Murphree, John A. H.       1923, 24         Murphy, Louis       2005, 06, 07, 08         Myles, Godfrey C.       1988, 89, 90         Nabavi, David.         1993, 94, 95, 96         Nalls, Ronnie       1961, 62         Nadone, David Michael       1983, 84         Nappy, Eric       2006         Nattiel, Mike.       1999, 2000, 01, 02         Nattiel, Ricky R.       1983, 84, 85, 86         Natyshak, John       1948, 49         Neal, Frankie Leon       1983, 84, 85         Neely, Glenn M.       1987, 88, 89, 90         Nelson, David.       2007, 08, 09         Nelson, Reggie       2005, 06         Nelson, William John       1983, 84         Neilson, Alfred       1906
Muniz, Frank L.       1946         Murphy, Alvin D.       1962, 63, 64         Murray, Mark A.       1987, 88, 89, 90         Murphree, John A. H.       1923, 24         Murphy, Louis       2005, 06, 07, 08         Myles, Godfrey C.       1988, 89, 90         Nabavi, David.         1993, 94, 95, 96         Nalls, Ronnie       1961, 62         Nadone, David Michael       1983, 84         Nappy, Eric       2006         Nattiel, Mike.       1999, 2000, 01, 02         Nattiel, Ricky R.       1983, 84, 85, 86         Naryshak, John       1948, 49         Neal, Frankie Leon       1983, 84, 85         Neely, Glenn M.       1987, 88, 89, 90         Nelson, David.       2007, 08, 09         Nelson, Reggie       2005, 06         Nelson, Reggie       2005, 06         Nelson, Alfred       1906         Newbern, William A.       1956, 57, 58
Muniz, Frank L.       1946         Murphy, Alvin D.       1962, 63, 64         Murray, Mark A.       1987, 88, 89, 90         Murphree, John A. H.       1923, 24         Murphy, Louis       2005, 06, 07, 08         Myles, Godfrey C.       1988, 89, 90         Nabavi, David.         1993, 94, 95, 96         Nalls, Ronnie       1961, 62         Nadone, David Michael       1983, 84         Nappy, Eric       2006         Nattiel, Mike.       1999, 2000, 01, 02         Nattiel, Ricky R.       1983, 84, 85, 86         Natyshak, John       1948, 49         Neal, Frankie Leon       1983, 84, 85         Neely, Glenn M.       1987, 88, 89, 90         Nelson, David.       2007, 08, 09         Nelson, Reggie       2005, 06         Nelson, William John       1983, 84         Neilson, Alfred       1906

Newman, Mark L
Newmeyer, Jimmy
Newton, Cameron
Newton, R. D
Newton, Timothy Reginald 1981, 82, 83, 84
Nichols, Jack C
Nichols, Johnny R 1988, 89, 90, 91
Nicoletto, Joseph B 1985, 86, 87, 88
Nixon, Xavier 2009, 10
Nolan, Jimmy
Norfleet, Joe
Norris, Dwayne
Norris, Kenneth L
North, Merle
Norton, Clyde
Norton, Oscar H
Norwood, David Anthony
Norwood, Lester
Nugent, William S
Nunn, Shawn 1993, 94, 95, 96
0
U
O'Brien, Jack E
Occhiuzzi, Anthony
Ochab, Larry
Odham, Glenn
Odom, Gerald S
Odom, Gerald S., Jr 1987, 88, 89, 90
Odom, Jason
Odom, Walter Amos 1983, 84, 87
O'Donnell, James D 1961, 62, 63
Okine, Earl
Oliva, John E
Oliver, Louis
Oliver, Marquette D
Oosterhoudt, Sam
Oosterhoudt, Frank
Oquendo-Johnson, Marcus1999, 2000, 01, 02
Ortega, Ralph
Osgood, Simon
Oswald, Douglas H
Oswaid, Douglas H
Overman, C. H
Owens, Daryl
Owens, George
Owens, Tom
Oxford, James
n
P
Pace, Dick
Padgett, Aubrey G., Jr
Page, Edward E
Palahach, Michael
Palmer, Jesse
Palmer, Sorola
Pappas, Geoff T
rappas, jackie L 1970, 71

Parker, Kenny
Parker, Major
Parker, Paul
Parker, Paul P
Parker, Wendell C 1946, 47, 48
Parker, W. E
Parnell, Ed
Parnell, Edward
Parnell, Sidney
Parrish, Alvin L
Parrish, Bernie P
Partin, Walter D
Pasteris, Joseph D
Patchan, Matt
Patchen, Patrick N 1958, 59, 60
Patella, Jay
Patrick, Lawrence H
Patsy, John
Patton, Solomon
Paul, Moise
Paulk, Tim
Paulson, Gunnar F
Payne, W.D. 1916
Peace, Wayne Lamar 1980, 81, 82, 83
Peacock, Harold E
Pearson, James F 1961, 62, 63
Pearson, Matt 1992, 93, 94, 95
Pearson, Mike 1999, 2000, 01
Peddie, Thomas Monroe 1983, 84, 85
Peek, David H
Peek, Eugene G
Peek, Scott I
Peek, Scott I., Jr
Pelham, Louis D
Pennington, Fonia
Pennington, Leon Tyrone 1982, 83, 84, 85
Perez, Carlos 2000, 01, 02, 03
Perez, Ron
Perkins, Chris Edwards
Perry, Carl E
Perry, Darryl L
Perry, Henry
Perry, Herbert E
Perry, Jason
Perry, Scott
Peters, Anton B., Jr 1961, 62
Petersen, Gary L
Peterson, Mike 1995, 96, 97, 98
Petry, Richard
Pettee, Roger
Petty, Richard A
Pharr, George M
Pharr, Philip 1978, 79, 80
Pheil, Clarence E 1929, 30, 31
Phillips, James C
Phillips, Jonathan 2005, 08, 09
Pickels, Richard C
Pierre-Louis, Wondy
1 icite-10uis, worldy 2000, 0/, 08, 09

Pilcher, Ray C., Jr	Renfoe, W	9	Shrivanek, Britt E
Piller, Zach	Rentz, Ralph L	<u> </u>	Slack, Arthur R 1958, 59, 60
Pinner, Patrick E	Reuter, Jeff S	Sanders, J. L	Small, OJ
Pintado, Chris	Revels, James C., III 1971, 72, 73	Sanders, Terron 2008, 09, 10	Smith, Andrew Walter
Piombo, John	Reynolds, Chris 1999, 2000, 01, 02	Santille, D. Michael	Smith, Cedric D
Piotrowicz, Matt 2001, 02, 03, 04	Reynolds, Clifton 1986, 87, 88	Sapp, E. B., Jr	Smith, Charles E
Pippin, Charles	Reynolds, Joe	Sarra, Lamar	Smith, Dexter A
Pittman, O. W	Reynolds, Ted	Sarris, George T	Smith, Douglas Earl 1980, 82
Pittman, Thomas	Rhett, Errict 1990, 91, 92, 93	Sauers, Robert	Smith, Emmitt J
Platt, Eugune A	Rhine, Alan	Sauls, Charles F	Smith, Glenn
Platt, Harry T., Jr	Rhyne, James R	Savelio, Bryan	Smith, Horace
	* -	Sawyer, Ross C	Smith, James
Pleasants, Gordon	Rich, Michael L	Scarborough, Earl	Smith, James
Pless, Glenn	Richards, Henry	Scarborough, Truman C	
Plonk, Daniel Warren 1979, 80, 81, 82	Richards, James T	Scavella, Sam P	Smith, John G
Poe, Alan	Richardson, Huey L 1987, 88, 89, 90		Smith, Johnny Wayne
Poff, William D 1970, 71, 72	Richardson, Jamie	Schanbacher, Stephen F	Smith, Lex
Pollard, Dock	Richart, Larry	Schiralli, Nick	Smith, Linzey T
Pomeroy, Stewart 1921, 22, 23	Richbourg, William B 1962, 63, 64	Schirmer, Ernest	Smith, Michael B 1973, 74, 75
Porch, Ben	Rickerson, Jacques 2007	Schmidt, Carl F	Smith, Mills
Portale, Joseph J 1976, 77, 78	Rickett, Robert	Schmidt, Robert	Smith, Robert D
Posey, David E 1973, 74, 75, 76	Ricketts, Mike	Schmieder, Shawn	Smith, Ryan
Poucher, Gordon L	Riggins, Anthony 1992, 93, 94	Schnebly, John M	Smith, Thomas R., Jr 1959, 60, 61
Pouncey, Maurkice	Riggs, Cody	Schottenheimer, Brian 1994, 95, 96	Smith, W. Lawrence 1966, 67, 68
Pouncey, Mike		Schroeder, Douglas W 1976, 77, 78	Smoak, D. Frank
	Ringgold, Donald W	Schucht, Hubert	Smojver, Walter (Wally)
Pouncy, Carlton	Ripley, Wayne	Schulet, Scott A	Snead, Willis, L
Pounds, Hoyle	Rissler, Steve	Schultheis, Arthur L., Jr. "Buddy" 1980, 81, 82, 83	Sneed, Neal
Powell, Brad	Ritch, Wyley 1995, 96, 97	Schutz, Fred W	
Powell, Phil	Rittgers, Rex Von		Snell, Ray
Powell, Ronald	Roberts , Charles A	Schuman, Carl	Snell, Shannon
Pracek, Robert L	Roberts, Rob	Schwartzburg, Jim H	Sorenson, Douglas
Pratt, E. A	Robey, Sam	Scott, Guss	Sorrentino, Joey 2007, 08, 09
Pratt, James Phillip	Robinson, Darryon	Scott, Ian	Sparkman, James K 1914, 15, 16, 17
Pratt, Kyle	Robinson, Ed 1990, 91, 92, 93	Scott, Ivan W	Spears, Harry G
	Robinson, Harold	Scott, James	Speer, Del A
Pratt, Ralph C., Jr		Scott, John L	Speer, James H
Preston, John H	Robinson, James	Scott, Laurence C	Spencer, James A. (Jimmy) 1988, 89, 90
Price, Carl A	Robinson, John L	Scott, Tom	Spiers, W. H
Price, J. C	Robinson. Leffie F 1952, 54	Scott, William R	Spierto, John M
Price, T. E	Robinson, Rocky	Seager, Mark A	*
Pridemore, T.J	Robinson, Tony L	Seal, Howard K	Spikes, Brandon
Priest, Ernest	Robinson, William B 1941		Splane, T. Douglas
Prioleau, Carl Walker 1979, 80	Robinson, W. M	Seals, Roger K	Spurrier, Stephen O 1964, 65, 66
Proctor, Carlos	Robles, O. S	Sears, Edwin R	Stacy, Curtis Dale 1982, 83, 84, 85
Proctor, Ralph E	Rodgers, Willie	Seay, Homer	Stadler, John
Puleston, Charles		Senterfitt, Donald R	Stamper, Ryan
	Rogero, A. L	Sever, Tyson L	Stanfield, Michael D 1972, 73, 74
Pupello, Joseph C	Rogers, Charles B	Sever, William G	Stanley, Dennis K
Purcell,	Rolle, Arpedge 1999, 2000, 01, 02	Sewell,	Stanley, Reggie
Purcell, Robert E	Rolle, Garrison Anthony 1982, 83, 84	Seymour, Harold D 1964, 65	Stanley, Will A
Pursell, Ron	Rone, George H. (Hank)1989	Seymour, Kenneth E 1957	Stanly, George
	Rood, R. S	Shackleford, T. W	Stanly, Richard L
	Root, Charles	Shands, A. G	•
0 1 10 10	Rose, J. R	Shands, Jim	Staples, Russell F
Quinn, Reed G	Rosenhouse, M		Starbuck, Hal
	Rosenthal, J. D	Shands, William A	Stark, William D
R	Ross, Hugh A	Shannon, Thomas J., Jr 1962, 63, 64	Starkey, David B
Raasch, Ezra	Ross, Ira Joseph	Shearer, Welcome	Starks, Max 2000, 01, 02, 03
Raborn, W. W. 1946	Ross, Taras	Sheer, Thomas L	Starling, Bruce C 1960, 61, 62
		Sheppard, Joseph E	Starowesky, Richard K 1987, 88, 89
Radar, Ralph	Roth, Jeffery Neil	Sheppard, Lito 1999, 2000, 01	Steele, Jimmy
Rainey, Chris	Roubles, O. S	Shipp, Steve	Steen, Malcolm E
Ramsdell, A. W	Rountree, James W	Shorter, N. W	Steinmann, William 2009, 10
Ramsey, James	Rowe, Harold	Shouse, A. G	Stephens, G. H
Ramsey, Watson	Rowe, Richard L	Showers, Shea 1993, 94, 95, 96	Stephens, Jimmy Ray 1973, 75, 76
Randolph, Kelvin 1990, 91, 92, 93	Rowell, Tony D	Sibbald, Roger Dwayne 1980, 82, 83, 84	Stephens, Robert L
Ratliff, Keiwan 2000, 01, 02, 03	Rowley, Butch	Sikes, Michael D 1956	Stephens, Tony R 1976, 77, 78
Rawls, Dr. James A., Jr 1951	Royal, Bryan	Siler, Brandon	Stephens, William B
Rawls, Vernon C	Royal, Robert D., Jr 1958, 59, 60	Silman, John S	
Rayborn, William 1941, 42, 46	Rozell, Frederick E		Stephenson, George K
Rayburn, Scott	Ruland, Ryan 1990, 91, 92, 93	Silsby, Link W	Stevens, Kent S
		Sills, Kevin W	Stevenson, Robby
Raymond, Robert John	Rushing, Dewell	Simmons, Stacey A	Stewart, Jack 1924, 25, 26
Reaves, Thomas (John) 1969, 70, 71	Russell, Kenneth W	Simpson, Clay	Stipe, Steven D
Rebol, Richard	Rushing, George	Simpson, Jackie M 1953, 54, 55, 56	Stockton, C. A
Reddell, Billy	Ruth, Richard E	Sims, Robert B	Stolz, Charles
Redmond, John J	Rutledge, Eric 2004, 05, 06, 07	Sims, Teddy	Stone, Brian
Reed, Jordan	Rutledge, Johnny 1995, 96, 97, 98	Sinardi, Nick J	Stone, W. E
Reen, Patrick	<u> </u>	Sitter, Matt	Stoner, Ronald E
Reeves, Alex		Skalaski, Charles W., III	
Reeves, A. J			Storey, Matt
Register, Michael A		Skelly, Richard J	Storter, Neil S
e		Skinner, Ian	Story, Deac
Reid, A. L		Skoldowski, Ziggy	Strange, Erik 1998, 99, 2000, 01

	m 1 11 m .	wwwot	man to a constant of the const
Sturgis, Caleb 2008, 09, 10	Treadgold, R. 1	Watson, Glen	Williamson, Larry C
Subers, James Innes	Tribble, Keith R	Watson, Jim 1990, 91, 92	Williamson, Mike
Sullivan, Alonzo L 1988, 89, 90, 91	Trimble, Barnard Scott 1982, 83, 84	Watson, Richard O	Willis, Alex 1998, 99, 2000
Sullivan, George T 1975	Troupe, Ben 2000, 01, 02, 03	Waxman, Mike 1964, 65	Willis, Kenneth
	7		
Sullivan, Haywood C	Trueheart, Harold S., Jr 1961, 62	Weary, Fred	Wilsky, C
Summers, Jacob A 1972, 73, 74	Tucker, Charles	Webb, Demetrice 2003, 04, 05	Wilson, C
Sumner, Kenneth M	Tucker, D. A	Webster, H. Allison	Wilson, James 2008, 09
		Webster, W. J	Wilson, R. Borden
Sutherland, George	Tucker, John		
Sutton, Clifford 1946, 47, 48, 49	Turman, Lloyd A 1967, 68	Wehking, Robert J 1959, 60, 61	Wilson, Ronnie
Sutton, John	Turner, James M	Welch, James J	Windham, Joseph N 1954, 57, 58
Sutton, Yancey M	Turner, Jess L	Welles, Frank	Wing, Harry Fannin
Swafford, Donald L 1976, 77, 78	Turner, William E 1946, 47, 48, 49	Wells, Kirk 1999, 2000, 01	
			Winne, Ross W. Jr 1952, 53, 54
Swain, David	Turner, William F 1933, 34, 35	Wells, Orian, Sr	Winters, Alex P
Swanson, E		Wesley, Larry E	Wise, Scott
Swanson, R. M	III	Westbrook, Jack E 1958, 59	Wolfe, Stanley
Swanson, T. J	U	Westbrook, Marquis 1999, 2000, 01, 02	Wood, G. P
	Uspensky, Michael N		
Swanz, Robert J 1975, 76, 77	Ospensky, Michael IV	Wester, William J 1951	Wood, Sidney
Swink, P. C		Weston, Rhondy	Worthington, Wes
Symank, John R	W	Whatley, John	Woulard, Darrell B
0,1111111111111111111111111111111111111			
	Vaccaro, Gaspar V 1946, 47, 48, 49	Whiddon, Clifford	Wright, Arthur J
- 11	Van Camp, R. K	White, Adrian D 1984, 85, 86, 88	Wright, Charlie
T C F		White, Arthur	Wright, David A 1975, 78, 77
Taggert, George E	Vandergriff, 1. H	White, Brian	Wright, Joe L
Talbot, Randy W 1972, 73, 74	Van Fleet, Richard		
Talcott, Brendt	Vangelas, Thomas	White, Curtis	Wright, Lawrence
Tannen, Steven 0	Vargecko, Paul J 1959, 60, 61	White, Jack 1944, 45, 46	Wright, Major
		White, Mark V	Wright, Weldon
Tanner, Clarke	Van Sickel, Dale 1927, 28, 29	White, Paul E	Wuerffel, Danny
Taotoai, Ioosa (Josh] 1989	Van Wie, Donnie	White, Will D	
Tartt, Jim 2005, 06, 07, 08	Vaughan, Bruce Allen 1980, 81, 82, 83		Wunderly, Joseph A 1973, 74
Tate, Charlie	Vaughn, Lane W	Whited, Rod	Wuthrich, E. B 1917, 18, 19, 21
	•	Whitehead, James Orlin 1954	Wynn, DeShawn 2003, 04, 05, 06
Tatum, Earl	Vaughn, Sidney	Whitehurst, Adam 1993	Wynn, Milton
Tatum, Jim,	Vetter, Emerson		wymi, wiitoi:
Taussig, Greg	Vickery, Charles	Whitaker, Jeff	V
Taylor, Earl A	Vidal, James H	Whittaker, Glenn	X
		Whittaker, John Lee	
Taylor, Fred	Vinesett. Jerry D 1968, 69, 70	Whittington, Arling 1944	Xynidis, Jon
Taylor, J	Visser, Robert H		
Taylor, James J	Voor, Joseph B	Wickline, Gregory Joe 1978, 79, 80	V
Taylor, Ryan 1990, 91, 92, 93	Vorwerk, Joseph G	Wiechmann, Bret N 1983, 84, 85, 86	_
		Wiegmann, Thomas John 1980, 81, 82	Yancey, Hervey
Taylor, Ted	Vosloh, Robert P	Wiggins, Lloyd G	Yancey, James
Taylor, Travis			Yancey, James M
Teague, Matt	WW	Wilbur, Eric 2003, 04, 05, 06	•
Tebow, Tim	WW	Wilder, Willie B 1975, 76, 77	Yancey, Malcom
	Wabbersen, Chuck	Wildman, Charles F 1973, 75	Yarbrough, Corey 1996, 97, 98, 99
Teeler, Dan B	Wages, Harmon L 1965, 66, 67	Wilkinson, S.A	Yarbrough, James 1966, 67, 68
Tennell, Gregory L. V 1975, 77	0		Yeats, James M
Tenney, Louis E 1910, 11, 12, 13	Waggener, J. A	Wilks, Steven	
Thomas, Bryan	Wahlberg, Joel D 1956, 57	William, Buton C 1923, 24, 25	Yinshanis, Frank
			V E M 101/, 15
	Waldron, Jesse C	Williams, Alan K	Yon, E. M
Thomas, Clarence S	Waldron, Jesse C	Williams, Alan K	
Thomas, Charence S	Walker, Aaron 1999, 2000, 01, 02	Williams, Anthony C 1984, 85, 86, 87	York, M. E
Thomas, Dwayne 1995, 96, 97	Walker, Aaron	Williams, Anthony C	York, M. E.       1952         Young, Billy.       1997, 98, 99
Thomas, Dwayne	Walker, Aaron 1999, 2000, 01, 02	Williams, Anthony C 1984, 85, 86, 87	York, M. E.       1952         Young, Billy.       1997, 98, 99         Young, David       2009
Thomas, Dwayne       1995, 96, 97         Thomas, Gary,       1963, 64, 65         Thomas, Harvey L       1988, 89, 91, 92	Walker, Aaron       1999, 2000, 01, 02         Walker, Barry S       1977, 78         Walker, Garry L       1968, 69, 70	Williams, Anthony C.       1984, 85, 86, 87         Williams, Angus       1945, 48, 49, 50         Williams, Bill       1936, 37	York, M. E.       1952         Young, Billy.       1997, 98, 99         Young, David       2009
Thomas, Dwayne       1995, 96, 97         Thomas, Gary,       1963, 64, 65         Thomas, Harvey L       1988, 89, 91, 92         Thomas, Marcus       2003, 04, 05	Walker, Aaron       1999, 2000, 01, 02         Walker, Barry S       1977, 78         Walker, Garry L       1968, 69, 70         Walker, Ion       1926, 27	Williams, Anthony C.       1984, 85, 86, 87         Williams, Angus       1945, 48, 49, 50         Williams, Bill       1936, 37         Williams, Bobby       2001	York, M. E.       1952         Young, Billy       1997, 98, 99         Young, David       2009         Young, Donnie       1993, 94, 95, 96
Thomas, Dwayne       1995, 96, 97         Thomas, Gary,       1963, 64, 65         Thomas, Harvey L       1988, 89, 91, 92	Walker, Aaron       1999, 2000, 01, 02         Walker, Barry S       1977, 78         Walker, Garry L       1968, 69, 70         Walker, Ion       1926, 27         Walker, Kenyatta       1998, 99, 2000	Williams, Anthony C.       1984, 85, 86, 87         Williams, Angus       1945, 48, 49, 50         Williams, Bill       1936, 37         Williams, Bobby       2001         Williams, Burton C.       1964, 65	York, M. E.       1952         Young, Billy.       1997, 98, 99         Young, David       2009         Young, Donnie       1993, 94, 95, 96         Young, James W.       1959, 60, 61
Thomas, Dwayne       1995, 96, 97         Thomas, Gary,       1963, 64, 65         Thomas, Harvey L       1988, 89, 91, 92         Thomas, Marcus       2003, 04, 05         Thomas, Owen J       1951	Walker, Aaron       1999, 2000, 01, 02         Walker, Barry S       1977, 78         Walker, Garry L       1968, 69, 70         Walker, Ion       1926, 27         Walker, Kenyatta       1998, 99, 2000         Walker, Jimtavis       2003	Williams, Anthony C.       1984, 85, 86, 87         Williams, Angus       1945, 48, 49, 50         Williams, Bill       1936, 37         Williams, Bobby       2001         Williams, Burton C.       1964, 65         Williams, Charles       1974, 75, 76, 77	York, M. E.       1952         Young, Billy.       1997, 98, 99         Young, David       2009         Young, Donnie       1993, 94, 95, 96         Young, James W.       1959, 60, 61         Young, Kurt B.       1988, 90
Thomas, Dwayne       1995, 96, 97         Thomas, Gary,       1963, 64, 65         Thomas, Harvey L       1988, 89, 91, 92         Thomas, Marcus       2003, 04, 05         Thomas, Owen J       1951         Thomas, Philip E       1921	Walker, Aaron       1999, 2000, 01, 02         Walker, Barry S       1977, 78         Walker, Garry L       1968, 69, 70         Walker, Ion       1926, 27         Walker, Kenyatta       1998, 99, 2000         Walker, Jimtavis       2003         Walker, L. B       1938	Williams, Anthony C.       1984, 85, 86, 87         Williams, Angus       1945, 48, 49, 50         Williams, Bill       1936, 37         Williams, Bobby       2001         Williams, Burton C.       1964, 65	York, M. E.     1952       Young, Billy.     1997, 98, 99       Young, David     2009       Young, Donnie     1993, 94, 95, 96       Young, James W.     1959, 60, 61       Young, Kurt B.     1988, 90       Young, Tyrone D.     1979, 80, 81, 82
Thomas, Dwayne       1995, 96, 97         Thomas, Gary.       1963, 64, 65         Thomas, Harvey L.       1988, 89, 91, 92         Thomas, Marcus       2003, 04, 05         Thomas, Owen J.       1951         Thomas, Philip E.       1921         Thompson, Charlie.       1906, 08	Walker, Aaron       1999, 2000, 01, 02         Walker, Barry S       1977, 78         Walker, Garry L       1968, 69, 70         Walker, Ion       1926, 27         Walker, Kenyatta       1998, 99, 2000         Walker, Jimtavis       2003	Williams, Anthony C.       1984, 85, 86, 87         Williams, Angus       1945, 48, 49, 50         Williams, Bill       1936, 37         Williams, Bobby       2001         Williams, Burton C.       1964, 65         Williams, Charles       1974, 75, 76, 77	York, M. E.       1952         Young, Billy.       1997, 98, 99         Young, David       2009         Young, Donnie       1993, 94, 95, 96         Young, James W.       1959, 60, 61         Young, Kurt B.       1988, 90         Young, Tyrone D.       1979, 80, 81, 82         Youngblood, Herbert I. "Jack"       1968, 69, 70
Thomas, Dwayne       1995, 96, 97         Thomas, Gary,       1963, 64, 65         Thomas, Harvey L       1988, 89, 91, 92         Thomas, Marcus       2003, 04, 05         Thomas, Owen J       1951         Thomas, Philip E       1921         Thompson, Charlie       1906, 08         Thompson, Deonte       2008, 09, 10	Walker, Aaron       1999, 2000, 01, 02         Walker, Barry S       1977, 78         Walker, Garry L       1968, 69, 70         Walker, Ion       1926, 27         Walker, Kenyatta       1998, 99, 2000         Walker, Jimtavis       2003         Walker, L. B       1938         Walker, Tom B       1936, 37, 38	Williams, Anthony C.       1984, 85, 86, 87         Williams, Angus       1945, 48, 49, 50         Williams, Bill       1936, 37         Williams, Bobby       2001         Williams, Burton C.       1964, 65         Williams, Charles       1974, 75, 76, 77         Williams, Charles B.       1942, 46         Williams, Daniel M.       1969, 70	York, M. E.       1952         Young, Billy.       1997, 98, 99         Young, David       2009         Young, Donnie       1993, 94, 95, 96         Young, James W.       1959, 60, 61         Young, Kurt B.       1988, 90         Young, Tyrone D.       1979, 80, 81, 82         Youngblood, Herbert I. "Jack"       1968, 69, 70
Thomas, Dwayne       1995, 96, 97         Thomas, Gary.       1963, 64, 65         Thomas, Harvey L.       1988, 89, 91, 92         Thomas, Marcus       2003, 04, 05         Thomas, Owen J.       1951         Thomas, Philip E.       1921         Thompson, Charlie.       1906, 08	Walker, Aaron       1999, 2000, 01, 02         Walker, Barry S       1977, 78         Walker, Garry L       1968, 69, 70         Walker, Ion       1926, 27         Walker, Kenyatta       1998, 99, 2000         Walker, Jimtavis       2003         Walker, L. B       1938         Walker, Tom B       1936, 37, 38         Walker, W. S       1909	Williams, Anthony C.       1984, 85, 86, 87         Williams, Angus       1945, 48, 49, 50         Williams, Bill       1936, 37         Williams, Bobby       2001         Williams, Burton C.       1964, 65         Williams, Charles       1974, 75, 76, 77         Williams, Charles B.       1942, 46         Williams, Daniel M.       1969, 70         Williams, David W.       1985, 86, 87, 88	York, M. E.       1952         Young, Billy.       1997, 98, 99         Young, David       2009         Young, Donnie       1993, 94, 95, 96         Young, James W.       1959, 60, 61         Young, Kurt B.       1988, 90         Young, Tyrone D.       1979, 80, 81, 82         Youngblood, Herbert I. "Jack"       1968, 69, 70         Younkin, Michael       1996, 97, 98, 99
Thomas, Dwayne     1995, 96, 97       Thomas, Gary,     1963, 64, 65       Thomas, Harvey L     1988, 89, 91, 92       Thomas, Marcus     2003, 04, 05       Thomas, Owen J     1951       Thomas, Philip E     1921       Thompson, Charlie     1906, 08       Thompson, Deonte     2008, 09, 10       Thompson, Harry W     1914, 15	Walker, Aaron       1999, 2000, 01, 02         Walker, Barry S       1977, 78         Walker, Garry L       1968, 69, 70         Walker, Ion       1926, 27         Walker, Kenyatta       1998, 99, 2000         Walker, Jimtavis       2003         Walker, L. B       1938         Walker, Tom B       1936, 37, 38         Walker, W. S       1909         Walton, Kavin       1994, 95, 96	Williams, Anthony C.       1984, 85, 86, 87         Williams, Angus       1945, 48, 49, 50         Williams, Bill       1936, 37         Williams, Bobby       2001         Williams, Burton C.       1964, 65         Williams, Charles       1974, 75, 76, 77         Williams, Charles B.       1942, 46         Williams, Daniel M.       1969, 70         Williams, David W.       1985, 86, 87, 88         Williams, Derald L.       1980	York, M. E.       1952         Young, Billy.       1997, 98, 99         Young, David       2009         Young, Donnie       1993, 94, 95, 96         Young, James W.       1959, 60, 61         Young, Kurt B.       1988, 90         Young, Tyrone D.       1979, 80, 81, 82         Youngblood, Herbert I. "Jack"       1968, 69, 70
Thomas, Dwayne       1995, 96, 97         Thomas, Gary,       1963, 64, 65         Thomas, Harvey L       1988, 89, 91, 92         Thomas, Marcus       2003, 04, 05         Thomas, Owen J       1951         Thompson, Charlie       1906, 08         Thompson, Deonte       2008, 09, 10         Thompson, Harry W       1914, 15         Thompson, Jack B., III       1961, 62, 63	Walker, Aaron       1999, 2000, 01, 02         Walker, Barry S       1977, 78         Walker, Garry L       1968, 69, 70         Walker, Ion       1926, 27         Walker, Kenyatta       1998, 99, 2000         Walker, Jimtavis       2003         Walker, L. B       1938         Walker, Tom B       1936, 37, 38         Walker, W. S       1909         Walton, Kavin       1994, 95, 96         Walton, W. L       1938, 39, 40	Williams, Anthony C.       1984, 85, 86, 87         Williams, Angus       1945, 48, 49, 50         Williams, Bill       1936, 37         Williams, Bobby       2001         Williams, Burton C.       1964, 65         Williams, Charles       1974, 75, 76, 77         Williams, Charles B.       1942, 46         Williams, Daniel M.       1969, 70         Williams, David W.       1985, 86, 87, 88	York, M. E.       1952         Young, Billy.       1997, 98, 99         Young, David       2009         Young, Donnie       1993, 94, 95, 96         Young, James W.       1959, 60, 61         Young, Kurt B.       1988, 90         Young, Tyrone D.       1979, 80, 81, 82         Youngblood, Herbert I. "Jack"       1968, 69, 70         Younkin, Michael       1996, 97, 98, 99         Yepremian, Berj S.       1977, 78
Thomas, Dwayne       1995, 96, 97         Thomas, Gary,       1963, 64, 65         Thomas, Harvey L.       1988, 89, 91, 92         Thomas, Marcus       2003, 04, 05         Thomas, Owen J.       1951         Thompson, Charlie       1906, 08         Thompson, Deonte       2008, 09, 10         Thompson, Harry W.       1914, 15         Thompson, Jack B., III       1961, 62, 63         Thompson, John C.       1960	Walker, Aaron       1999, 2000, 01, 02         Walker, Barry S       1977, 78         Walker, Garry L       1968, 69, 70         Walker, Ion       1926, 27         Walker, Kenyatta       1998, 99, 2000         Walker, Jimtavis       2003         Walker, L. B       1938         Walker, Tom B       1936, 37, 38         Walker, W. S       1909         Walton, Kavin       1994, 95, 96	Williams, Anthony C.       1984, 85, 86, 87         Williams, Angus       1945, 48, 49, 50         Williams, Bill       1936, 37         Williams, Bobby       2001         Williams, Burton C.       1964, 65         Williams, Charles       1974, 75, 76, 77         Williams, Charles B.       1942, 46         Williams, Daniel M.       1969, 70         Williams, David W.       1985, 86, 87, 88         Williams, Derald L.       1980	York, M. E.       1952         Young, Billy.       1997, 98, 99         Young, David       2009         Young, Donnie       1993, 94, 95, 96         Young, James W.       1959, 60, 61         Young, Kurt B.       1988, 90         Young, Tyrone D.       1979, 80, 81, 82         Youngblood, Herbert I. "Jack"       1968, 69, 70         Younkin, Michael       1996, 97, 98, 99         Yepremian, Berj S.       1977, 78
Thomas, Dwayne       1995, 96, 97         Thomas, Gary,       1963, 64, 65         Thomas, Harvey L.       1988, 89, 91, 92         Thomas, Marcus       2003, 04, 05         Thomas, Owen J.       1951         Thompson, Charlie       1906, 08         Thompson, Deonte       2008, 09, 10         Thompson, Harry W.       1914, 15         Thompson, Jack B., III       1961, 62, 63         Thompson, John C.       1960         Thompson, Markell       2004	Walker, Aaron       1999, 2000, 01, 02         Walker, Barry S       1977, 78         Walker, Garry L       1968, 69, 70         Walker, Ion       1926, 27         Walker, Kenyatta       1998, 99, 2000         Walker, Jimtavis       2003         Walker, L. B       1938         Walker, Tom B       1936, 37, 38         Walker, W. S       1909         Walton, Kavin       1994, 95, 96         Walton, W. L       1938, 39, 40         Warbritton, William R       1970	Williams, Anthony C.       1984, 85, 86, 87         Williams, Angus       1945, 48, 49, 50         Williams, Bill       1936, 37         Williams, Bobby       2001         Williams, Burton C.       1964, 65         Williams, Charles       1974, 75, 76, 77         Williams, Charles B.       1942, 46         Williams, Daniel M.       1969, 70         Williams, David W.       1985, 86, 87, 88         Williams, Derald L.       1980         Williams, Donald E.       1968, 69, 70         Williams, Elijah.       1994, 95, 96, 97	York, M. E
Thomas, Dwayne       1995, 96, 97         Thomas, Gary,       1963, 64, 65         Thomas, Harvey L.       1988, 89, 91, 92         Thomas, Marcus       2003, 04, 05         Thomas, Owen J.       1951         Thompson, Charlie       1906, 08         Thompson, Deonte       2008, 09, 10         Thompson, Harry W.       1914, 15         Thompson, Jack B., III       1961, 62, 63         Thompson, John C.       1960	Walker, Aaron       1999, 2000, 01, 02         Walker, Barry S       1977, 78         Walker, Garry L       1968, 69, 70         Walker, Ion       1926, 27         Walker, Kenyatta       1998, 99, 2000         Walker, Jimtavis       2003         Walker, L. B       1938         Walker, Tom B       1936, 37, 38         Walker, W. S       1909         Walton, Kavin       1994, 95, 96         Walton, W. L       1938, 39, 40         Warbritton, William R       1970         Ware, Charles E       1950, 51, 52	Williams, Anthony C.       1984, 85, 86, 87         Williams, Angus       1945, 48, 49, 50         Williams, Bill       1936, 37         Williams, Bobby       2001         Williams, Burron C.       1964, 65         Williams, Charles       1974, 75, 76, 77         Williams, Charles B.       1942, 46         Williams, Daniel M.       1969, 70         Williams, David W.       1985, 86, 87, 88         Williams, Derald L.       1980         Williams, Donald E.       1968, 69, 70         Williams, Elijah.       1994, 95, 96, 97         Williams, Hal       1986	York, M. E
Thomas, Dwayne       1995, 96, 97         Thomas, Gary,       1963, 64, 65         Thomas, Harvey L.       1988, 89, 91, 92         Thomas, Marcus       2003, 04, 05         Thomas, Owen J.       1951         Thompson, Charlie       1906, 08         Thompson, Deonte       2008, 09, 10         Thompson, Harry W.       1914, 15         Thompson, Jack B., III       1961, 62, 63         Thompson, John C.       1960         Thompson, Markell       2004         Thompson, Tim E.       1974	Walker, Aaron       1999, 2000, 01, 02         Walker, Barry S       1977, 78         Walker, Garry L       1968, 69, 70         Walker, Ion       1926, 27         Walker, Kenyatta       1998, 99, 2000         Walker, Jimtavis       2003         Walker, L. B       1938         Walker, Tom B       1936, 37, 38         Walker, W. S       1909         Walton, Kavin       1994, 95, 96         Walton, W. L       1938, 39, 40         Warbritton, William R       1970         Ware, Charles E       1950, 51, 52         Ware, Melton       1934	Williams, Anthony C.       1984, 85, 86, 87         Williams, Angus       1945, 48, 49, 50         Williams, Bill       1936, 37         Williams, Bobby       2001         Williams, Burton C.       1964, 65         Williams, Charles       1974, 75, 76, 77         Williams, Charles B.       1942, 46         Williams, Daniel M.       1969, 70         Williams, David W.       1985, 86, 87, 88         Williams, Derald L.       1980         Williams, Donald E.       1968, 69, 70         Williams, Elijah.       1994, 95, 96, 97         Williams, Hal       1986         Williams, Jarvis E.       1984, 85, 86, 87	York, M. E
Thomas, Dwayne       1995, 96, 97         Thomas, Gary,       1963, 64, 65         Thomas, Harvey L.       1988, 89, 91, 92         Thomas, Marcus       2003, 04, 05         Thomas, Owen J.       1951         Thompson, Charlie       1906, 08         Thompson, Deonte       2008, 09, 10         Thompson, Harry W.       1914, 15         Thompson, Jack B., III       1961, 62, 63         Thompson, Markell       2004         Thompson, Tim E.       1974         Thorton, Skyler.       2003, 04	Walker, Aaron       1999, 2000, 01, 02         Walker, Barry S       1977, 78         Walker, Garry L       1968, 69, 70         Walker, Ion       1926, 27         Walker, Kenyatta       1998, 99, 2000         Walker, Jimtavis       2003         Walker, L. B       1938         Walker, Tom B       1936, 37, 38         Walker, W. S       1909         Walton, Kavin       1994, 95, 96         Walton, W. L       1938, 39, 40         Warbritton, William R       1970         Ware, Charles E       1950, 51, 52         Ware, Melton       1934         Warner, Edwin R       1966	Williams, Anthony C.       1984, 85, 86, 87         Williams, Angus       1945, 48, 49, 50         Williams, Bill       1936, 37         Williams, Bobby       2001         Williams, Burron C.       1964, 65         Williams, Charles       1974, 75, 76, 77         Williams, Charles B.       1942, 46         Williams, Daniel M.       1969, 70         Williams, David W.       1985, 86, 87, 88         Williams, Derald L.       1980         Williams, Donald E.       1968, 69, 70         Williams, Elijah.       1994, 95, 96, 97         Williams, Hal       1986	York, M. E
Thomas, Dwayne       1995, 96, 97         Thomas, Gary,       1963, 64, 65         Thomas, Harvey L.       1988, 89, 91, 92         Thomas, Marcus       2003, 04, 05         Thomas, Owen J.       1951         Thompson, Charlie       1906, 08         Thompson, Deonte       2008, 09, 10         Thompson, Deonte       2008, 09, 10         Thompson, Jack B., III       1961, 62, 63         Thompson, John C.       1960         Thompson, Markell       2004         Thompson, Tim E.       1974         Thotton, Skyler.       2003, 04         Thrasher, Leon       1909	Walker, Aaron       1999, 2000, 01, 02         Walker, Barry S       1977, 78         Walker, Garry L       1968, 69, 70         Walker, Ion       1926, 27         Walker, Kenyatta       1998, 99, 2000         Walker, Jimtavis       2003         Walker, L. B       1938         Walker, Tom B       1936, 37, 38         Walker, W. S       1909         Walton, Kavin       1994, 95, 96         Walton, W. L       1938, 39, 40         Warbritton, William R       1970         Ware, Charles E       1950, 51, 52         Ware, Melton       1934         Warner, Edwin R       1966	Williams, Anthony C.       1984, 85, 86, 87         Williams, Angus       1945, 48, 49, 50         Williams, Bill       1936, 37         Williams, Bobby       2001         Williams, Burton C.       1964, 65         Williams, Charles       1974, 75, 76, 77         Williams, Charles B.       1942, 46         Williams, Daniel M.       1969, 70         Williams, David W.       1985, 86, 87, 88         Williams, Derald L.       1980         Williams, Donald E.       1968, 69, 70         Williams, Elijah.       1994, 95, 96, 97         Williams, Hal       1986         Williams, Jarvis E.       1984, 85, 86, 87         Williams, John D.       1972, 73, 75	York, M. E
Thomas, Dwayne       1995, 96, 97         Thomas, Gary,       1963, 64, 65         Thomas, Harvey L       1988, 89, 91, 92         Thomas, Marcus       2003, 04, 05         Thomas, Philip E       1951         Thompson, Charlie       1906, 08         Thompson, Deonte       2008, 09, 10         Thompson, Harry W       1914, 15         Thompson, Jack B., III       1961, 62, 63         Thompson, Markell       2004         Thompson, Tim E       1974         Thorton, Skyler       2003, 04         Thrasher, Leon       1909         Tinny, Donald Frederick       1983, 84, 85	Walker, Aaron       1999, 2000, 01, 02         Walker, Barry S       1977, 78         Walker, Garry L       1968, 69, 70         Walker, Ion       1926, 27         Walker, Ison       1998, 99, 2000         Walker, Jimtavis       2003         Walker, Jimtavis       1938         Walker, L. B       1938         Walker, Tom B       1936, 37, 38         Walker, W. S       1909         Walton, Kavin       1994, 95, 96         Walton, W. L       1938, 39, 40         Warbritton, William R       1970         Ware, Charles E       1950, 51, 52         Ware, Melton       1934         Warner, Edwin R       1966         Warner, Henry       1919	Williams, Anthony C.       1984, 85, 86, 87         Williams, Angus       1945, 48, 49, 50         Williams, Bill       1936, 37         Williams, Bobby       2001         Williams, Burton C.       1964, 65         Williams, Charles       1974, 75, 76, 77         Williams, Charles B.       1942, 46         Williams, Daniel M.       1969, 70         Williams, David W.       1985, 86, 87, 88         Williams, Derald L.       1980         Williams, Donald E.       1968, 69, 70         Williams, Elijah.       1994, 95, 96, 97         Williams, Hal       1986         Williams, Jarvis E.       1984, 85, 86, 87         Williams, John D.       1972, 73, 75         Williams, John L.       1982, 83, 84, 85	York, M. E
Thomas, Dwayne       1995, 96, 97         Thomas, Gary,       1963, 64, 65         Thomas, Harvey L.       1988, 89, 91, 92         Thomas, Marcus       2003, 04, 05         Thomas, Owen J.       1951         Thompson, Charlie       1906, 08         Thompson, Deonte       2008, 09, 10         Thompson, Deonte       2008, 09, 10         Thompson, Jack B., III       1961, 62, 63         Thompson, John C.       1960         Thompson, Markell       2004         Thompson, Tim E.       1974         Thotton, Skyler.       2003, 04         Thrasher, Leon       1909	Walker, Aaron       1999, 2000, 01, 02         Walker, Barry S       1977, 78         Walker, Garry L       1968, 69, 70         Walker, Ion       1926, 27         Walker, Kenyatta       1998, 99, 2000         Walker, Jimtavis       2003         Walker, L. B       1938         Walker, Tom B       1936, 37, 38         Walker, W. S       1909         Walton, Kavin       1994, 95, 96         Walton, W. L       1938, 39, 40         Warbritton, William R       1970         Ware, Charles E       1950, 51, 52         Ware, Melton       1934         Warner, Edwin R       1966         Warner, Henry       1919         Warren, Cedric       1997	Williams, Anthony C.       1984, 85, 86, 87         Williams, Angus       1945, 48, 49, 50         Williams, Bill       1936, 37         Williams, Bobby       2001         Williams, Burton C.       1964, 65         Williams, Charles       1974, 75, 76, 77         Williams, Charles B.       1942, 46         Williams, Daniel M.       1969, 70         Williams, David W.       1985, 86, 87, 88         Williams, Derald L.       1980         Williams, Donald E.       1968, 69, 70         Williams, Elijah.       1994, 95, 96, 97         Williams, Hal       1986         Williams, Jarvis E.       1984, 85, 86, 87         Williams, John D.       1972, 73, 75         Williams, John L.       1982, 83, 84, 85         Williams, Justin.       2007, 08, 09, 10	York, M. E
Thomas, Dwayne       1995, 96, 97         Thomas, Gary,       1963, 64, 65         Thomas, Harvey L       1988, 89, 91, 92         Thomas, Marcus       2003, 04, 05         Thomas, Owen J       1951         Thompson, Charlie       1906, 08         Thompson, Deonte       2008, 09, 10         Thompson, Harry W       1914, 15         Thompson, Jack B., III       1961, 62, 63         Thompson, Markell       2004         Thompson, Tim E       1974         Thorton, Skyler       2003, 04         Thrasher, Leon       1909         Tinny, Donald Frederick       1983, 84, 85         Todd, Edgar R       1924, 25	Walker, Aaron       1999, 2000, 01, 02         Walker, Barry S       1977, 78         Walker, Garry L       1968, 69, 70         Walker, Ion       1926, 27         Walker, Kenyatta       1998, 99, 2000         Walker, Jimtavis       2003         Walker, L. B       1938         Walker, Tom B       1936, 37, 38         Walker, W. S       1909         Walton, Kavin       1994, 95, 96         Walton, W. L       1938, 39, 40         Warbritton, William R       1970         Ware, Charles E       1950, 51, 52         Ware, Melton       1934         Warner, Edwin R       1966         Warner, Henry       1919         Warren, Cedric       1997         Warren, Gerard       1998, 99, 2000	Williams, Anthony C.       1984, 85, 86, 87         Williams, Angus       1945, 48, 49, 50         Williams, Bill       1936, 37         Williams, Bobby       2001         Williams, Burton C.       1964, 65         Williams, Charles       1974, 75, 76, 77         Williams, Charles B.       1942, 46         Williams, Daniel M.       1969, 70         Williams, David W.       1985, 86, 87, 88         Williams, Derald L.       1980         Williams, Donald E.       1968, 69, 70         Williams, Elijah.       1994, 95, 96, 97         Williams, Jarvis E.       1984, 85, 86, 87         Williams, John D.       1972, 73, 75         Williams, John L.       1982, 83, 84, 85         Williams, Justin.       2007, 08, 09, 10         Williams, Keith Carnell.       1982, 84, 85, 86	York, M. E
Thomas, Dwayne       1995, 96, 97         Thomas, Gary,       1963, 64, 65         Thomas, Harvey L       1988, 89, 91, 92         Thomas, Marcus       2003, 04, 05         Thomas, Owen J       1951         Thompson, Charlie       1906, 08         Thompson, Deonte       2008, 09, 10         Thompson, Deonte       2008, 09, 10         Thompson, Jack B., III       1961, 62, 63         Thompson, John C       1960         Thompson, Markell       2004         Thompson, Tim E       1974         Thorton, Skyler       2003, 04         Thrasher, Leon       1909         Tinny, Donald Frederick       1983, 84, 85         Todd, Edgar R       1924, 25         Tolbert, H. L       1921	Walker, Aaron       1999, 2000, 01, 02         Walker, Barry S       1977, 78         Walker, Garry L       1968, 69, 70         Walker, Ion       1926, 27         Walker, Kenyatta       1998, 99, 2000         Walker, Jimtavis       2003         Walker, L. B       1938         Walker, Tom B       1936, 37, 38         Walker, W. S       1909         Walton, Kavin       1994, 95, 96         Walton, W. L       1938, 39, 40         Warbritton, William R       1970         Ware, Charles E       1950, 51, 52         Ware, Melton       1934         Warner, Edwin R       1966         Warner, Henry       1919         Warren, Cedric       1997         Warren, Gerard       1998, 99, 2000         Warren, W. T       1934, 35, 36	Williams, Anthony C.       1984, 85, 86, 87         Williams, Angus       1945, 48, 49, 50         Williams, Bill       1936, 37         Williams, Bobby       2001         Williams, Burton C.       1964, 65         Williams, Charles       1974, 75, 76, 77         Williams, Charles B.       1942, 46         Williams, Daniel M.       1969, 70         Williams, David W.       1985, 86, 87, 88         Williams, Derald L.       1980         Williams, Donald E.       1968, 69, 70         Williams, Elijah.       1994, 95, 96, 97         Williams, Hal       1986         Williams, Jarvis E.       1984, 85, 86, 87         Williams, John D.       1972, 73, 75         Williams, John L.       1982, 83, 84, 85         Williams, Justin.       2007, 08, 09, 10	York, M. E
Thomas, Dwayne       1995, 96, 97         Thomas, Gary,       1963, 64, 65         Thomas, Harvey L.       1988, 89, 91, 92         Thomas, Marcus       2003, 04, 05         Thomas, Owen J.       1951         Thompson, Charlie       1906, 08         Thompson, Deonte       2008, 09, 10         Thompson, Harry W.       1914, 15         Thompson, Jack B., III       1961, 62, 63         Thompson, Markell       2004         Thompson, Tim E.       1974         Thorton, Skyler.       2003, 04         Thrasher, Leon       1909         Tinny, Donald Frederick       1983, 84, 85         Todd, Edgar R.       1924, 25         Tolbert, H. L.       1921         Tolliver, Collie, Jr.       1981	Walker, Aaron       1999, 2000, 01, 02         Walker, Barry S       1977, 78         Walker, Garry L       1968, 69, 70         Walker, Ion       1926, 27         Walker, Kenyatta       1998, 99, 2000         Walker, Jimtavis       2003         Walker, L. B       1938         Walker, Tom B       1936, 37, 38         Walker, W. S       1909         Walton, Kavin       1994, 95, 96         Walton, W. L       1938, 39, 40         Warbritton, William R       1970         Ware, Charles E       1950, 51, 52         Ware, Melton       1934         Warner, Edwin R       1966         Warner, Henry       1919         Warren, Cedric       1997         Warren, Gerard       1998, 99, 2000         Warren, W. T       1934, 35, 36	Williams, Anthony C.       1984, 85, 86, 87         Williams, Angus       1945, 48, 49, 50         Williams, Bill       1936, 37         Williams, Bolby       2001         Williams, Burton C.       1964, 65         Williams, Charles       1974, 75, 76, 77         Williams, Charles B.       1942, 46         Williams, Daniel M.       1969, 70         Williams, David W.       1985, 86, 87, 88         Williams, Derald L.       1980         Williams, Donald E.       1968, 69, 70         Williams, Elijah.       1994, 95, 96, 97         Williams, Jarvis E.       1984, 85, 86, 87         Williams, John D.       1972, 73, 75         Williams, John L.       1982, 83, 84, 85         Williams, Justin.       2007, 08, 09, 10         Williams, Keith Carnell.       1982, 84, 85, 86         Williams, Mon       2006	York, M. E
Thomas, Dwayne       1995, 96, 97         Thomas, Gary,       1963, 64, 65         Thomas, Harvey L.       1988, 89, 91, 92         Thomas, Marcus       2003, 04, 05         Thomas, Owen J.       1951         Thompson, Charlie       1906, 08         Thompson, Deonte       2008, 09, 10         Thompson, Deonte       2008, 09, 10         Thompson, Harry W.       1914, 15         Thompson, Jack B., III       1961, 62, 63         Thompson, John C.       1960         Thompson, Markell       2004         Thompson, Tim E.       1974         Thorton, Skyler.       2003, 04         Thrasher, Leon       1909         Tinny, Donald Frederick       1983, 84, 85         Todd, Edgar R.       1924, 25         Tolbert, H. L.       1921         Tolliver, Collie, Jr.       1981         Tookes, Kenneth       2004, 05, 06	Walker, Aaron       1999, 2000, 01, 02         Walker, Barry S       1977, 78         Walker, Garry L       1968, 69, 70         Walker, Ion       1926, 27         Walker, Kenyatta       1998, 99, 2000         Walker, Jimtavis       2003         Walker, L. B       1938         Walker, Tom B       1936, 37, 38         Walker, W. S       1909         Walton, Kavin       1994, 95, 96         Walton, W. L       1938, 39, 40         Warbritton, William R       1970         Ware, Charles E       1950, 51, 52         Ware, Melton       1934         Warner, Edwin R       1966         Warner, Henry       1919         Warren, Cedric       1997         Warren, Gerard       1998, 99, 2000         Warren, W. T       1934, 35, 36         Washington, Tavares       2005	Williams, Anthony C.       1984, 85, 86, 87         Williams, Angus       1945, 48, 49, 50         Williams, Bill       1936, 37         Williams, Bobby       2001         Williams, Burton C.       1964, 65         Williams, Charles       1974, 75, 76, 77         Williams, Charles B.       1942, 46         Williams, Daniel M.       1969, 70         Williams, David W.       1985, 86, 87, 88         Williams, Derald L.       1980         Williams, Donald E.       1968, 69, 70         Williams, Elijah.       1994, 95, 96, 97         Williams, Hal       1986         Williams, Jarvis E.       1984, 85, 86, 87         Williams, John D.       1972, 73, 75         Williams, John L.       1982, 83, 84, 85         Williams, Justin.       2007, 08, 09, 10         Williams, Keith Carnell.       1982, 84, 85, 86         Williams, Mon       2006         Williams, R. L. (Ricky)       1981, 82, 83, 84	York, M. E
Thomas, Dwayne       1995, 96, 97         Thomas, Gary,       1963, 64, 65         Thomas, Harvey L.       1988, 89, 91, 92         Thomas, Marcus       2003, 04, 05         Thomas, Owen J.       1951         Thompson, Charlie       1906, 08         Thompson, Deonte       2008, 09, 10         Thompson, Harry W.       1914, 15         Thompson, Jack B., III       1961, 62, 63         Thompson, Markell       2004         Thompson, Tim E.       1974         Thorton, Skyler.       2003, 04         Thrasher, Leon       1909         Tinny, Donald Frederick       1983, 84, 85         Todd, Edgar R.       1924, 25         Tolbert, H. L.       1921         Tolliver, Collie, Jr.       1981	Walker, Aaron       1999, 2000, 01, 02         Walker, Barry S       1977, 78         Walker, Garry L       1968, 69, 70         Walker, Ion       1926, 27         Walker, Kenyatta       1998, 99, 2000         Walker, Jimtavis       2003         Walker, L. B       1938         Walker, Tom B       1936, 37, 38         Walker, W. S       1909         Walton, Kavin       1994, 95, 96         Walton, W. L       1938, 39, 40         Warbritton, William R       1970         Ware, Charles E       1950, 51, 52         Ware, Melton       1934         Warner, Edwin R       1966         Warner, Henry       1919         Warren, Cedric       1997         Warren, Gerard       1998, 99, 2000         Warren, W. T       1934, 35, 36         Washington, Tavares       2005         Wasielewski, David       1998, 99	Williams, Anthony C.       1984, 85, 86, 87         Williams, Angus       1945, 48, 49, 50         Williams, Bill       1936, 37         Williams, Bobby       2001         Williams, Bobby       2001         Williams, Burron C.       1964, 65         Williams, Charles       1974, 75, 76, 77         Williams, Charles B.       1942, 46         Williams, Daniel M.       1969, 70         Williams, David W.       1985, 86, 87, 88         Williams, Derald L.       1980         Williams, Donald E.       1968, 69, 70         Williams, Elijah.       1994, 95, 96, 97         Williams, Hal       1986         Williams, Jarvis E.       1984, 85, 86, 87         Williams, John D.       1972, 73, 75         Williams, Justin.       2007, 08, 09, 10         Williams, Keith Carnell.       1982, 84, 85, 86         Williams, Mon       2006         Williams, R. L. (Ricky)       1981, 82, 83, 84         Williams, Roderic M.       1973, 74, 75	York, M. E
Thomas, Dwayne       1995, 96, 97         Thomas, Gary,       1963, 64, 65         Thomas, Harvey L.       1988, 89, 91, 92         Thomas, Marcus       2003, 04, 05         Thomas, Owen J.       1951         Thompson, Charlie.       1906, 08         Thompson, Deonte       2008, 09, 10         Thompson, Deonte       2008, 09, 10         Thompson, Harry W.       1914, 15         Thompson, Jack B., III       1961, 62, 63         Thompson, John C.       1960         Thompson, Markell       2004         Thompson, Tim E.       1974         Thorton, Skyler.       2003, 04         Thrasher, Leon       1909         Tinny, Donald Frederick       1983, 84, 85         Todd, Edgar R.       1924, 25         Tollbert, H. L.       1921         Tolliver, Collie, Jr.       1981         Tookes, Kenneth       2004, 05, 06         Totten, Mark A.       1975, 76, 77	Walker, Aaron       1999, 2000, 01, 02         Walker, Barry S       1977, 78         Walker, Garry L       1968, 69, 70         Walker, Ion       1926, 27         Walker, Kenyatta       1998, 99, 2000         Walker, Limtavis       2003         Walker, L. B       1938         Walker, Tom B       1936, 37, 38         Walker, W. S       1909         Walton, Kavin       1994, 95, 96         Walton, W. L       1938, 39, 40         Warbritton, William R       1970         Ware, Charles E       1950, 51, 52         Ware, Melton       1934         Warner, Edwin R       1966         Warner, Henry       1919         Warren, Gerard       1998, 99, 2000         Warren, W. T       1934, 35, 36         Washington, Tavares       2005         Wasielewski, David       1998, 99         Waters, Anthony N       1977, 78	Williams, Anthony C.       1984, 85, 86, 87         Williams, Angus       1945, 48, 49, 50         Williams, Bill       1936, 37         Williams, Bobby       2001         Williams, Bobby       2001         Williams, Burton C.       1964, 65         Williams, Charles       1974, 75, 76, 77         Williams, Charles B.       1942, 46         Williams, Daniel M.       1969, 70         Williams, David W.       1985, 86, 87, 88         Williams, Derald L.       1980         Williams, Donald E.       1968, 69, 70         Williams, Elijah.       1994, 95, 96, 97         Williams, Hal       1986         Williams, John D.       1972, 73, 75         Williams, John L.       1982, 83, 84, 85         Williams, Keith Carnell.       1982, 84, 85, 86         Williams, Keith Carnell.       1982, 84, 85, 86         Williams, Mon       2006         Williams, R. L. (Ricky)       1981, 82, 83, 84         Williams, Roderic M.       1973, 74, 75         Williams, Terry Claitte       1980	York, M. E
Thomas, Dwayne       1995, 96, 97         Thomas, Gary,       1963, 64, 65         Thomas, Harvey L.       1988, 89, 91, 92         Thomas, Marcus       2003, 04, 05         Thomas, Owen J.       1951         Thompson, Charlie.       1906, 08         Thompson, Deonte       2008, 09, 10         Thompson, Harry W.       1914, 15         Thompson, Jack B., III       1961, 62, 63         Thompson, John C.       1960         Thompson, Markell       2004         Thompson, Tim E.       1974         Thotton, Skyler.       2003, 04         Thrasher, Leon       1909         Tinny, Donald Frederick       1983, 84, 85         Todd, Edgar R.       1924, 25         Tolbert, H. L.       1921         Toliver, Collie, Jr.       1981         Tookes, Kenneth       2004, 05, 06         Totten, Mark A.       1975, 76, 77         Trammell, Allen R., Jr.       1963, 64, 65	Walker, Aaron       1999, 2000, 01, 02         Walker, Barry S       1977, 78         Walker, Garry L       1968, 69, 70         Walker, Ion       1926, 27         Walker, Kenyatta       1998, 99, 2000         Walker, Jimtavis       2003         Walker, L. B       1938         Walker, Tom B       1936, 37, 38         Walker, W. S       1909         Walton, Kavin       1994, 95, 96         Walton, W. L       1938, 39, 40         Warbritton, William R       1970         Ware, Charles E       1950, 51, 52         Ware, Melton       1934         Warner, Edwin R       1966         Warner, Henry       1919         Warren, Cedric       1997         Warren, Gerard       1998, 99, 2000         Warren, W. T       1934, 35, 36         Washington, Tavares       2005         Wasielewski, David       1998, 99	Williams, Anthony C.       1984, 85, 86, 87         Williams, Angus       1945, 48, 49, 50         Williams, Bill       1936, 37         Williams, Bobby       2001         Williams, Bobby       2001         Williams, Burron C.       1964, 65         Williams, Charles       1974, 75, 76, 77         Williams, Charles B.       1942, 46         Williams, Daniel M.       1969, 70         Williams, David W.       1985, 86, 87, 88         Williams, Derald L.       1980         Williams, Donald E.       1968, 69, 70         Williams, Elijah.       1994, 95, 96, 97         Williams, Hal       1986         Williams, Jarvis E.       1984, 85, 86, 87         Williams, John D.       1972, 73, 75         Williams, Justin.       2007, 08, 09, 10         Williams, Keith Carnell.       1982, 84, 85, 86         Williams, Mon       2006         Williams, R. L. (Ricky)       1981, 82, 83, 84         Williams, Roderic M.       1973, 74, 75	York, M. E
Thomas, Dwayne 1995, 96, 97 Thomas, Gary, 1963, 64, 65 Thomas, Harvey L 1988, 89, 91, 92 Thomas, Marcus 2003, 04, 05 Thomas, Owen J 1951 Thomas, Philip E 1991 Thompson, Charlie 1906, 08 Thompson, Deonte 2008, 09, 10 Thompson, Jack B., III 1961, 62, 63 Thompson, John C 1960 Thompson, Markell 2004 Thompson, Markell 2004 Thompson, Tim E 1974 Thorton, Skyler. 2003, 04 Thrasher, Leon 1909 Tinny, Donald Frederick 1983, 84, 85 Todd, Edgar R 1924, 25 Tolbert, H. L 1921 Tolliver, Collie, Jr. 1981 Tookes, Kenneth 2004, 05, 06 Totten, Mark A 1975, 76, 77 Trammell, Allen R., Jr. 1963, 64, 65 Trapp, Richard E 1965, 66, 67	Walker, Aaron       1999, 2000, 01, 02         Walker, Barry S       1977, 78         Walker, Garry L       1968, 69, 70         Walker, Ion       1926, 27         Walker, Kenyatta       1998, 99, 2000         Walker, Limtavis       2003         Walker, L. B       1938         Walker, Tom B       1936, 37, 38         Walker, W. S       1909         Walton, Kavin       1994, 95, 96         Walton, W. L       1938, 39, 40         Warbritton, William R       1970         Ware, Charles E       1950, 51, 52         Ware, Melton       1934         Warner, Edwin R       1966         Warner, Henry       1919         Warren, Gerard       1998, 99, 2000         Warren, W. T       1934, 35, 36         Washington, Tavares       2005         Wasielewski, David       1998, 99         Waters, Anthony N       1977, 78	Williams, Anthony C.       1984, 85, 86, 87         Williams, Angus       1945, 48, 49, 50         Williams, Bill       1936, 37         Williams, Bobby       2001         Williams, Bobby       2001         Williams, Burton C.       1964, 65         Williams, Charles       1974, 75, 76, 77         Williams, Charles B.       1942, 46         Williams, Daniel M.       1969, 70         Williams, David W.       1985, 86, 87, 88         Williams, Derald L.       1980         Williams, Donald E.       1968, 69, 70         Williams, Elijah.       1994, 95, 96, 97         Williams, Hal       1986         Williams, John D.       1972, 73, 75         Williams, John L.       1982, 83, 84, 85         Williams, Keith Carnell.       1982, 84, 85, 86         Williams, Keith Carnell.       1982, 84, 85, 86         Williams, Mon       2006         Williams, R. L. (Ricky)       1981, 82, 83, 84         Williams, Roderic M.       1973, 74, 75         Williams, Terry Claitte       1980	York, M. E
Thomas, Dwayne 1995, 96, 97 Thomas, Gary, 1963, 64, 65 Thomas, Harvey L 1988, 89, 91, 92 Thomas, Marcus 2003, 04, 05 Thomas, Owen J 1951 Thomas, Philip E 1991 Thompson, Charlie 1906, 08 Thompson, Deonte 2008, 09, 10 Thompson, Deonte 2008, 09, 10 Thompson, Jack B., III 1961, 62, 63 Thompson, John C 1960 Thompson, Markell 2004 Thompson, Tim E 1974 Thorton, Skyler 2003, 04 Thrasher, Leon 1909 Tinny, Donald Frederick 1983, 84, 85 Todd, Edgar R 1924, 25 Tolbert, H. L 1921 Tolliver, Collie, Jr. 1981 Tookes, Kenneth 2004, 05, 06 Totten, Mark A 1975, 76, 77 Trammell, Allen R., Jr. 1963, 64, 65 Trapp, Richard E 1965, 66, 67 Trattou, Justin 2007, 08, 09, 10	Walker, Aaron       1999, 2000, 01, 02         Walker, Barry S.       1977, 78         Walker, Garry L.       1968, 69, 70         Walker, Ion       1926, 27         Walker, Ison       1998, 99, 2000         Walker, Jimtavis       2003         Walker, Jimtavis       2003         Walker, L. B.       1938         Walker, Tom B.       1936, 37, 38         Walker, W. S.       1909         Walton, Kavin.       1994, 95, 96         Walton, W. L.       1938, 39, 40         Warbritton, William R.       1970         Ware, Charles E.       1950, 51, 52         Ware, Melton       1934         Warner, Edwin R.       1966         Warner, Henry       1919         Warren, Cedric       1997         Warren, Gerard       1998, 99, 2000         Warren, W. T.       1934, 35, 36         Washington, Tavares       2005         Wasielewski, David       1998, 99         Waters, Anthony N.       1977, 78         Waters, Dale       1928, 29, 30         Watkins, Jason.       2006, 07, 08	Williams, Anthony C.       1984, 85, 86, 87         Williams, Angus       1945, 48, 49, 50         Williams, Bill       1936, 37         Williams, Bobby       2001         Williams, Charles       1974, 75, 76, 77         Williams, Charles B.       1942, 46         Williams, Daniel M.       1969, 70         Williams, David W.       1985, 86, 87, 88         Williams, Derald L.       1980         Williams, Donald E.       1968, 69, 70         Williams, Elijah.       1994, 95, 96, 97         Williams, Jarvis E.       1984, 85, 86, 87         Williams, John D.       1972, 73, 75         Williams, John L.       1982, 83, 84, 85         Williams, Keith Carnell.       1982, 84, 85, 86         Williams, Mon       2007         Williams, R. L. (Ricky)       1981, 82, 83, 84         Williams, Roderic M.       1973, 74, 75         Williams, Terry Claitte       1980         Williams, Wayne D.       1985, 86, 87, 88         Williams, Wayne D.       1985, 86, 87, 88	York, M. E
Thomas, Dwayne 1995, 96, 97 Thomas, Gary, 1963, 64, 65 Thomas, Harvey L 1988, 89, 91, 92 Thomas, Marcus 2003, 04, 05 Thomas, Owen J 1951 Thomas, Philip E 1991 Thompson, Charlie 1906, 08 Thompson, Deonte 2008, 09, 10 Thompson, Jack B., III 1961, 62, 63 Thompson, John C 1960 Thompson, Markell 2004 Thompson, Markell 2004 Thompson, Tim E 1974 Thorton, Skyler. 2003, 04 Thrasher, Leon 1909 Tinny, Donald Frederick 1983, 84, 85 Todd, Edgar R 1924, 25 Tolbert, H. L 1921 Tolliver, Collie, Jr. 1981 Tookes, Kenneth 2004, 05, 06 Totten, Mark A 1975, 76, 77 Trammell, Allen R., Jr. 1963, 64, 65 Trapp, Richard E 1965, 66, 67	Walker, Aaron       1999, 2000, 01, 02         Walker, Barry S       1977, 78         Walker, Garry L       1968, 69, 70         Walker, Ion       1926, 27         Walker, Ison       1998, 99, 2000         Walker, Jimtavis       2003         Walker, L. B       1938         Walker, Tom B       1936, 37, 38         Walker, W. S       1909         Walton, Kavin       1994, 95, 96         Walton, W. L       1938, 39, 40         Warbritton, William R       1970         Ware, Charles E       1950, 51, 52         Ware, Melton       1934         Warner, Edwin R       1966         Warner, Henry       1919         Warren, Cedric       1997         Warren, Gerard       1998, 99, 2000         Warren, W. T       1934, 35, 36         Washington, Tavares       2005         Wasielewski, David       1998, 99         Waters, Anthony N       1977, 78         Waters, Dale       1928, 29, 30         Watkins, Jason       2006, 07, 08         Watkins, Jaylen       2010	Williams, Anthony C.       1984, 85, 86, 87         Williams, Angus       1945, 48, 49, 50         Williams, Bill       1936, 37         Williams, Bobby       2001         Williams, Burton C.       1964, 65         Williams, Charles       1974, 75, 76, 77         Williams, Charles B.       1942, 46         Williams, Daniel M.       1969, 70         Williams, David W.       1985, 86, 87, 88         Williams, Derald L.       1980         Williams, Donald E.       1968, 69, 70         Williams, Bijah.       1994, 95, 96, 97         Williams, Jarvis E.       1984, 85, 86, 87         Williams, John D.       1972, 73, 75         Williams, John L.       1982, 83, 84, 85         Williams, Justin.       2007, 08, 09, 10         Williams, Keith Carnell.       1982, 84, 85, 86         Williams, Roderic M.       1973, 74, 75         Williams, Roderic M.       1973, 74, 75         Williams, Wayne D.       1985, 86, 87, 88         Williams, Wayne D.       1985, 86, 87, 88         Williams, Wayne D.       1985, 86, 87, 88         Williamson, H. E.       1932         Williamson, D.       1930, 31	York, M. E
Thomas, Dwayne 1995, 96, 97 Thomas, Gary, 1963, 64, 65 Thomas, Harvey L 1988, 89, 91, 92 Thomas, Marcus 2003, 04, 05 Thomas, Owen J 1951 Thomas, Philip E 1991 Thompson, Charlie 1906, 08 Thompson, Deonte 2008, 09, 10 Thompson, Jack B., III 1961, 62, 63 Thompson, John C 1960 Thompson, John C 1960 Thompson, Tim E 1974 Thorton, Skyler 2003, 04 Thompson, Tim E 1990 Tinny, Donald Frederick 1983, 84, 85 Todd, Edgar R 1924, 25 Tolbert, H. L 1921 Tolliver, Collie, Jr 1981 Tookes, Kenneth 2004, 05, 06 Totten, Mark A 1975, 76, 77 Trammell, Allen R., Jr. 1963, 64, 65 Trapp, Richard E 1965, 66, 67 Trattou, Justin 2007, 08, 09, 10 Trautwein, Phillip 2004, 05, 06	Walker, Aaron       1999, 2000, 01, 02         Walker, Barry S.       1977, 78         Walker, Garry L.       1968, 69, 70         Walker, Ion       1926, 27         Walker, Ison       1998, 99, 2000         Walker, Jimtavis       2003         Walker, Jimtavis       2003         Walker, L. B.       1938         Walker, Tom B.       1936, 37, 38         Walker, W. S.       1909         Walton, Kavin.       1994, 95, 96         Walton, W. L.       1938, 39, 40         Warbritton, William R.       1970         Ware, Charles E.       1950, 51, 52         Ware, Melton       1934         Warner, Edwin R.       1966         Warner, Henry       1919         Warren, Cedric       1997         Warren, Gerard       1998, 99, 2000         Warren, W. T.       1934, 35, 36         Washington, Tavares       2005         Wasielewski, David       1998, 99         Waters, Anthony N.       1977, 78         Waters, Dale       1928, 29, 30         Watkins, Jason.       2006, 07, 08	Williams, Anthony C.       1984, 85, 86, 87         Williams, Angus       1945, 48, 49, 50         Williams, Bill       1936, 37         Williams, Bobby       2001         Williams, Charles       1974, 75, 76, 77         Williams, Charles B.       1942, 46         Williams, Daniel M.       1969, 70         Williams, David W.       1985, 86, 87, 88         Williams, Derald L.       1980         Williams, Donald E.       1968, 69, 70         Williams, Elijah.       1994, 95, 96, 97         Williams, Jarvis E.       1984, 85, 86, 87         Williams, John D.       1972, 73, 75         Williams, John L.       1982, 83, 84, 85         Williams, Keith Carnell.       1982, 84, 85, 86         Williams, Mon       2007         Williams, R. L. (Ricky)       1981, 82, 83, 84         Williams, Roderic M.       1973, 74, 75         Williams, Terry Claitte       1980         Williams, Wayne D.       1985, 86, 87, 88         Williams, Wayne D.       1985, 86, 87, 88	York, M. E
Thomas, Dwayne 1995, 96, 97 Thomas, Gary, 1963, 64, 65 Thomas, Harvey L 1988, 89, 91, 92 Thomas, Marcus 2003, 04, 05 Thomas, Owen J 1951 Thomas, Philip E 1991 Thompson, Charlie 1906, 08 Thompson, Deonte 2008, 09, 10 Thompson, Deonte 2008, 09, 10 Thompson, Jack B., III 1961, 62, 63 Thompson, John C 1960 Thompson, Markell 2004 Thompson, Tim E 1974 Thorton, Skyler 2003, 04 Thrasher, Leon 1909 Tinny, Donald Frederick 1983, 84, 85 Todd, Edgar R 1924, 25 Tolbert, H. L 1921 Tolliver, Collie, Jr. 1981 Tookes, Kenneth 2004, 05, 06 Totten, Mark A 1975, 76, 77 Trammell, Allen R., Jr. 1963, 64, 65 Trapp, Richard E 1965, 66, 67 Trattou, Justin 2007, 08, 09, 10	Walker, Aaron       1999, 2000, 01, 02         Walker, Barry S       1977, 78         Walker, Garry L       1968, 69, 70         Walker, Ion       1926, 27         Walker, Ison       1998, 99, 2000         Walker, Jimtavis       2003         Walker, L. B       1938         Walker, Tom B       1936, 37, 38         Walker, W. S       1909         Walton, Kavin       1994, 95, 96         Walton, W. L       1938, 39, 40         Warbritton, William R       1970         Ware, Charles E       1950, 51, 52         Ware, Melton       1934         Warner, Edwin R       1966         Warner, Henry       1919         Warren, Cedric       1997         Warren, Gerard       1998, 99, 2000         Warren, W. T       1934, 35, 36         Washington, Tavares       2005         Wasielewski, David       1998, 99         Waters, Anthony N       1977, 78         Waters, Dale       1928, 29, 30         Watkins, Jason       2006, 07, 08         Watkins, Jaylen       2010	Williams, Anthony C.       1984, 85, 86, 87         Williams, Angus       1945, 48, 49, 50         Williams, Bill       1936, 37         Williams, Bobby       2001         Williams, Burton C.       1964, 65         Williams, Charles       1974, 75, 76, 77         Williams, Charles B.       1942, 46         Williams, Daniel M.       1969, 70         Williams, David W.       1985, 86, 87, 88         Williams, Derald L.       1980         Williams, Donald E.       1968, 69, 70         Williams, Bijah.       1994, 95, 96, 97         Williams, Jarvis E.       1984, 85, 86, 87         Williams, John D.       1972, 73, 75         Williams, John L.       1982, 83, 84, 85         Williams, Justin.       2007, 08, 09, 10         Williams, Keith Carnell.       1982, 84, 85, 86         Williams, Roderic M.       1973, 74, 75         Williams, Roderic M.       1973, 74, 75         Williams, Wayne D.       1985, 86, 87, 88         Williams, Wayne D.       1985, 86, 87, 88         Williams, Wayne D.       1985, 86, 87, 88         Williamson, H. E.       1932         Williamson, D.       1930, 31	York, M. E



## **Dr. J. Bernard Machen**

Bernie Machen has led the University of Florida since he took office as the 11th president in January 2004.

During his tenure, Dr. Machen has expanded the university's research and scholarship endeavors, elevated its educational programs and increased access to students from a diversity of economic backgrounds – all while shepherding the university through an era of growing financial challenges.

Under President Machen's leadership, UF's annual research funding has soared to \$678 million, including a \$64 million grant for research on aging that is the largest in UF's history. He has presided over a major expansion of research facilities, including the 280,000-square-foot Cancer and Genetics Research Complex, the university's largest research building. Dr. Machen has also nurtured UF's technology commercialization enterprise, spearheading the development of a 25-acre innovation community within walking distance of UF's main campus.

He has hired more than 60 new professors through the "Jumpstart" initiative recruiting prominent scientists and promising junior faculty members during a period when most universities are thinning their faculty ranks. To support UF's nearly 5,000 full-time faculty members, he instituted the UF's Faculty Challenge and Faculty Now campaigns, raising \$393 million for research and instructional assistance for faculty and graduate students.

Leadership in development is hallmark of President Machen's administration. He has presided over UF's Florida Tomorrow capital campaign, a five-year effort that has raised \$1.31 billion toward a goal of \$1.5 billion by 2012.

A longtime advocate for giving students from all walks of life the chance to attend college, Dr. Machen in 2005 pioneered the Florida Opportunity Scholars program, which pays tuition and room and board for students from families earning less than \$40,000 annually and who are the first in their families to attend college. As of spring 2011, nearly 2,000 students – more than three quarters from minority populations – had attended UF as recipients of the scholarship. Dr. Machen also spearheaded a new alternative spring-summer academic schedule to begin in 2012 that will eventually open UF's doors to an additional 2,000 students.

Like other universities nationwide, UF has faced several years of declining state support. Dr. Machen has led Florida's 11 public universities' response to these declines, successfully advocating lawmakers to step up statewide tuition increases while allowing universities greater flexibility in setting their own tuition. Lawmakers have also funded a major UF research facility near Orlando, and in 2011 they relocated the Institute for the Commercialization of Public Research to UF's Florida Innovation Hub.

President Machen's administration has been marked by a strong commitment to environmental causes, including launching a university-wide sustainability campaign that is considered a model in public higher education. The UF Water Institute also was created during his time at UF, and a UF-owned and managed nature preserve was designated as a National Science Foundation-sponsored National Ecological Observatory Network, or NEON, site.

Prior to his arrival at UF, Dr. Machen served for six years as president of the University of Utah, where he is credited with expanding the health sciences program, stabilizing the university's finances and bolstering diversity.

From 1995 to 1997, he was provost and executive vice president for academic affairs at the University of Michigan, and from 1989 until 1995, he served as dean of Michigan's School of Dentistry. From 1983 to 1989, he was professor and associate dean at the University of North Carolina Chapel Hill's School of Dentistry.

President Machen has held several prominent positions in national higher education leadership. Since 2005, he has served as a member of the National Security Higher Education Advisory Board. He chaired the Board of Directors of the National Campus Compact from 2002-2004 and served as a member of the board beginning in 1998. Additionally, beginning in 2010, he served as President of the Executive Committee of the Southeastern Conference and Chair of the Southeastern Conference Academic Consortium.

In 1987, Dr. Machen was president of the American Association of Dental Schools. From 1992 to 1995, he was a member of the National Academy of Science's Institute of Medicine Committee on Educating Dentists for the Future. He has a past appointment as chief of the Department of Extension Service at the U.S. Army Institute of Dental Research.

A native of Greenwood, Mississippi, Dr. Machen grew up in St. Louis. After attending Vanderbilt University for his undergraduate studies, he earned his doctor of dental surgery degree from St. Louis University and his master of science degree in pediatric dentistry and doctorate in educational psychology from the University of Iowa.

President Machen and his wife, Chris, a former neonatal intensive care nurse, live in Gainesville. They have two sons: Lee, an engineer at Intel in Portland; Michael, an attorney in Chicago; a daughter, Maggie, a veterinarian and resident in small animal cardiology at the University of Pennsylvania, and four grandchildren.

### 2010-11 UNIVERSITY OF FLORIDA ATHLETICS ASSOCIATION BOARD OF DIRECTORS

The University Athletic Association, Inc. (UAA, Inc.) is governed by a Board of Directors. That board has the final say on policies, procedures and the budget. Two-thirds of the UAA, Inc. Board of Directors is composed of University of Florida administrators and faculty members. More specifically, the Board consists of the University president, the provost, the vice president of administrative affairs, two presidentially-appointed faculty members, the athletics director, the chairman of the Board of Trustees or his designee, the Gator Boosters, Inc. President or his designee, two students and two alumni representatives.

Ms. Ashton Charles, UF Student Representative

Dr. Dan Connaughton, UF Faculty

Mr. Andy Fawbush, Presidential Appointee

Mr. Jeremy Foley, Director of Athletics

Dr. Joe Glover, Provost

Mr. Stumpy Harris, Former Gator Boosters President

Dr. Richard Lutz, UF Faculty

Dr. Bernie Machen, UF President

Dr. Andrew McCollough, Chair of IAC and UAA Secretary

Mr. W. A. McGriff, UF Board of Trustees and UAA President

Mrs. Dianna Morgan, Alumni Representative

Mr. Steve Nouss, National Alumni Representative and UAA Vice President

Mr. Ed Poppell, UF Vice President of Finance & Administration and UAA Treasurer

Mr. Kelly Smith, Gator Boosters President

Mrs. Lynda Tealer, Senior Associate Athletics Director

Dr. Jill Varnes, UF Faculty Representative

Mr. Robert Walsh, UF Student-Athlete Representative

Note: 2011-12 Committee Members for UAA Board and IAC Board will be voted on in September 2011

## 2010-11 UNIVERSITY OF FLORIDA ATHLETICS INTERCOLLEGIATE ATHLETIC COMMITTEE

Formed in 1991 by then University of Florida President, Dr. John Lombardi, the Intercollegiate Athletic Committee (IAC) has a broad agenda that includes the general oversight of the intercollegiate athletics program at the University of Florida. Responsibilities of the IAC include: 1) Recommending policy changes related to academic issues; 2) Monitoring admission progress of student-athletes; 3) Monitoring changes in NCAA rules and procedures and reviewing with the UAA compliance officer the institution's compliance program; 4) Reporting to the faculty on issues related to intercollegiate athletics; 5) Making additional recommendations to the President on any matter related to intercollegiate athletics. Members of the IAC include six faculty, two students, the faculty athletics representative, two administrators and three nonvoting ex-officio members from the UAA.

Dr. David Bloomquist, Associate Professor

Dr. Keith Carodine, Senior Associate Athletics Director

Dr. Joseph Delfino, Professor

Mr. Jeremy Foley, Director of Athletics

Dr. Joe Glover, Provost & Senior Vice President

Ms. Alicia Goodwin, UF Student-Athlete Representative

Dr. Jessica Harland-Jacobs, Assistant Professor

Dr. Michael Katovich, Professor

Dr. Albert Matheny, Associate Dean & Professor

Mr. Jamie McCloskey, Senior Associate Athletics Director

Dr. William A. McCollough, Associate Provost for IT, E-Learning & Distance Education

Mr. Ryan Moseley, UF Student Representative

Ms. Rebecca Pauly, Associate Vice President & Associate Professor

Mrs. Lynda Tealer, Senior Associate Athletics Director

Dr. Patricia Telles-Irvin, Vice President of Student Affairs

Dr. Jill Varnes, NCAA Faculty Representative & Professor



Michael Sagas, Ed.D. NCAA Faculty Representative



# Jeremy N. Foley

Jeremy N. Foley, who has handled virtually every aspect of the University of Florida's \$96 million athletic program during his athletic administrative career which began with an internship in the Gator Ticket Office in 1976 –

was named UF's Director of Athletics in March of 1992. He is the fourth longest tenured athletic director among Bowl Championship series conference schools.

A man with great vision and experience, Foley, 58, brings a passionate top-to-bottom team approach to the top athletic post at the University of Florida. Foley's philosophy involves the continued building of a comprehensive athletic program, with the goal of having the overall UF program ranked as the top athletic program in the nation.

As chief financial officer for the University Athletic Association (UAA), Foley has spearheaded a number of capital improvement projects in the athletic department. The project list includes two major expansions of the football stadium, a multipurpose athletic field house, new facilities for tennis, track & field, soccer, baseball, golf, softball, swimming and lacrosse. Foley also played a role in the academic advising center on the University of Florida campus, which serves UF students and Gator studentathletes and assisted in funding the renovation of the Stephen C. O'Connell Center. The James W. "Bill" Heavener Football Complex, a project that enhanced the football experience for Gator student-athletes, staff and visitors, was completed in July of 2008 and received platinum certification from the Leadership in Energy and Environmental Design (LEED) Green Building Ration System, the highest ranking available. It was the first building in Florida and the first athletic facility in the nation to achieve platinum status. Foley's most recent project was the lacrosse facility - a 1,500 seat-stadium offering fans a great view of this fast-paced sport - completed prior to the inaugural season in the spring of 2010.

Foley's commitment to the overall athletic program includes a plan of increased opportunities for women, as three women's sports have been added under his tenure – soccer, softball and lacrosse.

Also, in an era when the NCAA estimates 90 percent of Division I schools are losing money on intercollegiate athletics, the University of Florida Athletic Association has contributed more than \$61 million in the last 21 years to help fund University of Florida academic endeavors.

Florida has been equally successful on the field of play and in the classroom during Foley's administrative tenure. The Florida athletic program has ranked among the nation's top 10 for 28-straight years (1983-84 – 2010-11) and among the top five for 14 times in the of the last 21 years, according to national all-sport

UF became the first program in collegiate history to own both the men's basketball and football national titles in the same calendar year, after capturing crowns in 2006. The men's

basketball team then became the first repeat champions in their sport in 15 years after cutting the nets down again in 2007.

Foley is the only athletic director in Division I history to supervise a program that has won multiple national titles in football (1996, 2006, 2008) and men's basketball (2006, 2007) and overall 17 Gator teams have been crowned national champions under his watch.

The 2010-11 athletic year was another banner year in Gainesville. The men's indoor track and field team and the women's tennis team won national championships and seven teams (volleyball, gymnastics, softball, baseball, women's tennis, men's indoor track and field, men's outdoor track and field) were ranked No. 1 in their respective sports at one point during the season.

In Southeastern Conference action, Florida picked up seven league crowns in 2010-11 action (Volleyball, Soccer, Women's Cross Country, Men's Basketball, Men's Indoor Track and Field, Women's Tennis, Men's Golf). UF has now has a total of 200 SEC titles since the league began in 1932 and half of those SEC titles have come under Foley's watch. In addition, the lacrosse team won the American Lacrosse Conference regular season title in just the program's second year.

UF's commitment in the classroom is equally impressive. Under Foley, UF student-athletes have been honored 82 times as Academic Áll-Americans. The University of Florida has more than 2,500 SEC Academic Honor Roll honorees since 1992-93

The Gator athletic coaching family, which Foley had a large part in assembling, has collected 69 conference Coach of-the-Year awards during the last 19 years. The Gators had an amazing 10 coaches earn the league coach of the year honors during the 2010-11 year. Equally impressive is that 10 UF student athletes won their respective conference player of the year in 2010-11.
Gator student athletes, coaches and administrators have also

been a fixture in the community, taking part in a variety of community related endeavors.

Florida student athletes remained involved in the community and beyond. A total of 434 UF student athletes have participated in 4,588 hours of community service in 2010-11, partnering with 22 schools, 10 civic organizations and 27 non-profit organizations. Florida was honored with a White House commendation for volunteerism in 1994.

Foley was named the Street & Smith's SportsBusiness Journal National Athletic Director of the Year in June of 2006 and the National Football Foundation and College Football Hall of Fame awarded him the 2007 John L. Toner Award. The Toner Award is designed to honor and acknowledge outstanding athletics directors who have demonstrated superior administrative abilities especially in the area of college football.

Foley also served on the NCAA Division I Management Council from 1997-2002.

Foley was named Honorary Alumnus of the University of Florida by the Florida Alumni Association Board of Directors in

Born in Washington, D.C., but calling New London, N.H.,

home, Foley received his undergraduate degree in 1974 from Hobart College in Geneva, N.Y., where he also coached and scouted for the tradition-rich lacrosse program following graduation. He went on to earn his Master's Degree in Sports Administration from Ohio University in 1976 and then joined the Gator athletic program as an intern in the ticket office. In 1995, the Ohio Graduate School presented Foley with the school's Distinguished Alumni Award. The Ohio University Alumni Association also awarded Foley with the Medal of Merit in September of 2008.

In 2008, the Hobart Alumni Association presented Foley with the Medal of Excellence, their highest honor, for outstanding achievements as Athletic Director at the University of Florida, which has brought honor and distinction to his alma mater.

The Holderness School, a small, private, college preparation school in Plymouth, New Hampshire presented Foley, class of 1970, with their 2007 Distinguished Alumni Award in November of 2007

An avid sports and Boston Red Sox fan, Foley ran the Boston Marathon in a 3:39.51 clip in April of 1995 and completed the course in 3:28.10 in 1998. A dog lover and proud owner of one Labrador retriever, he is involved with the Humane Society and local charities.

#### FOLEY FILE

#### PROFESSIONAL EXPERIENCE

Athletic Director (March 9, 1992 - Present) Senior Associate Athletic Director (January 1987 - March 1992) Interim Athletic Director (September 1986 - January 1987) Associate Athletic Director for Business Affairs

(June 1981 - September 1986) Assistant Athletic Director (May 1980 - June 1981)

Director of Ticket and Game Operations (March 1979 - May 1980) Ticket Manager (February 1977 - March 1979) Intern (August 1976 - February 1977)

#### **EDUCATION**

Ohio University, 1976, Masters of Education in Sports Administration Hobart College, 1974, Bachelor of Arts in Psychology

#### ATHLETIC EXPERIENCE

Completed Boston Marathon in April of 1995 (3:39.51) and in April of 1998 (3:28.10) Football and Lacrosse, Hobart College

#### DATE OF BIRTH

December 1, 1952 in Washington, D.C.

#### 2010-11 GATOR BOOSTERS. INC. BOARD OF DIRECTORS

Eric Nickelsen President Pensacola Bill Heavener President-Elect Orlando John Alvarez Ocala Nancy Anderson Samuel Block Vero Beach **Judy Boles** Gainesville Patti Bostick Winter Haven Lomas Brown Rochester Hills, MI Chris Bryan Fernandina Beach Jeff Cardozo Gainesville

Kevin Carter

Panama City

Jeannette Chapman

Odessa

Susanne Clemons Okeechobee Ron Coleman Orange Park Nathan Collier Gainesville Michael Connelly Tampa **Andy Crawford** Jacksonville Marshall Criser III Miami Bruce Culpepper Tallahassee Ioe Davis, Ir. Wauchula Steve deMontmollin Gainesville Tom Donahoo Iacksonville Bill Dudziak Lighthouse Point Seth Ellis Eustis Rex Farrior, III Tampa

George Garcia Atlantic Beach W. C. Gentry Iacksonville James Harper Belleair Rogers Holmes Orange Park Hjalma Johnson Dade City Jack Katz Orlando Jim Kimbrough Brooksville Leonard Levy Tampa Pat Lloveras Dunedin Bill Lloyd Daytona Beach **Bonnie Lyons** Gainesville Bernie Machen

Gainesville

**Jacksonville** 

W. A. McGriff III

Warren McKnight Haines City Steve Melnyk Iacksonville Vic Miranda Boca Raton Tom Mitchell Gainesville Jay Moody Lynn Haven Lvnn Oaklev Lake Wales Gene Peek Jacksonville Nancy Perry Gainesville Grier Pressly Palm Beach Fred Ridley Tampa M. G. Sanchez Gainesville Prineet Sharma Orlando, FL Bryant Skinner Iacksonville

Emmitt J. Smith, III Dallas, TX Andrea Spottswood Kev West Linda Svfrett Okeechobee David Thomas Windermere Chip Tucker Winter Haven Ward Wagner West Palm Beach Mary Jo Walker Warren Wiltshire Ft. Myers In Memoriam Iimmy Anderson Warren Cason Duke Crittenden

Fred Montsdeoca

**Distinguished Directors** Jack Berry, Jr. Windermere **Guy Bostick** Auburndale Mark Bostick Auburndale Deirdre Dizney Brand Ocala Wayne Carse Orlando

Legacy

**Directors** 

Don Dizney

Windermere

Orlando

**Stumpy Harris** 

Bill Heavener

Gale Lemerand

Ormond Beach

In Memoriam

Ben Hill Griffin, Jr.

Winter Park

Jerry Chicone, Jr. Orlando **Gary Condron** Ponte Vedra Beach Irene Dizney Windermere **Ed Evans** Oklahoma City, OK Mary Lee Farrior Tampa John Frost Barton

Rob Gidel Windermere Ben Hill Griffin, III Frostproof David Hughes Winter Park Len Johnson Dade City Tom Johnson Dade City Bryan Kornblau

Glen Allen, VA

**Greg Masters** 

Lakeland

Palm Beach Katie Pressly Palm Beach Kelly Smith Steve Vining **Jacksonville** Kimberly Beach Walden Bainbridge, GA Al Warrington Freeport, TX Wayne Wiles Ft. Myers In Memoriam Harold Ashley Jerry Chicone, Sr. Rex Farrior, Jr. Jack Holloway Scott Linder Paul McDonald Alfred McKethan Frank Oliver

Alfred Ring

George Sanders

Jamie Pressly

# **Overall Athletic Success**

# VISION IN ATHLETICS University Athletic Association Mission Statement

The University Athletic Association, Inc., exists to advance the University of Florida's teaching, research and service missions. Through the education and the promotion of the health and welfare of students, the University Athletic Association seeks to link experiences of all backgrounds, races, origins, genders and cultures to prepare generations of students and staff, including women and minorities, to be productive members of society. The character of the athletics programs at the University Athletic Association reflects the character of the University of Florida as a major, public, comprehensive institution of higher learning.

The University Athletic Association is dedicated to the intellectual, physical and personal development of student-athletes, as well as staff, including women and minorities. Demonstrating leadership in all decisions affecting college athletics, the University Athletic Association will act in an ethical and honest manner, will promote an environment fostering the professional and personal achievement of coaches, administrators and staff, will attain excellence in athletic performance, sportsmanship, financial strength and superior fan satisfaction. This vision in athletics is at the core of our responsibility to the University, to our students,a and to the public at large.

## **UF Annual Finishes National All-Sports Competition**

The University of Florida is the only school in the country to finish among the nation's top 10 overall most successful programs each year since 1983.

- ,	•
Academic Year	UF Finisl
1983-84	5th
1984-85	4th
1985-86	8th
1986-87	4th
1987-88	5th
1988-89	9th
1989-90	5th
1990-91	5th
1991-92	5th
1992-93	4th
1993-94	4th
1994-95	5th
1995-96	3rd
1996-97	5th
1997-98	T2nd
1998-99	4th
1999-00	7th
2000-01	7th
2001-02	3rd
2002-03	7th
2003-04	6th
2004-05	6th
2005-06	5th
2006-07	6th
2007-08	6th
2008-09	3rd
2009-10	2nd

Note: Prior to 1993-94, USA Today ranked the nation's top athletic programs. Beginning with 1993-94, The National Association of College Directors of Athletics took over the all-sports rankings.

- The Florida athletic program swept the SEC All-Sports standings for the third year in a row and the 11th time overall in 2010-11.
- The men's golf team captured Florida's 200th SEC title in April and UF now has 201 team titles all time, the most of any conference school.
- Florida won nine conference titles in 2010-11; UF had a league-high eight SEC crowns and the lacrosse team won the regular season title in the American Lacrosse Conference.
- The Gators picked up an astounding 12 conference Athlete of the Year awards (11 SEC, 1 ALC) during the 2010-11 school year and 10 Coach of the Year awards (9 SEC, 1 ALC).
- UF has added three athletic programs since 1995 (soccer, softball, lacrosse) and all three advanced to the NCAA Tournament in just their second season of play. The lacrosse team earned the No. 4 national seed in 2011 in just the programs second season.
- Seven teams had a 100 percent Graduation Success Rate (GSR) as reported by the NCAA in October of 2010 and had an overall GSR of 82 percent, ranking second in the SEC behind Vanderbilt.
- 68 Gator student-athletes graduated during the 2010-11 school year and 49 (72%) of them were part of a national and/or Southeastern Conference championship team during their Gator careers. 40 of those graduates earned Academic All-SEC honors during their time at UF.

## **UF Annual Finishes in the Southeastern Conference All-Sports Trophy**

Year	Men	Women	Overall	Year	Men	Women	Overall		
1973-74	3rd			1992-93	1st	1st	1st		
1974-75	3rd			1993-94	1st	2nd	1st		
1975-76	4th			1994-95	2nd	1st	1st		
1976-77	2nd			1995-96	1st	1st	1st		
1977-78	2nd			1996-97	3rd	1st	1st		
1978-79	3rd			1997-98	1st	1st	1st		
1979-80	7th			1998-99	1st	2nd	1st		
1980-81	4th			1999-00	1st	1st	1st		
1981-82	4th			2000-01	3rd	1st	1st		
1982-83	4th			2001-02	1st	1st	1st		
1983-84	3rd	2nd	2nd	2002-03	1st	1st	1st		
1984-85	4th	1st	2nd	2003-04	1st	2nd	1st		
1985-86	6th	2nd	3rd	2004-05	1st	3rd	1st		
1986-87	3rd	2nd	3rd	2005-06	2nd	3rd	2nd		
1987-88	2nd	1st	T1st	2006-07	1st	1st	1st		
1988-89	2nd	1st	1st	2007-08	2nd	1st	1st		
1989-90	6th	3rd	4th	2008-09	1st	1st	1st		
1990-91	2nd	2nd	2nd	2009-10	1st	1st	1st		
1991-92	1st	1st	1st	2010-11	1st	1st	1st		

Note: The New York Times Regional Newspaper Group took over coordination of the SEC All-Sports rankings in 1994-95.

Prior to that, the league tabulated the SEC All-Sports totals.

#### Florida's National Championship Teams

Men's Golf	1968	NCAA Championship
Men's Golf	1973	NCAA Championship
Women's Swimming	1979	AIAW Championship
Gymnastics	1982	AIAW Championship
Women's Swimming	1982	NCAA Championship
Men's Swimming	1983	NCAA Championship
Men's Swimming	1984	NCAA Championship
Women's Golf	1985	NCAA Championship
Women's Golf	1986	NCAA Championship
Women's Track	1992	NCAA Indoor Championship
Men's Golf	1993	NCAA Championship
Football	1996	Associated Press/Coaches'
Women's Tennis	1996	NCAA Championship
Soccer	1998	NCAA Championship
Women's Tennis	1998	NCAA Championship
Men's Golf	2001	NCAA Championship
Women's Tennis	2003	NCAA Championship
Men's Basketball	2006	NCAA Championship
Football	2006	BCS/Associated Press
Men's Basketball	2007	NCAA Championship
Football	2008	BCS/Associated Press
Women's Swimming and Diving	2010	NCAA Championship
Men's Indoor Track and Field	2010	NCAA Championship
Men's Indoor Track and Field	2011	NCAA Championship
Women's Tennis	2011	NCAA Championship
		· ·

# 2011 SEC FOOTBALL SCHEDULE

VANDERBILT	TENNESSEE	SOUTH CAROLINA	MISSISSIPPI STATE	OLE MISS	LSU	KENTUCKY	GEORGIA	FLORIDA	AUBURN	ARKANSAS	ALABAMA	DATE/TEAM
<b>ELON</b> Nashville	MONTANA Knoxville	EAST CAROLINA Charlotte	MEMPHIS Memphis	BRIGHAM YOUNG Oxford	<b>OREGON</b> Arlington, Texas	W. KENTUCKY NASHVILLE (SEPT. 1)	BOISE STATE Atlanta	FLORIDA ATLANTIC Gainesville	UTAH STATE Auburn	MISSOURI STATE Fayetteville	KENT STATE Tuscaloosa	SEPT 3
CONNECTICUT Nashville	CINCINNATI Knoxville	GEORGIA Athens	AUBURN Auburn	SOUTHERN ILLINOIS Oxford	NORTHWESTERN STATE Baton Rouge	CENTRAL MICHIGAN Lexington	SOUTH CAROLINA Athens	<b>UAB</b> Gainesville	MISS. STATE Auburn	NEW MEXICO Little Rock	PENN STATE State College	SEPT 10
<b>OLE MISS</b> Nashville	<b>FLORIDA</b> Gainesville	<b>NAVY</b> Columbia	<b>LSU</b> Starkville (Sept. 15)	VANDERBILT Nashville	MISS. STATE Starkville (Sept. 15)	LOUISVILLE Lexington	COASTAL CAROLINA Athens	TENNESSEE Gainesville	<b>CLEMSON</b> Clemson	<b>TROY</b> Fayetteville	NORTH TEXAS Tuscaloosa	SEPT 17
SOUTH CAROLINA Columbia		<b>VANDERBILT</b> Columbia	LOUISIANA TECH Starkville	<b>GEORGIA</b> Oxford	WEST VIRGINIA Morgantown	<b>FLORIDA</b> Lexington	OLE MISS Oxford	KENTUCKY Lexington	FLORIDA ATLANTIC Auburn	<b>ALABANIA</b> Tuscaloosa	ARKANSAS Tuscaloosa	SEPT 24
	BUFFALO Knoxville	AUBURN Columbia	GEORGIA Athens	FRESNO STATE Fresno	KENTUCKY Baton Rouge	LSU Baton Rouge	MISSISSIPPI STATE Athens	ALABAMA Gainesville	SOUTH CAROLINA Columbia	TEXAS A&M Arlington, Texas	FLORIDA Gainesville	OCT 1
ALABAWA Tuscaloosa	<b>GEORGIA</b> Knoxville	KENTUCKY Columbia	<b>UAB</b> Birmingham		<b>FLORIDA</b> Baton Rouge	SOUTH CAROLINA Columbia	TENNESSEE Knoxville	<b>LSU</b> Baton Rouge	ARKANSAS Fayetteville	AUBURN Fayetteville	VANDERBILT Tuscaloosa	0CT 8
<b>GEORGIA</b> Nashville	<b>LSU</b> Knoxville	MISSISSIPPI STATE Starkville	SOUTH CAROLINA Starkville	ALABAMA Oxford	TENNESSEE Knoxville		VANDERBILT Nashville	AUBURN Auburn	FLORIDA Auburn		OLE MISS Oxford	OCT 15
<b>ARMY</b> Nashville	ALABAWA Tuscaloosa			ARKANSAS Oxford	AUBURN Baton Rouge	JACKSONVILLE STATE Lexington			<b>LSU</b> Baton Rouge	OLE MISS Oxford	TENNESSEE Tuscaloosa	OCT 22
ARKANSAS Nashville	SOUTH CAROLINA Knoxville	TENNESSEE Knoxville	KENTUCKY Lexington	AUBURN Auburn		MISSISSIPPI STATE Lexington	FLORIDA Jacksonville	<b>GEORGIA</b> Jacksonville	OLE MISS Auburn	VANDERBILT Nashville		OCT 29
<b>FLORIDA</b> Gainesville	MIDDLE TENNESSEE Knoxville	ARKANSAS Fayetteville	TENNESSEE- MARTIN Starkville	KENTUCKY Lexington	ALABAMA Tuscaloosa	OLE MISS Lexington	NEW MEXICO STATE Athens	VANDERBILT Gainesville		SOUTH CAROLINA Fayetteville	<b>LSU</b> Tuscaloosa	NOV 5
KENTUCKY Nashville	ARKANSAS Fayetteville	<b>FLORIDA</b> Columbia	ALABAMA Starkville	LOUISIANA TECH Oxford	WESTERN KENTUCKY Baton Rouge	VANDERBILT Nashville	AUBURN Athens	SOUTH CAROLINA Columbia	<b>GEORGIA</b> Athens	TENNESSEE Fayetteville	MISSISSIPPI STATE Starkville	NOV 12
TENNESSEE Knoxville	VANDERBILT Knoxville	THE CITADEL Columbia	ARKANSAS Little Rock	<b>LSU</b> Oxford	OLE MISS Oxford	GEORGIA Athens	KENTUCKY Athens	FURMAN Gainesville	SAMFORD Auburn	MISSISSIPPI STATE Little Rock	GEORGIA SOUTHERN Tuscaloosa	NOV 19
WAKE FOREST Winston-Salem	KENTUCKY Lexington	<b>CLEMSON</b> Columbia	OLE MISS Starkville	MISSISSIPPI STATE Starkville	ARKANSAS Baton Rouge (Nov. 25)	TENNESSEE Lexington	GEORGIA TECH Atlanta	FLORIDA STATE Gainesville	ALABAMA Auburn	LSU Baton Rouge (Nov. 25)	AUBURN Auburn	NOV 26
	2011 SEC Schedule											

2011 SEC CHAMPIONSHIP GAME • DECEMBER 3 • ATLANTA, GA.

## 2011 SEC Football Weekly Schedule

\*- SEC conference games

#### SEPT. 1

Western Kentucky vs. Kentucky (LP Field, Nashville)

#### SEPT. 3

Kent State at Alabama
Missouri State at Arkansas
Utah State at Auburn
Florida Atlantic at Florida
Boise State vs. Georgia (Georgia
Dome, Atlanta)
Oregon vs. LSU (Cowboys
Stadium, Arlington, Texas)
Brigham Young at Ole Miss
Mississippi State at Memphis
East Carolina vs. South Carolina
(Bank of America Stadium,
Charlotte)
Montana at Tennessee
Elon at Vanderbilt

#### **SEPT. 10**

- \*-Mississippi State at Auburn
- \*-South Carolina at Georgia Alabama at Penn State

New Mexico at Arkansas (War Memorial Stadium, Little Rock)

UAB at Florida Central Michigan at Kentucky Northwestern State at LSU Southern Illinois at Ole Miss Cincinnati at Tennessee Connecticut at Vanderbilt

#### **SEPT. 15**

LSU at Mississippi State

#### **SEPT. 17**

- \*-Tennessee at Florida
- \*-Ole Miss at Vanderbilt North Texas at Alabama Troy at Arkansas Auburn at Clemson Coastal Carolina at Georgia Louisville at Kentucky Navy at South Carolina

#### **SEPT. 24**

- \*-Arkansas at Alabama
- \*-Florida at Kentucky
- \*-Georgia at Ole Miss
- \*-Vanderbilt at South Carolina Florida Atlantic at Auburn LSU at West Virginia Louisiana Tech at Mississippi State

#### **OCT.** 1

- \*-Alabama at Florida
- \*-Auburn at South Carolina
- \*-Mississippi State at Georgia
- \*-Kentucky at LSU

Texas A&M vs. Arkansas (Cowboys Stadium, Arlington, Texas) Ole Miss at Fresno State Buffalo at Tennessee

#### **OCT.** 8

- \*-Vanderbilt at Alabama
- \*-Auburn at Arkansas
- \*-Florida at LSU
- \*-Georgia at Tennessee
- \*-Kentucky at South Carolina Mississippi State at UAB

#### **OCT. 15**

- \*-Alabama at Ole Miss
- \*-Florida at Auburn
- \*-Georgia at Vanderbilt
- \*-LSU at Tennessee
- \*-South Carolina at Mississippi State

#### **OCT. 22**

- \*-Tennessee at Alabama
- \*-Arkansas at Ole Miss
- \*-Auburn at LSU Jacksonville State at Kentucky Army at Vanderbilt

#### **OCT. 29**

- \*-Arkansas at Vanderbilt
- \*-Ole Miss at Auburn
- \*-Florida vs. Georgia (Jacksonville Municipal Stadium, Jacksonville)
- \*-Mississippi State at Kentucky
- \*-South Carolina at Tennessee

#### NOV. 5

- \*-LSU at Alabama
- \*-South Carolina at Arkansas
- \*-Vanderbilt at Florida
- \*-Ole Miss at Kentucky New Mexico State at Georgia Tennessee-Martin at Mississippi State

Middle Tennessee at Tennessee

#### **NOV. 12**

- \*-Alabama at Mississippi State
- \*-Tennessee at Arkansas
- \*-Auburn at Georgia
- \*-Florida at South Carolina
- \*-Kentucky at Vanderbilt Western Kentucky at LSU Louisiana Tech at Ole Miss

#### **NOV. 19**

- \*-Mississippi State at Arkansas (War Memorial Stadium, Little Rock)
- \*-Kentucky at Georgia
- \*-LSU at Ole Miss
- \*Vanderbilt at Tennessee Georgia Southern at Alabama Samford at Auburn Furman at Florida The Citadel at South Carolina

#### **NOV. 25**

\*-Arkansas at LSU

#### **NOV. 26**

- \*-Alabama at Auburn
- \*-Tennessee at Kentucky
- \*-Ole Miss at Mississippi State Florida State at Florida Georgia at Georgia Tech Clemson at South Carolina Vanderbilt at Wake Forest

#### DEC. 3

\*-SEC Championship Game (Georgia Dome, Atlanta) (4 p.m. ET, CBS Sports)

[As of Feb. 23, 2011 – Schedule is subject to change]

# Compliance Information

#### **NCAA Rules Education Prospective Student-Athletes**

## PROSPECTIVE STUDENT-ATHLETE

You are a "prospective student-athlete" when you start ninth-grade classes. Before the ninth grade, you become a prospective student-athlete if a college gives you (or your relatives or friends) any financial aid or other benefits that the college does not provide to prospective students generally.

You become a "recruited prospective student-athlete" at a particular college if any coach or representative of the college's athletics interest (booster or representative) approaches you (or any member of your family) about enrolling and participating in athletics at that college. Activities by coaches or boosters that cause you to become a recruited prospective student-athlete are:

- · providing you with an official visit;
- visiting you or any other member of your family anywhere other than the college campus;
- placing more than one telephone call to you or any other member of your family; or
- signing a National Letter of Intent or a University of Florida written offer of athletically related financial aid.

## ACADEMICS AND AMATEURISM

It is extremely important for you to give maximum academic effort as you conclude your high school attendance while maintaining your amateur status before entering college. To practice or play during your freshman year, you must meet the provisions of NCAA Bylaw 14.3, which include: (a) graduating from high school, (b) achieving a minimum cumulative grade point average in 16 core courses, and achieving a corresponding minimum combined score on the SAT, or a minimum sum total score on the ACT as determined by the NCAA Eligibility Center. You must also meet the provisions of Bylaw 12.3, which include verification that you have retained your amateur status prior to entering college. The NCAA Eligibility



Center must certify the initial-eligibility and amateur status of all incoming freshman student-athletes. Therefore, you must register with the Eligibility Center as soon as possible. For online web access contact: www. eligibilitycenter.org.

#### **INDUCEMENTS**

All institutional staff members and boosters are prohibited from offering or providing any financial aid or other benefits to you or your relatives or friends other than those expressly permitted by NCAA regulations. Specifically prohibited inducements include:

- providing cash or loans in any amount, or
- signing or co-signing for a loan
- providing gifts of any kind, including clothing or equipment
- providing special discounts for goods or services
- providing free or reduced housing/rent

Should you have any questions regarding NCAA rules and regulations, please feel free to contact the University of Florida Athletic Association Compliance Office at (352) 375-4683, ext. 6022.

## **2011 Football Media Guide Index**

Academic All-America	Christy, Kyle55	Gillislee, Mike32	Muschamp, Will	Punt Yardage 152	SEC Championship Game
Hall of Fame	Chuck Bednarik Award 102	Gorman, Jabari 55	National Champions 74	Punts Attempted 152	Wins
Academic All-America Team . 100	Clark, Hazel 82	Green, Chaz	National Championship	Purifoy, Loucheiz 56	SEC Football Schedule 2011 . 193
Academic Honor Roll (SEC) 99	Clark, Robert 26	Green, William 33	Teams 189	Quick Facts 190	SEC Football Weekly
Ajagbe, Gideon20	Clark, Tim 26	Guido, Christopher 34	National Defense POY 101	Quinn, Dan11	Schedule 2011 194
Alajajian, Nick 20	Coach of the Year (SEC) 102	Halapio, Jon	National Football	Radio Networks 192	Shaw, Josh 49
All Americans 1928-1985 87	Collinsworth, Cris 82	Hammond, Frankie35	Foundation Scholar-	Rain Games 134	Showers, Valdez56
All Americans 1986-1997 88	Community Involvement84	Hampton, Cody36	Athlete Award 100	Rainey, Chris 46	Shutout/Margin of Victory
All Americans 1998-2010 89	Community Partners 84	Harrison, Jonotthan 36	National Freshman POY 101	Rankings: AP Poll Streak 137	Games 133
All SEC Players 96-97	Community Programs 84	Head Coach Record	National Honors 100	Rankings: Florida 137	Silberman, lan 50
All-American Football	Consecutive Games	(Composite)124	National Offense POY 101	Rankings: versus Ranked	Smith, Emmitt 82-83
Foundation Coach of	Not Shutout 136	Heisman History (UF) 86	National POY 101	Opponents 137	Special Teams POY (SEC) 102
the Year 101	Contact Info	Heisman Trophy	National QB of the Year 101	Ray Graves Award 103	Spurrier, Steve
All-Freshman Team (SEC) 99	Coordinators Since 1960 174	Balloting 86, 101	NCAA Compliance Info 195	Ray Guy Award 101	Starters, 2010 59
Alli, Stephen 20		Heisman Winners (SEC)86	NCAA Post-Graduate		Stat Champions: National 159
All-Purpose Yards	Crofoot, John		Scholarship Award 100	Receivers with 100+ Yards 145	Stat Champions: SEC 159
Leaders by Year 147	Davey O'Brien QB Award 101	Heisman Winners (State of FL) 86	NCAA Today Top Eight	Receiving Miscellaneous Statistics	
All-Star Games98	Debose, Andre 27		Award 100		Steinmann, William 50
All-Time Assistant Coaches 174	Defensive Pass Break Ups 153	Hill, Aubrey	NFL Coaching Staff	Receiving Receptions 143	Stewart, Graham 56
All-Time NFL Gators 104-105	Defensive POY (SEC) 102	Hines, Omarius36	from UF	Receiving TD Receptions 143	Story, Ja'Juan 56
All-Time Results vs. SEC,	Defensive QB Sacks 153	Howard, Jaye	NFL Draft First Round	Receiving Yards 143	Sturgis, Caleb 50
Florida State, Miami 131-132	Defensive Stats, 2010 58	Hunter, Omar38	Draft Picks, 2007-11 108	Reception Leaders by Year 143	Sugar Bowl, 1997 76
All-Time SEC Champions 77	Defensive Total Tackles 153	Individual Stats, 2010 57	NFL Draft First Round Picks	Record Holders: National 158	Sullivan Award 101
All-Time SEC Players	Defensive Total Tackles	Interception Return TDs 154	(Florida)107	Record Holders: SEC 158	Super Bowl Appearances 106
of the Week98	for Loss 153	Interceptions 154	NFL Draft First Round	Record on Network TV 121	Support Staff
All-Time vs. Opponents 126	Demps, Jeff	Jack Tatum Award 101	Streaks 108	Record vs. Defending	Tackles Leaders by Year 153
Alphabetical Roster	Disney's Wide World of	Jacksonville Natives	NFL Drafting Gators	National Champion 134	Taylor, Michael
Alvarez, Carlos 82	Sports Spirit Award 102	vs. Georgia	By Decade 108	Red Zone Analysis, 2010 59	• •
	Driskel, Jeff 55	Jacobs Blocking Trophy 102	NFL Pro Bowl Gators 106	Reed, Jordan 47	Team Records
Andrews, Erin 82	Dunbar, Quinton	James W. Kynes Award 103	NFL Roster (2011) Gators 106	Returns Statistics 148	Team Stats, 2010 57
Athletics Association Board of Directors (2010-11) 187	Durkin, D.J 8	Jenkins, Jelani	NFL Team Draft	Rhodes Scholar Program 100	The Rudy Award 102
Athletics Intercollegiate	Easley, Dominique 30	Jenkins, Moses	Histories114-115	Riggs, Cody 48	Thompson, Deonte 52
Athletic Committee	Elam, Matt30	John Mackey Award 101	NFL Teams All-Time	Rimington Trophy 101	Thorpe Award 101
(2010-11)	ESPN College Gameday 135	•	Gator Draft Selections 108	Ring of Honor	Thurman, Trip 56
Attendance Records 127	ESPN The Magazine	Johnson, Chris	Nixon, Xavier 42	Roberson, Marcus 56	Torres, Dara 82
Average Yards Per Catch 143	Academic All-America	Johnson, Kedric 39	Numerical Roster		Total Gators Drafted113
•	of the Year 100	Jones, Malcolm 40	Offensive Plays146	Robey, Sam	Total Offense
Awards and Recognition	of the Year 100	Jordan, Tommy 55	Offensive Plays	Robinson, Travaris 12	
•	of the Year			Robinson, Travaris	Total Offense
Awards and Recognition Association Sportsmanship Award	of the Year	Jordan, Tommy 55	Offensive POY (SEC)         102           Offensive Yards         146	Robinson, Travaris	Total Offense Leaders by Year
Awards and Recognition Association Sportsmanship Award	of the Year       100         ESPY       102         Evans, Josh       30         Ferris, Drew       31	Jordan, Tommy	Offensive POY (SEC)         102           Offensive Yards         146           Okine, Earl         43	Robinson, Travaris	Total Offense Leaders by Year
Awards and Recognition Association Sportsmanship Award	of the Year	Jordan, Tommy	Offensive POY (SEC)         102           Offensive Yards         146           Okine, Earl         43           Opponent Directory 2011         192	Robinson, Travaris	Total Offense Leaders by Year
Awards and Recognition Association Sportsmanship Award	of the Year	Jordan, Tommy	Offensive POY (SEC)       102         Offensive Yards       146         Okine, Earl       43         Opponent Directory 2011       192         Orr, Leon       43	Robinson, Travaris	Total Offense Leaders by Year
Awards and Recognition Association Sportsmanship Award	of the Year	Jordan, Tommy	Offensive POY (SEC)       102         Offensive Yards       146         Okine, Earl       43         Opponent Directory 2011       192         Orr, Leon       43         Outland Trophy       101	Robinson, Travaris	Total Offense Leaders by Year
Awards and Recognition Association Sportsmanship Award	of the Year	Jordan, Tommy	Offensive POY (SEC)       102         Offensive Yards       146         Okine, Earl       43         Opponent Directory 2011       192         Orr, Leon       43         Outland Trophy       101         Overtime       136	Robinson, Travaris	Total Offense Leaders by Year
Awards and Recognition Association Sportsmanship Award	of the Year	Jordan, Tommy 55 Joyer, Hunter 55 Katz, Jack 82 Kickoff Return Leaders by Year 150 Kickoff Return TDs 149 Kitchens, Darrin 40 Koehne, Kyle 40	Offensive POY (SEC)       102         Offensive Yards       146         Okine, Earl       43         Opponent Directory 2011       192         Orr, Leon       43         Outland Trophy       101         Overtime       136         Participation, 2010       65-66	Robinson, Travaris	Total Offense Leaders by Year
Awards and Recognition Association Sportsmanship Award	of the Year	Jordan, Tommy 55 Joyer, Hunter 55 Katz, Jack 82 Kickoff Return Leaders by Year 150 Kickoff Return TDs 149 Kitchens, Darrin 40 Koehne, Kyle 40 Leonard, A.C. 55	Offensive POY (SEC)       102         Offensive Yards       146         Okine, Earl       43         Opponent Directory 2011       192         Orr, Leon       43         Outland Trophy       101         Overtime       136         Participation, 2010       65-66         Passing Attempts       141	Robinson, Travaris	Total Offense Leaders by Year
Awards and Recognition Association Sportsmanship Award	of the Year	Jordan, Tommy 55 Joyer, Hunter 55 Katz, Jack 82 Kickoff Return Leaders by Year 150 Kickoff Return TDs 149 Kitchens, Darrin 40 Koehne, Kyle 40 Leonard, A.C. 555 Lerner, David 41	Offensive POY (SEC)       102         Offensive Yards       146         Okine, Earl       43         Opponent Directory 2011       192         Orr, Leon       43         Outland Trophy       101         Overtime       136         Participation, 2010       65-66         Passing Attempts       141         Passing Comletions       141	Robinson, Travaris	Total Offense Leaders by Year
Awards and Recognition Association Sportsmanship Award	of the Year	Jordan, Tommy 55 Joyer, Hunter 55 Katz, Jack 82 Kickoff Return Leaders by Year 150 Kickoff Return TDs 149 Kitchens, Darrin 40 Koehne, Kyle 40 Leonard, A.C. 55 Lerner, David 41 Letterwinners 179-186	Offensive POY (SEC)       102         Offensive Yards       146         Okine, Earl       43         Opponent Directory 2011       192         Orr, Leon       43         Outland Trophy       101         Overtime       136         Participation, 2010       65-66         Passing Attempts       141         Passing Comletions       141         Passing Efficiency       141	Robinson, Travaris	Total Offense Leaders by Year
Awards and Recognition Association Sportsmanship Award	of the Year	Jordan, Tommy         55           Joyer, Hunter         55           Katz, Jack         82           Kickoff Return         150           Leaders by Year         150           Kickoff Return TDs         149           Kitchens, Darrin         40           Koehne, Kyle         40           Leonard, A.C         55           Lerner, David         41           Letterwinners         179-186           Lewis, Derek         10	Offensive POY (SEC)       102         Offensive Yards       146         Okine, Earl       43         Opponent Directory 2011       192         Orr, Leon       43         Outland Trophy       101         Overtime       136         Participation, 2010       65-66         Passing Attempts       141         Passing Comletions       141         Passing Efficiency       141         Passing Interceptions       141	Robinson, Travaris	Total Offense Leaders by Year
Awards and Recognition Association Sportsmanship Award	of the Year	Jordan, Tommy         55           Joyer, Hunter         55           Katz, Jack         82           Kickoff Return         150           Kickoff Return TDs         149           Kitchens, Darrin         40           Koehne, Kyle         40           Leonard, A.C         55           Lerner, David         41           Letterwinners         179-186           Lewis, Derek         10           Lombardi Award         101	Offensive POY (SEC)       102         Offensive Yards       146         Okine, Earl       43         Opponent Directory 2011       192         Orr, Leon       43         Outland Trophy       101         Overtime       136         Participation, 2010       65-66         Passing Attempts       141         Passing Comletions       141         Passing Efficiency       141         Passing Interceptions       141         Passing Leaders by Year       142	Robinson, Travaris	Total Offense Leaders by Year
Awards and Recognition Association Sportsmanship Award	of the Year	Jordan, Tommy         55           Joyer, Hunter         55           Katz, Jack         82           Kickoff Return         150           Leaders by Year         150           Kickoff Return TDs         149           Kitchens, Darrin         40           Koehne, Kyle         40           Leonard, A.C         55           Lerner, David         41           Letterwinners         179-186           Lewis, Derek         10           Lombardi Award         101           Longest Punts         153	Offensive POY (SEC)	Robinson, Travaris	Total Offense Leaders by Year
Awards and Recognition Association Sportsmanship Award	of the Year	Jordan, Tommy         55           Joyer, Hunter         55           Katz, Jack         82           Kickoff Return         150           Leaders by Year         150           Kickoff Return TDs         149           Kitchens, Darrin         40           Koehne, Kyle         40           Leonard, A.C         55           Lerner, David         41           Letterwinners         179-186           Lewis, Derek         10           Lombardi Award         101           Longest Punts         153           Lott Trophy         102	Offensive POY (SEC) 102 Offensive Yards 146 Okine, Earl 43 Opponent Directory 2011 192 Orr, Leon 43 Outland Trophy 101 Overtime 136 Participation, 2010 65-66 Passing Attempts 141 Passing Comletions 141 Passing Efficiency 141 Passing Interceptions 141 Passing Leaders by Year 142 Passing Miscellaneous Statistics 141	Robinson, Travaris	Total Offense         146           Leaders by Year         152           Total Points Scored         152           Touchdown Club of         152           Columbus Freshman         101           POY         101           Trail, Lynden         53           Two-Sport Athletes         85           U.S. Sports Academy         4thlete of the Year         102           Uniforms         135           Unitas Golden Arm Award         101           Verducci, Frank         13           Walk-ons         85           Watkins, Jaylen         53
Awards and Recognition Association Sportsmanship Award	of the Year	Jordan, Tommy 55 Joyer, Hunter 55 Katz, Jack 82 Kickoff Return Leaders by Year 150 Kickoff Return TDs. 149 Kitchens, Darrin 40 Koehne, Kyle 40 Leonard, A.C. 55 Lerner, David 41 Letterwinners. 179-186 Lewis, Derek 10 Lombardi Award 101 Longest Punts 153 Lott Trophy. 102 Lou Groza National	Offensive POY (SEC)       102         Offensive Yards       146         Okine, Earl       43         Opponent Directory 2011       192         Orr, Leon       43         Outland Trophy       101         Overtime       136         Participation, 2010       .65-66         Passing Attempts       141         Passing Comletions       141         Passing Efficiency       141         Passing Interceptions       141         Passing Leaders by Year       142         Passing Miscellaneous       Statistics       141         Passing TDs       141	Robinson, Travaris	Total Offense Leaders by Year
Awards and Recognition Association Sportsmanship Award	of the Year	Jordan, Tommy 55 Joyer, Hunter 55 Katz, Jack 82 Kickoff Return Leaders by Year 150 Kickoff Return TDs 149 Kitchens, Darrin 40 Koehne, Kyle 40 Leonard, A.C. 55 Lerner, David 41 Letterwinners 179-186 Lewis, Derek 10 Lombardi Award 101 Longest Punts 153 Lott Trophy. 102 Lou Groza National Place Kicker of the Year 101	Offensive POY (SEC)         102           Offensive Yards         146           Okine, Earl         43           Opponent Directory 2011         192           Orr, Leon         43           Outland Trophy         101           Overtime         136           Participation, 2010         65-66           Passing Attempts         141           Passing Comletions         141           Passing Efficiency         141           Passing Interceptions         141           Passing Leaders by Year         142           Passing Miscellaneous         3           Statistics         141           Passing TDs         141           Passing Yardage         141	Robinson, Travaris	Total Offense         146           Leaders by Year         152           Total Points Scored         152           Touchdown Club of         152           Columbus Freshman         101           POY         101           Trail, Lynden         53           Two-Sport Athletes         85           U.S. Sports Academy         4thlete of the Year         102           Uniforms         135           Unitas Golden Arm Award         101           Verducci, Frank         13           Walk-ons         85           Watkins, Jaylen         53
Awards and Recognition Association Sportsmanship Award	of the Year	Jordan, Tommy 55 Joyer, Hunter 55 Katz, Jack 82 Kickoff Return Leaders by Year 150 Kickoff Return TDs 149 Kitchens, Darrin 40 Koehne, Kyle 40 Leonard, A.C. 55 Lerner, David 41 Letterwinners 179-186 Lewis, Derek 10 Lombardi Award 101 Longest Punts 153 Lott Trophy 102 Lou Groza National Place Kicker of the Year 101 Machen, Dr. J. Bernard 187	Offensive POY (SEC)         102           Offensive Yards         146           Okine, Earl         43           Opponent Directory 2011         192           Orr, Leon         43           Outland Trophy         101           Overtime         136           Participation, 2010         65-66           Passing Attempts         141           Passing Comletions         141           Passing Efficiency         141           Passing Interceptions         141           Passing Leaders by Year         142           Passing Miscellaneous         3           Statistics         141           Passing TDs         141           Passing Yardage         141	Robinson, Travaris	Total Offense Leaders by Year
Awards and Recognition Association Sportsmanship Award	of the Year	Jordan, Tommy 55 Joyer, Hunter 55 Katz, Jack 82 Kickoff Return Leaders by Year 150 Kickoff Return TDs 149 Kitchens, Darrin 40 Koehne, Kyle 40 Leonard, A.C. 55 Lerner, David 41 Letterwinners 179-186 Lewis, Derek 10 Lombardi Award 101 Longest Punts 153 Lott Trophy 102 Lou Groza National Place Kicker of the Year 101 Machen, Dr. J. Bernard 187 Manning Award 102	Offensive POY (SEC)         102           Offensive Yards         146           Okine, Earl         43           Opponent Directory 2011         192           Orr, Leon         43           Outland Trophy         101           Overtime         136           Participation, 2010         65-66           Passing Attempts         141           Passing Comletions         141           Passing Efficiency         141           Passing Interceptions         141           Passing Leaders by Year         142           Passing Miscellaneous         141           Statistics         141           Passing TDs         141           Passing Yardage         141           Patchan, Matt         43	Robinson, Travaris	Total Offense         146           Leaders by Year         152           Total Points Scored         152           Total TDs Scored         152           Touchdown Club of Columbus Freshman POY         101           Trail, Lynden         53           Two-Sport Athletes         85           U.S. Sports Academy Athlete of the Year         102           Uniforms         135           Unitas Golden Arm Award         101           Verducci, Frank         13           Walk-ons         85           Watkins, Jaylen         53           Weis, Charlie         14-15           Westbrook, Tevin         56
Awards and Recognition Association Sportsmanship Award	of the Year	Jordan, Tommy 55 Joyer, Hunter 55 Katz, Jack 82 Kickoff Return Leaders by Year 150 Kickoff Return TDs 149 Kitchens, Darrin 40 Koehne, Kyle 40 Leonard, A.C. 55 Lerner, David 41 Letterwinners 179-186 Lewis, Derek 10 Lombardi Award 101 Longest Punts 153 Lott Trophy 102 Lou Groza National Place Kicker of the Year 101 Machen, Dr. J. Bernard 187 Manning Award 102 Marotti, Mickey 18-19	Offensive POY (SEC)         102           Offensive Yards         146           Okine, Earl         43           Opponent Directory 2011         192           Orr, Leon         43           Outland Trophy         101           Overtime         136           Participation, 2010         .65-66           Passing Attempts         141           Passing Comletions         141           Passing Efficiency         141           Passing Interceptions         141           Passing Leaders by Year         142           Passing Miscellaneous         3           Statistics         141           Passing TDs         141           Passing Yardage         141           Patchan, Matt         43           Patton, Solomon         44	Robinson, Travaris	Total Offense         146           Leaders by Year         152           Total Points Scored         152           Total TDs Scored         152           Touchdown Club of Columbus Freshman POY         101           Trail, Lynden         53           Two-Sport Athletes         85           U.S. Sports Academy Athlete of the Year         102           Uniforms         135           Unitas Golden Arm Award         101           Verducci, Frank         13           Walk-ons         85           Watkins, Jaylen         53           Weis, Charlie         14-15           Westbrook, Tevin         56           White, Brian         16
Awards and Recognition Association Sportsmanship Award	of the Year	Jordan, Tommy 55 Joyer, Hunter 55 Katz, Jack 82 Kickoff Return Leaders by Year 150 Kickoff Return TDs 149 Kitchens, Darrin 40 Koehne, Kyle 40 Leonard, A.C. 55 Lerner, David 41 Letterwinners 179-186 Lewis, Derek 10 Lombardi Award 101 Longest Punts 153 Lott Trophy 102 Lou Groza National Place Kicker of the Year 101 Machen, Dr. J. Bernard 187 Manning Award 102	Offensive POY (SEC)         102           Offensive Yards         146           Okine, Earl         43           Opponent Directory 2011         192           Orr, Leon         43           Outland Trophy         101           Overtime         136           Participation, 2010         .65-66           Passing Attempts         141           Passing Comletions         141           Passing Efficiency         141           Passing Interceptions         141           Passing Leaders by Year         142           Passing Miscellaneous         3           Statistics         141           Passing TDs         141           Passing Yardage         141           Patchan, Matt         43           Patton, Solomon         44           Peek, Scott         44	Robinson, Travaris         12           Rolle, Gary         82           Rushing Attempts         138           Rushing Average Per Carry         138           Rushing Leaders by Year         138           Rushing TDs by a QB         139           Rushing Touchdowns         138           Rushing Yardage         138           Rushing Yards by QB         139           Rushing Yards by WR         139           Rushing, 1,000-yard         140           Rushing, 100-yard         39-140           Sammy Baugh Trophy         101           Sams, Ben         49           Sanders, Brandon         49           Saunders, De'Ante         56           Season Bests         161           Season Scores 1906-25         116           Season Scores 1926-44         117	Total Offense
Awards and Recognition Association Sportsmanship Award	of the Year	Jordan, Tommy         55           Joyer, Hunter         55           Katz, Jack         82           Kickoff Return         150           Leaders by Year         150           Kickoff Return TDs         149           Kitchens, Darrin         40           Koehne, Kyle         40           Leonard, A.C.         55           Lerner, David         41           Letterwinners         179-186           Lewis, Derek         10           Lombardi Award         101           Longest Punts         153           Lott Trophy         102           Lou Groza National         Place Kicker of the Year         101           Machen, Dr. J. Bernard         187           Manning Award         102           Marotti, Mickey         18-19           Marshall, Wilber         83           Martin, Chris         41	Offensive POY (SEC)         102           Offensive Yards         146           Okine, Earl         43           Opponent Directory 2011         192           Orr, Leon         43           Outland Trophy         101           Overtime         136           Participation, 2010         .65-66           Passing Attempts         141           Passing Comletions         141           Passing Efficiency         141           Passing Interceptions         141           Passing Leaders by Year         142           Passing Miscellaneous         3           Statistics         141           Passing TDs         141           Passing Yardage         141           Patchan, Matt         43           Patton, Solomon         44           Peek, Scott         44           Phillips, Brad         45	Robinson, Travaris       12         Rolle, Gary       82         Rushing Attempts       138         Rushing Average Per Carry       138         Rushing Leaders by Year       138         Rushing TDs by a QB       139         Rushing Touchdowns       138         Rushing Yardage       138         Rushing Yards by QB       139         Rushing Yards by WR       139         Rushing, 1,000-yard       140         Rushing, 100-yard       139-140         Sammy Baugh Trophy       101         Sams, Ben       49         Sanders, Brandon       49         Saunders, De'Ante       56         Season Bests       161         Season Scores 1906-25       116         Season Scores 1926-44       117         Season Scores 1945-62       118	Total Offense
Awards and Recognition Association Sportsmanship Award	of the Year	Jordan, Tommy         55           Joyer, Hunter         55           Katz, Jack         82           Kickoff Return         150           Leaders by Year         150           Kickoff Return TDs         149           Kitchens, Darrin         40           Koehne, Kyle         40           Leonard, A.C         55           Lerner, David         41           Letterwinners         179-186           Lewis, Derek         10           Lombardi Award         101           Longest Punts         153           Lott Trophy         102           Lou Groza National         Place Kicker of the Year         101           Machen, Dr. J. Bernard         187           Manning Award         102           Marotti, Mickey         18-19           Marshall, Wilber         83	Offensive POY (SEC)         102           Offensive Yards         146           Okine, Earl         43           Opponent Directory 2011         192           Orr, Leon         43           Outland Trophy         101           Overtime         136           Participation, 2010         .65-66           Passing Attempts         141           Passing Comletions         141           Passing Interceptions         141           Passing Leaders by Year         142           Passing Miscellaneous         3           Statistics         141           Passing TDs         141           Passing Yardage         141           Patchan, Matt         43           Patton, Solomon         44           Peek, Scott         44           Phillips, Brad         45           Player of the Year (SEC)         102	Robinson, Travaris       12         Rolle, Gary       82         Rushing Attempts       138         Rushing Average Per Carry       138         Rushing Leaders by Year       138         Rushing TDs by a QB       139         Rushing Touchdowns       138         Rushing Yardage       138         Rushing Yards by QB       139         Rushing Yards by WR       139         Rushing, 1,000-yard       140         Rushing, 100-yard       139-140         Sammy Baugh Trophy       101         Sams, Ben       49         Sanders, Brandon       49         Saunders, De'Ante       56         Season Bests       161         Season Scores 1906-25       116         Season Scores 1926-44       117         Season Scores 1945-62       118         Season Scores 1963-78       119	Total Offense         146           Leaders by Year         152           Total Points Scored         152           Total TDs Scored         152           Touchdown Club of Columbus Freshman POY         101           Trail, Lynden         53           Two-Sport Athletes         85           U.S. Sports Academy Athlete of the Year         102           Uniforms         135           Unitas Golden Arm Award         101           Verducci, Frank         13           Walk-ons         85           Watkins, Jaylen         53           Weis, Charlie         14-15           Westbrook, Tevin         56           White, Brian         16           William V. Campbell         Trophy         100           Wilson, James         53           Wooden Cup         102
Awards and Recognition Association Sportsmanship Award	of the Year	Jordan, Tommy         55           Joyer, Hunter         55           Katz, Jack         82           Kickoff Return         150           Leaders by Year         150           Kickoff Return TDs         149           Kitchens, Darrin         40           Koehne, Kyle         40           Leonard, A.C.         55           Lerner, David         41           Letterwinners         179-186           Lewis, Derek         10           Lombardi Award         101           Longest Punts         153           Lott Trophy         102           Lou Groza National         Place Kicker of the Year         101           Machen, Dr. J. Bernard         187           Manning Award         102           Marotti, Mickey         18-19           Marshall, Wilber         83           Martin, Chris         41	Offensive POY (SEC)         102           Offensive Yards         146           Okine, Earl         43           Opponent Directory 2011         192           Orr, Leon         43           Outland Trophy         101           Overtime         136           Participation, 2010         65-66           Passing Attempts         141           Passing Comletions         141           Passing Efficiency         141           Passing Interceptions         141           Passing Leaders by Year         142           Passing Miscellaneous         Statistics         141           Passing TDs         141           Passing Yardage         141           Patchan, Matt         43           Patton, Solomon         44           Peek, Scott         44           Phillips, Brad         45           Player of the Year (SEC)         102           Points Scored in the	Robinson, Travaris       12         Rolle, Gary       82         Rushing Attempts       138         Rushing Average Per Carry       138         Rushing Leaders by Year       138         Rushing TDs by a QB       139         Rushing Touchdowns       138         Rushing Yardse       138         Rushing Yards by QB       139         Rushing Yards by WR       139         Rushing, 1,000-yard       140         Rushing, 100-yard       139-140         Sammy Baugh Trophy       101         Sams, Ben       49         Sanders, Brandon       49         Saunders, De'Ante       56         Season Bests       161         Season Scores 1906-25       116         Season Scores 1926-44       117         Season Scores 1945-62       118         Season Scores 1979-93       120	Total Offense         146           Leaders by Year         152           Total Points Scored         152           Total TDs Scored         152           Touchdown Club of Columbus Freshman POY         101           Trail, Lynden         53           Two-Sport Athletes         85           U.S. Sports Academy Athlete of the Year         102           Uniforms         135           Unitas Golden Arm Award         101           Verducci, Frank         13           Walk-ons         85           Watkins, Jaylen         53           Weis, Charlie         14-15           Westbrook, Tevin         56           White, Brian         16           William V. Campbell         Trophy         100           Wilson, James         53           Wooden Cup         102           Wuerffel Trophy         102
Awards and Recognition Association Sportsmanship Award	of the Year	Jordan, Tommy         55           Joyer, Hunter         55           Katz, Jack         82           Kickoff Return         150           Leaders by Year         150           Kickoff Return TDs         149           Kitchens, Darrin         40           Koehne, Kyle         40           Leonard, A.C.         55           Lerner, David         41           Letterwinners         179-186           Lewis, Derek         10           Lombardi Award         101           Longest Punts         153           Lott Trophy         102           Lou Groza National         Place Kicker of the Year         101           Machen, Dr. J. Bernard         187           Manning Award         102           Marotti, Mickey         18-19           Marshall, Wilber         83           Martin, Chris         41           Maxwell Award         101           McCray, Lerentee         41	Offensive POY (SEC)         102           Offensive Yards         146           Okine, Earl         43           Opponent Directory 2011         192           Orr, Leon         43           Outland Trophy         101           Overtime         136           Participation, 2010         65-66           Passing Attempts         141           Passing Comletions         141           Passing Efficiency         141           Passing Interceptions         141           Passing Leaders by Year         142           Passing Miscellaneous         3           Statistics         141           Passing TDs         141           Passing Yardage         141           Patchan, Matt         43           Patton, Solomon         44           Peek, Scott         44           Phillips, Brad         45           Player of the Year (SEC)         102           Points Scored in the         Superbowl (By College)         106	Robinson, Travaris       12         Rolle, Gary       82         Rushing Attempts       138         Rushing Average Per Carry       138         Rushing Leaders by Year       138         Rushing TDs by a QB       139         Rushing Touchdowns       138         Rushing Yardse       139         Rushing Yards by QB       139         Rushing Yards by WR       139         Rushing, 1,000-yard       140         Rushing, 100-yard       139-140         Sammy Baugh Trophy       101         Sams, Ben       49         Sanders, Brandon       49         Saunders, De'Ante       56         Season Bests       161         Season Scores 1906-25       116         Season Scores 1926-44       117         Season Scores 1945-62       118         Season Scores 1979-93       120         Season Scores 1994-2002       121	Total Offense         146           Leaders by Year         152           Total Points Scored         152           Total TDs Scored         152           Touchdown Club of Columbus Freshman POY         101           Trail, Lynden         53           Two-Sport Athletes         85           U.S. Sports Academy Athlete of the Year         102           Uniforms         135           Unitas Golden Arm Award         101           Verducci, Frank         13           Walk-ons         85           Watkins, Jaylen         53           Weis, Charlie         14-15           Westbrook, Tevin         56           White, Brian         16           William V. Campbell         16           Trophy         100           Wilson, James         53           Wooden Cup         102           Wuerffel, Danny         83
Awards and Recognition Association Sportsmanship Award	of the Year	Jordan, Tommy         55           Joyer, Hunter         55           Katz, Jack         82           Kickoff Return         150           Leaders by Year         150           Kickoff Return TDs         149           Kitchens, Darrin         40           Koehne, Kyle         40           Leonard, A.C         55           Lerner, David         41           Letterwinners         179-186           Lewis, Derek         10           Lombardi Award         101           Longest Punts         153           Lott Trophy         102           Lou Groza National         Place Kicker of the Year         101           Machen, Dr. J. Bernard         187           Manning Award         102           Marotti, Mickey         18-19           Marshall, Wilber         83           Martin, Chris         41           Maxwell Award         101           McCray, Lerentee         41           McFarland, Michael         42	Offensive POY (SEC)         102           Offensive Yards         146           Okine, Earl         43           Opponent Directory 2011         192           Orr, Leon         43           Outland Trophy         101           Overtime         136           Participation, 2010         65-66           Passing Attempts         141           Passing Comletions         141           Passing Efficiency         141           Passing Interceptions         141           Passing Leaders by Year         142           Passing Miscellaneous         141           Statistics         141           Passing TDs         141           Passing Yardage         141           Patchan, Matt         43           Patton, Solomon         44           Pekk, Scott         44           Phillips, Brad         45           Player of the Year (SEC)         102           Points Scored in the         Superbowl (By College)         106           Postell, Josh         45	Robinson, Travaris       12         Rolle, Gary       82         Rushing Attempts       138         Rushing Average Per Carry       138         Rushing Leaders by Year       138         Rushing TDs by a QB       139         Rushing Touchdowns       138         Rushing Yardse       139         Rushing Yards by QB       139         Rushing Yards by WR       139         Rushing, 1,000-yard       140         Rushing, 100-yard       139-140         Sammy Baugh Trophy       101         Sams, Ben       49         Sanders, Brandon       49         Saunders, De'Ante       56         Season Bests       161         Season Scores 1906-25       116         Season Scores 1926-44       117         Season Scores 1945-62       118         Season Scores 1979-93       120         Season Scores 1994-2002       121         Season Scores 2003-2010       122	Total Offense
Awards and Recognition Association Sportsmanship Award	of the Year	Jordan, Tommy         55           Joyer, Hunter         55           Katz, Jack         82           Kickoff Return         150           Leaders by Year         150           Kickoff Return TDs         149           Kitchens, Darrin         40           Koehne, Kyle         40           Leonard, A.C.         55           Lerner, David         41           Letterwinners         179-186           Lewis, Derek         10           Lombardi Award         101           Longest Punts         153           Lott Trophy         102           Lou Groza National         Place Kicker of the Year         101           Machen, Dr. J. Bernard         187           Manning Award         102           Marotti, Mickey         18-19           Marshall, Wilber         83           Martin, Chris         41           Maxwell Award         101           McCray, Lerentee         41           McFarland, Michael         42           Media Information         190-191	Offensive POY (SEC)         102           Offensive Yards         146           Okine, Earl         43           Opponent Directory 2011         192           Orr, Leon         43           Outland Trophy         101           Overtime         136           Participation, 2010         65-66           Passing Attempts         141           Passing Comletions         141           Passing Efficiency         141           Passing Interceptions         141           Passing Miscellaneous         142           Statistics         141           Passing TDs         141           Passing Yardage         141           Paston, Solomon         44           Pek, Scott         44           Phillips, Brad         45           Player of the Year (SEC)         102           Points Scored in the Superbowl (By College)         106           Postell, Josh         45           Powell, Ronald         45	Robinson, Travaris       12         Rolle, Gary       82         Rushing Attempts       138         Rushing Average Per Carry       138         Rushing Leaders by Year       138         Rushing TDs by a QB       139         Rushing Touchdowns       138         Rushing Yardse       139         Rushing Yards by QB       139         Rushing Yards by WR       139         Rushing, 1,000-yard       140         Rushing, 100-yard       139-140         Sammy Baugh Trophy       101         Sams, Ben       49         Sanders, Brandon       49         Saunders, De'Ante       56         Season Bests       161         Season Scores 1906-25       116         Season Scores 1926-44       117         Season Scores 1945-62       118         Season Scores 1979-93       120         Season Scores 1994-2002       121         Season Scores 2003-2010       122         Season Stats, 2010       57-66	Total Offense         146           Leaders by Year         152           Total Points Scored         152           Total TDs Scored         152           Touchdown Club of Columbus Freshman POY         101           Trail, Lynden         53           Two-Sport Athletes         85           U.S. Sports Academy Athlete of the Year         102           Uniforms         135           Unitas Golden Arm Award         101           Verducci, Frank         13           Walkins, Jaylen         53           Watkins, Jaylen         53           Weis, Charlie         14-15           Westbrook, Tevin         56           White, Brian         16           William V. Campbell         170phy         100           Wilson, James         53           Wooden Cup         102           Wuerffel Trophy         102           Wuerffel, Danny         83           Year-By-Year Defensive         Statistics         130
Awards and Recognition Association Sportsmanship Award	of the Year	Jordan, Tommy         55           Joyer, Hunter         55           Katz, Jack         82           Kickoff Return         150           Kickoff Return TDs         149           Kitchens, Darrin         40           Koehne, Kyle         40           Leonard, A.C.         55           Lerner, David         41           Letterwinners         179-186           Lewis, Derek         10           Lombardi Award         101           Longest Punts         153           Lott Trophy         102           Lou Groza National         Place Kicker of the Year         101           Machen, Dr. J. Bernard         187           Manning Award         102           Marotti, Mickey         18-19           Marshall, Wilber         83           Martin, Chris         41           Maxwell Award         101           McCray, Lerentee         41           McFarland, Michael         42           Media Information         190-191           Milton-Jones, Delisha         82	Offensive POY (SEC)         102           Offensive Yards         146           Okine, Earl         43           Opponent Directory 2011         192           Orr, Leon         43           Outland Trophy         101           Overtime         136           Participation, 2010         65-66           Passing Attempts         141           Passing Comletions         141           Passing Efficiency         141           Passing Interceptions         141           Passing Leaders by Year         142           Passing Miscellaneous         141           Statistics         141           Passing TDs         141           Passing Yardage         141           Paston, Matt         43           Patton, Solomon         44           Pelk, Scott         44           Phillips, Brad         45           Player of the Year (SEC)         102           Points Scored in the         Superbowl (By College)         106           Postell, Josh         45           Prowell, Ronald         45           Pronunciation Guide         3	Robinson, Travaris         12           Rolle, Gary         82           Rushing Attempts         138           Rushing Average Per Carry         138           Rushing Leaders by Year         138           Rushing TDs by a QB         139           Rushing Touchdowns         138           Rushing Yardse         138           Rushing Yards by QB         139           Rushing Yards by WR         139           Rushing, 1,000-yard         140           Rushing, 100-yard         139-140           Sammy Baugh Trophy         101           Sams, Ben         49           Sanders, Brandon         49           Saunders, De'Ante         56           Season Bests         161           Season Scores 1906-25         116           Season Scores 1945-62         118           Season Scores 1979-93         120           Season Scores 1979-93         120           Season Scores 1994-2002         121           Season Scores 2003-2010         122           Season Stats, 2010         57-66           SEC All-Sports	Total Offense         146           Leaders by Year         152           Total Points Scored         152           Total TDs Scored         152           Touchdown Club of Columbus Freshman POY         101           Trail, Lynden         53           Two-Sport Athletes         85           U.S. Sports Academy Athlete of the Year         102           Uniforms         135           Unitas Golden Arm Award         101           Verducci, Frank         13           Walkins, Jaylen         53           Wets, Charlie         14-15           Westbrook, Tevin         56           White, Brian         16           William V. Campbell Trophy         100           Wilson, James         53           Wooden Cup         102           Wuerffel, Danny         83           Year-By-Year Defensive Statistics         130           Year-By-Year Offensive
Awards and Recognition Association Sportsmanship Award	of the Year	Jordan, Tommy         55           Joyer, Hunter         55           Katz, Jack         82           Kickoff Return         150           Kickoff Return TDs         149           Kitchens, Darrin         40           Koehne, Kyle         40           Leonard, A.C.         55           Lerner, David         41           Letterwinners         179-186           Lewis, Derek         10           Lombardi Award         101           Longest Punts         153           Lott Trophy         102           Lou Groza National         Place Kicker of the Year         101           Machen, Dr. J. Bernard         187           Manning Award         102           Marotti, Mickey         18-19           Marshall, Wilber         83           Martin, Chris         41           Maxwell Award         101           McCray, Lerentee         41           McFarland, Michael         42           Media Information         190-191           Milton-Jones, Delisha         82           Mission Statement         189	Offensive POY (SEC)         102           Offensive Yards         146           Okine, Earl         43           Opponent Directory 2011         192           Orr, Leon         43           Outland Trophy         101           Overtime         136           Participation, 2010         65-66           Passing Attempts         141           Passing Comletions         141           Passing Efficiency         141           Passing Interceptions         141           Passing Leaders by Year         142           Passing Miscellaneous         Statistics         141           Passing TDs         141           Passing Yardage         141           Paston, Matt.         43           Patton, Solomon         44           Peek, Scott         44           Phillips, Brad         45           Player of the Year (SEC)         102           Points Scored in the         Superbowl (By College)         106           Postell, Josh         45           Powell, Ronald         45           Pronunciation Guide         3           Provancha, Christian         46	Robinson, Travaris         12           Rolle, Gary         82           Rushing Attempts         138           Rushing Average Per Carry         138           Rushing Leaders by Year         138           Rushing TDs by a QB         139           Rushing Touchdowns         138           Rushing Yardse         138           Rushing Yards by QB         139           Rushing Yards by WR         139           Rushing, 1,000-yard         140           Rushing, 100-yard         139-140           Sammy Baugh Trophy         101           Sams, Ben         49           Sanders, Brandon         49           Saunders, De'Ante         56           Season Bests         161           Season Scores 1906-25         116           Season Scores 1945-62         118           Season Scores 1979-93         120           Season Scores 1979-93         120           Season Scores 1994-2002         121           Season Scores 2003-2010         122           Season Stats, 2010         57-66           SEC All-Sports         Trophy Finish         189	Total Offense         146           Leaders by Year         152           Total Points Scored         152           Total TDs Scored         152           Touchdown Club of Columbus Freshman POY         101           Trail, Lynden         53           Two-Sport Athletes         85           U.S. Sports Academy Athlete of the Year         102           Uniforms         135           Unitas Golden Arm Award         101           Verducci, Frank         13           Walkins, Jaylen         53           Wets, Charlie         14-15           Westbrook, Tevin         56           White, Brian         16           William V. Campbell Trophy         100           Wilson, James         53           Wooden Cup         102           Wuerffel, Danny         83           Year-By-Year Defensive Statistics         130           Year-By-Year Offensive Statistics         129
Awards and Recognition Association Sportsmanship Award	of the Year	Jordan, Tommy         55           Joyer, Hunter         55           Katz, Jack         82           Kickoff Return         150           Kickoff Return TDs         149           Kitchens, Darrin         40           Koehne, Kyle         40           Leonard, A.C.         55           Lerner, David         41           Letterwinners         179-186           Lewis, Derek         10           Lombardi Award         101           Longest Punts         153           Lott Trophy         102           Lou Groza National         Place Kicker of the Year         101           Machen, Dr. J. Bernard         187           Manning Award         102           Marotti, Mickey         18-19           Marshall, Wilber         83           Martin, Chris         41           Maxwell Award         101           McCray, Lerentee         41           McFarland, Michael         42           Media Information         190-191           Milton-Jones, Delisha         82           Mission Statement         189           Mitts, Heather         82	Offensive POY (SEC)         102           Offensive Yards         146           Okine, Earl         43           Opponent Directory 2011         192           Orr, Leon         43           Outland Trophy         101           Overtime         136           Participation, 2010         65-66           Passing Attempts         141           Passing Comletions         141           Passing Efficiency         141           Passing Interceptions         141           Passing Leaders by Year         142           Passing Miscellaneous         141           Statistics         141           Passing TDs         141           Passing Yardage         141           Paston, Matt.         43           Patton, Solomon         44           Peikl, Scott         44           Phillips, Brad         45           Player of the Year (SEC)         102           Points Scored in the         Superbowl (By College)         106           Postell, Josh         45           Prowell, Ronald         45           Pronunciation Guide         3           Provancha, Christian         46	Robinson, Travaris         12           Rolle, Gary         82           Rushing Attempts         138           Rushing Average Per Carry         138           Rushing Leaders by Year         138           Rushing TDs by a QB         139           Rushing Touchdowns         138           Rushing Yardse         138           Rushing Yards by QB         139           Rushing Yards by WR         139           Rushing, 1,000-yard         140           Rushing, 100-yard         139-140           Sammy Baugh Trophy         101           Sams, Ben         49           Sanders, Brandon         49           Sanders, Brandon         49           Sanders, Brandon         49           Sauders, Brandon         49           Sauders, Brandon         49           Sauders, Brandon         49           Sauders, Brandon         116           Season Scores 1906-25         116           Season Scores 1945-62         118           Season Scores 1979-93         120           Season Scores 1994-2002         121           Season Scores 2003-2010         122           Season Scores 2003-2010         122	Total Offense
Awards and Recognition Association Sportsmanship Award	of the Year	Jordan, Tommy         55           Joyer, Hunter         55           Katz, Jack         82           Kickoff Return         150           Kickoff Return TDs         149           Kitchens, Darrin         40           Koehne, Kyle         40           Leonard, A.C.         55           Lerner, David         41           Letterwinners         179-186           Lewis, Derek         10           Lombardi Award         101           Longest Punts         153           Lott Trophy         102           Lou Groza National         Place Kicker of the Year         101           Machen, Dr. J. Bernard         187           Manning Award         102           Marotti, Mickey         18-19           Marshall, Wilber         83           Martin, Chris         41           Maxwell Award         101           McCray, Lerentee         41           McFarland, Michael         42           Media Information         190-191           Milton-Jones, Delisha         82           Mission Statement         189           Mitts, Heather         82           Most Yards Rushing in	Offensive POY (SEC)         102           Offensive Yards         146           Okine, Earl         43           Opponent Directory 2011         192           Orr, Leon         43           Outland Trophy         101           Overtime         136           Participation, 2010         65-66           Passing Attempts         141           Passing Comletions         141           Passing Efficiency         141           Passing Interceptions         141           Passing Leaders by Year         142           Passing Miscellaneous         141           Statistics         141           Passing TDs         141           Passing Yardage         141           Pastony South         44           Peth, Scott         44           Phillips, Brad         45           Player of the Year (SEC)         102           Points Scored in the Superbowl (By College)         106           Postell, Josh         45           Powell, Ronald         45           Pronunciation Guide         3           Provancha, Christian         46           Punt Return	Robinson, Travaris         12           Rolle, Gary         82           Rushing Attempts         138           Rushing Average Per Carry         138           Rushing Leaders by Year         138           Rushing TDs by a QB         139           Rushing Touchdowns         138           Rushing Yardage         138           Rushing Yards by QB         139           Rushing Yards by WR         139           Rushing, 1,000-yard         140           Rushing, 100-yard         139-140           Sammy Baugh Trophy         101           Sams, Ben         49           Sanders, Brandon         49           Saunders, De'Ante         56           Season Bests         161           Season Scores 1906-25         116           Season Scores 1945-62         118           Season Scores 1945-62         118           Season Scores 1979-93         120           Season Scores 1994-2002         121           Season Stats, 2010         57-66           SEC All-Sports         170           Trophy Finish         189           SEC Championship Game         Appearances         77	Total Offense
Awards and Recognition Association Sportsmanship Award	of the Year	Jordan, Tommy         55           Joyer, Hunter         55           Katz, Jack         82           Kickoff Return         150           Kickoff Return TDs         149           Kitchens, Darrin         40           Koehne, Kyle         40           Leonard, A.C.         55           Lerner, David         41           Letterwinners         179-186           Lewis, Derek         10           Lombardi Award         101           Longest Punts         153           Lott Trophy         102           Lou Groza National         Place Kicker of the Year         101           Machen, Dr. J. Bernard         187           Manning Award         102           Marotti, Mickey         18-19           Marshall, Wilber         83           Martin, Chris         41           McCray, Lerentee         41           McFarland, Michael         42           Media Information         190-191           Milton-Jones, Delisha         82           Mission Statement         189           Mitts, Heather         82           Most Yards Rushing in         100           Consecutive G	Offensive POY (SEC)	Robinson, Travaris         12           Rolle, Gary         82           Rushing Attempts         138           Rushing Average Per Carry         138           Rushing Leaders by Year         138           Rushing TDs by a QB         139           Rushing Touchdowns         138           Rushing Yardse         138           Rushing Yards by QB         139           Rushing, 1,000-yard         139           Rushing, 1,000-yard         140           Rushing, 100-yard         139-140           Sammy Baugh Trophy         101           Sams, Ben         49           Sanders, Brandon         49           Saunders, De'Ante         56           Season Bests         161           Season Scores 1906-25         116           Season Scores 1945-62         118           Season Scores 1979-93         120           Season Scores 1994-2002         121           Season Scores 1994-2002         121           Season Scores 1994-2002         121           Season Stats, 2010         57-66           SEC All-Sports         Trophy Finish         189           SEC Championship Game         Appearances         77	Total Offense
Awards and Recognition Association Sportsmanship Award	of the Year	Jordan, Tommy         55           Joyer, Hunter         55           Katz, Jack         82           Kickoff Return         150           Kickoff Return TDs         149           Kitchens, Darrin         40           Koehne, Kyle         40           Leonard, A.C.         55           Lerner, David         41           Letterwinners         179-186           Lewis, Derek         10           Lombardi Award         101           Longest Punts         153           Lott Trophy         102           Lou Groza National         Place Kicker of the Year         101           Machen, Dr. J. Bernard         187           Manning Award         102           Marotti, Mickey         18-19           Marshall, Wilber         83           Martin, Chris         41           Maxwell Award         101           McCray, Lerentee         41           McFarland, Michael         42           Media Information         190-191           Milton-Jones, Delisha         82           Mission Statement         189           Mitts, Heather         82           Most Yards Rushing in	Offensive POY (SEC)         102           Offensive Yards         146           Okine, Earl         43           Opponent Directory 2011         192           Orr, Leon         43           Outland Trophy         101           Overtime         136           Participation, 2010         65-66           Passing Attempts         141           Passing Comletions         141           Passing Efficiency         141           Passing Interceptions         141           Passing Leaders by Year         142           Passing Miscellaneous         141           Statistics         141           Passing TDs         141           Passing Yardage         141           Pastony South         44           Peth, Scott         44           Phillips, Brad         45           Player of the Year (SEC)         102           Points Scored in the Superbowl (By College)         106           Postell, Josh         45           Powell, Ronald         45           Pronunciation Guide         3           Provancha, Christian         46           Punt Return	Robinson, Travaris         12           Rolle, Gary         82           Rushing Attempts         138           Rushing Average Per Carry         138           Rushing Leaders by Year         138           Rushing TDs by a QB         139           Rushing Touchdowns         138           Rushing Yardage         138           Rushing Yards by QB         139           Rushing Yards by WR         139           Rushing, 1,000-yard         140           Rushing, 100-yard         139-140           Sammy Baugh Trophy         101           Sams, Ben         49           Sanders, Brandon         49           Saunders, De'Ante         56           Season Bests         161           Season Scores 1906-25         116           Season Scores 1945-62         118           Season Scores 1945-62         118           Season Scores 1979-93         120           Season Scores 1994-2002         121           Season Stats, 2010         57-66           SEC All-Sports         170           Trophy Finish         189           SEC Championship Game         Appearances         77	Total Offense