A NL 5202 AMP

ALIMTA®

pemetrexed for injection

DESCRIPTION

ALIMTA[®], pemetrexed for injection, is an antifolate antineoplastic agent that exerts its action by disrupting folate-dependent metabolic processes essential for cell replication. Pemetrexed disodium heptahydrate has the chemical name L-Glutamic acid, N-[4-[2-(2-amino-4,7-dihydro-4-oxo-1H-pyrrolo[2,3-d]pyrimidin-5-yl)ethyl]benzoyl]-, disodium salt, heptahydrate. It is a white to almost-white solid with a molecular formula of $C_{20}H_{19}N_5Na_2O_6$ •7 H_2O and a molecular weight of 597.49. The structural formula is as follows:

O CO₂- Na+
-7H₂O
-7H₂O
-7H₂O
-7H₂O

ALIMTA is supplied as a sterile lyophilized powder for intravenous infusion available in single-dose vials. The product is a white to either light yellow or green-yellow lyophilized solid. Each 100 mg or 500 mg vial of ALIMTA contains pemetrexed disodium equivalent to 100 mg pemetrexed and 106 mg mannitol or 500 mg pemetrexed and 500 mg mannitol, respectively. Hydrochloric acid and/or sodium hydroxide may have been added to adjust pH.

CLINICAL PHARMACOLOGY

Pharmacodynamics

Pemetrexed is an antifolate containing the pyrrolopyrimidine-based nucleus that exerts its antineoplastic activity by disrupting folate-dependent metabolic processes essential for cell replication. In vitro studies have shown that pemetrexed inhibits thymidylate synthase (TS), dihydrofolate reductase (DHFR), and glycinamide ribonucleotide formyltransferase (GARFT), all folate-dependent enzymes involved in the de novo biosynthesis of thymidine and purine nucleotides. Pemetrexed is transported into cells by both the reduced folate carrier and membrane folate binding protein transport systems. Once in the cell, pemetrexed is converted to polyglutamate forms by the enzyme folylpolyglutamate synthetase. The polyglutamate forms are retained in cells and are inhibitors of TS and GARFT. Polyglutamation is a time- and concentration-dependent process that occurs in tumor cells and, to a lesser extent, in normal tissues. Polyglutamated metabolites have an increased intracellular half-life resulting in prolonged drug action in malignant cells.

Preclinical studies have shown that pemetrexed inhibits the in vitro growth of mesothelioma cell lines (MSTO-211H, NCI-H2052). Studies with the MSTO-211H mesothelioma cell line showed synergistic effects when pemetrexed was combined concurrently with cisplatin.

Absolute neutrophil counts (ANC) following single-agent administration of pemetrexed to patients not receiving folic acid and vitamin B_{12} supplementation were characterized using

- 38 population pharmacodynamic analyses. Severity of hematologic toxicity, as measured by the
- 39 depth of the ANC nadir, correlates with the systemic exposure of pemetrexed. It was also
- 40 observed that lower ANC nadirs occurred in patients with elevated baseline cystathionine or
- 41 homocysteine concentrations. The levels of these substances can be reduced by folic acid and
- vitamin B₁₂ supplementation. There is no cumulative effect of pemetrexed exposure on ANC nadir over multiple treatment cycles.
- Time to ANC nadir with pemetrexed systemic exposure (AUC), varied between 8 to 9.6 days
- over a range of exposures from 38.3 to 316.8 µg•hr/mL. Return to baseline ANC occurred 4.2 to
- 46 7.5 days after the nadir over the same range of exposures.

Pharmacokinetics

- The pharmacokinetics of pemetrexed administered as a single agent in doses ranging from
- 49 0.2 to 838 mg/m² infused over a 10-minute period have been evaluated in 426 cancer patients
- with a variety of solid tumors. Pemetrexed is not metabolized to an appreciable extent and is
- 51 primarily eliminated in the urine, with 70% to 90% of the dose recovered unchanged within the
- 52 first 24 hours following administration. The total systemic clearance of pemetrexed is
- 53 91.8 mL/min and the elimination half-life of pemetrexed is 3.5 hours in patients with normal
- renal function (creatinine clearance of 90 mL/min). The clearance decreases, and
- exposure (AUC) increases, as renal function decreases. Pemetrexed total systemic
- exposure (AUC) and maximum plasma concentration (C_{max}) increase proportionally with dose.
- 57 The pharmacokinetics of pemetrexed do not change over multiple treatment cycles. Pemetrexed
- has a steady-state volume of distribution of 16.1 liters. In vitro studies indicate that pemetrexed
- is approximately 81% bound to plasma proteins. Binding is not affected by degree of renal
- 60 impairment.

61

62

63

64

65

66

67

68 69

70

71

72 73

74

75

76

77

78

79

47

Drug Interactions

Chemotherapeutic Agents — Cisplatin does not affect the pharmacokinetics of pemetrexed and the pharmacokinetics of total platinum are unaltered by pemetrexed.

Vitamins — Coadministration of oral folic acid or intramuscular vitamin B_{12} does not affect the pharmacokinetics of pemetrexed.

Drugs Metabolized by Cytochrome P450 Enzymes — Results from in vitro studies with human liver microsomes predict that pemetrexed would not cause clinically significant inhibition of metabolic clearance of drugs metabolized by CYP3A, CYP2D6, CYP2C9, and CYP1A2. No studies were conducted to determine the cytochrome P450 isozyme induction potential of pemetrexed, because ALIMTA used as recommended (once every 21 days) would not be expected to cause any significant enzyme induction.

Aspirin — Aspirin, administered in low to moderate doses (325 mg every 6 hours), does not affect the pharmacokinetics of pemetrexed. The effect of greater doses of aspirin on pemetrexed pharmacokinetics is unknown.

Ibuprofen — Daily ibuprofen doses of 400 mg qid reduce pemetrexed's clearance by about 20% (and increase AUC by 20%) in patients with normal renal function. The effect of greater doses of ibuprofen on pemetrexed pharmacokinetics is unknown (*see* **Drug Interactions** *under* **PRECAUTIONS**).

Special Populations

The pharmacokinetics of pemetrexed in special populations were examined in about 400 patients in controlled and single arm studies.

Geriatric — No effect of age on the pharmacokinetics of pemetrexed was observed over a range of 26 to 80 years.

Pediatric — Pediatric patients were not included in clinical trials.

Gender — The pharmacokinetics of pemetrexed were not different in male and female patients.

Race — The pharmacokinetics of pemetrexed were similar in Caucasians and patients of African descent. Insufficient data are available to compare pharmacokinetics for other ethnic groups.

Hepatic Insufficiency — There was no effect of elevated AST (SGOT), ALT (SGPT), or total bilirubin on the pharmacokinetics of pemetrexed. However, studies of hepatically impaired patients have not been conducted (*see* **PRECAUTIONS**).

Renal Insufficiency — Pharmacokinetic analyses of pemetrexed included 127 patients with reduced renal function. Plasma clearance of pemetrexed decreases as renal function decreases, with a resultant increase in systemic exposure. Patients with creatinine clearances of 45, 50, and 80 mL/min had 65%, 54%, and 13% increases, respectively in pemetrexed total systemic exposure (AUC) compared to patients with creatinine clearance of 100 mL/min (see

WARNINGS and DOSAGE AND ADMINISTRATION).

CLINICAL STUDIES

Malignant Pleural Mesothelioma — The safety and efficacy of ALIMTA have been evaluated in chemonaive patients with malignant pleural mesothelioma (MPM) in combination with cisplatin.

Randomized Trial: A multi-center, randomized, single-blind study in 448 chemonaive patients with MPM compared survival in patients treated with ALIMTA in combination with cisplatin to survival in patients receiving cisplatin alone. ALIMTA was administered intravenously over 10 minutes at a dose of 500 mg/m² and cisplatin was administered intravenously over 2 hours at a dose of 75 mg/m² beginning approximately 30 minutes after the end of administration of ALIMTA. Both drugs were given on Day 1 of each 21-day cycle. After 117 patients were treated, white cell and GI toxicity led to a change in protocol whereby all patients were given folic acid and vitamin B₁₂ supplementation.

The primary analysis of this study was performed on the population of all patients randomly assigned to treatment who received study drug (randomized and treated). An analysis was also performed on patients who received folic acid and vitamin B₁₂ supplementation during the entire course of study therapy (fully supplemented), as supplementation is recommended (*see* **DOSAGE AND ADMINISTRATION**). Results in all patients and those fully supplemented were similar. Patient demographics are shown in Table 1.

Table 1: Summary of Patient Characteristics in MPM Study

	Randomized a	and Treated	Fully Supplemented		
	Patie	Patients Patients			
	ALIMTA/cis	Cisplatin	ALIMTA/cis	Cisplatin	
Patient characteristic	(N=226)	(N=222)	(N=168)	(N=163)	
Age (yrs)					
Median (range)	61 (29-85)	60 (19-84)	60 (29-85)	60 (19-82)	
Gender (%)	•			•	
Male	184 (81.4)	181 (81.5)	136 (81.0)	134 (82.2)	
Female	42 (18.6)	41 (18.5)	32 (19.0)	29 (17.8)	

Origin (%)				
Caucasian	204 (90.3)	206 (92.8)	150 (89.3)	153 (93.9)
Hispanic	11 (4.9)	12 (5.4)	10 (6.0)	7 (4.3)
Asian	10 (4.4)	4 (1.9)	7 (4.2)	3 (1.8)
African descent	1 (0.4)	0	1 (0.6)	0
Stage at Entry (%)				
I	16 (7.1)	14 (6.3)	15 (8.9)	12 (7.4)
II	35 (15.6)	33 (15.0)	27 (16.2)	27 (16.8)
III	73 (32.4)	68 (30.6)	51 (30.5)	49 (30.4)
IV	101 (44.9)	105 (47.2)	74 (44.3)	73 (45.3)
Unspecified	1 (0.4)	2 (0.9)	1 (0.6)	2 (1.2)
Diagnosis/Histology ^a (%)		•		•
Epithelial	154 (68.1)	152 (68.5)	117 (69.6)	113 (69.3)
Mixed	37 (16.4)	36 (16.2)	25 (14.9)	25 (15.3)
Sarcomatoid	18 (8.0)	25 (11.3)	14 (8.3)	17 (10.4)
Other	17 (7.5)	9 (4.1)	12 (7.1)	8 (4.9)
Baseline KPS ^b (%)				
70-80	109 (48.2)	97 (43.7)	83 (49.4)	69 (42.3)
90-100	117 (51.8)	125 (56.3)	85 (50.6)	94 (57.7)

^a Only 67% of the patients had the histologic diagnosis of malignant mesothelioma confirmed by independent review.

Table 2 summarizes the survival results for all randomized and treated patients regardless of vitamin supplementation status and those patients receiving vitamin supplementation from the time of enrollment in the trial.

Table 2: Efficacy of ALIMTA plus Cisplatin vs. Cisplatin in Malignant Pleural Mesothelioma

1110000				
Randomized a	nd Treated	Fully Supplemented		
Patien	nts	Patien	nts	
ALIMTA/cis	Cisplatin	ALIMTA/cis	Cisplatin	
(N=226)	(N=222)	(N=168)	(N=163)	
12.1 mos	9.3 mos	13.3 mos	10.0 mos	
(10.0-14.4)	(7.8-10.7)	(11.4-14.9)	(8.4-11.9)	
0.77		0.75		
0.020		0.051		
	Randomized at Patient ALIMTA/cis (N=226) 12.1 mos (10.0-14.4) 0.77	(N=226) (N=222) 12.1 mos 9.3 mos (10.0-14.4) (7.8-10.7) 0.77	Randomized and Treated Patients Fully Supple Patient ALIMTA/cis (N=226) Cisplatin (N=222) ALIMTA/cis (N=168) 12.1 mos (10.0-14.4) 9.3 mos (13.3 mos (11.4-14.9) 0.75	

^{*} p-value refers to comparison between arms.

Similar results were seen in the analysis of patients (N=303) with confirmed histologic diagnosis of malignant pleural mesothelioma. Exploratory demographic analyses showed no apparent differences in patients over or under 65. There were too few non-white patients to assess possible ethnic differences. The effect in women (median survival 15.7 months with the combination vs. 7.5 months on cisplatin alone), however, was larger than the effect in males (median survival 11 vs. 9.4 respectively). As with any exploratory analysis, it is not clear whether this difference is real or is a chance finding.

^b Karnofsky Performance Scale.

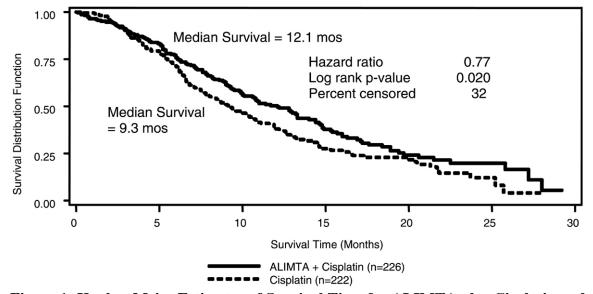


Figure 1: Kaplan-Meier Estimates of Survival Time for ALIMTA plus Cisplatin and Cisplatin Alone in all Randomized and Treated Patients.

Objective tumor response for malignant pleural mesothelioma is difficult to measure and response criteria are not universally agreed upon. However, based upon prospectively defined criteria, the objective tumor response rate for ALIMTA plus cisplatin was greater than the objective tumor response rate for cisplatin alone. There was also improvement in lung function (forced vital capacity) in the ALIMTA plus cisplatin arm compared to the control arm.

Patients who received full supplementation with folic acid and vitamin B_{12} during study therapy received a median of 6 and 4 cycles in the ALIMTA/cisplatin (N=168) and cisplatin (N=163) arms, respectively. Patients who never received folic acid and vitamin B_{12} during study therapy received a median of 2 cycles in both treatment arms (N=32 and N=38 for the ALIMTA/cisplatin and cisplatin arm, respectively). Patients receiving ALIMTA in the fully supplemented group received a relative dose intensity of 93% of the protocol specified ALIMTA dose intensity; patients treated with cisplatin in the same group received 94% of the projected dose intensity. Patients treated with cisplatin alone had a dose intensity of 96%.

Non-Small Cell Lung Cancer (NSCLC) — The safety and efficacy of ALIMTA as a single-agent have been evaluated in patients with locally advanced or metastatic (Stage III or IV) non-small cell lung cancer after prior chemotherapy.

Randomized Trial: A multi-center, randomized, open label Phase 3 study was conducted to compare the overall survival following treatment with ALIMTA versus docetaxel. ALIMTA was administered intravenously over 10 minutes at a dose of 500 mg/m^2 and docetaxel was administered at 75 mg/m^2 as a 1-hour intravenous infusion. Both drugs were given on Day 1 of each 21-day cycle. All patients treated with ALIMTA received vitamin supplementation with folic acid and vitamin B_{12} . The study was intended to show either an overall survival superiority or non-inferiority of ALIMTA to docetaxel. Patient demographics of the intent to treat (ITT) population are shown in Table 3.

Table 3: Summary of Patient Characteristics in NSCLC Study

ALIMTA Docetaxel

Patient characteristic	(N=283)	(N=288)
Age (yrs)		
Median (range)	59 (22-81)	57 (28-87)
Gender (%)		
Male/Female	68.6/31.4	75.3/24.7
Stage at Entry (%)		
III/IV	25.1/74.9	25.3/74.7
Diagnosis/Histology (%)		
Adenocarcinoma	154 (54.4)	142 (49.3)
Squamous	78 (27.6)	93 (32.3)
Bronchoalveolar	4 (1.4)	1 (0.3)
Other	51 (18.1)	53 (18.5)
Performance Status (%)		
0-1	234 (88.6)	240 (87.6)
2	30 (11.4)	34 (12.4)

The primary endpoint in this study was overall survival. The median survival time was 8.3 months in the ALIMTA treatment arm and 7.9 months in the docetaxel arm, with a hazard ratio of 0.99 (*see* Table 4). The study did not show an overall survival superiority of ALIMTA. Non-inferiority of ALIMTA to docetaxel could not be demonstrated, because a reliable and consistent survival effect of docetaxel required for a non-inferiority analysis could not be estimated from historical trials. In addition, significant treatment crossover at the time of disease progression may have confounded the survival interpretation. The demonstrated surrogate endpoint, response rate allowed the conclusion that an effect of ALIMTA on survival is reasonably likely.

Exploratory demographic analyses on survival showed no significant differences between ALIMTA and docetaxel in patients over or under 65 years of age. There were too few non-white patients to assess possible ethnic differences. Regarding gender, females lived longer than males in both treatment groups. There was no difference in survival between ALIMTA and docetaxel with respect to gender after adjusting for prognostic factors.

Secondary endpoints evaluated in the trial include objective response rate, progression free survival (PFS) and time to progressive disease (TTPD). There was no statistically significant difference between ALIMTA and docetaxel with respect to objective response rate, progression free survival (PFS) and time to progressive disease (TTPD).

Table 4: Efficacy of ALIMTA vs. Docetaxel in Non-Small Cell Lung Cancer - ITT
Population

1 optiation			
	ALIMTA	Docetaxel	
	(N=283)	(N=288)	
Median overall survival (95% CI)	8.3 mos (7.0-9.4)	7.9 mos (6.3-9.2)	
Hazard ratio (HR) (95% CI)	0.99 ^a (0.82-1.20)		
Log rank p-value	0.93		
1-year survival (95% CI)	29.7% (23.7-35.6)	29.7% (23.9-35.5)	
Median progression free survival	2.9 mos	2.9 mos	
Hazard ratio (HR) (95% CI)	$0.97^{a} (0.8)$	82-1.16)	
Time to Progressive Disease	3.4 mos	3.5 mos	

Hazard ratio (HR) (95% CI)	0.97 ^a (0.8	30-1.17)
Overall response rate ^{a,b} (95% CI)	9.1% (5.9-13.2)	8.8% (5.7-12.8)

¹⁹¹ ^a Not statistically significant. 192

^b Number of qualified patients on the ALIMTA arm (N=264) and docetaxel arm (N=274).

193 194

195

196

197

198

199

200

201

202

203

204

205

206

207

208

209

210

211

213

214

215

216

223

224

226

229

230

231

232

INDICATIONS AND USAGE

Mesothelioma: ALIMTA in combination with cisplatin is indicated for the treatment of patients with malignant pleural mesothelioma whose disease is unresectable or who are otherwise not candidates for curative surgery.

Non-Small Cell Lung Cancer: ALIMTA as a single-agent is indicated for the treatment of patients with locally advanced or metastatic non-small cell lung cancer after prior chemotherapy.

The effectiveness of ALIMTA in second-line NSCLC was based on the surrogate endpoint, response rate. There are no controlled trials demonstrating a clinical benefit, such as a favorable survival effect or improvement of disease-related symptoms.

CONTRAINDICATIONS

ALIMTA is contraindicated in patients who have a history of severe hypersensitivity reaction to pemetrexed or to any other ingredient used in the formulation.

WARNINGS

Decreased Renal Function

ALIMTA is primarily eliminated unchanged by renal excretion. No dosage adjustment is needed in patients with creatinine clearance ≥45 mL/min. Insufficient numbers of patients have been studied with creatinine clearance <45 mL/min to give a dose recommendation. Therefore, ALIMTA should not be administered to patients whose creatinine clearance is <45 mL/min (see

212 Dose Reduction Recommendations under DOSAGE AND ADMINISTRATION).

One patient with severe renal impairment (creatinine clearance 19 mL/min) who did not receive folic acid and vitamin B₁₂ died of drug-related toxicity following administration of ALIMTA alone.

Bone Marrow Suppression

217 ALIMTA can suppress bone marrow function, as manifested by neutropenia, 218 thrombocytopenia, and anemia (or pancytopenia) (see ADVERSE REACTIONS);

219 myelosuppression is usually the dose-limiting toxicity. Dose reductions for subsequent cycles are 220

based on nadir ANC, platelet count, and maximum nonhematologic toxicity seen in the previous

221 cycle (see Dose Reduction Recommendations under DOSAGE AND ADMINISTRATION). 222

Need for Folate and Vitamin B₁₂ Supplementation

Patients treated with ALIMTA must be instructed to take folic acid and vitamin B₁₂ as a prophylactic measure to reduce treatment-related hematologic and GI toxicity (see DOSAGE

225 **AND ADMINISTRATION**). In clinical studies, less overall toxicity and reductions in

Grade 3/4 hematologic and nonhematologic toxicities such as neutropenia, febrile neutropenia,

227 and infection with Grade 3/4 neutropenia were reported when pretreatment with folic acid and

228 vitamin B₁₂ was administered.

Pregnancy Category D

ALIMTA may cause fetal harm when administered to a pregnant woman. Pemetrexed was fetotoxic and teratogenic in mice at i.p. doses of 0.2 mg/kg (0.6 mg/m²) or 5 mg/kg (15 mg/m²)

when given on gestation days 6 through 15. Pemetrexed caused fetal malformations (incomplete

- ossification of talus and skull bone) at 0.2 mg/kg (about 1/833 the recommended i.v. human dose
- on a mg/m² basis), and cleft palate at 5 mg/kg (about 1/33 the recommended i.v. human dose on
- a mg/m² basis). Embryotoxicity was characterized by increased embryo-fetal deaths and reduced
- litter sizes. There are no studies of ALIMTA in pregnant women. Patients should be advised to
- avoid becoming pregnant. If ALIMTA is used during pregnancy, or if the patient becomes
- pregnant while taking ALIMTA, the patient should be apprised of the potential hazard to the fetus.

240 PRECAUTIONS

General

ALIMTA should be administered under the supervision of a qualified physician experienced in the use of antineoplastic agents. Appropriate management of complications is possible only when adequate diagnostic and treatment facilities are readily available. Treatment-related adverse events of ALIMTA seen in clinical trials have been reversible. Skin rash has been reported more frequently in patients not pretreated with a corticosteroid in clinical trials. Pretreatment with dexamethasone (or equivalent) reduces the incidence and severity of cutaneous reaction (*see* **DOSAGE AND ADMINISTRATION**).

The effect of third space fluid, such as pleural effusion and ascites, on ALIMTA is unknown. In patients with clinically significant third space fluid, consideration should be given to draining the effusion prior to ALIMTA administration.

Laboratory Tests

Complete blood cell counts, including platelet counts and periodic chemistry tests, should be performed on all patients receiving ALIMTA. Patients should be monitored for nadir and recovery, which were tested in the clinical study before each dose and on days 8 and 15 of each cycle. Patients should not begin a new cycle of treatment unless the ANC is \geq 1500 cells/mm³, the platelet count is \geq 100,000 cells/mm³, and creatinine clearance is \geq 45 mL/min.

Drug Interactions

ALIMTA is primarily eliminated unchanged renally as a result of glomerular filtration and tubular secretion. Concomitant administration of nephrotoxic drugs could result in delayed clearance of ALIMTA. Concomitant administration of substances that are also tubularly secreted (e.g., probenecid) could potentially result in delayed clearance of ALIMTA.

Although ibuprofen (400 mg qid) can be administered with ALIMTA in patients with normal renal function (creatinine clearance ≥80 mL/min), caution should be used when administering ibuprofen concurrently with ALIMTA to patients with mild to moderate renal insufficiency (creatinine clearance from 45 to 79 mL/min). Patients with mild to moderate renal insufficiency should avoid taking NSAIDs with short elimination half-lives for a period of 2 days before, the day of, and 2 days following administration of ALIMTA.

In the absence of data regarding potential interaction between ALIMTA and NSAIDs with longer half-lives, all patients taking these NSAIDs should interrupt dosing for at least 5 days before, the day of, and 2 days following ALIMTA administration. If concomitant administration of an NSAID is necessary, patients should be monitored closely for toxicity, especially myelosuppression, renal, and gastrointestinal toxicity.

Drug/Laboratory Test Interactions

None known.

Carcinogenesis, Mutagenesis, Impairment of Fertility

- No carcinogenicity studies have been conducted with pemetrexed. Pemetrexed was clastogenic
- in the in vivo micronucleus assay in mouse bone marrow but was not mutagenic in multiple
- in vitro tests (Ames assay, CHO cell assay). Pemetrexed administered at i.v. doses of
- 280 0.1 mg/kg/day or greater to male mice (about 1/1666 the recommended human dose on a mg/m²
- basis) resulted in reduced fertility, hypospermia, and testicular atrophy.

282 Pregnancy

276

284

299

308

Pregnancy Category D (see **WARNINGS**).

Nursing Mothers

- It is not known whether ALIMTA or its metabolites are excreted in human milk. Because many drugs are excreted in human milk, and because of the potential for serious adverse
- 287 reactions in nursing infants from ALIMTA, it is recommended that nursing be discontinued if the
- 288 mother is treated with ALIMTA.

289 **Pediatric Use**

The safety and effectiveness of ALIMTA in pediatric patients have not been established.

291 Geriatric Use

- 292 Dose adjustments based on age other than those recommended for all patients have not been
- 293 necessary (see Special Populations under CLINICAL PHARMACOLOGY and DOSAGE
- 294 **AND ADMINISTRATION**).

295 Gender

- 296 Dose adjustments based on gender other than those recommended for all patients have not been
- 297 necessary (see Special Populations under CLINICAL PHARMACOLOGY and DOSAGE
- 298 **AND ADMINISTRATION**).

Patients with Hepatic Impairment

- Patients with bilirubin >1.5 times the upper limit of normal were excluded from clinical trials of ALIMTA. Patients with transaminase >3.0 times the upper limit of normal were routinely
- 302 excluded from clinical trials if they had no evidence of hepatic metastases. Patients with
- excluded from clinical trials if they had no evidence of hepatic metastases. Patients with
- transaminase from 3 to 5 times the upper limit of normal were included in the clinical trial of ALIMTA if they had hepatic metastases.
- Dose adjustments based on hepatic impairment experienced during treatment with ALIMTA are provided in Table 9 (*see* **Special Populations** *under* **CLINICAL PHARMACOLOGY** *and*
- 307 **DOSAGE AND ADMINISTRATION**).

Patients with Renal Impairment

- ALIMTA is known to be primarily excreted by the kidney. Decreased renal function will result
- in reduced clearance and greater exposure (AUC) to ALIMTA compared with patients with
- 311 normal renal function. Cisplatin coadministration with ALIMTA has not been studied in patients
- with moderate renal impairment (see Special Populations under CLINICAL
- 313 **PHARMACOLOGY**).

314 ADVERSE REACTIONS

- 315 Malignant Pleural Mesothelioma In Table 5 adverse events occurring in at least 5% of
- patients are shown along with important effects (renal failure, infection) occurring at lower rates.
- 317 Adverse events equally or more common in the cisplatin group are not included. The adverse

effects more common in the ALIMTA group were primarily hematologic effects, fever and infection, stomatitis/pharyngitis, and rash/desquamation.

Table 5: Adverse Events* in Fully Supplemented Patients Receiving ALIMTA plus Cisplatin in MPM

CTC Grades (% incidence)

	All R		Adverse	Events	Regardl	ess of
		Causality				
	AI	ALIMTA/cis			Cisplatin	
		(N=168)		(N=163)		
	All	Grade	Grade	All	Grade	Grade
	Grades	3	4	Grades	3	4
Laboratory						
Hematologic						
Neutropenia	58	19	5	16	3	1
Leukopenia	55	14	2	20	1	0
Anemia	33	5	1	14	0	0
Thrombocytopenia	27	4	1	10	0	0
Renal						
Creatinine elevation	16	1	0	12	1	0
Renal failure	2	0	1	1	0	0
Clinical						
Constitutional Symptoms						
Fatigue	80	17	0	74	12	1
Fever	17	0	0	9	0	0
Other constitutional symptoms	11	2	1	8	1	1
Cardiovascular General						
Thrombosis/embolism	7	4	2	4	3	1
Gastrointestinal						
Nausea	84	11	1	79	6	0
Vomiting	58	10	1	52	4	1
Constipation	44	2	1	39	1	0
Anorexia	35	2	0	25	1	0
Stomatitis/pharyngitis	28	2	1	9	0	0
Diarrhea without colostomy	26	4	0	16	1	0
Dehydration	7	3	1	1	1	0
Dysphagia/esophagitis/odynophagia	6	1	0	6	0	0
Pulmonary						
Dyspnea	66	10	1	62	5	2
Pain						
Chest pain	40	8	1	30	5	1
Neurology						
Neuropathy/sensory	17	0	0	15	1	0
Mood alteration/depression	14	1	0	9	1	0
Infection/Febrile Neutropenia						

Infection without neutropenia	11	1	1	4	0	0
Infection with Grade 3 or Grade 4	6	1	0	4	0	0
neutropenia						
Infection/febrile neutropenia-other	3	1	0	2	0	0
Febrile neutropenia	1	1	0	1	0	0
Immune						
Allergic reaction/hypersensitivity	2	0	0	1	0	0
Dermatology/Skin						
Rash/desquamation	22	1	0	9	0	0

^{*} Refer to NCI CTC Version 2.0.

Table 6 compares the incidence (percentage of patients) of CTC Grade 3/4 toxicities in patients who received vitamin supplementation with daily folic acid and vitamin B_{12} from the time of enrollment in the study (fully supplemented) with the incidence in patients who never received vitamin supplementation (never supplemented) during the study in the ALIMTA plus cisplatin arm.

Table 6: Selected Grade 3/4 Adverse Events Comparing Fully Supplemented versus Never Supplemented Patients in the ALIMTA plus Cisplatin arm in MPM (% incidence)

Supplemented Fatients in the ALIIV	TTA pius Cispiaun arm m	Wil Wi (/o illcluence)
	Fully Supplemented	Never Supplemented
Adverse Event Regardless of	Patients	Patients
Causality ^a (%)	(N=168)	(N=32)
Neutropenia	24	38
Thrombocytopenia	5	9
Nausea	12	31
Vomiting	11	34
Anorexia	2	9
Diarrhea without colostomy	4	9
Dehydration	4	9
Fever	0	6
Febrile neutropenia	1	9
Infection with Grade 3/4 neutropenia	1	6
Fatigue	17	25

^a Refer to NCI CTC criteria for lab and non-laboratory values for each grade of toxicity (Version 2.0).

The following adverse events were greater in the fully supplemented group compared to the never supplemented group: hypertension (11%, 3%), chest pain (8%, 6%), and thrombosis/embolism (6%, 3%).

For fully supplemented patients treated with ALIMTA plus cisplatin, the incidence of CTC Grade 3/4 fatigue, leukopenia, neutropenia, and thrombocytopenia were greater in patients 65 years or older as compared to patients younger than 65. No relevant effect for ALIMTA safety due to gender or race was identified, except an increased incidence of rash in men (24%) compared to women (16%).

Non-Small Cell Lung Cancer (NSCLC) — Table 7 provides the clinically relevant undesirable effects that have been reported in 265 patients randomly assigned to receive single-agent ALIMTA with folic acid and vitamin B₁₂ supplementation and 276 patients randomly assigned to

receive single-agent docetaxel. All patients were diagnosed with locally advanced or metastatic NSCLC and had received prior chemotherapy.

Table 7: Adverse Events* in Patients Receiving ALIMTA vs. Docetaxel in NSCLC CTC Grades (% incidence)

CTC G	Grades (%	% incide	nce)			
	All Reported Adverse Events					
	Regardless of Causality					
	ALIMTA Docetaxel				1	
		(N=265)		(N=276)		
	All	Grade	Grade	All	Grade	Grade
	Grades	3	4	Grades	3	4
Laboratory						
Hematologic						
Anemia	33	6	2	33	6	<1
Leukopenia	13	4	<1	34	17	11
Neutropenia	11	3	2	45	8	32
Thrombocytopenia	9	2	0	1	1	0
Hepatic/Renal						
ALT elevation	10	2	1	2	<1	0
AST elevation	8	<1	1	1	<1	0
Decreased creatinine clearance	5	1	0	1	0	0
Creatinine elevation	3	0	0	1	0	0
Renal failure	<1	0	0	<1	0	0
Clinical						
Constitutional Symptoms						
Fatigue	87	14	2	81	16	1
Fever	26	1	<1	19	<1	0
Edema	19	<1	0	24	<1	0
Myalgia	13	2	0	20	3	0
Alopecia	11	NA	NA	42	NA	NA
Arthralgia	8	<1	0	13	3	0
Other constitutional symptoms	8	1	1	6	1	<1
Cardiovascular General						
Thrombosis/embolism	4	2	1	3	2	1
Cardiac ischemia	3	2	1	2	<1	0
Gastrointestinal						
Anorexia	62	4	1	58	7	<1
Nausea	39	4	0	25	3	0
Constipation	30	0	0	23	1	0
Vomiting	25	2	0	19	1	0
Diarrhea without colostomy	21	<1	0	34	4	0
Stomatitis/pharyngitis	20	1	0	23	1	0
Dysphagia/esophagitis/odynophagia	5	1	<1	7	1	0
Dehydration	3	1	0	4	1	0
Pulmonary						

Dyspnea	72	14	4	74	17	9
Pain						
Chest pain	38	6	<1	32	7	<1
Neurology						
Neuropathy/sensory	29	2	0	32	1	0
Mood alteration/depression	11	0	<1	10	1	0
Infection/Febrile Neutropenia						
Infection without neutropenia	23	5	<1	17	3	1
Infection/febrile neutropenia-other	6	2	0	2	<1	0
Febrile neutropenia	2	1	1	14	10	3
Infection with Grade 3 or Grade 4	<1	0	0	6	4	1
neutropenia						
Immune						
Allergic reaction/hypersensitivity	8	0	0	8	1	<1
Dermatology/Skin						
Rash/desquamation	17	0	0	9	0	0

^{*} Refer to NCI CTC Criteria for lab values for each Grade of toxicity (version 2.0).

Clinically relevant Grade 3 and Grade 4 laboratory toxicities were similar between integrated Phase 2 results from three single-agent ALIMTA studies (N=164) and the Phase 3 single-agent ALIMTA study described above, with the exception of neutropenia (12.8% versus 5.3%, respectively) and alanine transaminase elevation (15.2% versus 1.9%, respectively). These differences were likely due to differences in the patient population, since the Phase 2 studies included chemonaive and heavily pretreated breast cancer patients with pre-existing liver metastases and/or abnormal baseline liver function tests.

The incidence of CTC Grade 3/4 hypertension was the only finding demonstrating an age difference in patients treated with ALIMTA and was greater in patients 65 years or older as compared to younger patients. There are insufficient numbers of non-white patients to assess ethnic differences. The incidence of CTC Grade 3/4 dyspnea was higher in males for both treatment arms.

Post-marketing experience: The following adverse events have been identified during post-approval use of ALIMTA. These events have occurred with ALIMTA when used as a single-agent and in combination therapies. Decisions to include these events are based on the seriousness of the event, frequency of reporting, or potential causal connection to ALIMTA. *Gastrointestinal* — Rare cases of colitis have been reported in patients treated with ALIMTA.

OVERDOSAGE

There have been few cases of ALIMTA overdose. Reported toxicities included neutropenia, anemia, thrombocytopenia, mucositis, and rash. Anticipated complications of overdose include bone marrow suppression as manifested by neutropenia, thrombocytopenia, and anemia. In addition, infection with or without fever, diarrhea, and mucositis may be seen. If an overdose occurs, general supportive measures should be instituted as deemed necessary by the treating physician.

In clinical trials, leucovorin was permitted for CTC Grade 4 leukopenia lasting ≥3 days, CTC Grade 4 neutropenia lasting ≥3 days, and immediately for CTC Grade 4 thrombocytopenia, bleeding associated with Grade 3 thrombocytopenia, or Grade 3 or 4 mucositis. The following intravenous doses and schedules of leucovorin were recommended for intravenous use:

382	100 mg/m ² , intravenously once, followed by leucovorin, 50 mg/m ² , intravenously every 6 hours
383	for 8 days.
384	The ability of ALIMTA to be dialyzed is unknown.

The ability of ALIMTA to be dialyzed is unknown.

DOSAGE AND ADMINISTRATION

ALIMTA is for Intravenous Infusion Only

Combination Use With Cisplatin

Malignant Pleural Mesothelioma — The recommended dose of ALIMTA is 500 mg/m² administered as an intravenous infusion over 10 minutes on Day 1 of each 21-day cycle. The recommended dose of cisplatin is 75 mg/m² infused over 2 hours beginning approximately 30 minutes after the end of ALIMTA administration. Patients should receive hydration consistent with local practice prior to and/or after receiving cisplatin. See cisplatin package insert for more information.

Single-Agent Use

385

386

387

388

389

390 391

392

393

394

395

396

397

398

399

400

401

402

403

404

405

406

407

408 409

410

411

412

413

414

415

416

417 418

419

420

421

422

423

Non-Small Cell Lung Cancer — The recommended dose of ALIMTA is 500 mg/m² administered as an intravenous infusion over 10 minutes on Day 1 of each 21-day cycle.

Premedication Regimen

Corticosteroid — Skin rash has been reported more frequently in patients not pretreated with a corticosteroid. Pretreatment with dexamethasone (or equivalent) reduces the incidence and severity of cutaneous reaction. In clinical trials, dexamethasone 4 mg was given by mouth twice daily the day before, the day of, and the day after ALIMTA administration.

Vitamin Supplementation — To reduce toxicity, patients treated with ALIMTA must be instructed to take a low-dose oral folic acid preparation or multivitamin with folic acid on a daily basis. At least 5 daily doses of folic acid must be taken during the 7-day period preceding the first dose of ALIMTA; and dosing should continue during the full course of therapy and for 21 days after the last dose of ALIMTA. Patients must also receive one (1) intramuscular injection of vitamin B_{12} during the week preceding the first dose of ALIMTA and every 3 cycles thereafter. Subsequent vitamin B₁₂ injections may be given the same day as ALIMTA. In clinical trials, the dose of folic acid studied ranged from 350 to 1000 µg, and the dose of vitamin B₁₂ was 1000 µg. The most commonly used dose of oral folic acid in clinical trials was 400 µg (see WARNINGS).

Laboratory Monitoring and Dose Reduction Recommendations

Monitoring — Complete blood cell counts, including platelet counts, should be performed on all patients receiving ALIMTA. Patients should be monitored for nadir and recovery, which were tested in the clinical study before each dose and on days 8 and 15 of each cycle. Patients should not begin a new cycle of treatment unless the ANC is ≥ 1500 cells/mm³, the platelet count is ≥100,000 cells/mm³, and creatinine clearance is ≥45 mL/min. Periodic chemistry tests should be performed to evaluate renal and hepatic function.

Dose Reduction Recommendations — Dose adjustments at the start of a subsequent cycle should be based on nadir hematologic counts or maximum nonhematologic toxicity from the preceding cycle of therapy. Treatment may be delayed to allow sufficient time for recovery. Upon recovery, patients should be retreated using the guidelines in Tables 8-10, which are suitable for using ALIMTA as a single agent or in combination with cisplatin.

Table 8: Dose Reduction for ALIMTA (single-agent or in combination) and Cisplatin - Hematologic Toxicities

0			
Nadir ANC $<500/\text{mm}^3$ and nadir platelets $\ge 50,000/\text{mm}^3$.	75% of previous dose (both drugs).		
Nadir platelets <50,000/mm ³ regardless of nadir ANC.	50% of previous dose (both drugs).		

If patients develop nonhematologic toxicities (excluding neurotoxicity) ≥Grade 3 (except Grade 3 transaminase elevations), ALIMTA should be withheld until resolution to less than or equal to the patient's pre-therapy value. Treatment should be resumed according to guidelines in Table 9.

Table 9: Dose Reduction for ALIMTA (single-agent or in combination) and Cisplatin - Nonhematologic Toxicities^{a,b}

	Dose of ALIMTA	Dose of Cisplatin
	(mg/m^2)	(mg/m^2)
Any Grade 3 ^c or 4 toxicities except mucositis	75% of previous dose	75% of previous dose
Any diarrhea requiring hospitalization	75% of previous dose	75% of previous dose
(irrespective of Grade) or Grade 3 or 4 diarrhea	_	_
Grade 3 or 4 mucositis	50% of previous dose	100% of previous dose

^a NCI Common Toxicity Criteria (CTC).

In the event of neurotoxicity, the recommended dose adjustments for ALIMTA and cisplatin are described in Table 10. Patients should discontinue therapy if Grade 3 or 4 neurotoxicity is experienced.

Table 10: Dose Reduction for ALIMTA (single-agent or in combination) and Cisplatin - Neurotoxicity

	Dose of ALIMTA	Dose of Cisplatin
CTC Grade	(mg/m^2)	(mg/m^2)
0-1	100% of previous dose	100% of previous dose
2	100% of previous dose	50% of previous dose

ALIMTA therapy should be discontinued if a patient experiences any hematologic or nonhematologic Grade 3 or 4 toxicity after 2 dose reductions (except Grade 3 transaminase elevations) or immediately if Grade 3 or 4 neurotoxicity is observed.

Elderly Patients — No dose reductions other than those recommended for all patients are necessary for patients \geq 65 years of age.

Children — ALIMTA is not recommended for use in children, as safety and efficacy have not been established in children.

Renally Impaired Patients — In clinical studies, patients with creatinine clearance ≥45 mL/min required no dose adjustments other than those recommended for all patients. Insufficient numbers of patients with creatinine clearance below 45 mL/min have been treated to make dosage recommendations for this group of patients. Therefore, ALIMTA should not be

^b Excluding neurotoxicity.

^c Except Grade 3 transaminase elevation.

administered to patients whose creatinine clearance is <45 mL/min using the standard Cockcroft and Gault formula (below) or GFR measured by Tc99m-DPTA serum clearance method:

Males: $\frac{[140 - \text{Age in years}] \times \text{Actual Body Weight (kg)}}{72 \times \text{Serum Creatinine (mg/dL)}} = \text{mL/min}$ Females: Estimated creatinine clearance for males \times 0.85

Caution should be exercised when administering ALIMTA concurrently with NSAIDs to patients whose creatinine clearance is <80 mL/min (*see* **Drug Interactions** *under* **PRECAUTIONS**).

Hepatically Impaired Patients — ALIMTA is not extensively metabolized by the liver. Dose adjustments based on hepatic impairment experienced during treatment with ALIMTA are provided in Table 9 (see Patients with Hepatic Impairment under PRECAUTIONS).

Preparation and Administration Precautions

As with other potentially toxic anticancer agents, care should be exercised in the handling and preparation of infusion solutions of ALIMTA. The use of gloves is recommended. If a solution of ALIMTA contacts the skin, wash the skin immediately and thoroughly with soap and water. If ALIMTA contacts the mucous membranes, flush thoroughly with water. Several published guidelines for handling and disposal of anticancer agents are available. ALIMTA is not a vesicant. There is no specific antidote for extravasation of ALIMTA. To date, there have been few reported cases of ALIMTA extravasation, which were not assessed as serious by the investigator. ALIMTA extravasation should be managed with local standard practice for extravasation as with other non-vesicants.

Preparation for Intravenous Infusion Administration

- 1. Use aseptic technique during the reconstitution and further dilution of ALIMTA for intravenous infusion administration.
- 2. Calculate the dose of ALIMTA and determine the number of vials needed. Vials contain either 100 mg or 500 mg of ALIMTA. The vials contain an excess of ALIMTA to facilitate delivery of label amount.
- 3. Reconstitute each 100-mg vial with 4.2 mL of 0.9% Sodium Chloride Injection (preservative free). Reconstitute 500-mg vial with 20 mL of 0.9% Sodium Chloride Injection (preservative free). Reconstitution of either size vial gives a solution containing 25 mg/mL ALIMTA. Gently swirl each vial until the powder is completely dissolved. The resulting solution is clear and ranges in color from colorless to yellow or green-yellow without adversely affecting product quality. The pH of the reconstituted ALIMTA solution is between 6.6 and 7.8. FURTHER DILUTION IS REQUIRED.
- 4. Parenteral drug products should be inspected visually for particulate matter and discoloration prior to administration. If particulate matter is observed, do not administer.
- 5. An appropriate quantity of the reconstituted ALIMTA solution must be further diluted into a solution of 0.9% Sodium Chloride Injection (preservative free), so that the total volume of solution is 100 mL. ALIMTA is administered as an intravenous infusion over 10 minutes.
- 6. Chemical and physical stability of reconstituted and infusion solutions of ALIMTA were demonstrated for up to 24 hours following initial reconstitution, when stored at refrigerated or ambient room temperature [see USP Controlled Room Temperature] and lighting. When prepared as directed, reconstitution and infusion solutions of ALIMTA contain no antimicrobial preservatives. Discard any unused portion.

501 502 503 504 505	Reconstitution and further dilution prior to intravenous infusion is only recommended with 0.9% Sodium Chloride Injection (preservative free). ALIMTA is physically incompatible with diluents containing calcium, including Lactated Ringer's Injection, USP and Ringer's Injection, USP and therefore these should not be used. Coadministration of ALIMTA with other drugs and diluents has not been studied, and therefore is not recommended.
506	HOW SUPPLIED
507	ALIMTA® vials:
508 509	100 mg lyophilized powder in a 10-mL size sterile single-use vial with flip-off cap individually packaged in a carton. NDC 0002-7640-01 (VL7640)
510	500 mg lyophilized powder in a 50-mL size sterile single use vial with flip off cap individually
511	packaged in a carton. NDC 0002-7623-01 (VL7623)
512	Storage
513	ALIMTA, pemetrexed for injection, should be stored at 25°C (77°F); excursions permitted to
514 515	15-30°C (59-86°F) [see USP Controlled Room Temperature]. Chemical and physical stability of reconstituted and infusion solutions of ALIMTA were
515 516	demonstrated for up to 24 hours following initial reconstitution, when stored refrigerated,
517	2-8°C (36-46°F), or at 25°C (77°F), excursions permitted to 15-30°C (59-86°F) [see USP
518	Controlled Room Temperature]. When prepared as directed, reconstituted and infusion solutions
519	of ALIMTA contain no antimicrobial preservatives. Discard unused portion.
520	ALIMTA is not light sensitive.
521	REFERENCES
522	1. Preventing Occupational Exposures to Antineoplastic and Other Hazardous Drugs in Health
523	Care Settings. NIOSH Alert 2004-165.
524 525	2. OSHA Technical Manual, TED 1-0.15A, Section VI: Chapter 2. Controlling Occupational
526	Exposure to Hazardous Drugs. OSHA, 1999.
527	http://www.osha.gov/dts/osta/otm/otm_vi/otm_vi_2.html
528	
529	3. American Society of Health-System Pharmacists. ASHP guidelines on handling hazardous
530	drugs. Am J Health-Syst Pharm. 2006;63:1172-1193.
531 532	4. Polovich, M., White, J. M., & Kelleher, L.O. (eds.) 2005. Chemotherapy and biotherapy
533	guidelines and recommendations for practice (2nd. ed.) Pittsburgh, PA: Oncology Nursing
534	Society
535	
536	Literature revised September 2007
537	
538	Eli Lilly and Company
39	Indianapolis, IN 46285, USA
540 541	www.ALIMTA.com
542	
	Copyright © 2004 Eli Lilly and Company. All rights reserved.

A NL 5202 AMP PRINTED IN USA

INFORMATION FOR PATIENTS AND CAREGIVERS ALIMTA® (uh-LIM-tuh) (pemetrexed for injection)

Read the Patient Information that comes with ALIMTA before you start treatment and each time you get treated with ALIMTA. There may be new information. This leaflet does not take the place of talking to your doctor about your medical condition or treatment. Talk to your doctor if you have any questions about ALIMTA.

What is ALIMTA?

ALIMTA is a treatment for:

- Malignant pleural mesothelioma. This cancer affects the inside lining of the chest cavity. ALIMTA is given with cisplatin, another anti-cancer medicine (chemotherapy).
- Non-small cell lung cancer. This cancer is a disease in which malignant (cancer) cells form in the tissues of the lung.

To lower your chances of side effects of ALIMTA, you must also take folic acid and vitamin B₁₂ prior to and during your treatment with ALIMTA. Your doctor will prescribe a medicine called a "corticosteroid" to take for 3 days during your treatment with ALIMTA. Corticosteroid medicines lower your chances of getting skin reactions with ALIMTA.

ALIMTA has not been studied in children.

What should I tell my doctor before taking ALIMTA?

Tell your doctor about all of your medical conditions, including if you:

- are pregnant or planning to become pregnant. ALIMTA may harm your unborn baby.
- are breastfeeding. It is not known if ALIMTA passes into breast milk. You should stop breastfeeding once you start treatment with ALIMTA.
- are taking other medicines, including prescription and nonprescription medicines, vitamins, and herbal supplements. ALIMTA and other medicines may affect each other causing serious side effects. Especially, tell your doctor if you are taking medicines called "nonsteroidal anti-inflammatory drugs" (NSAIDs) for pain or swelling. There are many NSAID medicines. If you are not sure, ask your doctor or pharmacist if any of your medicines are NSAIDs.

How is ALIMTA given?

- ALIMTA is slowly infused (injected) into a vein. The injection or infusion will last about 10 minutes. You will usually receive ALIMTA once every 21 days (3 weeks).
- If you are being treated for malignant pleural mesothelioma, ALIMTA is given in combination with cisplatin (another anti-cancer drug). Cisplatin is infused in your vein for about 2 hours starting about 30 minutes after your treatment with ALIMTA.
- Your doctor will prescribe a medicine called a "corticosteroid" to take for 3 days during your treatment with ALIMTA. Corticosteroid medicines lower your chances for getting skin reactions with ALIMTA.
- It is very important to take folic acid and vitamin B₁₂ during your treatment with ALIMTA to lower your chances of harmful side effects. You must start taking 350-1000 micrograms of folic acid every day for at least 5 days out of the 7 days before your first dose of ALIMTA. You must keep taking folic acid every day during the time you are getting treatment with ALIMTA, and for 21 days after your last treatment. You can get folic acid vitamins over-the-counter. Folic acid is also found in many multivitamin pills. Ask your doctor or pharmacist for help if you are not sure how to choose a folic acid product. Your doctor will give you vitamin B₁₂ injections while you are getting treatment with ALIMTA.

- You will get your first vitamin B₁₂ injection during the week before your first dose of ALIMTA, and then about every 9 weeks during treatment.
 - You will have regular blood tests before and during your treatment with ALIMTA. Your doctor may adjust your dose of ALIMTA or delay treatment based on the results of your blood tests and on your general condition.

What should I avoid while taking ALIMTA?

- Women who can become pregnant should not become pregnant during treatment with **ALIMTA**. ALIMTA may harm the unborn baby.
- Ask your doctor before taking medicines called NSAIDs. There are many NSAID medicines. If you are not sure, ask your doctor or pharmacist if any of your medicines are NSAIDs.

What are the possible side effects of ALIMTA?

Most patients taking ALIMTA will have side effects. Sometimes it is not always possible to tell whether ALIMTA, another medicine, or the cancer itself is causing these side effects. **Call your doctor right away if you have a fever, chills, diarrhea, or mouth sores.** These symptoms could mean you have an infection.

The most common side effects of ALIMTA when given alone or in combination with cisplatin are:

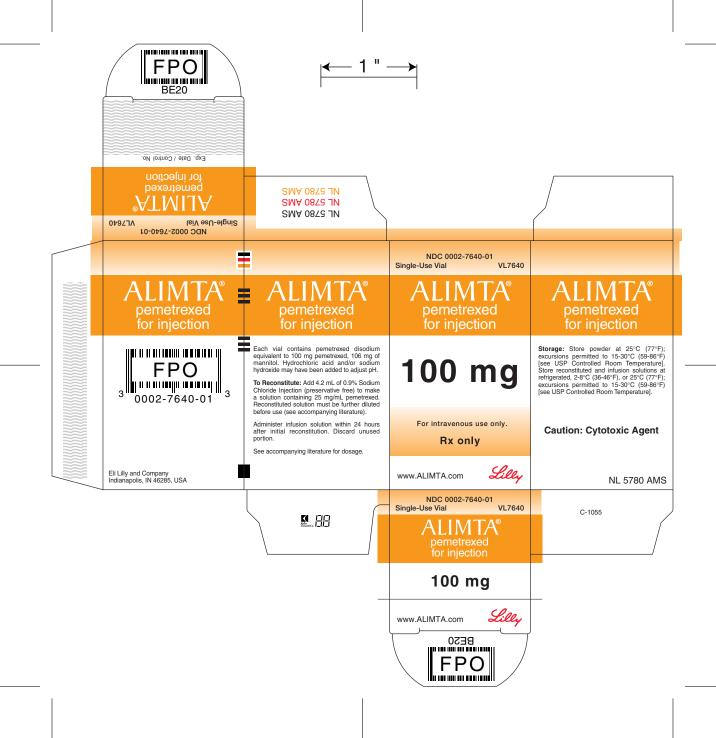
- Stomach upset, including nausea, vomiting, and diarrhea. You can obtain medicines to help control some of these symptoms. Call your doctor if you get any of these symptoms.
- Low blood cell counts:

- Low red blood cells. Low red blood cells may make you feel tired, get tired easily, appear pale, and become short of breath.
- Low white blood cells. Low white blood cells may give you a greater chance for infection. If you have a fever (temperature above 100.4°F) or other signs of infection, call your doctor right away.
- Low platelets. Low platelets give you a greater chance for bleeding. Your doctor will do blood tests to check your blood counts before and during treatment with ALIMTA.
- **Tiredness.** You may feel tired or weak for a few days after your ALIMTA treatments. If you have severe weakness or tiredness, call your doctor.
- Mouth, throat, or lip sores (stomatitis, pharyngitis). You may get redness or sores in your mouth, throat, or on your lips. These symptoms may happen a few days after ALIMTA treatment. Talk with your doctor about proper mouth and throat care.
- Loss of appetite. You may lose your appetite and lose weight during your treatment. Talk to your doctor if this is a problem for you.
- Rash. You may get a rash or itching during treatment. These usually appear between treatments with ALIMTA and usually go away before the next treatment. Call your doctor if you get a severe rash or itching.
- Talk with your doctor, nurse or pharmacist about any side effect that bothers you or that doesn't go away.
- These are not all the side effects of ALIMTA. For more information, ask your doctor, nurse or pharmacist.

General information about ALIMTA

- Medicines are sometimes prescribed for conditions other than those listed in patient information leaflets. ALIMTA was prescribed for your medical condition.
- This leaflet summarizes the most important information about ALIMTA. If you would like more information, talk with your doctor. You can ask your doctor or pharmacist for information

636 637	about ALIMTA that is written for health professionals. You can also call 1-800-LILLY-RX (1-800-545-5979) or visit www.ALIMTA.com.
638	Literature revised Month dd, yyyy
639 640 641	Eli Lilly and Company Indianapolis, IN 46285, USA
642 643	www.ALIMTA.com
0.0	Copyright © 2004, Eli Lilly and Company. All rights reserved.
	A NI 5202 AMP PRINTED IN USA



NL5780AMS 8P2V1

| Item Code: NL 5780 AMS | Colors: | BLACK | NL 5780 AMS | O485 RED | NL 5780 AMS | O144 GOLD | NL 5780 AMS | COATING | C-1055-LE06

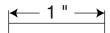
AL	C-1055-LE06	
APPROVAL	Finishing Line No.:	113
AP	Approved by:	T.J. ESHLEMAN
ER'S	Date:	4-26-05
ENGINEER'S	INDICATES NON-VARNISH AREA COPY LIVE MATTER AREA, 1/16" FROM DIE	

	Carton No.:	1055
	KC Drawing No:	390213
DIE ID	View:	Printed Side Up

ALS	Graphics Operator:	Date:
PR0V	Proofreader:	Date:
LILLY APPROVALS	Label Editor or Label Editor Asst:	Date:
H	Printing Quality Control:	Date:

BKGD ID	C-1055-LB0
	Approved by:
B	Date:

ALS	Production Ord	er Number:	
PR0V.	Item Number:	Scanner Code:	
VENDOR APPROVALS	OK FOR PRODUCTIO	Client Services: N(copy only) Date:	
VEND	FINAL OK	Production Engineering: Date:	







(

Die No.: D-0190 DIE ID KC Drawing No: N/A

View: Printed Side Up

'ALS	Graphics Operator:	Date:
PR0V	Proofreader:	Date:
LILLY APPROVALS	Label Editor or Label Editor Asst:	Date:
	Printing Quality Control:	Date:

Item Code: NL 1220 AMX Colors:

COLOR ID

BLACK NL 1220 AMX 0485 RED **NL 1220 AMX** 0144 GOLD **NL 1220 AMX COATING** D-0190-LE04

ALS	Production Ord	er Number:	
PR0V.	Item Number:	Scanner Code:	
VENDOR APPROVALS	OK FOR Productio	Client Services: N(copy only) Date:	
VEND	FINAL OK	Production Engineering: Date:	

(

APPROVAL	D-0190-LE04	
	Finishing Line No.:	IC229 14
	Approved by:	Judy Obenchain
ER'S	Date:	6-15-99
ENGINEER'S		
EN		